

Parts Manual

Prices Effective December 1, 2019

Experience a safer and more open world

Effective as of October 1, 2019.

Adams Rite Limited Warranty

Adams Rite warrants that its products sold under the Adams Rite brand in the United States of America are warranted free from defects in workmanship and materials under normal use and service. This warranty does not cover defects or damage arising from improper installation, lack of or improper maintenance, improper storage, shipping and handling, corrosion, erosion, ordinary wear and tear, misuse, abuse, accident, unauthorized service, or use with unauthorized non-Adams Rite products or parts. This warranty is void if any modification is made to the product, regardless of whether the modification causes or contributes to the alleged defect. All modifications are made at the risk of the party making the modification.

Should any defect of manufacture (in material or workmanship) occur in its products, Adams Rite, upon prompt notification and proof to its satisfaction that the product was defective in manufacture for the use intended by Adams Rite, will at its option, exchange the product, repair the product, or refund the price charged by Adams Rite, FOB factory within the stated time frame listed below.

- 10 years on all mechanical products from the date of manufacture
- 5 years on the following electromechanical product categories from the date of manufacture, deadlocks, dead latches, exit devices*, electric strikes, trims, power supply & accessories
 - * NOTE: The SE option (motorized electric latch retraction) is supported by a 1-year electro mechanical warranty. When powered by an Adams Rite PS-SE power supply the 1-year warranty is upgraded to 5 years
- 3 years on the following access control products from the date of manufacture, RT1050, 3090-150, 3090P/C & A100 (Integrated Wiegand).

General RMA Procedure

Product repair or replacement, or associated charges, will not be accepted under this warranty unless prior authorization from Adams Rite has been given. Upon receipt of products returned for repair or replacement, Adams Rite will determine whether products qualify for repair or replacement under this warranty. Adams Rite has no liability to pay any costs of repair performed by anyone other than qualified personnel authorized by Adams Rite prior to the work being done.

Written notice of a product or component part believed to be defective as covered by this warranty should be sent to Adams Rite, 10027 S. 51st Street, Suite 102, Phoenix, Arizona 85044 or customer.care@assaabloy.com and should include your name and address, an identification of the product or component part and a brief description of the defect.

Notice of a product or component part believed to be defective as covered by this warranty may also be accepted over the telephone by Adams Rite, 800.872.3267

CUSTOMER CARE FORM (CCF)

Upon receipt of such notice, if the customer has an account with Adams Rite or a valid credit card, an advance replacement product may be ordered whereby Adams Rite will ship a replacement product to the customer free of charge. If Adams Rite does not receive the original defective product from the customer within 60 days, Adams Rite will charge the customer's account or credit card for the price of the advanced replacement product plus freight costs. Upon inspection of the returned product by Adams Rite, a decision will be made whether or not to charge the customer for the advanced replacement Adams Rite product. This decision will be made solely by Adams Rite in accordance with the provisions of these Terms. Obsolete products will not be accepted for return. Return Material Authorizations (RMAs) will be closed if the goods are not received within 60 days of issuance.

If Adams Rite receives original defective product from the customer within 60 days of RMA issuance, and if the customer is requesting credit for the defective material, the customer must reference the valid Adams Rite Purchase Order number upon which the product was originally ordered. If the original Purchase Order number is not available, at Adams Rite's option a credit may be issued at the customer's current cost. This decision will be made solely by Adams Rite in accordance with the provisions of these Terms.

Transportation charges and insurance on all returned materials must be prepaid by the purchaser when merchandise is ordered in error. On goods returned for customer convenience, when the purchaser returns materials in compliance with these Terms which are accepted by Adams Rite, the purchaser may be issued a credit for 65% of the purchase price, with 35% charged by Adams Rite for handling and reprocessing. All refunds will be in the form of a credit.

Cancellation

As an industry leader, Adams Rite is committed to maintaining the highest standard of quality and ensuring strict compliance to industry codes. Adams Rite's proud history of customer service and manufacturing agility allow quick response times to customer's changing needs, which may include special orders or product modifications. Please be advised that all product modifications require special authorization to ensure the order fully meets customer's expectations. Customers are asked to allow for an extended lead time on all special orders. Please note that at Adams Rite's option, product modifications and other special orders cannot be changed, canceled, or returned once a ship date has been provided on an order acknowledgment by Adams Rite.

Adams Rite prides itself on introducing new, industry-relevant, feature-rich products. Since new solutions will surpass the capabilities of older product lines, historical products may be subsequently discontinued. Every effort will be made to announce new product introductions as well as product discontinuations in a manner that allows customers advanced notice of these events. Once a product line is discontinued orders will be fulfilled in order of receipt, although Adams Rite cannot guarantee all orders can be filled. Repair services and spare parts for discontinued product lines will be available for some reasonable time period. Adams Rite reserves the right to replace discontinued product with an equivalent product as deemed by Adams Rite.

THIS WARRANTY IS IN LIEU OF ALL OTHER EXPRESS WARRANTIES. TO THE EXTENT PERMITTED BY LAW, ALL IMPLIED WARRANTIES ARE LIMITED TO THE DURATION OF THIS WARRANTY. ADAMS RITE IS A DIVISION OF HANCHETT ENTRY SYSTEMS, INC. HANCHETT ENTRY SYSTEMS, INC. SHALL NOT BE LIABLE FOR ANY INCIDENTAL OR CONSEQUENTIAL DAMAGES. SOME STATES DO NOT ALLOW LIMITATIONS ON HOW LONG AN IMPLIED WARRANTY LASTS OR THE EXCLUSION OR LIMITATION OF INCIDENTAL OR CONSEQUENTIAL DAMAGES, SO THE ABOVE LIMITATION OR EXCLUSIONS MAY NOT APPLY TO YOU. THIS WARRANTY GIVES YOU SPECIFIC LEGAL RIGHTS, AND YOU MAY ALSO HAVE OTHER RIGHTS WHICH VARY FROM STATE TO STATE.

Canada

Customers purchasing from Door Security Solutions Canada can find Canadian Terms and Conditions at **www.assaabloy.ca/terms**.

Table of Contents

General Info

Adams Rite Limited Warranty	2
Table of Contents	3
Deadlocks	
MS1850S Series MS [®] Deadlock	4
MS1850 Series MS® Accessories	6
2190 Dual Force® Interconnected Deadbolt/Deadlatch	8
2331 Heavy Duty Deadbolt	10
4189/4190 Flush Locksets	12
4430/4431 Flush Locksets	14
Deadlatches	
4300 Steel Hawk® Electrified Deadlatch	16
4781 Two-Point Deadlatch with Paddle	18
4900 Heavy Duty Deadlatch	20
Exit Devices	
3100 Series Surface Vertical Rod Exit Device	22
3300 Series Mortise Exit Device	24
3600 Series Concealed Vertical Rod	26
3700 Series Rim Exit Device	28
3900/8900 Series Surface Concealed Vertical Rod	30
3889 Mullion	32
3890 Mullion	34
8099/8099M Dummy Pushbar	36
8100 Series Surface Vertical Rod	38
8200 Series Surface Vertical Rod	40

8300 Series Mortise Exit Device	42
8400 Series Mortise Exit Device	44
8475 Mortise Mid-Panel Exit Device	46
8500 Series Concealed Vertical Rod	48
8600 Series Concealed Vertical Rod	50
8675 Concealed Vertical Rod Mid-Panel	52
8700 Series Rim Exit Device	54
8800 Series Rim Exit Device	56
Accessories for Exit Devices	58

Electric Strikes

7100 Electric Strike		

60

Trim

3080 Series Entry Trim	62
3090 eForce [®] Keyless Entry	64
4550 MS [®] Deadlock Lever	66
4590 Deadlatch Paddle	68
4591 Deadlatch Paddle	70
4600 Heavy Duty Deadlatch Handles	72
Cylindors	

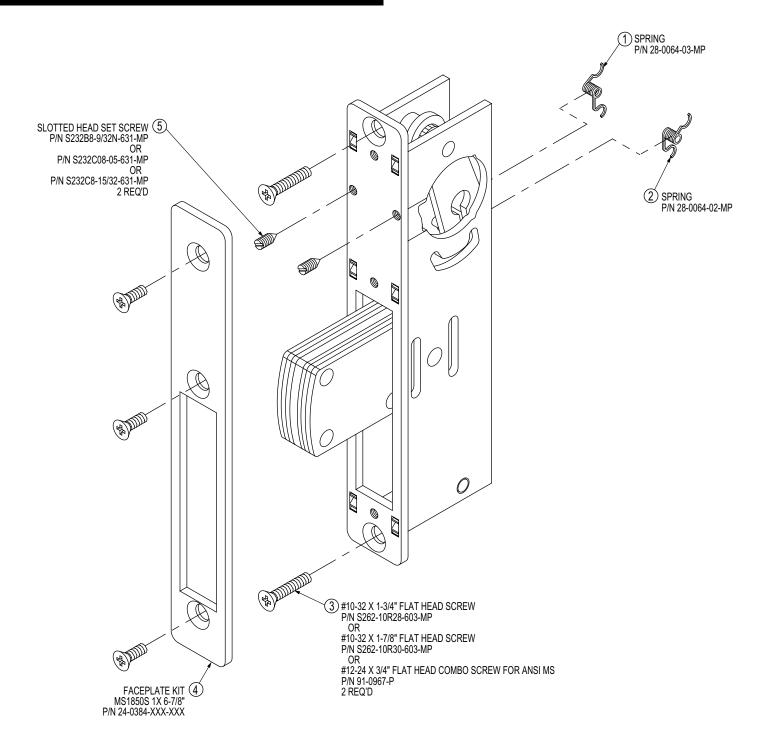
Cylinders

4024/4025/4026 Cylinder Pulls	74

Accessories & Cylinders

Accessories & Cylinders	76
,	

MS1850S SERIES MS® DEADLOCK



DEADLOCKS

MS1850S SERIES MS® DEADLOCK

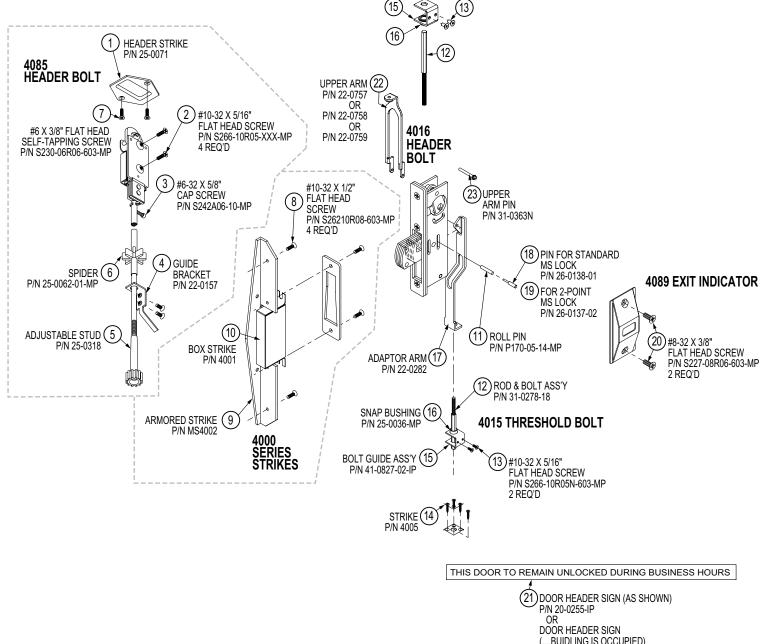
MS1850S Series MS[®] Deadlock

TEM	PART NUMBER	DESCRIPTION	UNITS PKGD	2019 PRICE
1	28-0064-03-MP	Spring	Pkg. of 10	\$ 7 . ⁰⁰
2	28-0064-02-MP	Spring	Pkg. of 10	\$7.00
	S262-10R28-603-MP	#10-32 × 1-3/4" flat head screw for 7/8", 31/32" backset	Pkg. of 10	\$8.00
3	S262-10R30-603-MP	#10-32 \times 1-7/8" flat head screw for 1-1/8" backset	Pkg. of 10	\$10. ⁰⁰
	91-0967-P	#12-24 × 3/4" flathead combo screw (ANSI hollow metal/wood doors)	Each	List
	24-0384-010-XXX	MS1850S flat faceplate kit for standard bolt, select 313, 335 or 628 finish	Each	List
	24-0384-110-XXX	MS1850S radius faceplate kit for standard bolt, select 313, 335 or 628 finish	Each	List
	24-0384-210-XXX	MS1850S LH bevel faceplate kit for standard bolt, select 313, 335 or 628 finish	Each	List
	24-0384-310-XXX	MS1850S RH bevel faceplate kit for standard bolt, select 313, 335 or 628 finish	Each	List
	24-0384-410-XXX	MS1850S radius with weatherstrip faceplate kit for standard bolt,select 313, 335 or 628 finish	Each	List
4	24-0384-020-XXX	MS1850S flat faceplate kit for hookbolt and short bolt, select 313, 335 or 628 finish	Each	List
	24-0384-120-XXX	MS1850S radius faceplate kit for hookbolt and short bolt, select 313, 335 or 628 finish	Each	List
	24-0384-220-XXX	MS1850S LH bevel faceplate kit for hookbolt and short bolt, select 313, 335 or 628 finish	Each	List
	24-0384-320-XXX	MS1850S RH bevel faceplate kit for hookbolt and short bolt, select 313, 335 or 628 finish	Each	List
	24-0384-420-XXX	MS1850S radius with weatherstrip faceplate kit for hookbolt and short bolt, select 313, 335 or 628 finish	Each	List
	S232B8-9/32N-631-MP	#8-32 × 9/32" slotted set screw for 7/8" backset	Pkg. of 10	^{\$} 21. ⁰⁰
5	S232C08-05-631-MP	#8-32 \times 5/16" slotted head screw for 31/32" backset	Pkg. of 10	\$11. ⁰⁰
	S232C8-15/32-631-MP	#8-32 × 15/32" slotted set screw for 1-1/8", 1-1/2" backset	Pkg. of 10	\$11. ⁰⁰
NS	80-0180-5	Installation Sheet, MS1850S/MS1850A	Each	Email Only
NS	80-0180-4	Installation Sheet, MS1850SN	Each	Email Only

List = Refer to current pricelist NS = Not shown



MS1850 SERIES MS® ACCESSORIES



(....BUIDLING IS OCCUPIED) P/N 20-0256-IP

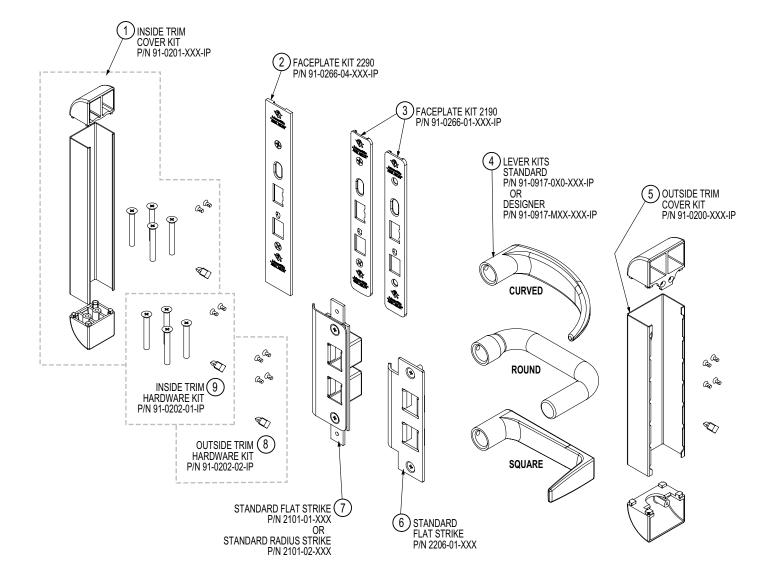
MS1850 SERIES MS® ACCESSORIES

MS1850 Series MS[®] Accessories

ITEM	PART NUMBER	DESCRIPTION	UNITS PKGD	2019 PRICE
085 H	eader Bolt			
1	25-0071	Header strike	Each	\$5. ⁰⁰
•	S266-10R05N-119-MP	#10-32 \times 5/16" flat head screw, 119 finish	Pkg. of 10	\$13. ⁰⁰
2	S266-10R05N-603-MP	#10-32 × 5/16" flat head screw, 603 finish	Pkg. of 10	\$11.00
3	S242A06-10-MP	#6-32 × 5/8" cap screw	Pkg. of 10	\$6. ⁰⁰
4	22-0157	Guide bracket	Each	\$6. ⁰⁰
5	25-0318	Adjustable stud	Each	\$6. ⁰⁰
6	25-0062-01-MP	Spider	Pkg. of 10	\$22. ⁰⁰
7	S230-06R06-603-MP	$#6-32 \times 3/8$ " flat head self-tapping screw	Pkg. of 10	\$ 6 . ⁰⁰
000 S	eries Strikes			
8	S262-10R08-603-MP	#10-32 \times 1/2" flat head screw	Pkg. of 10	\$7. ⁰⁰
9	MS4002	Armored strike, select 313, 335 or 628 finish	Each	List
10	4001	Box strike, select 313, 335 or 628 finish	Each	List
015 Th	reshold Bolt			
11	P170-05-14-MP	Roll pin	Pkg. of 10	\$8.00
12	31-0278-18	Rod and bolt assembly, 4016 (cylinder height 53" max)	Each	\$26. ⁰⁰
13	S266-10R05N-603-MP	#10-32 × 5/16" flat head screw, 603 finish	Pkg. of 10	\$11.00
14	4005	Strike for 4015 Threshold Bolt	Each	List
15	41-0827-02-IP	Bolt guide assembly kit	Each	\$9. ⁰⁰
16	25-0036-MP	Snap bushing for 4016 Header Bolt	Pkg. of 10	\$19. ⁰⁰
17	22-0282	Adaptor arm, 4015, 1870, 1870HM, MS1837, 1877	Each	\$31. ⁰⁰
089 E:	xit Indicator			
18	26-0138-01	Pin for standard MS deadlock	Each	\$5. ⁰⁰
19	26-0137-02	Pin for MS two-point (MS deadlock × 4015 configuration)	Each	\$6. ⁰⁰
20	S227-08R06-603-MP	#8-32 × 3/8" flat head screw	Pk. of 10	\$3. ⁰⁰
~ *	20-0255-IP	Header sign (DURING BUSINESS HOURS)	Each	List
21	20-0256-IP	Header sign (BUILDING IS OCCUPIED)	Each	List
016 He	eader Bolt			
	22-0757	Upper arm 1-1/8" backset	Each	\$30.00
22	22-0758	Upper arm 1-1/2" backset	Each	\$ 30 . ⁰⁰
	22-0759	Upper arm 31/32" backset	Each	\$30. ⁰⁰
23	31-0363N	Upper arm pin assembly	Each	\$6. ⁰⁰

List = Refer to current pricelist





2190 Dual Force[®] INTERCONNECTED DEADBOLT/DEADLATCH

ITEM	PART NUMBER	DESCRIPTION	UNITS PKGD	2019 PRIC
1	91-0201-US32D	Inside trim cover kit, US32D finish	Each	^{\$} 58. ⁰⁰
2	91-0266-04-313-IP	Faceplate kit for 2290, 313 finish	Each	List
2	91-0266-04-628-IP	Faceplate kit for 2290, 628 finish	Each	List
3	91-0266-01-313-IP	Faceplate kit for 2190, 313 finish	Each	List
3	91-0266-01-628-IP	Faceplate kit for 2190, 628 finish	Each	List
	91-0197-010-10B-IP	Curved lever kit, 10B (613) finish	Each	\$82.00
	91-0197-010-US32D-IP	Curved lever kit, US32D (630) finish	Each	\$92. ⁰⁰
	91-0197-020-10B-IP	Round lever kit, 10B (613) finish	Each	\$92 .00
	91-0197-020-US32D-IP	Round lever kit, US32D (630) finish	Each	\$82. ⁰⁰
	91-0197-030-10B-IP	Square lever kit, 10B (613) finish	Each	\$92. ⁰⁰
	91-0197-030-US32D-IP	Square lever kit, US32D (630) finish	Each	\$92. ⁰⁰
	91-0197-MD0-10B-IP	Designer lever kit, Centro Series MD, 10B (613) finish	Each	\$129.00
	91-0197-MD0-US32D-IP	Designer lever kit, Centro Series MD, US32D (630) finish	Each	\$144. ⁰⁰
	91-0197-ME0-10B-IP	Designer lever kit, Aventura Series ME, 10B (613) finish	Each	\$144. ⁰⁰
	91-0197-ME0-US32D-IP	Designer lever kit, Aventura Series ME, US32D (630) finish	Each	\$144. ⁰⁰
	91-0197-MG0-10B-IP	Designer lever kit, Aventura Series MG, 10B (613) finish	Each	\$144. ⁰⁰
	91-0197-MG0-US32D-IP	Designer lever kit, Aventura Series MG, US32D (630) finish	Each	\$144. ⁰⁰
	91-0197-MI0-10B-IP	Designer lever kit, Aventura Series MI, 10B (613) finish	Each	\$144. ⁰⁰
4	91-0197-MI0-US32D-IP	Designer lever kit, Aventura Series MI, US32D (630) finish	Each	\$144. ⁰⁰
	91-0197-MJ0-10B-IP	Designer lever kit, Centro Series MJ, 10B (613) finish	Each	\$144. ⁰⁰
	91-0197-MJ0-US32D-IP	Designer lever kit, Centro Series MJ, US32D (630) finish	Each	\$144. ⁰⁰
	91-0197-MN7-10B-IP	Designer lever kit, Odeon Series MN, left hand, 10B (613) finish	Each	\$144. ⁰⁰
	91-0197-MN7-US32D-IP	Designer lever kit, Odeon Series MN, left hand, US32D (630) finish	Each	\$144. ⁰⁰
	91-0197-MN8-10B-IP	Designer lever kit, Odeon Series MN, right hand, 10B (613) finish	Each	\$144. ⁰⁰
	91-0197-MN8-US32D-IP	Designer lever kit, Odeon Series MN, right hand, US32D (630) finish	Each	\$144. ⁰⁰
	91-0197-MV7-10B-IP	Designer lever kit, Odeon Series MV, left hand, 10B (613) finish	Each	\$144. ⁰⁰
	91-0197-MV7-US32D-IP	Designer lever kit, Odeon Series MV, left hand, US32D (630) finish	Each	\$144. ⁰⁰
	91-0197-MV8-10B-IP	Designer lever kit, Odeon Series MV, right hand, 10B (613) finish	Each	\$144. ⁰⁰
	91-0197-MV8-US32D-IP	Designer lever kit, Odeon Series MV, right hand, US32D (630) finish	Each	\$144. ⁰⁰
	91-0197-MW0-10B-IP	Designer lever kit, Aventura Series MW, 10B (613) finish	Each	\$144. ⁰⁰
	91-0197-MW0-US32D-IP	Designer lever kit, Aventura Series MW, US32D (630) finish	Each	\$144. ⁰⁰
_	91-0200-10B	Outside trim cover kit, 10B (613) finish	Each	\$64.00
5	91-0200-US32D	Outside trim cover kit, US32D finish	Each	\$64. ⁰⁰
	2206-01-121	Standard flat strike with dust box, 2290, 121 finish	Each	List
6	2206-01-630	Standard flat strike with dust box, 2290, US32D (630) finish	Each	List
	2101-01-121	Standard flat strike with dust box, 2190, 121 finish	Each	List
	2101-01-630	Standard flat strike with dust box, 2190, US32D (630) finish	Each	List
7	2101-02-121	Standard radius strike with dust box, 2190, 121 finish	Each	List
	2101-02-630	Standard radius strike with dust box, 2190, US32D (630) finish	Each	List
8	91-0202-02-IP	Outside trim hardware kit, 2190	Each	\$12. ⁰⁰
9	91-0202-01-IP	Inside trim hardware kit, 2190	Each	\$10. ⁰⁰
NS	80-0180-410	Installation instructions	Each	Email Only
NS	80-0180-411-01	Template — inside trim	Each	Email Only
NS	80-0180-411-02	Template – outside trim	Each	Email Only

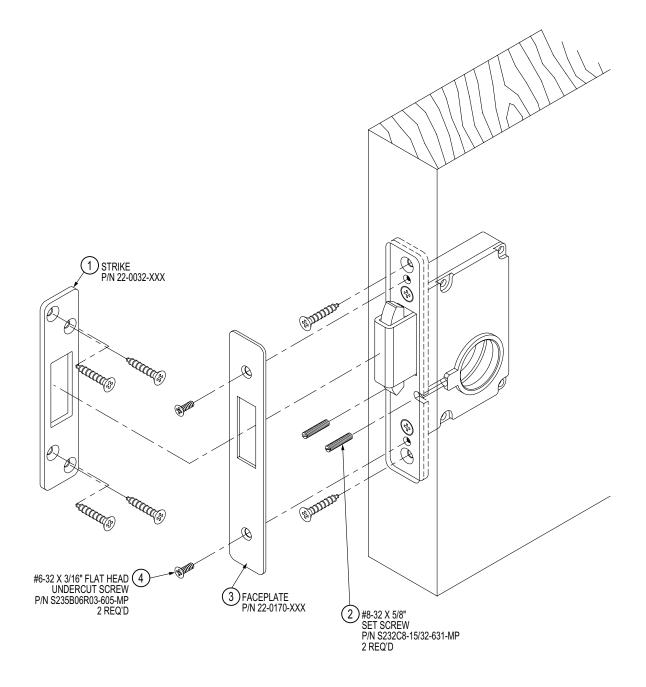
List = Refer to current pricelist NS = Not shown



US adamsrite.com | 800.872.3267 | customerservice.adamsrite@assaabloy.com CANADA assaabloydss.ca | 800.461.3007 | sales.dss.ca@assaabloy.com

Patent pending and/or patent www.assaabloydss.com/patents. Copyright © 2020, Hanchett Entry Systems, Inc., an ASSA ABLOY Group company. All rights reserved. Reproduction in whole or in part without the express written permission of Hanchett Entry Systems, Inc. is prohibited.

2331 HEAVY DUTY DEADLOCK



DEADLOCKS

2331 HEAVY DUTY DEADLOCK

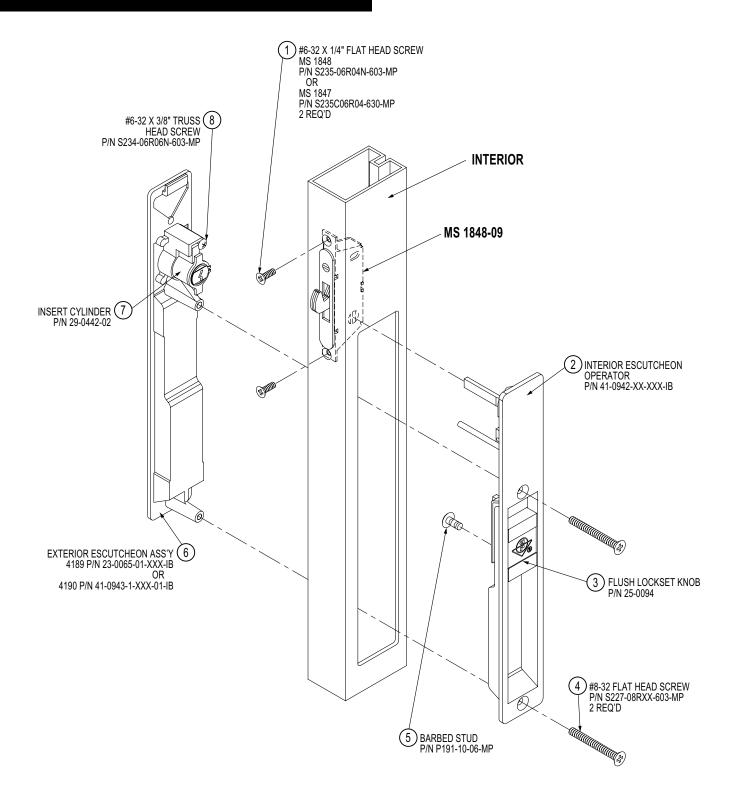
2331 Heavy Duty Deadlock

ITEM	PART NUMBER	DESCRIPTION	UNITS PKGD	2019 PRICE
	22-0032-121	Strike, 121 finish	Each	List
4	22-0032-605	Strike, US3 (605) finish	Each	List
· ·	22-0032-625	Strike, US26 (625) finish	Each	List
	22-0032-626	Strike, US26D (626) finish	Each	List
2	S232C8-15/32-631-MP	#8-32 × 15/32" slotted set screw	Pkg. of 10	^{\$} 11. ⁰⁰
	22-0170-121	Faceplate kit with screws, 121 finish	Each	List
3	22-0170-605	Faceplate kit with screws, US3 (605) finish	Each	List
	22-0170-626	Faceplate kit with screws, US26D (626) finish	Each	List
4	S235B06R03-605-MP	#6-32 \times 3/16" flat head undercut screw	Pkg. of 10	\$ 7. 00
	4066-03-130	Mortise thumbturn, 130 finish	Each	List
NS	4066-03-313	Mortise thumbturn, 313 finish	Each	List
	4066-03-335	Mortise thumbturn, 335 finish	Each	List

List = Refer to current pricelist NS = Not shown



4189/4190 Flush locksets



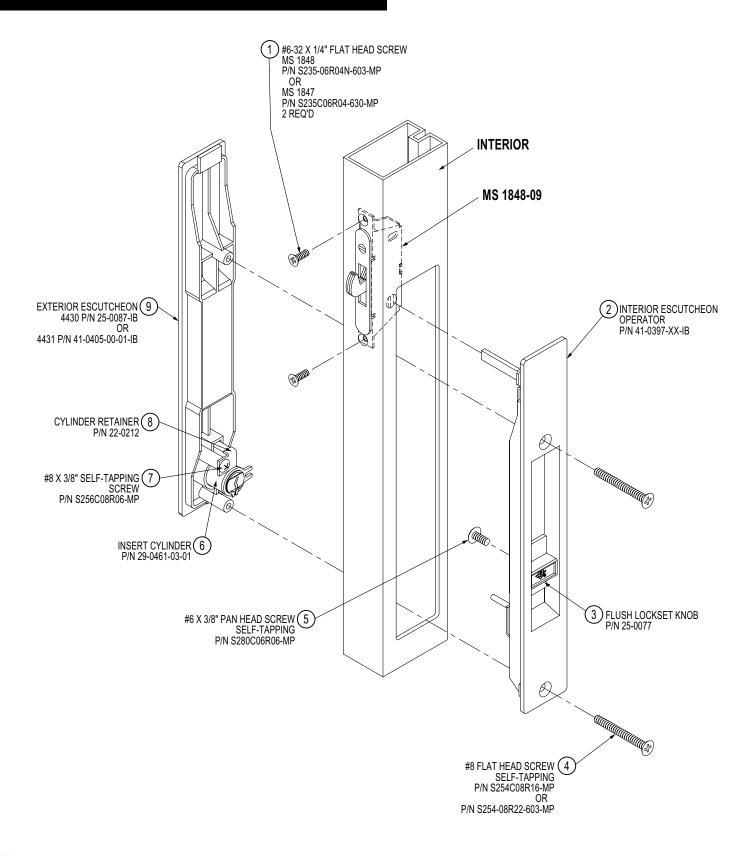
4189/4190 FLUSH LOCKSETS

4189/4190 Flush Locksets

ITEM	PART NUMBER	DESCRIPTION	UNITS PKGD	2019 PRICE
4	S235-06R04N-603-MP	#6-32 × 1/4" flat head screw	Pkg. of 10	\$6. ⁰⁰
1	S235C06R04-630-MP	#6-32 \times 1/4" flat head screw	Pkg. of 10	\$12. ⁰⁰
	41-0942-01-119-IB	Interior escutcheon operator, 4189, 1" $-$ 1-5/8" door, 119 finish	Each	\$44. ⁰⁰
	41-0942-01-121-IB	Interior escutcheon operator, 4189, 1" $-$ 1-5/8" door, 121 finish	Each	\$44. ⁰⁰
	41-0942-01-130-IB	Interior escutcheon operator, 4189, 1" — 1-5/8" door, 130 finish	Each	\$44. ⁰⁰
	41-0942-02-119-IB	Interior escutcheon operator, 4189, 1-11/16" - 2" door	Each	\$50. ⁰⁰
2	41-0942-09-119-IB	Interior escutcheon operator, 4190, $1" - 1-3/8"$ door, 119 finish	Each	\$63.00
	41-0942-09-130-IB	Interior escutcheon operator, 4190, $1" - 1-3/8"$ door, 130 finish	Each	\$63.00
	41-0942-10-119-IB	Interior escutcheon operator, 4190, 1-7/16" — 1-5/8" door	Each	\$68. ⁰⁰
	41-0942-11-119-IB	Interior escutcheon operator, 4190, 1-11/16" — 2" door, 119 finish	Each	\$75. ⁰⁰
	41-0942-11-130-IB	Interior escutcheon operator, 4190, 1-11/16" $-$ 2" door, 130 finish	Each	\$75. ⁰⁰
3	25-0094	Knob	Each	\$5. ⁰⁰
	S227-08R12-603-MP	$#8 \times 3/4$ " flat head self-tapping screw	Pkg. of 10	\$5.00
4	S227-08R16-603-MP	#8 × 1" flat head self-tapping screw	Pkg. of 10	\$6. ⁰⁰
	S227-08R22-603-MP	#8 × 1-3/8" flat head self-tapping screw	Pkg. of 10	\$6. ⁰⁰
5	P191-10-06-MP	Barbed stud	Pkg. of 10	\$13. ⁰⁰
	23-0065-01-119IB	Exterior escutcheon, 4189, 4195, 119 finish	Each	\$33.00
	23-0065-01-121IB	Exterior escutcheon, 4189,4195, 121 finish	Each	\$33.00
6	23-0065-01-130IB	Exterior escutcheon, 4189, 4195, 130 finish	Each	\$33.00
	41-0943-1-119-01-IB	Exterior escutcheon, 4190 Schlage "C", 119 finish	Each	\$63.00
	41-0943-1-130-01-IB	Exterior escutcheon, 4190 Schlage "C", 130 finish	Each	\$63.00
7	29-0442-02	Insert cylinder with 2 keys, Schlage "C" keyway	Each	\$32.00
8	S234-06R06N-603-MP	#6-32 × 3/8" truss head screw	Pkg. of 10	\$9. ⁰⁰
	23-0066-02-119IB	Interior Escutcheon, 4195, 119 finish	Each	\$32.00
NS	23-0066-02-121IB	Interior Escutcheon, 4195, 121 finish	Each	\$32.00
	23-0066-02-130IB	Interior Escutcheon, 4195, 130 finish	Each	\$32.00



4430/4431 FLUSH LOCKSETS



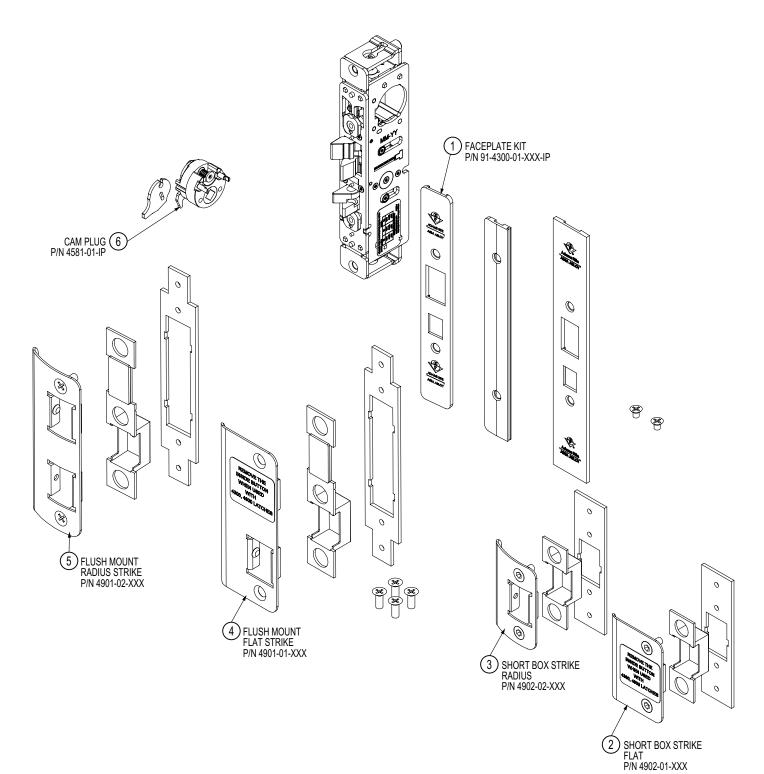
4430/4431 FLUSH LOCKSETS

4430/4431 Flush Locksets

ITEM	PART NUMBER	DESCRIPTION	UNITS PKGD	2019 PRICE
4	S235-06R04N-603-MP	#6-32 × 1/4" flat head screw	Pkg. of 10	\$6. ⁰⁰
	S235C06R04-630-MP	#6-32 × 1/4" flat head screw	Pkg. of 10	\$12.00
	41-0397-01-IB	Interior escutcheon operator, 1" — 1-5/16" door	Each	\$49. ⁰⁰
2	41-0397-02-IB	Interior escutcheon operator, $1-3/8" - 1-5/8"$ door	Each	\$49. ⁰⁰
	41-0397-06-IB	Interior escutcheon operator, 1-3/4" — 2" door	Each	\$49. ⁰⁰
3	25-0077	Knob	Each	\$5. ⁰⁰
4	S254C08R16-MP	#8 × 1" flat head self-tapping screw	Pkg. of 10	\$12. ⁰⁰
4	S254-08R22-603-MP	$#8 \times 1-3/8$ " flat head self tapping screw	Pkg. of 10	\$ 9 .00
5	S280C06R06-MP	#6 × 3/8" pan head self-tapping screw	Pkg. of 10	\$6. ⁰⁰
6	29-0461-01-01	Insert cylinder with 2 keys, Schlage "C" keyway	Each	\$32.00
7	S256C08R06-MP	#8 × 3/8" self-tapping screw	Pkg. of 10	\$9. 00
8	22-0212	Cylinder retainer	Each	\$5. ⁰⁰
9	25-0087-IB	Exterior escutcheon for 4430	Each	\$15. ⁰⁰
9	41-0405-00-01-IB	Exterior escutcheon, 4431 Schlage "C" keyway	Each	\$49. ⁰⁰
NS	25-0088-IB	Interior Escutcheon, 4432	Each	\$15.00
NS	25-0087-lb	Exterior Escutcheon, 4432	Each	\$15.00



4300 Steel Hawk[®] ELECTRIFIED DEADLATCH



P/N 4902-01

DEADLATCHES

4300 Steel Hawk[®] ELECTRIFIED DEADLATCH

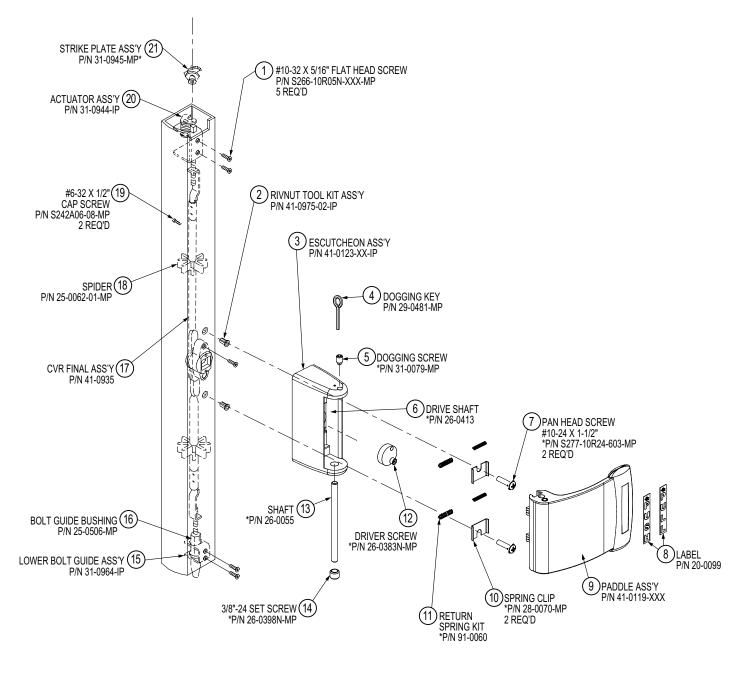
ITEM	PART NUMBER	DESCRIPTION	UNITS PKGD	2019 PRICE
	91-4300-01-313-IP	Faceplate kit, 313 finish	Each	\$21. ⁰⁰
1	91-4300-01-335-IP	Faceplate kit, 335 finish	Each	\$21. ⁰⁰
	91-4300-01-628-IP	Faceplate kit, 628 finish	Each	\$21. ⁰⁰
	4902-01-119	Short box strike, flat with dust box, mounting plate, 119 finish	Each	List
2	4902-01-121	Short box strike, flat with dust box, mounting plate, 121 finish	Each	List
	4902-01-630	Short box strike, flat with dust box, mounting plate, US32D (630) finish	Each	List
	4902-02-119	Short box strike, radius with dust box, mounting plate, 119 finish	Each	List
3	4902-02-121	Short box strike, radius with dust box, mounting plate, 121 finish	Each	List
	4902-02-630	Short box strike, radius with dust box, mounting plate, US32D (630) finish	Each	List
	4901-01-119	Flush mount flat strike mortised with dust box, 119 finish	Each	List
4	4901-01-121	Flush mount flat strike mortised with dust box, 121 finish	Each	List
	4901-01-630	Flush mount flat strike mortised with dust box, US32D (630) finish	Each	List
	4901-02-119	Flush mount radius strike mortised with dust box, 119 finish	Each	List
5	4901-02-121	Flush mount radius strike mortised with dust box, 121 finish	Each	List
	4901-02-630	Flush mount radius strike mortised with dust box, US32D (630) finish	Each	List
6	4581-01	Cam plug 1-3/4"	Each	List
NS	4304-121	Surface mount strike, 121 finish	Each	List
	4304-630	Surface mount strike, US32D (630) finish	Each	List
NS	80-0180-421	Installation instructions	Each	Email Only

4300 Steel Hawk[®] Electrified Deadlatch

List = Refer to current pricelist NS = Not shown



4781 TWO-POINT DEADLATCH WITH PADDLE



* INCLUDED IN ESCUTCHEON ASS'Y PIN 41-0123-XX-IP OR AVAILABLE SEPERATLY

DEADLATCHES

4781 TWO-POINT DEADLATCH WITH PADDLE

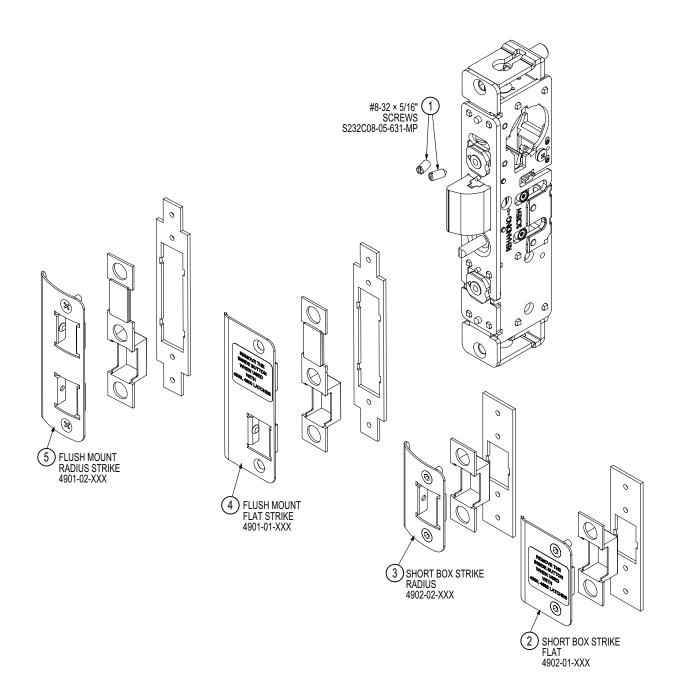
ITEM	PART NUMBER	DESCRIPTION	UNITS PKGD	2019 PRICE
1	S266-10R05N-119-MP	#10-32 × 5/16" flat head screw, 119 finish	Pkg. of 10	\$13. ⁰⁰
	S266-10R05N-603-MP	#10-32 × 5/16" flat head screw, 603 finish	Pkg. of 10	\$11.00
2	41-0975-02	Rivnut tool kit assembly	Each	\$13. ⁰⁰
2	41-0123-02-IP	Escutcheon assembly, "PUSH" to left, comes complete with items 13-16, 19-21, 23 below	Each	^{\$} 124. ⁰⁰
3	41-0123-04-IP	Escutcheon assembly, "PUSH" to right, comes complete with items 13-16, 19-21, 23 below	Each	\$124. ⁰⁰
4	29-0481-MP	Dogging key	Pkg. of 10	\$33.00
5	31-0079-MP	Dogging screw	Pkg. of 10	\$29.00
6	26-0413	Drive shaft	Each	\$13. ⁰⁰
7	S277-10R24-603-MP	#10-24 × 1-1/2" pan head screw	Pkg. of 10	\$10. ⁰⁰
8	20-0099	"PUSH" & "PULL" indicator label	Each	\$5. ⁰⁰
	41-0119-313	Paddle assembly, 313 finish	Each	\$63. ⁰⁰
9	41-0119-335	Paddle assembly, 335 finish	Each	\$63. ⁰⁰
	41-0119-628	Paddle assembly, 628 finish	Each	\$63. ⁰⁰
10	28-0070-MP	Spring clip	Pkg. of 10	\$6. ⁰⁰
11	91-0060	Return spring kit, includes all four springs	Pkg. of 4	\$ 9 .00
12	26-0383N-MP	Driver screw	Pkg. of 10	\$75. ⁰⁰
13	26-0055	Shaft	Each	\$5. ⁰⁰
14	26-0398N-MP	3/8"-24 set screw	Pkg. of 10	\$28. ⁰⁰
15	31-0964	Lower bolt guide assembly	Each	\$ 9 . ⁰⁰
16	25-0506-MP	Bolt guide bushing	Pkg. of 10	\$ 9 .00
17	41-0935	CVR final assembly, complete with bolts	Each	\$173. ⁰⁰
18	25-0062-01-MP	Spider	Pkg. of 10	\$22. ⁰⁰
19	S242A06-08-MP	#6-32 × 1/2" cap screw, rod piercing	Pkg. of 10	\$12. ⁰⁰
20	31-0944	Actuator, top assembly	Each	\$34. ⁰⁰
24	31-0945	Strike plate assembly	Each	\$22. ⁰⁰
21	31-0945-MP	Strike plate assembly multipack	Pkg. of 10	\$207. ⁰⁰
NS	80-0180-128	Instruction sheet, 4781	Each	Email Only
NS	80-0180-133	Dogging instruction sheet, 4781	Each	Email Only

4781 Two-Point Deadlatch with Paddle

NS = Not shown



4900 HEAVY DUTY DEADLATCH



DEADLATCHES

4900 HEAVY DUTY DEADLATCH

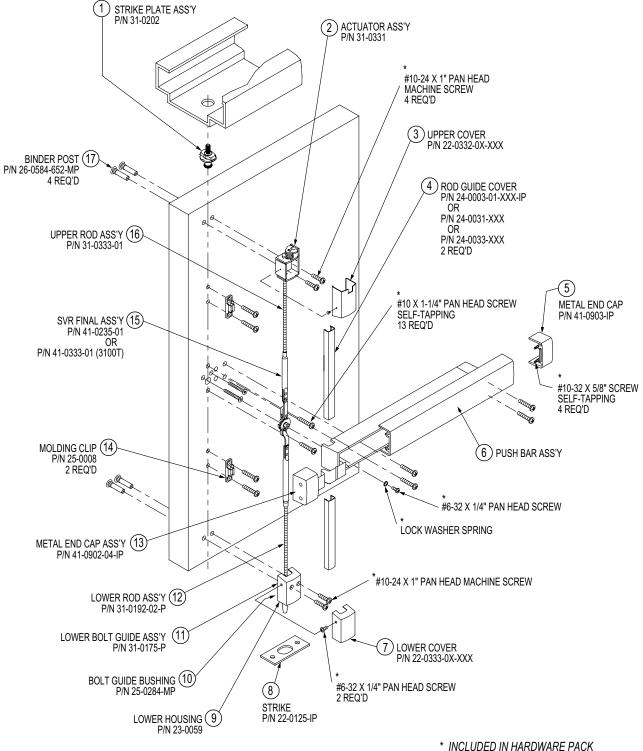
ITEM	PART NUMBER	DESCRIPTION	UNITS PKGD	2019 PRICE
1	S232C08-05-631-MP	$\#8-32 \times 5/16"$ slotted head screw for $31/32"$ backset	Pkg. of 10	\$11. ⁰⁰
	4902-01-119	Short box strike, flat with dust box, mounting plate, 119 finish	Each	List
2	4902-01-121	Short box strike, flat with dust box, mounting plate, 121 finish	Each	List
	4902-01-630	Short box strike, flat with dust box, mounting plate, US32D (630) finish	Each	List
	4902-02-119	Short box strike, radius with dust box, mounting plate, 119 finish	Each	List
3	4902-02-121	Short box strike, radius with dust box, mounting plate, 121 finish	Each	List
	4902-02-630	Short box strike, radius with dust box, mounting plate, US32D (630) finish	Each	List
	4901-01-119	Flush mount flat strike mortised with dust box, 119 finish	Each	List
4	4901-01-121	Flush mount flat strike mortised with dust box, 121 finish	Each	List
	4901-01-630	Flush mount flat strike mortised with dust box, US32D (630) finish	Each	List
	4901-02-119	Flush mount radius strike mortised with dust box, 119 finish	Each	List
5	4901-02-121	Flush mount radius strike mortised with dust box, 121 finish	Each	List
	4901-02-630	Flush mount radius strike mortised with dust box, US32D (630) finish	Each	List
NS	4506-02-630	Strike for use with 4920AN	Each	List
NS	91-4900-01-628	Loose parts kit, 4900	Each	\$26. ⁰⁰
CII	91-4920-02-628	Loose parts kit, 4920AN	Each	\$26. ⁰⁰

4900 Heavy Duty Deadlatch

List = Refer to current pricelist NS = Not shown



3100 Series SURFACE VERTICAL ROD EXIT DEVICE



INCLUDED IN HARDWARE PAC PIN 91-0831-01-XXX

² EXIT DEVICES

3100 Series SURFACE VERTICAL ROD EXIT DEVICE

3100 Series Surface Vertical Rod Exit Device (Including 3100T)

ITEM	PART NUMBER	DESCRIPTION	UNITS PKGD	2019 PRICE
1	31-0202	Strike plate assembly	Each	\$33. ⁰⁰
2	31-0331	Actuator assembly	Each	\$50. ⁰⁰
	22-0332-01-313	Upper cover, 313 finish	Each	\$32. ⁰⁰
	22-0332-01-335	Upper cover, 335 finish	Each	\$32.00
	22-0332-01-628	Upper cover, 628 finish	Each	\$32.00
3	22-0332-02-605	Upper cover, US3 (605) finish	Each	\$68. ⁰⁰
	22-0332-02-606	Upper cover, US4 (606) finish	Each	\$76. ⁰⁰
	22-0332-04-629	Upper cover, US32 (629) finish	Each	\$63. ⁰⁰
	22-0332-04-630	Upper cover, US32D (630) finish	Each	\$57. ⁰⁰
	24-0003-01-313	Rod guide cover, 313 finish	Each	\$68. ⁰⁰
	24-0003-01-335	Rod guide cover, 335 finish	Each	\$68. ⁰⁰
	24-0003-01-628	Rod guide cover, 628 finish	Each	\$68. ⁰⁰
4	24-0031-605	Rod guide cover, US3 (605) finish	Each	\$207. ⁰⁰
	24-0031-606	Rod guide cover, US4 (606) finish	Each	\$207. ⁰⁰
	24-0033-629	Rod guide cover, US32 (629) finish	Each	\$112.00
	24-0033-630	Rod guide cover, US32D (630) finish	Each	\$112.00
5	41-0903	End cap assembly, hinge end — metal	Each	\$23. ⁰⁰
	3100 Push Bar — 313, 335, 628 finish	Push bar assembly: order by exit device Series (3100), door opening width and 313, 335, or 628 finish	Each	\$ 143 .ºº
6	3100 Push Bar — 630 finish	Push bar assembly: order by exit device Series (3100), door opening width and US32D (630) finish	Each	\$382.00
	3100 Push Bar — 605, 606, 629 finish	Push bar assembly: order by exit device Series (3100), door opening width, and US3 (605), US4 (606), US32 (629) finishes	Each	\$432. ⁰⁰
	22-0333-01-313	Lower cover, 313 finish	Each	\$32. ⁰⁰
	22-0333-01-628	Lower cover, 628 finish	Each	\$32. ⁰⁰
7	22-0333-02-605	Lower cover, US3 (605) finish	Each	\$64. ⁰⁰
/	22-0333-02-606	Lower cover, US4 (606) finish	Each	\$64. ⁰⁰
	22-0333-04-629	Lower cover, US32 (629) finish	Each	\$64. ⁰⁰
	22-0333-04-630	Lower cover, US32D (630) finish	Each	\$64. ⁰⁰
8	22-0125	Strike (ANSI)	Each	\$22. ⁰⁰
9	23-0059	Lower housing	Each	\$201.00
10	25-0284-MP	Bolt guide bushing	Pkg. of 10	\$ 9 .00
11	31-0175-P	Lower bolt guide assembly	Each	\$18. ⁰⁰
12	31-0192-02-P	Lower rod assembly	Each	\$38.00
13	41-0902-04-IP	End cap assembly, nose end — metal	Each	\$28. ⁰⁰
14	25-0008	Molding clip	Each	\$9. ⁰⁰
45	41-0235-01	SVR final assembly, complete with rods	Each	\$247. ⁰⁰
15	41-0333-01	SVR final assembly, complete with rod for top rod devices	Each	\$190. ⁰⁰
16	31-0333-01	Upper rod assembly	Each	\$63. ⁰⁰
17	26-0584-652-MP	Binder post with screws	2-Pack	\$26. ⁰⁰
	91-0831-01-335	Hardware pack for 313, 335 finishes	Each	\$12.00
*	91-0831-01-605	Hardware pack for US3 (605), US4 (606) finishes	Each	\$19. ⁰⁰
	91-0831-01-630	Hardware pack for 628, US32 (629), US32D (630) finishes	Each	\$10.00
NS	80-0180-86-01	Template, 3100	Each	Email Only
NS	80-0180-81	Installation sheet, 3100	Each	Email Only
NS	80-0180-481	Top rod, metal door installation sheet, 3100T	Each	Email Only
NS	80-0180-483	Top rod, wood door installation sheet, 3100W	Each	Email Only

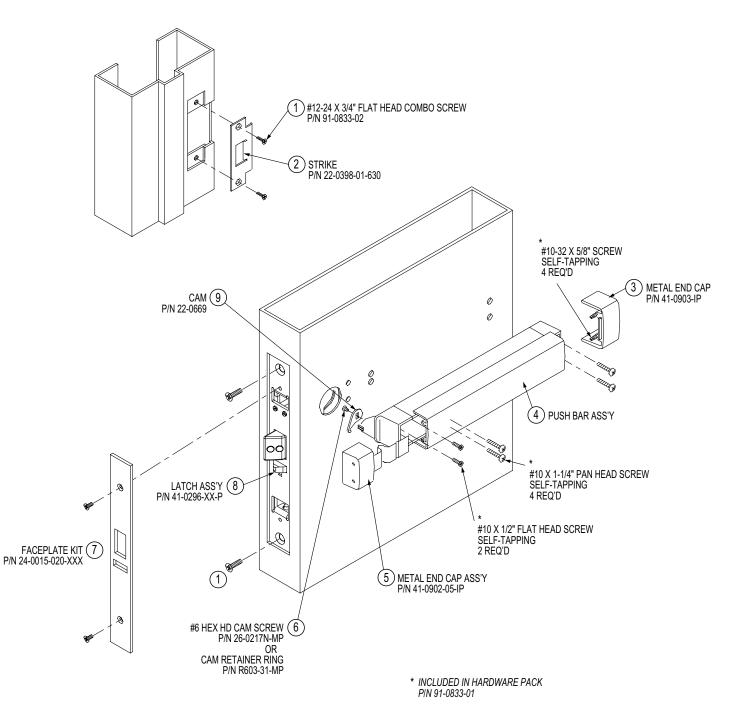
NS = Not shown Note: Consult factory for doors over 54" above push bar centerline.



US adamsrite.com | 800.872.3267 | customerservice.adamsrite@assaabloy.com CANADA assaabloydss.ca | 800.461.3007 | sales.dss.ca@assaabloy.com

Patent pending and/or patent www.assaabloydss.com/patents. Copyright © 2020, Hanchett Entry Systems, Inc., an ASSA ABLOY Group company. All rights reserved. Reproduction in whole or in part without the express written permission of Hanchett Entry Systems, Inc. is prohibited.

3300 Series MORTISE EXIT DEVICE



²⁴ EXIT DEVICES

3300 Series MORTISE EXIT DEVICE

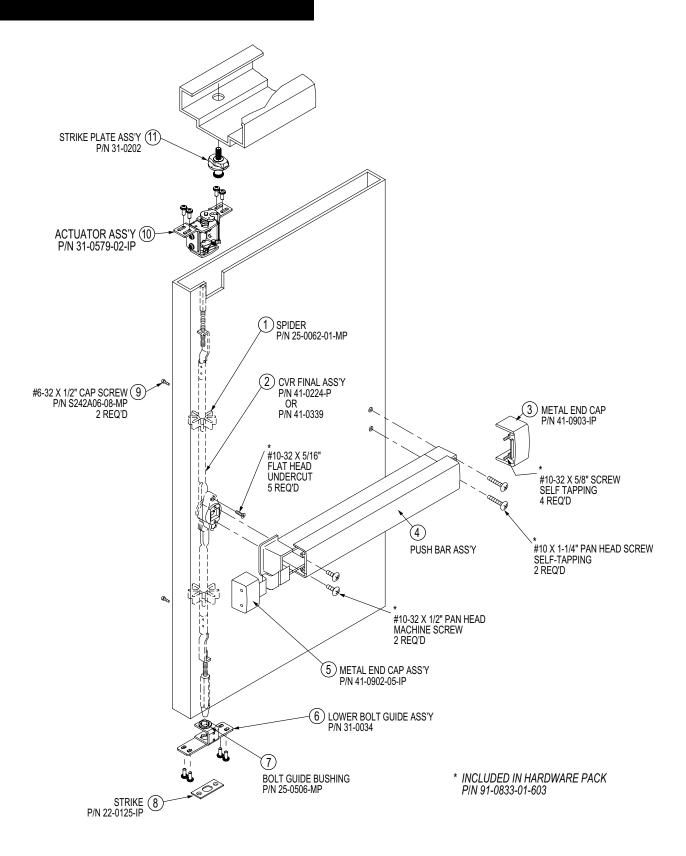
3300 Series Mortise Exit Device

ITEM	PART NUMBER	DESCRIPTION	UNITS PKGD	2019 PRICE
1	91-0833-02	#12-24 × 3/4" flat head combo screw	Each	\$6. ⁰⁰
2	22-0398-01-630	Strike plate	Each	\$28. ⁰⁰
3	41-0903	End cap assembly, hinge end — metal	Each	\$23. ⁰⁰
	3300 Push Bar — 313, 335, 628 finish	Push bar assembly: order by exit device Series (3300), door opening width and 313, 335, or 628 finish	Each	\$143. ⁰⁰
4	3300 Push Bar — 630 finish	Push bar assembly: order by exit device Series (3300), door opening width and US32D (630) finish	Each	\$382. ⁰⁰
	3300 Push Bar — 605, 606, 629 finish	Push bar assembly: order by exit device Series (3300), door opening width and US3 (605), US4 (606), US32 (629) finishes	Each	\$432. ⁰⁰
5	41-0902-05	End cap assembly, nose end — metal	Each	\$28. ⁰⁰
6	26-0217N-MP	#6 hex head cam screw	Pkg. of 10	\$15. ⁰⁰
0	R603-31-MP	Cam retainer ring (past production)	Pkg. of 10	\$15. ⁰⁰
7	24-0015-020-335	Faceplate kit with screws, 335 finish	Each	List
	24-0015-020-628	Faceplate kit with screws, 628 finish	Each	List
0	41-0296-01-P	Latch assembly (LHR)	Each	\$456. ⁰⁰
8	41-0296-02-P	Latch assembly (RHR)	Each	\$456.00
9	22-0672	Cam (latchbolt retract), screw attachment	Each	\$5. ⁰⁰
*	91-0833-01	Hardware pack	Each	\$10. ⁰⁰
NS	80-0180-122-01	Device template, 3300	Each	Email Only
NS	80-0180-122-02	Strike template, 3300	Each	Email Only
NS	80-0180-83	Installation sheet, 3300	Each	Email Only

List = Refer to current pricelist NS = Not shown



3600 Series CONCEALED VERTICAL ROD



EXIT DEVICES

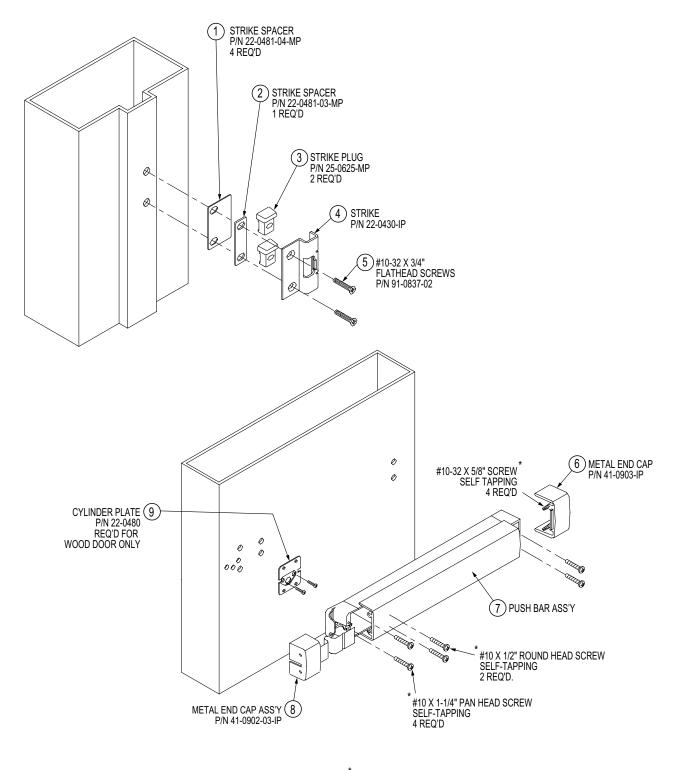
3600 Series CONCEALED VERTICAL ROD

ITEM	PART NUMBER	DESCRIPTION	UNITS PKGD	2019 PRICE
1	25-0062-01-MP	Spider	Pkg. of 10	\$22. ⁰⁰
2	41-0224-P	CVR final assembly, complete with bolts	Each	\$161. ⁰⁰
2	41-0339	CVR final assembly, complete with bolt for top rod devices	Each	\$179. ⁰⁰
3	41-0903	End cap assembly, hinge end — metal	Each	\$23. ⁰⁰
	3600 Push Bar — 313, 335, 628 finish	Push bar assembly: order by exit device Series (3600), door opening width and 313, 335, or 628 finish	Each	\$143. ⁰⁰
4	3600 Push Bar — 630 finish	Push bar assembly: order by exit device Series (3600), door opening width and US32D (630) finish	Each	\$382.00
	3600 Push Bar — 605, 606, 629 finish	Push bar assembly: order by exit device Series (3600), door opening width and US3 (605), US4 (606), US32 (629) finishes	Each	\$432. ⁰⁰
5	41-0902-05	End cap assembly, nose end — metal	Each	\$28. ⁰⁰
6	31-0034	Lower bolt guide assembly	Each	\$11. ⁰⁰
7	25-0506-MP	Bolt guide bushing	Pkg. of 10	\$9. ⁰⁰
8	22-0125	Strike (ANSI)	Each	\$22. ⁰⁰
9	S242A06-08-MP	#6-32 × 1/2" cap screw, rod piercing	Pkg. of 10	\$12.00
10	31-0579-02	Top actuator assembly	Each	\$112. ⁰⁰
11	31-0202	Strike plate assembly	Each	\$33.00
*	91-0836-01-603	Hardware pack	Each	\$14. ⁰⁰
NS	80-0180-87-01	Exit device template, 3600	Each	Email Only
NS	80-0180-87-02	Strike template, 3600	Each	Email Only
NS	80-0180-487-01	Exit device template, 3600T	Each	Email Only
NS	80-0180-487-02	Strike template, 3600T	Each	Email Only
NS	80-0180-84	Installation sheet, 3600	Each	Email Only
NS	80-0180-486	Installation sheet, 3600T	Each	Email Only

3600 Series Metal Door Concealed Vertical Rod (Including 3600T)

NS = Not shown





INCLUDED IN HARDWARE PACK P/N 91-0837-01

EXIT DEVICES

3700 Series RIM EXIT DEVICE

3700 Series Rim Exit Device

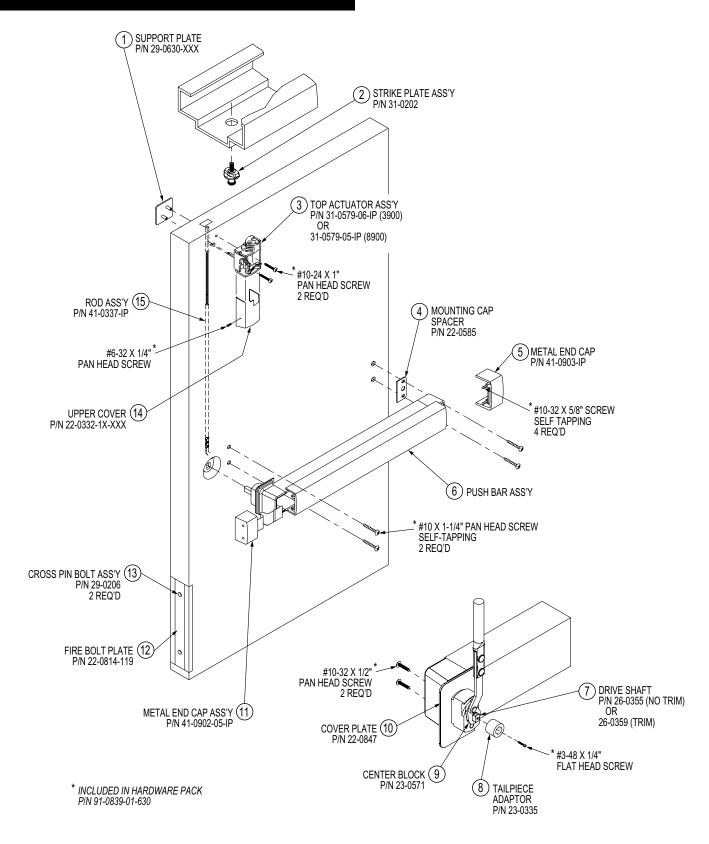
ITEM	PART NUMBER	DESCRIPTION	UNITS PKGD	2019 PRICE
1	22-0481-04-MP	Strike spacer	Pkg. of 10	\$23. ⁰⁰
2	22-0481-03-MP	Strike spacer	Pkg. of 10	\$23.00
3	25-0625-MP	Strike plug	Pkg. Of 2	\$12. ⁰⁰
4	22-0430	Strike	Each	\$11. ⁰⁰
5	91-0837-02	#10-32 \times 3/4" flat head screws	Pkg. of 2	\$ 6. 00
6	41-0903	End cap assembly, hinge end — metal	Each	\$23. ⁰⁰
	3700 Push Bar — 313, 335, 628 finish	Push bar assembly: order by exit device Series (3700), door opening width and 313, 335, or 628 finish	Each	\$143. ⁰⁰
7	3700 Push Bar — 630 finish	Push bar assembly: order by exit device Series (3700), door opening width and US32D (630) finish	Each	\$382.00
	3700 Push Bar — 605, 606, 629 finish	Push bar assembly: order by exit device Series (3700), door opening width and US3 (605), US4 (606), US32 (629) finishes	Each	\$432.00
8	41-0902-03	End cap assembly, latch end — metal	Each	\$28. ⁰⁰
9	22-0480	Cylinder plate for wood door applications	Each	\$12. ⁰⁰
*	91-0837-01	Hardware pack	Each	\$6. ⁰⁰
NS	80-0180-124-01	Device template, 3700	Each	Email Only
NS	80-0180-124-02	Strike template, 3700	Each	Email Only
NS	80-0180-85	Installation sheet, 3700	Each	Email Only

NS = Not shown



3900/8900 Series

SURFACE CONCEALED



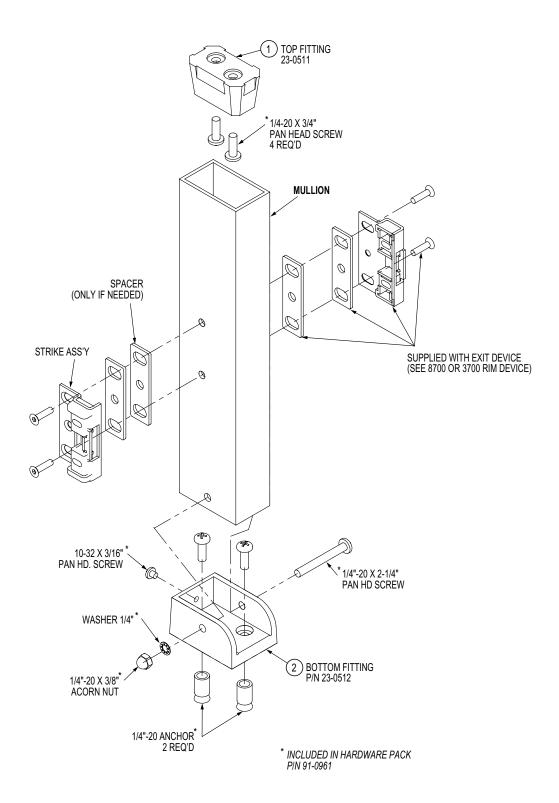
3900/8900 Series SURFACE CONCEALED VERTICAL ROD

TEM	PART NUMBER	DESCRIPTION	UNITS PKGD	2019 PRICE
	29-0630-121	Support plate, 121 finish	Each	\$81. ⁰⁰
1	29-0630-626	Support plate, US26D (626) finish	Each	\$ 92 .00
2	31-0202	Strike plate assembly	Each	\$33. ⁰⁰
3	31-0579-06	Top actuator assembly, 3900	Each	\$143. ⁰⁰
3	31-0579-05	Top actuator assembly, 8900	Each	\$130. ⁰⁰
4	22-0585	Mounting cap spacer	Each	\$6. ⁰⁰
5	41-0903	End cap assembly, hinge end — metal	Each	\$23. ⁰⁰
	3900 Push Bar — 313, 335, 628 finish	Push bar assembly: order by exit device Series (3900/8900), door opening width and 313, 335, or 628 finish	Each	\$143. ⁰⁰
6	3900 Push Bar — 630 finish	Push bar assembly: order by exit device Series (3900/8900), door opening width and US32D (630) finish	Each	\$382. ⁰⁰
	3900 Push Bar — 605, 606, 629 finish	Push bar assembly: order by exit device Series (3900/8900), door opening width and and US3 (605), US4 (606), US32 (629) finishes	Each	\$432. ⁰⁰
_	26-0355	Drive shaft (no trim)	Each	\$45. ⁰⁰
7	26-0359	Drive shaft (trim)	Each	\$45. ⁰⁰
8	23-0335	Tailpiece adapter	Each	\$7.00
9	23-0571	Center block	Each	\$26. ⁰⁰
10	22-0847	Cover plate	Each	\$6. ⁰⁰
11	41-0902-05	End cap assembly, nose end — metal	Each	\$28. ⁰⁰
12	22-0814-119	Fire bolt plate	Each	\$50. ⁰⁰
13	29-0206	Cross pin bolt assembly	Each	\$76. ⁰⁰
	22-0332-11-313	Upper cover, 313 finish	Each	\$52. ⁰⁰
	22-0332-11-335	Upper cover, 335 finish	Each	\$52. ⁰⁰
14	22-0332-11-628	Upper cover, 628 finish	Each	\$52. ⁰⁰
	22-0332-14-629	Upper cover, US32 (629) finish	Each	\$81. ⁰⁰
	22-0332-14-630	Upper cover, US32D (630) finish	Each	\$81. ⁰⁰
15	41-0337-IP	Rod assembly	Each	\$96. ⁰⁰
*	91-0839-01-630	Hardware pack	Each	\$19. ⁰⁰
NS	80-0180-392	Door template, 3900/8900	Each	Email Only
NS	80-0180-390	Installation sheet, 3900/8900	Each	Email Only
NS	80-0180-86-02	Frame template, 3900/8900	Each	Email Only

3900/8900 Series Wood Door Surface Concealed Vertical Rod

NS = Not shown Note: Consult factory for doors over 54" above push bar centerline.





³² EXIT DEVICES

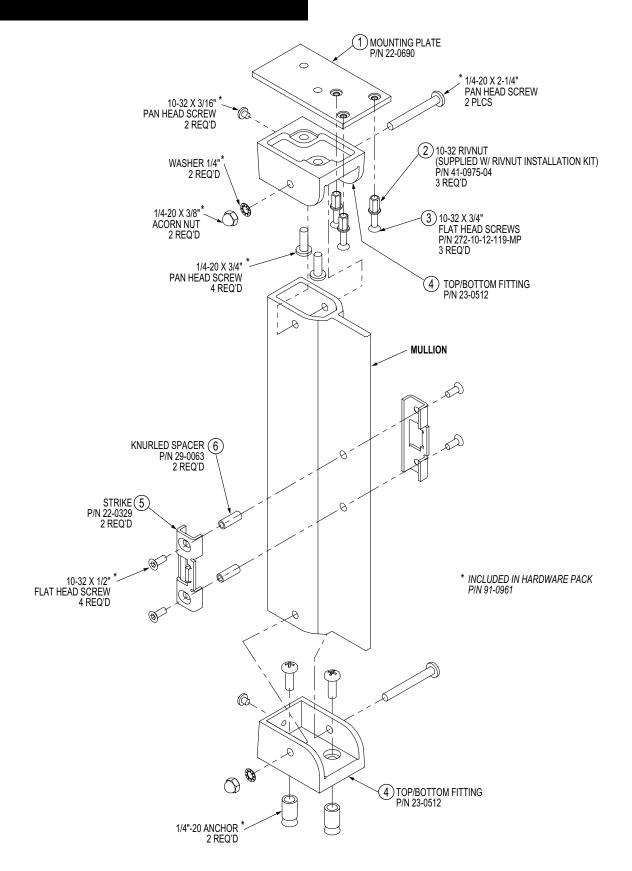
3889 Removable Mullion for Hollow Metal or Wood Doors

ITEM	PART NUMBER	DESCRIPTION	UNITS PKGD	2019 PRICE
1	23-0511	Top fitting	Each	\$92. ⁰⁰
2	23-0512	Bottom fitting	Each	\$96.00
NS	91-0961	Hardware pack	Each	^{\$} 14. ⁰⁰



US adamsrite.com | 800.872.3267 | customerservice.adamsrite@assaabloy.com CANADA assaabloydss.ca | 800.461.3007 | sales.dss.ca@assaabloy.com

Patent pending and/or patent www.assaabloydss.com/patents. Copyright © 2020, Hanchett Entry Systems, Inc., an ASSA ABLOY Group company. All rights reserved. Reproduction in whole or in part without the express written permission of Hanchett Entry Systems, Inc. is prohibited.

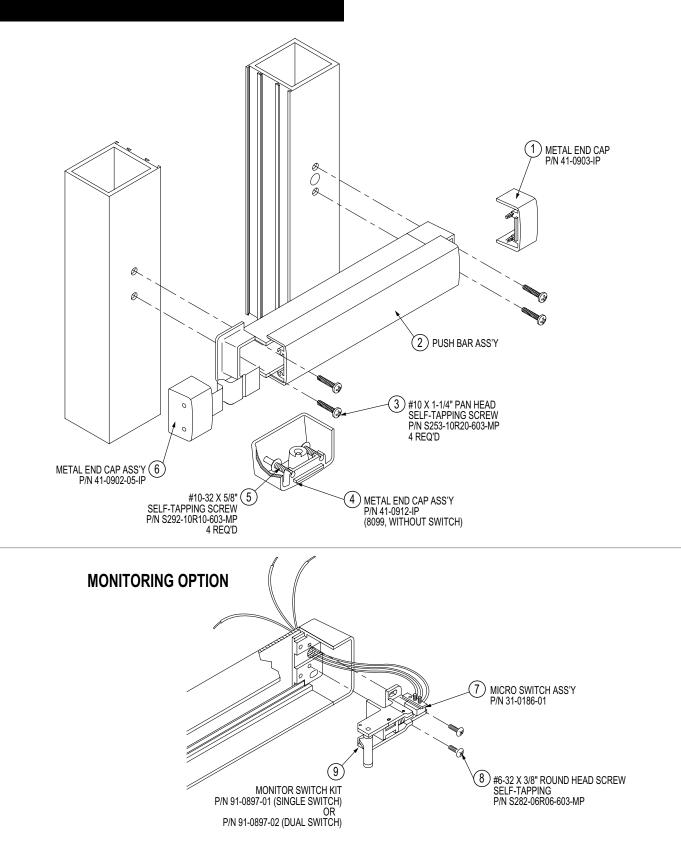


EXIT DEVICES

3890 Removable Mullion for Aluminum Doors

ITEM	PART NUMBER	DESCRIPTION	UNITS PKGD	2019 PRICE
1	22-0690	Mounting plate	Each	\$68. ⁰⁰
2	41-0975-04	Rivnut tool kit assembly	Each	\$14. ⁰⁰
3	S272-10-12-119-MP	#10-32 \times 3/4" flat head screw	Pkg. of 10	\$9. ⁰⁰
4	23-0512	Bottom fitting	Each	\$96. ⁰⁰
5	22-0329	Strike	Each	\$17. ⁰⁰
6	29-0063	Knurled spacer	Each	^{\$} 26. ⁰⁰
NS	91-0961	Hardware pack	Each	\$14. ⁰⁰





EXIT DEVICES

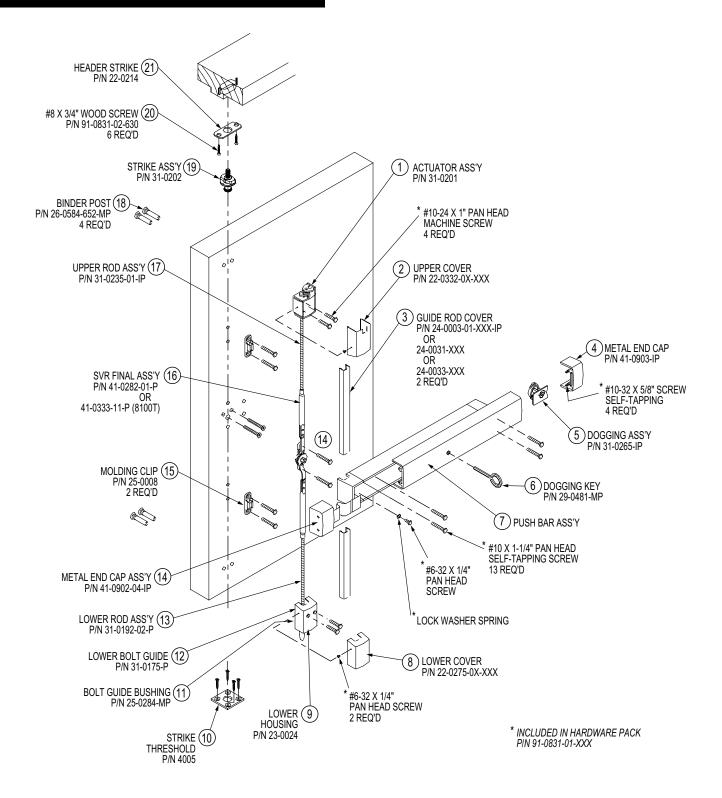
8099/8099M Dummy Pushbar

ITEM	PART NUMBER	DESCRIPTION	UNITS PKGD	2019 PRICE
1	41-0903	End cap assembly, hinge end — metal	Each	\$23. ⁰⁰
	8099 Push Bar — 313, 335, 628 finish	Push bar assembly: order by exit device Series (8099M only), door opening width and 313, 335, or 628 finish	Each	\$143. ⁰⁰
2	8099 Push Bar — 630 finish	Push bar assembly: order by exit device Series (8099M only), door opening width and US32D (630) finish	Each	\$382. ⁰⁰
	8099 Push Bar — 605, 606, 629 finish	Push bar assembly: order by exit device Series (8099M only), door opening widthand US3 (605), US4 (606), US32 (629) finishes	Each	\$432. ⁰⁰
3	S253-10R20-603-MP	#10 × 1-1/4" pan head self-tapping screw	Pkg. of 10	\$9. ⁰⁰
4	41-0912	End cap assembly, nose end, for 8099 Dummy Pushbar without switch	Each	\$23. ⁰⁰
5	S292-10R10-603-MP	#10-32 × 5/8" self-tapping screw	Pkg. of 10	\$10. ⁰⁰
6	41-0902-05	End cap assembly, nose end — metal	Each	\$28. ⁰⁰
7	31-0186-01	Microswitch assembly with wires	Each	\$73. ⁰⁰
8	S282-06R06-603-MP	#6-32 × 3/8" round head self-tapping screw	Pkg. of 10	\$9. ⁰⁰
0	91-0897-01	Single switch monitor kit (includes: monitor switch assembly, screws, wire nuts and installation instructions)	Each	List
9	91-0897-02	Dual switches monitor kit (includes: monitor switch assembly, screws, wire nuts and installation instructions)	Each	List
NS	80-0180-050	Installation sheet 8099	Each	Email Only
NS	80-0180-250	Installation sheet 8099M	Each	Email Only
NS	80-0180-148	Wiring instruction sheet, 8099M	Each	Email Only

List = Refer to current pricelist NS = Not shown



8100 Series SURFACE VERTICAL ROD



EXIT DEVICES

8100 Series

8100 Series Surface Vertical Rod Exit Device

ΓEM	PART NUMBER	DESCRIPTION	UNITS PKGD	2019 PRICE
1	31-0201	Actuator assembly	Each	\$42. ⁰⁰
	22-0332-01-313	Upper cover, 313 finish	Each	\$32. ⁰⁰
	22-0332-01-335	Upper cover, 335 finish	Each	\$32.00
	22-0332-01-628	Upper cover, 628 finish	Each	\$32.00
2	22-0332-02-605	Upper cover, US3 (605) finish	Each	\$68. ⁰⁰
	22-0332-02-606	Upper cover, US4 (606) finish	Each	\$76. ⁰⁰
	22-0332-04-629	Upper cover, US32 (629) finish	Each	\$63. ⁰⁰
	22-0332-04-630	Upper cover, US32D (630) finish	Each	\$57. ⁰⁰
	24-0003-01-313	Rod guide cover, 313 finish	Each	\$68. ⁰⁰
	24-0003-01-335	Rod guide cover, 335 finish	Each	\$68. ⁰⁰
	24-0003-01-628	Rod guide cover, 628 finish	Each	\$68. ⁰⁰
3	24-0031-605	Rod guide cover, US3 (605) finish	Each	\$207. ⁰⁰
	24-0031-606	Rod guide cover, US4 (606) finish	Each	\$207. ⁰⁰
	24-0033-629	Rod guide cover, US32 (629) finish	Each	\$112. ⁰⁰
	24-0033-630	Rod guide cover, US32D (630) finish	Each	\$112. ⁰⁰
4	41-0903	End cap assembly, hinge end — metal	Each	\$23. ⁰⁰
5	31-0265	Dogging assembly, complete	Each	\$21. ⁰⁰
6	29-0481-MP	Dogging key	Pkg. of 10	\$33. ⁰⁰
	8100 Push Bar — 313, 335, 628 finish	Push bar assembly: order by exit device Series (8100), door opening width and 313, 335, or 628 finish	Each	\$143. ⁰⁰
7	8100 Push Bar — 630 finish	Push bar assembly: order by exit device Series (8100), door opening width and US32D (630) finish	Each	\$382. ⁰⁰
	8100 Push Bar — 605, 606, 629 finish	Push bar assembly: order by exit device Series (8100), door opening width and US3 (605), US4 (606), US32 (629) finishes	Each	\$432. ⁰⁰
	22-0275-01-313	Lower cover, 313 finish	Each	\$32.00
	22-0275-01-335	Lower cover, 335 finish	Each	\$32.00
	22-0275-01-628	Lower cover, 628 finish	Each	\$32. ⁰⁰
8	22-0275-02-605	Lower cover, US3 (605) finish	Each	\$68. ⁰⁰
	22-0275-02-606	Lower cover, US4 (606) finish	Each	\$68. ⁰⁰
	22-0275-04-629	Lower cover, US32 (629) finish	Each	\$58. ⁰⁰
	22-0275-04-630	Lower cover, US32D (630) finish	Each	\$57.00
9	23-0024	Lower housing	Each	\$32.00
10	4005	Strike for 4015 Threshold Bolt	Each	List
11	25-0284-MP	Bolt guide bushing	Pkg. of 10	\$9. ⁰⁰
12	31-0175-P	Lower bolt guide assembly	Each	\$18. ⁰⁰
13	31-0192-02-P	Lower rod assembly	Each	\$38.00
14	41-0902-04	End cap assembly, nose end — metal	Each	\$28. ⁰⁰
15	25-0008	Molding clip	Each	\$9. 00
40	41-0282-01-P	SVR final assembly, complete with rods	Each	\$228. ⁰⁰
16	41-0333-11-P	SVR final assembly, top rod	Each	\$156. ⁰⁰
17	31-0235-01	Upper rod assembly	Each	\$46. ⁰⁰
18	26-0584-652-MP	Binder post with screws	2-Pack	\$26. ⁰⁰
19	31-0202	Strike plate assembly	Each	\$33.00
20	91-0831-02-630	Strike screw pack for wood frame	Pkg. of 6	\$9 .00
21	22-0214	Header strike for wood frame	Each	\$26. ⁰⁰
	91-0831-01-335	Hardware pack for 313, 335 finishes	Each	\$12.00
*	91-0831-01-605	Hardware pack for US3 (605), US4 (606) finishes	Each	\$19. ⁰⁰
	91-0831-01-630	Hardware pack for 628, US32 (629), US32D (630) finishes	Each	\$10. ⁰⁰
NS	80-0180-198-01	Exit device template, 8100	Each	Email On
NS	80-0180-198-02	Strike template, 8100	Each	Email On
NS	80-0180-194	Metal frame installation sheet, 8100	Each	Email On
NS	80-0180-195	Wood frame installation sheet, 8100	Each	Email On

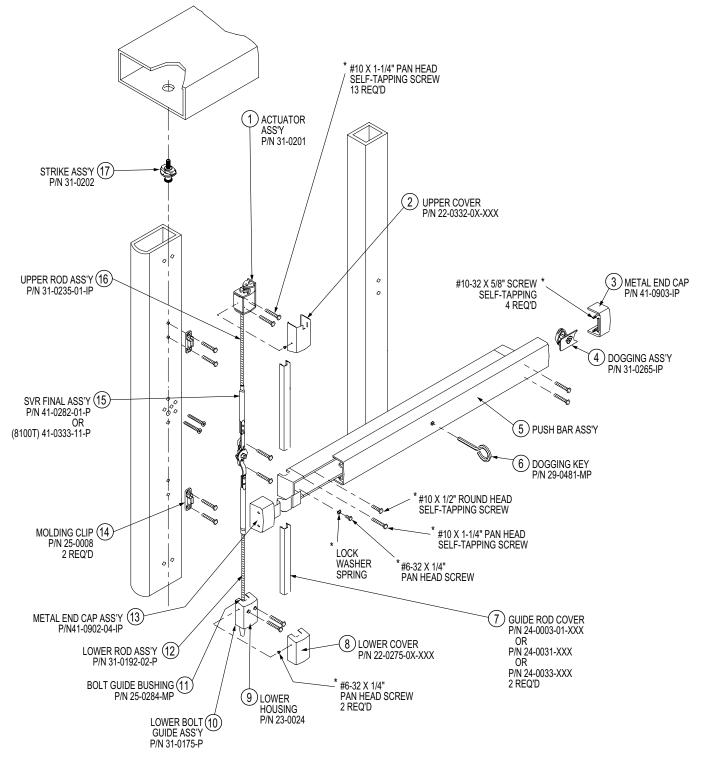
List = Refer to current pricelist NS = Not shown

US adamsrite.com | 800.872.3267 | customerservice.adamsrite@assaabloy.com CANADA assaabloydss.ca | 800.461.3007 | sales.dss.ca@assaabloy.com



Patent pending and/or patent www.assaabloydss.com/patents. Copyright © 2020, Hanchett Entry Systems, Inc., an ASSA ABLOY Group company. All rights reserved. Reproduction in whole or in part without the express written permission of Hanchett Entry Systems, Inc. is prohibited.

8200 Series SURFACE VERTICAL ROD



* INCLUDED IN HARDWARE PACK PIN 91-0831-01-XXX

EXIT DEVICES

8200 Series SURFACE VERTICAL ROD

ITEM	PART NUMBER	DESCRIPTION	UNITS PKGD	2019 PRICE
1	31-0201	Actuator assembly	Each	\$42. ⁰⁰
	22-0332-01-313	Upper cover, 313 finish	Each	\$32.00
	22-0332-01-335	Upper cover, 335 finish	Each	\$32.00
	22-0332-01-628	Upper cover, 628 finish	Each	\$32. ⁰⁰
2	22-0332-02-605	Upper cover, US3 (605) finish	Each	\$68. ⁰⁰
	22-0332-02-606	Upper cover, US4 (606) finish	Each	\$76. ⁰⁰
	22-0332-04-629	Upper cover, US32 (629) finish	Each	\$63. ⁰⁰
	22-0332-04-630	Upper cover, US32D (630) finish	Each	\$57. ⁰⁰
3	41-0903	End cap assembly, hinge end — metal	Each	\$23. ⁰⁰
4	31-0265	Dogging assembly, complete	Each	\$21. ⁰⁰
	8200 Push Bar — 313, 335, 628 finish	Push bar assembly: order by exit device Series (8200), door opening width and 313, 335, or 628 finish	Each	\$143. ⁰⁰
5	8200 Push Bar — 630 finish	Push bar assembly: order by exit device Series (8200), door opening width and US32D (630) finish	Each	\$382.00
	8200 Push Bar — 605, 606, 629 finish	Push bar assembly: order by exit device Series (8200), door opening width and US3 (605), US4 (606), US32 (629) finishes	Each	\$432. ⁰⁰
6	29-0481-MP	Dogging key	Pkg. of 10	\$33.00
	24-0003-01-313	Rod guide cover, 313 finish	Each	\$68. ⁰⁰
	24-0003-01-335	Rod guide cover, 335 finish	Each	\$68. ⁰⁰
	24-0003-01-628	Rod guide cover, 628 finish	Each	\$68. ⁰⁰
7	24-0031-605	Rod guide cover, US3 (605) finish	Each	\$207. ⁰⁰
	24-0031-606	Rod guide cover, US4 (606) finish	Each	\$207. ⁰⁰
	24-0033-629	Rod guide cover, US32 (629) finish	Each	\$112. ⁰⁰
	24-0033-630	Rod guide cover, US32D (630) finish	Each	\$112. ⁰⁰
	22-0275-01-313	Lower cover, 313 finish	Each	\$32.00
	22-0275-01-335	Lower cover, 335 finish	Each	\$32. ⁰⁰
	22-0275-01-628	Lower cover, 628 finish	Each	\$32. ⁰⁰
8	22-0275-02-605	Lower cover, US3 (605) finish	Each	\$68. ⁰⁰
	22-0275-02-606	Lower cover, US4 (606) finish	Each	\$68. ⁰⁰
	22-0275-04-629	Lower cover, US32 (629) finish	Each	\$58. ⁰⁰
	22-0275-04-630	Lower cover, US32D (630) finish	Each	\$57. ⁰⁰
9	23-0024	Lower housing	Each	\$32. ⁰⁰
10	31-0175-P	Lower bolt guide assembly	Each	\$18. ⁰⁰
11	25-0284-MP	Bolt guide bushing	Pkg. of 10	\$9. ⁰⁰
12	31-0192-02-P	Lower rod assembly	Each	\$38.00
13	41-0902-04	End cap assembly, nose end — metal	Each	\$28. ⁰⁰
14	25-0008	Molding clip	Each	\$9. ⁰⁰
15	41-0282-01-P	SVR final assembly, complete with rods	Each	\$228. ⁰⁰
	41-0333-11-P	SVR final assembly, top rod	Each	\$156. ⁰⁰
16	31-0235-01	Upper rod assembly	Each	\$46. ⁰⁰
17	31-0202	Strike plate assembly	Each	\$33.00
	91-0831-01-335	Hardware pack for 313, 335 finishes	Each	\$12. ⁰⁰
NS	91-0831-01-605	Hardware pack for US3 (605), US4 (606) finishes	Each	\$19. ⁰⁰
	91-0831-01-630	Hardware pack for 628, US32 (629), US32D (630) finishes	Each	\$10. ⁰⁰
NS	80-0180-199-01	Exit device template, 8200	Each	Email Only
NS	80-0180-199-02	Strike template, 8200	Each	Email Only
NS	80-0180-196	Installation sheet, 8200	Each	Email Only

8200 Series Narrow Stile Surface Vertical Rod

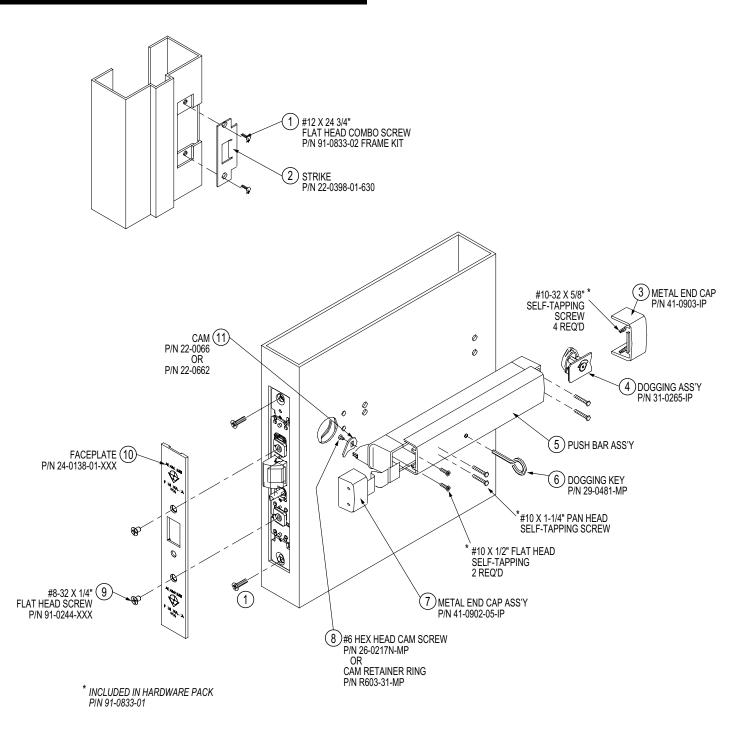
NS = Not shown Note: Consult factory for doors over 54" above push bar.



US adamsrite.com | 800.872.3267 | customerservice.adamsrite@assaabloy.com CANADA assaabloydss.ca | 800.461.3007 | sales.dss.ca@assaabloy.com

Patent pending and/or patent www.assaabloydss.com/patents. Copyright © 2020, Hanchett Entry Systems, Inc., an ASSA ABLOY Group company. All rights reserved. Reproduction in whole or in part without the express written permission of Hanchett Entry Systems, Inc. is prohibited.

8300 Series MORTISE EXIT DEVICE



EXIT DEVICES

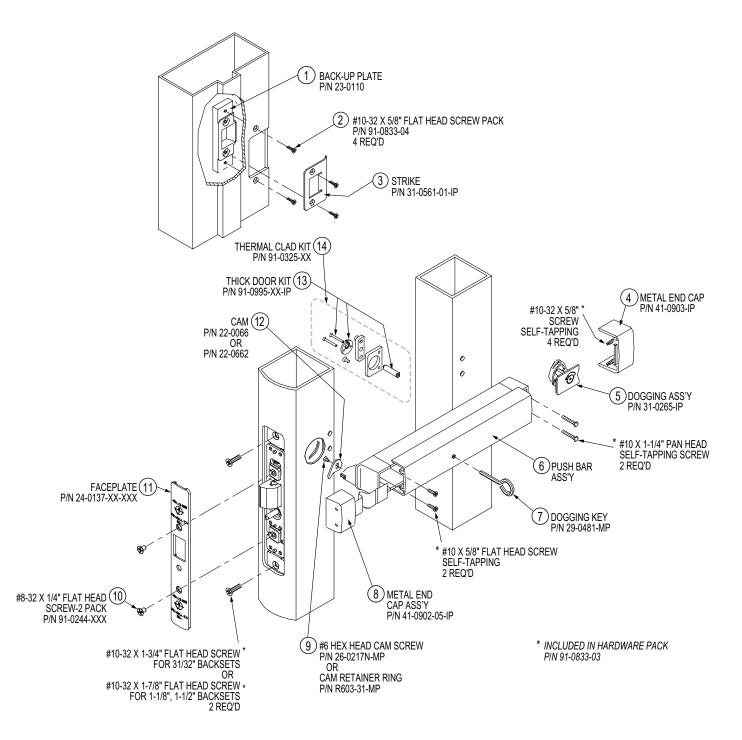
8300 Series MORTISE EXIT DEVICE

8300 Series Mortise Exit Device

TEM	PART NUMBER	DESCRIPTION	UNITS PKGD	2019 PRICE
1	91-0833-02	#12-24 × 3/4" flat head combo screw	Each	\$ 6 . ⁰⁰
2	22-0398-01-630	Strike plate	Each	\$28. ⁰⁰
3	41-0903-IP	End cap assembly, hinge end — metal	Each	\$23. ⁰⁰
4	31-0265-IP	Dogging assembly, complete	Each	\$21. ⁰⁰
	8300 Push Bar — 313, 335, 628 finish	Push bar assembly: order by exit device Series (8300), door opening width and 313, 335, or 628 finish	Each	\$143. ⁰⁰
5	8300 Push Bar — 630 finish	Push bar assembly: order by exit device Series (8300), door opening width and US32D (630) finish	Each	\$382.00
	8300 Push Bar — 605, 606, 629 finish	Push bar assembly: order by exit device Series (8300), door opening widthand US3 (605), US4 (606), US32 (629) finishes	Each	\$432.00
6	29-0481-MP	Dogging key	Pkg. of 10	\$33.00
7	41-0902-05	End cap assembly, nose end — metal	Each	\$28. ⁰⁰
8	26-0217N-MP	#6 hex head cam screw	Pkg. of 10	\$15. ⁰⁰
0	R603-31-MP	Cam retainer ring (past production)	Pkg. of 10	\$15. ⁰⁰
9	91-0244-335-P	#8-32 × 1/4" flat head screws, 335 finish	Pkg. of 2	\$5. ⁰⁰
9	91-0244-628	#8-32 \times 1/4" flat head screws, 628 finish	Pkg. of 2	\$5.00
	24-0138-01-313	Faceplate kit with screws, 313 finish	Each	List
10	24-0138-01-335	Faceplate kit with screws, 335 finish	Each	List
	24-0138-01-628	Faceplate kit with screws, 628 finish	Each	List
11	22-0066	Latchbolt retraction cam with screw attachment	Each	\$11. ⁰⁰
11	22-0662	Latchbolt retraction cam with retainer clip attachment	Each	\$10. ⁰⁰
*	91-0833-01	Hardware pack	Each	\$10. ⁰⁰
NS	80-0180-122-01	Device template, 3300	Each	Email Only
NS	80-0180-122-02	Strike template, 3300	Each	Email Only
NS	80-0180-36	Installation sheet, 8300	Each	Email Only

List = Refer to current pricelist NS = Not shown





EXIT DEVICES

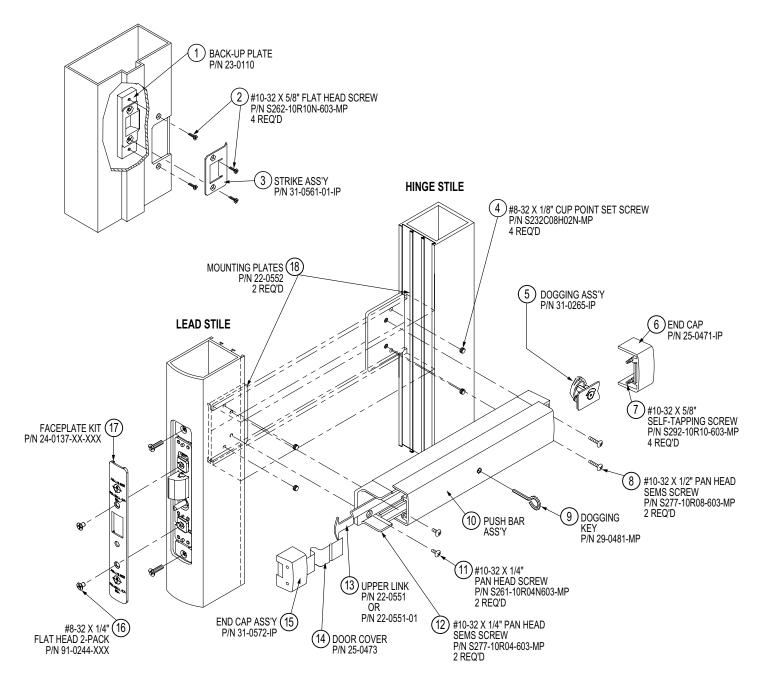
8400 Series MORTISE EXIT DEVICE

8400 Series Narrow Stile Mortise Exit Device

TEM	PART NUMBER	DESCRIPTION	UNITS PKGD	2019 PRICE
1	23-0110	Back-up plate	Each	\$13. ⁰⁰
2	91-0833-04	#10-32 \times 5/8" flat head screw	Pkg. of 10	\$7. ⁰⁰
3	31-0561-01-IP	Strike assembly	Each	\$17. ⁰⁰
4	41-0903	End cap assembly, hinge end — metal	Each	\$23. ⁰⁰
5	31-0265	Dogging assembly, complete	Each	\$ 21 . ⁰⁰
	8400 Push Bar — 313, 335, 628 finish	Push bar assembly: order by exit device Series (8400), door opening width and 313, 335, or 628 finish	Each	\$143. ⁰⁰
6	8400 Push Bar — 630 finish	Push bar assembly: order by exit device Series (8400), door opening width and US32D (630) finish	Each	\$382. ⁰⁰
	8400 Push Bar — 605, 606, 629 finish	Push bar assembly: order by exit device Series (8400), door opening width and US3 (605), US4 (606), US32 (629) finishes	Each	\$432. ⁰⁰
7	29-0481-MP	Dogging key	Pkg. of 10	\$33. ⁰⁰
8	41-0902-05-IP	End cap assembly, nose end — metal	Each	\$28. ⁰⁰
9	26-0217N-MP	#6 hex head cam screw	Pkg. of 10	\$15. ⁰⁰
9	R603-31-MP	Cam retainer ring (past production)	Pkg. of 10	\$15. ⁰⁰
10	91-0244-335	#8-32 \times 1/4" flat head screws, 335 finish	Pkg. of 2	\$5. ⁰⁰
10	91-0244-628	#8-32 \times 1/4" flat head screws, 628 finish	Pkg. of 2	\$5. ⁰⁰
	24-0137-01-313	Faceplate kit with screws, flat or bevel, 313 finish	Each	List
	24-0137-01-335	Faceplate kit with screws, flat or bevel, 335 finish	Each	List
	24-0137-01-628	Faceplate kit with screws, flat or bevel, 628 finish	Each	List
	24-0137-01-672	Faceplate kit with screws, flat or bevel, US26 (672) finish	Each	List
	24-0137-01-702	Faceplate kit with screws, flat or bevel, US26D (702) finish	Each	List
	24-0137-02-313	Faceplate kit with screws, radius, 313 finish	Each	List
11	24-0137-02-335	Faceplate kit with screws, radius, 335 finish	Each	List
	24-0137-02-628	Faceplate kit with screws, radius, 628 finish	Each	List
	24-0137-02-672	Faceplate kit with screws, radius, US26 (672) finish	Each	List
	24-0137-02-702	Faceplate kit with screws, radius, US26D (702) finish	Each	List
	24-0137-03-313	Faceplate kit with screws, radius with weatherstrip, 313 finish	Each	List
	24-0137-03-335	Faceplate kit with screws, radius with weatherstrip, 335 finish	Each	List
	24-0137-03-628	Faceplate kit with screws, radius with weatherstrip, 628 finish	Each	List
	22-0066	Latchbolt retraction cam with screw attachment	Each	\$11. ⁰⁰
12	22-0662	Latchbolt retraction cam with retainer clip attachment	Each	\$10. ⁰⁰
	91-0995-02-IP	Thick door kit for 2" door	Each	List
	91-0995-03-IP	Thick door kit for 2-1/4" door	Each	List
13**	91-0995-04-IP	Thick door kit for 2-1/2" door	Each	List
	91-0995-05-IP	Thick door kit for 2-3/4" door	Each	List
	91-0325-01	Thermal clad kit for 1-3/4" door with 1/4" cladding	Each	List
14	91-0325-02	Thermal clad kit for 1-3/4" door with 1/2" cladding	Each	List
*	91-0833-03	Hareware pack	Each	\$7. ⁰⁰
NS	80-0180-123-01	Device template, 8400	Each	Email Onl
NS	80-0180-123-02	Strike template, 8400	Each	Email Onl
NS	80-0180-38	Installation sheet, 8400	Each	Email Onl

List = Refer to current pricelist NS = Not shown Note: **Item #13 (above) Thick Door Kit for mortise exit devices available separately.





8475 MORTISE MID-PANEL EXIT DEVICE

8475 Mortise Mid-Panel Exit Device

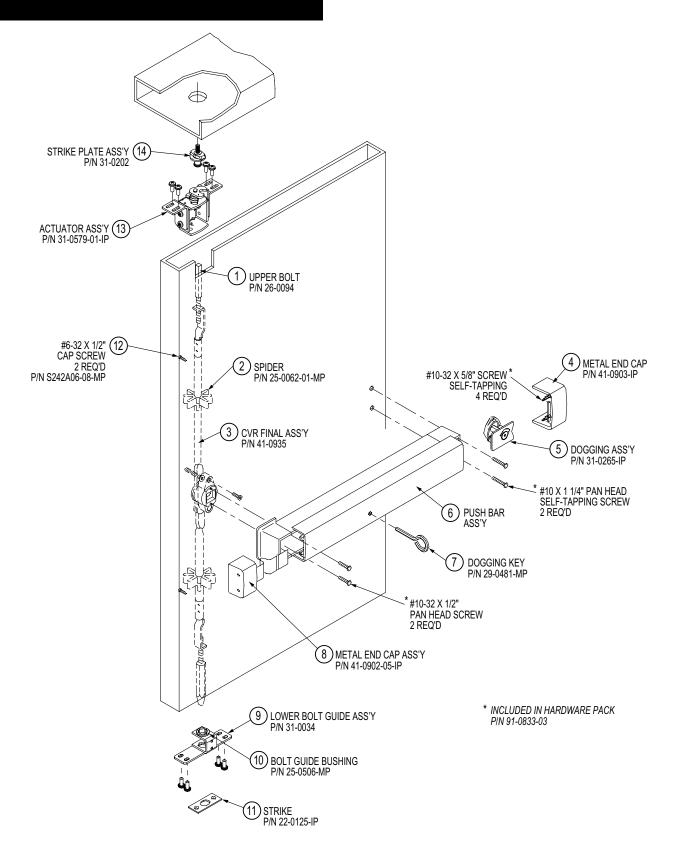
ITEM	PART NUMBER	DESCRIPTION	UNITS PKGD	2019 PRICE
1	23-0110	Back-up plate	Each	\$13. ⁰⁰
2	S262-10R10N-603-MP	#10-32 \times 5/8" flat head screw	Pkg. of 10	\$ 7 . ⁰⁰
3	31-0561-01-IP	Strike assembly	Each	\$17. ⁰⁰
4	S232C08H02N-MP	#8-32 × 1/8" cup point set screw	Pkg. of 10	\$20. ⁰⁰
5	31-0265	Dogging assembly, complete	Each	^{\$} 21. ⁰⁰
6	25-0471	End cap (hinge end)	Each	\$11. ⁰⁰
7	S292-10R10-603-MP	#10-32 × 5/8" self-tapping screw	Pkg. of 10	\$10.00
8	S277-10R08-603-MP	#10-32 × 1/2" pan head SEMS screw	Pkg. of 10	\$9. 00
9	29-0481-MP	Dogging key	Pkg. of 10	\$33.00
	8475 Push Bar — 313, 335, 628 finish	Push bar assembly: order by exit device series (8475), door opening width and 313, 335, or 628 finish	Each	\$143. ⁰⁰
10*	8475 Push Bar — 630 finish	Push bar assembly: order by exit device series (8475), door opening width and US32D (630) finish	Each	\$382.00
	8475 Push Bar — 605, 606, 629 finish	Push bar assembly: order by exit device series (8475), door opening width and US3 (605), US4 (606), US32 (629) finishes	Each	\$432. ⁰⁰
11	S261-10R04N603-MP	#10-32 × 1/4" pan head screw	Pkg. of 10	\$ 9 .00
12	S277-10R04-603-MP	#10-32 × 1/4" pan head SEMS screw (link)	Pkg. of 10	\$11. ⁰⁰
40	22-0551	Upper link for narrow stile	Each	\$17. ⁰⁰
13	22-0551-01	Upper link for medium/wide stile	Each	\$14. ⁰⁰
14	25-0473	Door cover	Each	\$ 9 . ⁰⁰
15	31-0572-IP	End cap assembly, nose end — complete	Each	\$20. ⁰⁰
40	91-0244-335	#8-32 × 1/4" flat head screws, 335 finish	Pkg. of 2	\$5. ⁰⁰
16	91-0244-628	#8-32 × 1/4" flat head screws, 628 finish	Pkg. of 2	\$5. ⁰⁰
	24-0137-01-313	Faceplate kit with screws, flat or bevel, 313 finish	Each	List
	24-0137-01-335	Faceplate kit with screws, flat or bevel, 335 finish	Each	List
	24-0137-01-628	Faceplate kit with screws, flat or bevel, 628 finish	Each	List
	24-0137-01-672	Faceplate kit with screws, flat or bevel, US26 (672) finish	Each	List
	24-0137-01-702	Faceplate kit with screws, flat or bevel, US26D (702) finish	Each	List
	24-0137-02-313	Faceplate kit with screws, radius, 313 finish	Each	List
17	24-0137-02-335	Faceplate kit with screws, radius, 335 finish	Each	List
	24-0137-02-628	Faceplate kit with screws, radius, 628 finish	Each	List
	24-0137-02-672	Faceplate kit with screws, radius, US26 (672) finish	Each	List
	24-0137-02-702	Faceplate kit with screws, radius, US26D (702) finish	Each	List
	24-0137-03-313	Faceplate kit with screws, radius with weatherstrip, 313 finish	Each	List
	24-0137-03-335	Faceplate kit with screws, radius with weatherstrip, 335 finish	Each	List
	24-0137-03-628	Faceplate kit with screws, radius with weatherstrip, 628 finish	Each	List
18	22-0552	Mounting plate	Each	\$7. ⁰⁰

List = Refer to current pricelist Note: Please contact factory for information on the 8475 Midpoint Mortise Exit Device.

Note: *Item No. 10 (above) requires dimensions between two facing stile sections (Dimension "A"). Please contact factory for more information.



8500 Series CONCEALED VERTICAL ROD



EXIT DEVICES

8500 Series

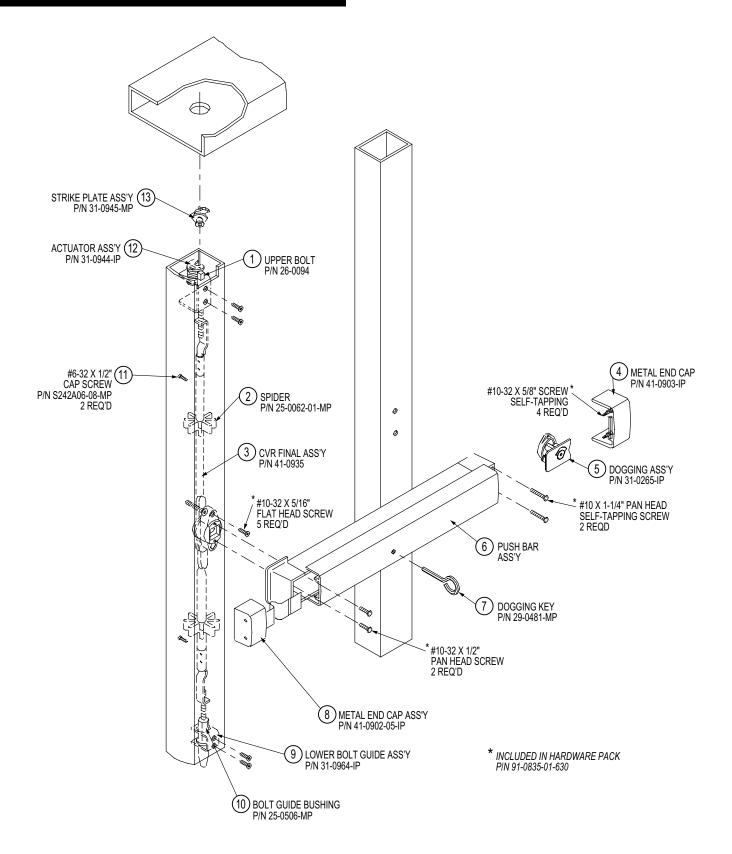
ITEM	PART NUMBER	DESCRIPTION	UNITS PKGD	2019 PRICE
1	26-0094	Upper bolt	Each	\$10. ⁰⁰
2	25-0062-01-MP	Spider	Pkg. of 10	\$22. ⁰⁰
3	41-0935	CVR final assembly, complete with bolts	Each	\$173.00
4	41-0903-IP	Metal end cap assembly, hinge end	Each	\$23. ⁰⁰
5	31-0265-IP	Dogging assembly, complete	Each	^{\$} 21. ⁰⁰
	8500 Push Bar (-PB) — 313, 335, 628 finish	Push bar assembly: order by exit device series (8500), door opening width and 313, 335, or 628 finish	Each	\$143. ⁰⁰
6	8500 Push Bar (-PB) — 630 finish	Push bar assembly: order by exit device series (8500), door opening width and US32D (630) finish	Each	\$382.00
	8500 Push Bar (-PB) — 605, 606, 629 finish	Push bar assembly: order by exit device series (8500), door opening width and US3 (605), US4 (606), US32 (629) finishes	Each	\$432.00
7	29-0481-MP	Dogging key	Pkg. of 10	\$33.00
8	41-0902-05-IP	Metal end cap assembly, nose end	Each	\$28. ⁰⁰
9	31-0034	Lower bolt guide assembly	Each	\$11. ⁰⁰
10	25-0506-MP	Bolt guide bushing	Pkg. of 10	\$ 9 .00
11	22-0125-ip	Strike (ANSI)	Each	\$22. ⁰⁰
12	S242A06-08-MP	#6-32 × 1/2" cap screw, rod piercing	Pkg. of 10	\$12. ⁰⁰
13	31-0579-01-IP	Top actuator assembly	Each	\$98. ⁰⁰
14	31-0202	Strike plate assembly	Each	Email Only
*	91-0836-01-603	Hardware pack	Each	Email Only
NS	80-0180-39-01	Device template, 8500	Each	Email Only
NS	80-0180-39-02	Strike template, 8500	Each	Email Only
NS	80-0180-51	Installation sheet, 8600	Each	Email only

8500 Series Metal Door Concealed Vertical Rod

NS = Not shown Note: Consult factory for doors over 66" above pushbar.



8600 Series CONCEALED VERTICAL ROD



EXIT DEVICES

8600 Series

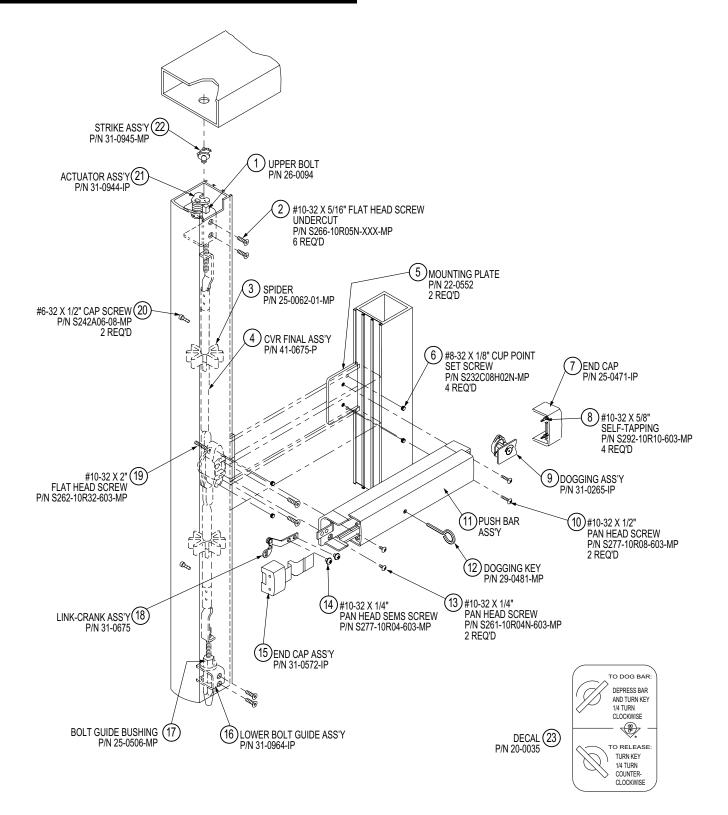
ITEM	PART NUMBER	DESCRIPTION	UNITS PKGD	2019 PRICE
1	26-0094	Upper bolt	Each	\$10.ºº
2	25-0062-01-MP	Spider	Pkg. of 10	\$22. ⁰⁰
3	41-0935	CVR final assembly, complete with bolts	Each	\$173. ⁰⁰
4	41-0903-IP	Metal end cap assembly, hinge end	Each	\$23. ⁰⁰
5	31-0265-IP	Dogging assembly, complete	Each	\$21.00
	8600 Push Bar (-PB) — 313, 335, 628 finish	Push bar assembly: order by exit device series (8600), door opening width and 313, 335, or 628 finish	Each	\$143. ⁰⁰
6	8600 Push Bar (-PB) — 630 finish	Push bar assembly: order by exit device series (8600), door opening width and US32D (630) finish	Each	\$382.00
	8600 Push Bar (-PB) — 605, 606, 629 finish	Push bar assembly: order by exit device series (8600), door opening width and US3 (605), US4 (606), US32 (629) finishes	Each	\$432.00
7	29-0481-MP	Dogging key	Pkg. of 10	\$33.00
8	41-0902-05-IP	Metal end cap assembly, nose end	Each	\$28.00
9	31-0964-IP	Lower bolt guide assembly	Each	\$9. ⁰⁰
10	25-0506-MP	Bolt guide bushing	Pkg. of 10	\$9. ⁰⁰
11	S242A06-08-MP	#6-32 × 1/2" cap screw, rod piercing	Pkg. of 10	\$12. ⁰⁰
12	31-0944-IP	Actuator, top assembly	Each	\$34.00
13	31-0945	Strike plate assembly	Each	\$22. ⁰⁰
13	31-0945-MP	Strike plate assembly multipack	Pkg. of 10	\$207. ⁰⁰
*	91-0835-01-630	Hardware Pack	Each	\$6. ⁰⁰
NS	80-0180-39-01	Device template, 8500	Each	Email Only
NS	80-0180-39-02	Strike template, 8500	Each	Email Only
NS	80-0180-51	Installation sheet, 8600	Each	Email Only

8600 Series Narrow Stile Concealed Vertical Rod

NS = Not shown



8675 CONCEALED VERTICAL ROD MID-PANEL EXIT DEVICE



² EXIT DEVICES

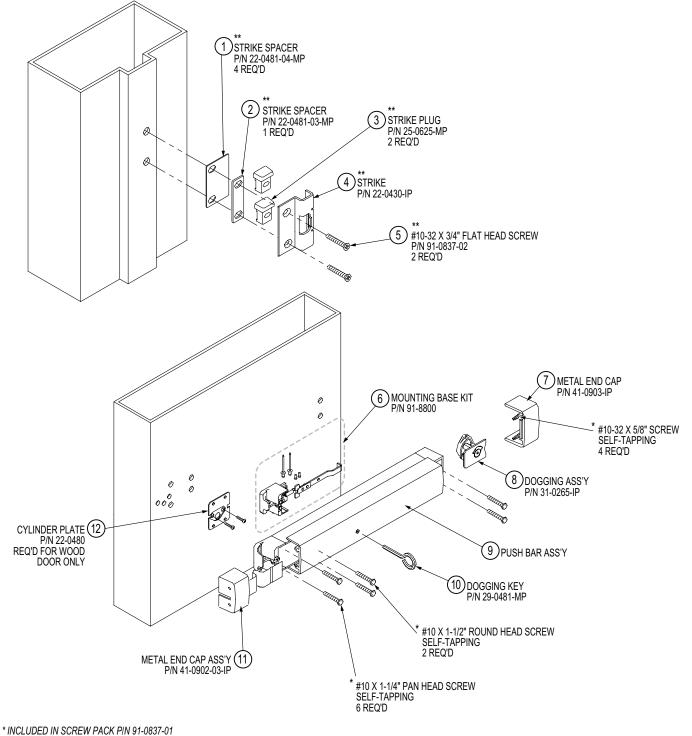
8675 CONCEALED VERTICAL ROD MID-PANEL EXIT DEVICE

ITEM	PART NUMBER	DESCRIPTION	UNITS PKGD	2019 PRICE
1	26-0094	Upper bolt	Each	\$10.00
2	S266-10R05N-119-MP	#10-32 × 5/16" flat head screw, 119 finish	Pkg. of 10	\$13. ⁰⁰
2	S266-10R05N-603-MP	#10-32 × 5/16" flat head screw, 603 finish	Pkg. of 10	\$11. ⁰⁰
3	25-0062-01-MP	Spider	Pkg. of 10	\$22. ⁰⁰
4	41-0675-IP	CVR final assembly, complete with bolts	Each	\$158. ⁰⁰
5	22-0552	Mounting plate	Each	\$7. 00
6	S232C08H02N-MP	#8-32 × 1/8" cup point set screw	Pkg. of 10	\$20. ⁰⁰
7	25-0471-IP	End cap (hinge end)	Each	\$11. ⁰⁰
8	S292-10R10-603-MP	#10-32 × 5/8" self-tapping screw	Pkg. of 10	\$10.00
9	31-0265-IP	Dogging assembly, complete	Each	\$21. ⁰⁰
10	S277-10R08-603-MP	#10-32 × 1/2" pan head SEMS screw	Pkg. of 10	\$9. ⁰⁰
	8675 Push Bar (-PB) — 313, 335, 628 finish	Push bar assembly: order by exit device Series (8675), door opening width and 313, 335, or 628 finish	Each	\$143. ⁰⁰
11	8675 Push Bar (-PB) — 630 finish	Push bar assembly: order by exit device Series (8675), door opening width and US32D (630) finish	Each	\$382.00
	8675 Push Bar (-PB) — 605, 606, 629 finish	Push bar assembly: order by exit device Series (8675), door opening width and US3 (605), US4 (606), US32 (629) finishes	Each	\$432.00
12	29-0481-MP	Dogging key	Pkg. of 10	\$33.00
13	S261-10R04N603-MP	#10-32 × 1/4" pan head screw	Pkg. of 10	\$9. ⁰⁰
14	S277-10R04-603-MP	#10-32 × 1/4" pan head SEMS screw (link)	Pkg. of 10	\$11. ⁰⁰
15	31-0572-IP	End cap assembly, nose end — complete	Each	\$20. ⁰⁰
16	31-0964-IP	Lower bolt guide assembly	Each	\$9. ⁰⁰
17	25-0506-MP	Bolt guide bushing	Pkg. of 10	\$9.00
18	31-0675	Link-crank assembly	Each	\$10. ⁰⁰
19	S262-10R32-603-MP	#10-32 × 2" flat head screw	Pkg. of 10	\$7. ⁰⁰
20	S242A06-08-MP	#6-32 × 1/2" cap screw, rod piercing	Pkg. of 10	\$12.00
21	31-0944-IP	Actuator, top assembly	Each	\$34. ⁰⁰
22	31-0945	Strike plate assembly	Each	\$22. ⁰⁰
22	31-0945-MP	Strike plate assembly multipack	Pkg. of 10	\$207. ⁰⁰
23	20-0035	Decal (dogging instructions)	Each	\$18. ⁰⁰
NS	80-0180-137	Device installation sheet, 8675	Each	Email Only
NS	80-0180-134	Strike installation sheet, 8675	Each	Email Only

8675 Concealed Vertical Rod Mid-Panel Exit Device

NS = Not shown Note: Consult factory for doors over 66" above pushbar. Note: Please contact factory for information on the 8675 CVR Midpanel Exit Device.





** INCLUDED IN FRAME KIT PIN 91-0991-02

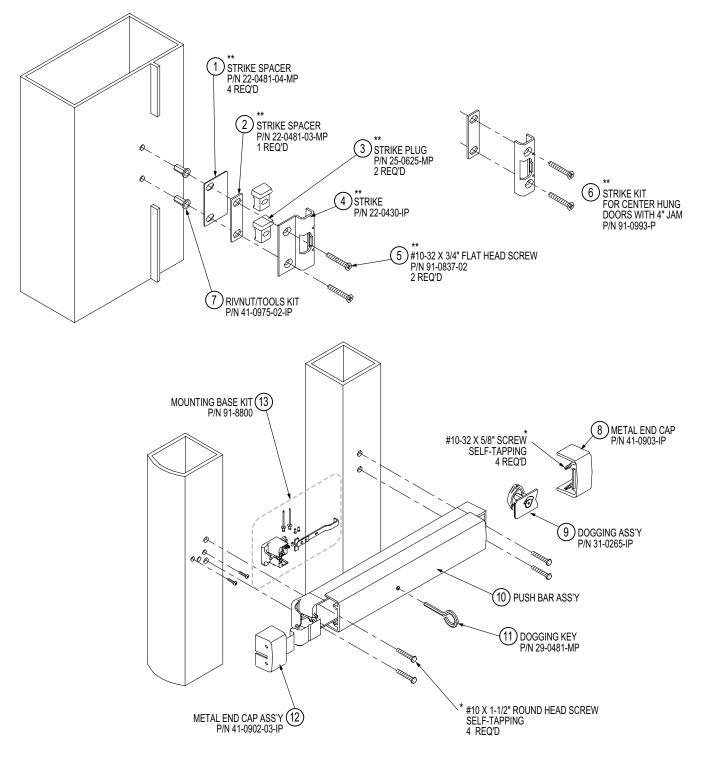
8700 Series RIM EXIT DEVICE

8700 Series Rim Exit Device

ITEM	PART NUMBER	DESCRIPTION	UNITS PKGD	2019 PRICE
1	22-0481-04-MP	Strike spacer	Pkg. of 10	\$23. ⁰⁰
2	22-0481-03-MP	Strike spacer	Pkg. of 10	\$23. ⁰⁰
3	25-0625-MP	Strike plug	Pkg. Of 2	\$12. ⁰⁰
4	22-0430-IP	Strike	Each	\$11.00
5	91-0837-02	#10-32 × 3/4" flat head screws	Pkg. of 2	\$6. ⁰⁰
6	91-8800	Mounting base kit, includes starwheel	Each	\$143.00
7	41-0903-IP	Metal end cap assembly, hinge end	Each	\$23. ⁰⁰
8	31-0265-IP	Dogging assembly, complete	Each	\$21. ⁰⁰
	8700 Push Bar (-PB) — 313, 335, 628 finish	Push bar assembly: order by exit device Series (8700), door opening width and 313, 335, or 628 finish	Each	\$143. ⁰⁰
9	8700 Push Bar (-PB) — 630 finish	Push bar assembly: order by exit device Series (8700), door opening width and US32D (630) finish	Each	\$382. ⁰⁰
	8700 Push Bar (-PB) — 605, 606, 629 finish	Push bar assembly: order by exit device Series (8700), door opening width and US3 (605), US4 (606), US32 (629) finishes	Each	\$432. ⁰⁰
10	29-0481-MP	Dogging key	Pkg. of 10	\$33. ⁰⁰
11	41-0902-03-IP	Metal end cap assembly, latch end	Each	\$28. ⁰⁰
12	22-0480	Cylinder plate for wood door applications	Each	\$12. ⁰⁰
*	91-0837-01	Hardware pack	Each	\$6. ⁰⁰
**	91-0991-02-IP	Frame kit for wood and hollow metal	Each	\$44. ⁰⁰
NS	80-0180-124-01	Device template, 3700	Each	Email Only
NS	80-0180-124-02	Strike template, 3700	Each	Email Only
NS	80-0180-40	Installation sheet, 8700	Each	Email Only

NS = Not shown





* INCLUDED IN SCREW PACK PIN 91-0837-01 ** INCLUDED IN FRAME KIT PIN 91-0992-02-P

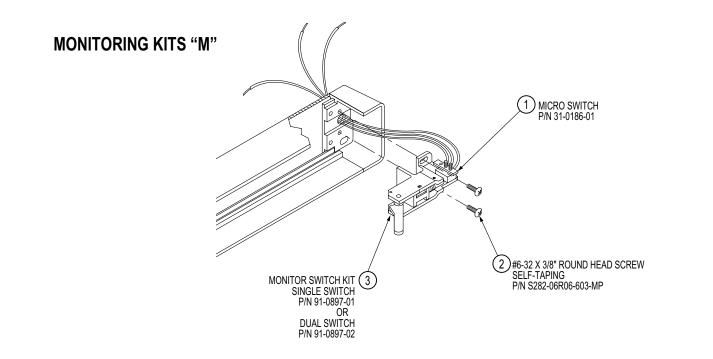
8800 Series RIM EXIT DEVICE

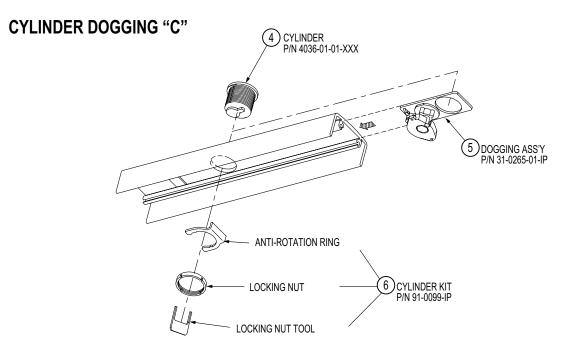
ITEM	PART NUMBER	DESCRIPTION	UNITS PKGD	2019 PRICE
1	22-0481-04-MP	Strike spacer	Pkg. of 10	\$23. ⁰⁰
2	22-0481-03-MP	Strike spacer	Pkg. of 10	\$23. ⁰⁰
3	25-0625-MP	Strike plug	Pkg. Of 2	\$12.00
4	22-0430-IP	Strike	Each	\$11. ⁰⁰
5	91-0837-02	#10-32 \times 3/4" flat head screws	Pkg. of 2	\$6. ⁰⁰
6	91-0993-P	Strike kit for center hung door with 4" jamb	Each	\$26. ⁰⁰
7	41-0975-02-IP	Rivnut tool kit assembly	Each	\$13. ⁰⁰
8	41-0903-IP	Metal end cap assembly, hinge end	Each	\$23. ⁰⁰
9	31-0265-IP	Dogging assembly, complete	Each	\$21. ⁰⁰
	8800 Push Bar (-PB) — 313, 335, 628 finish	Push bar assembly: order by exit device Series (8800), door opening width and 313, 335, or 628 finish	Each	\$143. ⁰⁰
10	8800 Push Bar (-PB) — 630 finish	Push bar assembly: order by exit device Series (8800), door opening width and US32D (630) finish	Each	\$382. ⁰⁰
	8800 Push Bar (-PB) — 605, 606, 629 finish	Push bar assembly: order by exit device Series (8800), door opening width and US3 (605), US4 (606), US32 (629) finishes	Each	\$432. ⁰⁰
11	29-0481-MP	Dogging key	Pkg. of 10	\$33.00
12	41-0902-03-IP	End cap assembly, latch end — metal	Each	\$28.00
13	91-8800	Mounting base kit, includes starwheel	Each	\$143. ⁰⁰
NS	80-0180-125-01	Device template, 8800	Each	Email Only
NS	80-0180-125-02	Strike template, 8800	Each	Email Only
NS	80-0180-41	Installation sheet, 8800	Each	Email Only
*	91-0837-01	Hardware pack	Each	\$6. ⁰⁰
**	91-0992-02-IP	Frame kit for aluminum	Each	\$73.00

8800 Series Narrow Stile Rim Exit Device

NS = Not shown







EXIT DEVICES

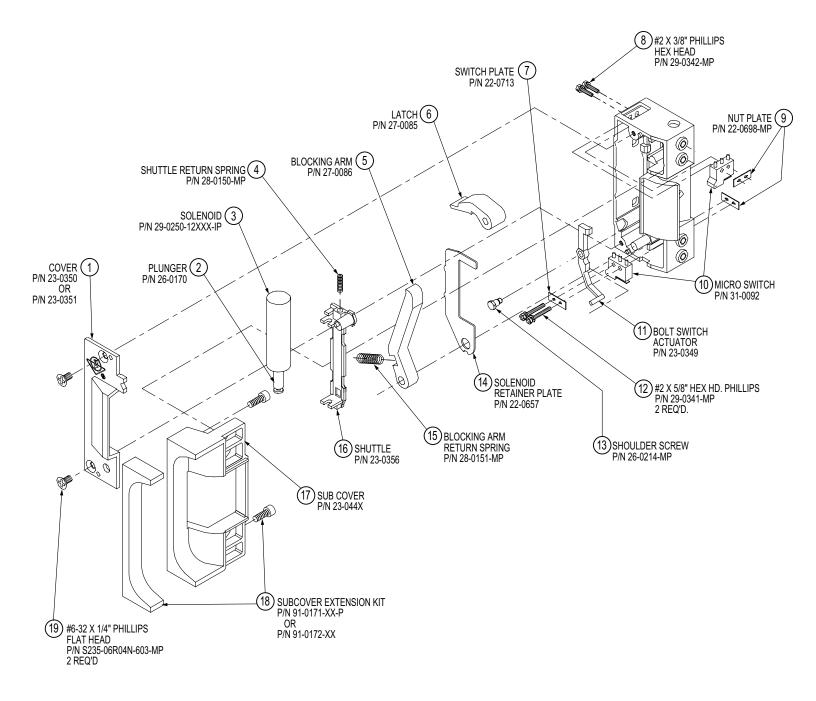
Accessories

Accessories for Exit Devices

ITEM	PART NUMBER	DESCRIPTION	UNITS PKGD	2019 PRICE
Monitor	ing Kits "M"			
1	31-0186-01	Micro switch assembly with wires	Each	\$73. ⁰⁰
2	S282-06R06-603-MP	#6-32 × 3/8" round head self-tapping screw	Pkg. of 10	\$ 9 . ⁰⁰
3	91-0897-01	Single switch monitor kit (includes: monitor switch assembly, screws, wire nuts and installation instructions)	Each	List
3	91-0897-02	Dual switches monitor kit (includes: monitor switch assembly, screws, wire nuts and installation instructions)	Each	List
Cylinde	r Dogging "C"			
	4036-01-01-313	Mortise cylinder, 313 finish	Each	List
4	4036-01-01-335	Mortise cylinder, 335 finish	Each	List
	4036-01-01-628	Mortise cylinder, 628 finish	Each	List
5	31-0265-01-IP	Dogging Assembly	Each	\$21. ⁰⁰
6	91-0099-IP	Cylinder kit	Each	\$17. ⁰⁰

List = Refer to current pricelist





60 ELECTRIC STRIKES

7100 ELECTRIC STRIKE

7100 Electric Strike

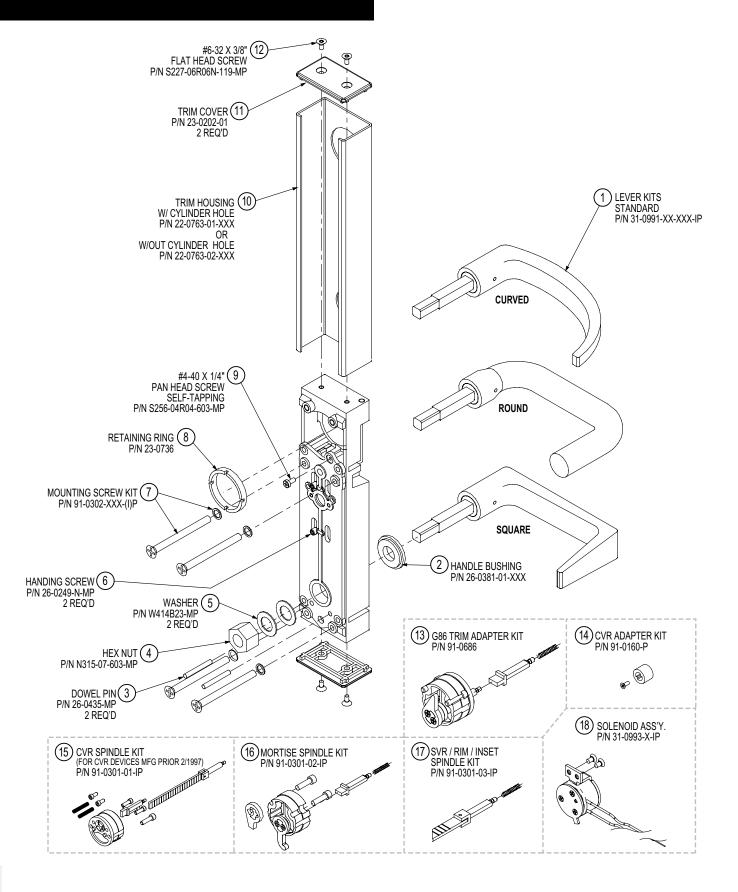
ITEM	PART NUMBER	DESCRIPTION	UNITS PKGD	2019 PRICE
4	23-0350	Back cover 1/2" (7100, 7101, 7110, 7111, 7130, 7131, 7140)	Each	\$ 12 .ºº
1	23-0351	Back cover 3/4" (7160, 7170)	Each	\$12. ⁰⁰
2	26-0170	Plunger	Each	\$6. ⁰⁰
	29-0250-12ACI-IP	Solenoid; 12 VAC intermittent	Each	\$48. ⁰⁰
	29-0250-12DCC-IP	Solenoid; 12 VDC continuous / 24 VAC intermittent	Each	\$48. ⁰⁰
3	29-0250-16ACI-IP	Solenoid; 16 VAC intermittent	Each	\$48. ⁰⁰
	29-0250-16DCC-IP	Solenoid; 16 VDC continuous	Each	\$48.00
	29-0250-24DCC-IP	Solenoid; 24 VDC continuous	Each	\$48.00
4	28-0150-MP	Shuttle return spring	Pkg. of 10	\$11.00
5	27-0086	Blocking arm	Each	\$11.00
6	27-0085	Latch	Each	\$7. ⁰⁰
7	22-0713	Switch plate	Each	\$5.00
8	29-0342-MP	#2 × 3/8" Phillips hex head	Pkg. of 10	\$6. ⁰⁰
9	22-0698-MP	Nut plate	Pkg. of 10	\$12. ⁰⁰
10	31-0092	Microswitch	Each	\$92. ⁰⁰
11	23-0349	Bolt switch actuator	Each	\$10. ⁰⁰
12	29-0341-MP	#2 × 5/8" Phillips hex head	Pkg. of 10	\$10. ⁰⁰
13	26-0214-MP	Shoulder screw	Pkg. of 10	\$46. ⁰⁰
14	22-0657	Solenoid retainer plate	Each	\$11.00
15	28-0151-MP	Blocking arm return spring	Pkg. of 10	\$11. ⁰⁰
16	23-0356	Shuttle	Each	\$ 7 . ⁰⁰
	23-0443	Subcover, 1/2" flat (7100, 7110, 7111, 7130, 7140)	Each	\$18. ⁰⁰
17	23-0444	Subcover, 1/2" radius (7101, 7131)	Each	\$18. ⁰⁰
	23-0445	Subcover, 3/4" (7160, 7170)	Each	\$21. ⁰⁰
40*	91-0171-XX-P	Subcover lip extension kit (7100, 7110, 7111, 7130, 7140)	Each	List
18*	91-0172-XX-P	Subcover lip extension kit (7160, 7170)	Each	List
19	S235-06R04N-603-MP	#6-32 × 1/4" flat head screw	Pkg. of 10	\$6. ⁰⁰
NG	91-0077-01-335	Mounting kit (2-mounting tabs, 2-mounting screws, 2-press nuts, adhesive shims, 2-wire nuts), 335 finish	Each	\$15. ⁰⁰
NS	91-0077-01-603	Mounting kit (2-mounting tabs, 2-mounting screws, 2-press nuts, adhesive shims, 2-wire nuts), 603 finish	Each	^{\$} 15. ⁰⁰

List = Refer to current pricelist NS = Not shown

Note: *Item #18 (above) Specify lip extension requirements, refer to catalog for "A" dimension. Extensions provided in 1/8" increments beginning with -01 for a 3/8" extension.



3080 Series ENTRY TRIM



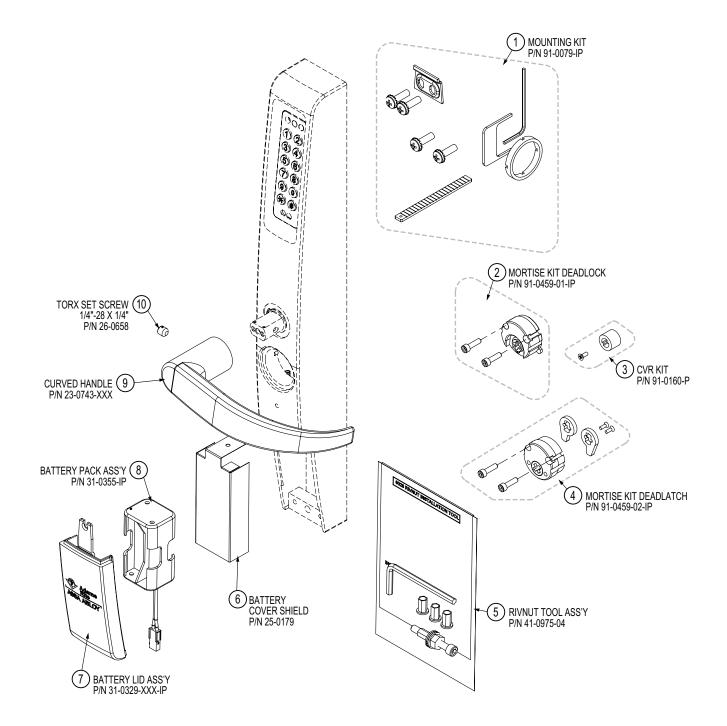
3080 Series Entry Trim

TEM	PART NUMBER	DESCRIPTION	UNITS PKGD	2019 PRICE
	31-0991-02-10B-IP	Round handle kit, US10B (613) finish	Each	\$92 .00
	31-0991-02-630-IP	Round handle kit, US32D (630) finish	Each	\$ 92 .00
	31-0991-03-10B-IP	Square handle kit, US10B (613) finish	Each	\$92. ⁰⁰
1	31-0991-03-630-IP	Square handle kit, US32D (630) finish	Each	\$92. ⁰⁰
	31-0991-01-10B-IP	Curved handle kit, US10B (613) finish	Each	\$92. ⁰⁰
	31-0991-01-630-IP	Curved handle kit, US32D (630) finish	Each	\$92. ⁰⁰
2	26-0381-01-121	Handle bushing, 121 finish	Each	\$10. ⁰⁰
2	26-0381-01-626	Handle bushing, US26D (626) finish	Each	\$10. ⁰⁰
3	26-0435-MP	Dowel pin	Pkg. of 10	\$15. ⁰⁰
4	N315-07-603-MP	Hex nut with nylon insert	Pkg. of 10	\$9. ⁰⁰
5	W414B23-MP	Washer	Pkg. of 10	\$12. ⁰⁰
6	26-0249N-MP	Handing screw	Pkg. of 10	\$53. ⁰⁰
-	91-0302-121-IP	Mounting screw kit for US3 (605), US4 (606), and US26 (625) finishes	Each	\$38.00
7	91-0302-603-IP	Mounting screw kit for US10B (613) and US26D (626) finishes	Each	\$28.00
8	23-0736	Retaining ring	Each	\$6. ⁰⁰
9	S256-04R04-603-MP	#4-40 × 1/4 pan head self-tapping screw	Pkg. of 10	\$ 7 . ⁰⁰
	22-0763-01-121PC	Trim housing with cylinder hole, matches US10B (613) finish	Each	\$38.00
	22-0763-01-630	Trim housing with cylinder hole, US32D (630) finish	Each	\$38.00
10	22-0763-02-121PC	Trim housing without cylinder hole, matches US10B (613) finish	Each	\$38.00
	22-0763-02-630	Trim housing without cylinder hole, US32D (630) finish	Each	\$38.00
11	23-0202-01	Trim cover	Each	\$13. ⁰⁰
12	S227-06R06N-119-MP	#6-32 \times 3/8" flat head screw	Pkg. of 10	\$9. ⁰⁰
15	91-0301-01	CVR spindle kit for devices manufactured prior to 1997	Each	\$35.00
16	91-0301-02	Mortise spindle kit	Each	\$26. ⁰⁰
17	91-0301-03	SVR / rim / inset spindle kit	Each	\$11. ⁰⁰
	31-0993-1	Solenoid assembly 24VDC fail-safe	Each	\$493.00
	31-0993-2	Solenoid assembly 12VDC fail-safe	Each	\$493.00
18	31-0993-3	Solenoid assembly 24VDC fail-secure	Each	\$493. ⁰⁰
	31-0993-4	Solenoid assembly 12VDC fail-secure	Each	\$493. ⁰⁰
13	91-0686	Trim kit adapter for G86 exit device	Each	\$32.00
14	91-0160-IP	CVR tailpiece adapter kit	Each	\$10. ⁰⁰
	91-0118	Tactile strip kit for standard Series levers 01, 03	Each	List
	80-0180-301-01	Stick-on template, SVR	Each	Email Onl
	80-0180-301-02	Stick-on template, mortise / mortise inset	Each	Email On
NG	80-0180-301-03	Stick-on template, CVR	Each	Email Onl
NS	80-0180-301-04	Stick-on template, rim	Each	Email On
	80-0180-301-05	Stick-on template, inset CVR	Each	Email On
	80-0180-301-08	Stick-on template, wood door CVR	Each	Email Onl
	80-0180-3080	Installation instructions	Each	Email Onl

List = Refer to current pricelist NS = Not shown Note: Solenoid assemblies can only be used in electrified 3080E Entry Trim.



eForce[®]-150 3090 KEYLESS ENTRY



64 TRIM

eForce[®]-150 3090 KEYLESS ENTRY

eForce®-150 3090 Keyless Entry

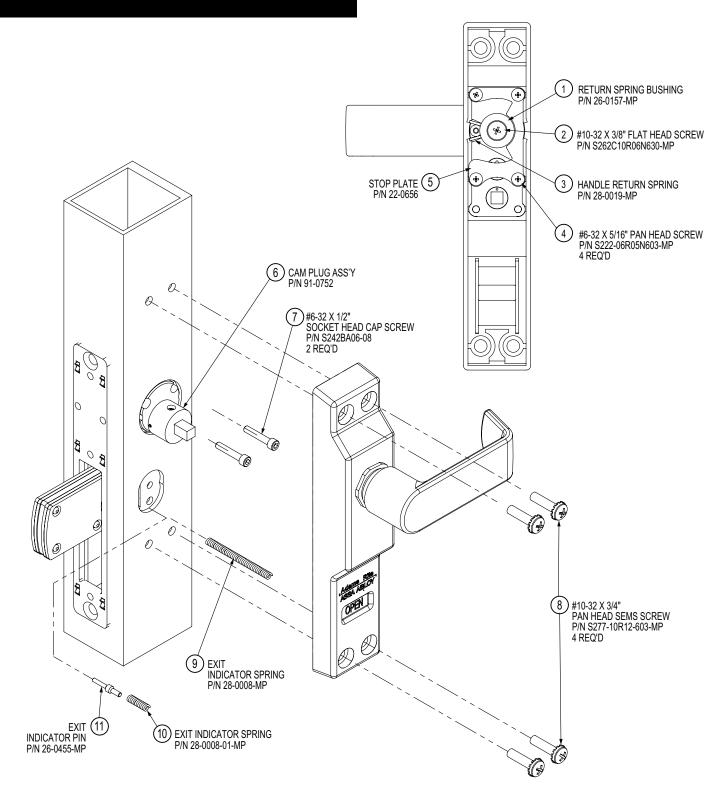
ITEM	PART NUMBER	DESCRIPTION	UNITS PKGD	2019 PRICE
1	91-0079	Mounting kit	Each	\$15.00
2	91-0459-01	Mortise kit, deadlock	Each	\$27. ⁰⁰
3	91-0160-P	CVR tailpiece adapter kit	Each	\$10. ⁰⁰
4	91-0459-02	Mortise kit, deadlatch	Each	\$27. ⁰⁰
5	41-0975-04	Rivnut tool kit assembly	Each	\$14. ⁰⁰
6	25-0179	Battery cover, plastic shield	Each	\$6. ⁰⁰
-	31-0329-626	Battery lid assembly, US26D (626) finish	Each	\$30.00
/	31-0329-121PC-IP	Battery lid assembly, 121 dark bronze finish	Each	\$30.00
8	31-0355	Battery pack assembly	Each	\$23. ⁰⁰
9	23-0743-626	Curved handle US26D (626) finish	Each	\$46. ⁰⁰
9	23-0743-121PC	Curved handle 121 finish	Each	\$46. ⁰⁰
10	26-0658	Torx set screw 1/4"-28 x 1/4"	Each	\$6. ⁰⁰



US adamsrite.com | 800.872.3267 | customerservice.adamsrite@assaabloy.com CANADA assaabloydss.ca | 800.461.3007 | sales.dss.ca@assaabloy.com

Patent pending and/or patent www.assaabloydss.com/patents. Copyright © 2020, Hanchett Entry Systems, Inc., an ASSA ABLOY Group company. All rights reserved. Reproduction in whole or in part without the express written permission of Hanchett Entry Systems, Inc. is prohibited.

4550 MS® DEADLOCK LEVER



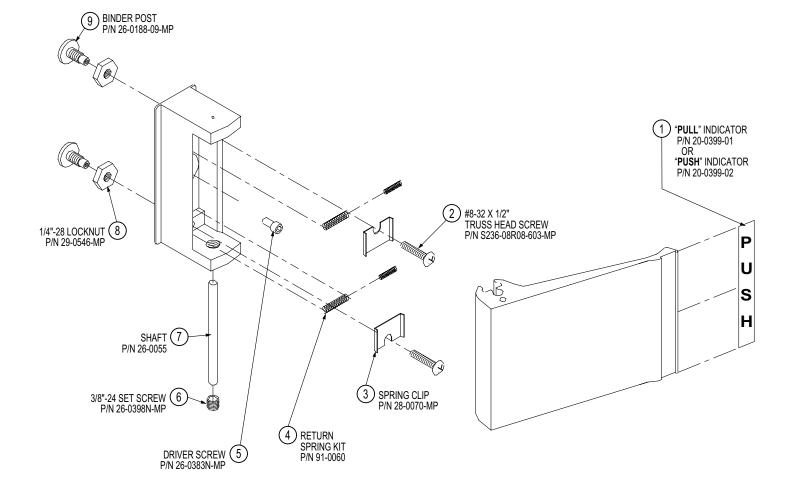
4550 MS® DEADLOCK LEVER

4550 Deadlock Lever

ITEM	PART NUMBER	DESCRIPTION	UNITS PKGD	2019 PRICE
1	26-0157-MP	Return spring bushing	Pkg. of 10	\$35. ⁰⁰
2	S262C10R06N630-MP	#10-32 × 3/8" flat head screw	Pkg.of 10	\$9. ⁰⁰
3	28-0019-MP	Handle return spring	Pkg. of 10	\$38.00
4	S222-06R05N603-MP	#6-32 × 5/16" pan head screw	Pkg.of 10	\$6. ⁰⁰
5	22-0656	Stop plate	Each	\$6. ⁰⁰
6	91-0752	Cam plug assembly kit, clutched MS lever	Each	\$84.00
7	S242BA06-08	#6-32 \times 1/2 socket head cap screw	Each	\$6.00
8	S277-10R12-603-MP	#10-32 × 3/4" pan head SEMS screw	Pkg. of 10	\$ 7 . ⁰⁰
9	28-0008-MP	Exit indicator spring	Pkg. of 10	\$15. ⁰⁰
10	28-0008-01-MP	Exit indicator spring for 2 or 3 point locks	Pkg. of 10	\$15. ⁰⁰
11	26-0455-MP	Exit indicator pin for 2 or 3 point locks	Pkg. of 10	\$84.00
NS	80-0180-455	Stick-on template	Each	Email Only
NS	80-0180-460	Installation instructions	Each	Email Only

NS = Not shown





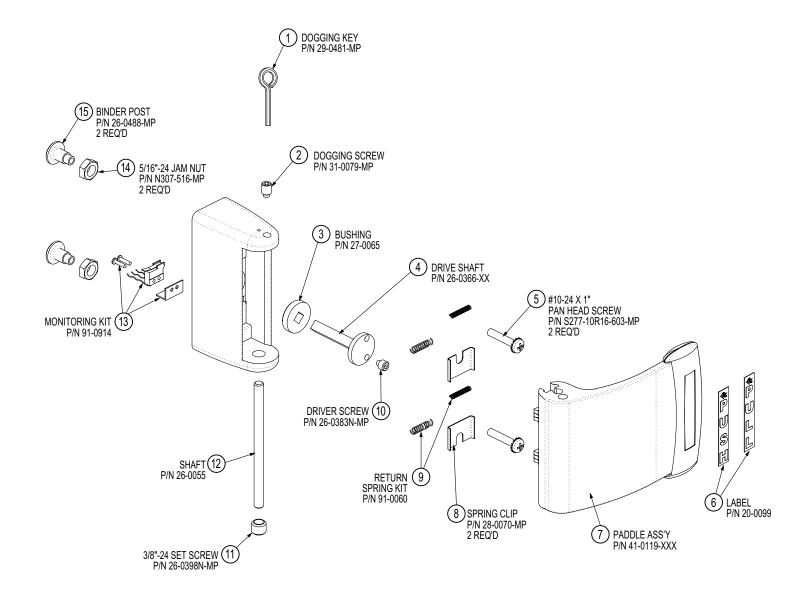
68 TRIM

4590 Deadlatch Paddle

ITEM	PART NUMBER	DESCRIPTION	UNITS PKGD	2019 PRICE
	20-0399-01	PULL indicator	Each	\$6. ⁰⁰
1	20-0399-02	PUSH indicator	Each	\$6. ⁰⁰
2	S236-08R08-603-MP	$#8-32 \times 1/2$ truss head screw with lockwasher	Pkg. of 10	\$6. ⁰⁰
3	28-0070-MP	Spring clip	Pkg. of 10	\$6. ⁰⁰
4	91-0060	Return spring kit, includes all four springs	Each	\$9. ⁰⁰
5	26-0383N-MP	Driver screw	Pkg. of 10	\$75. ⁰⁰
6	26-0398N-MP	3/8"-24 set screw	Pkg. of 10	\$28.00
7	26-0055	Shaft	Each	\$5.00
8	29-0546-MP	1/4-28 Locknut	Pkg. of 10	\$15. ⁰⁰
9	26-0188-09-MP	Binder post	Pkg. of 10	\$20. ⁰⁰
NS	80-0180-200	Instruction sheet, 4590	Each	Email Only
NS	80-0180-201	Instruction sheet, 4590M	Each	Email Only
NS	80-0180-202	Instruction sheet, 4590MA	Each	Email Only

NS = Not shown





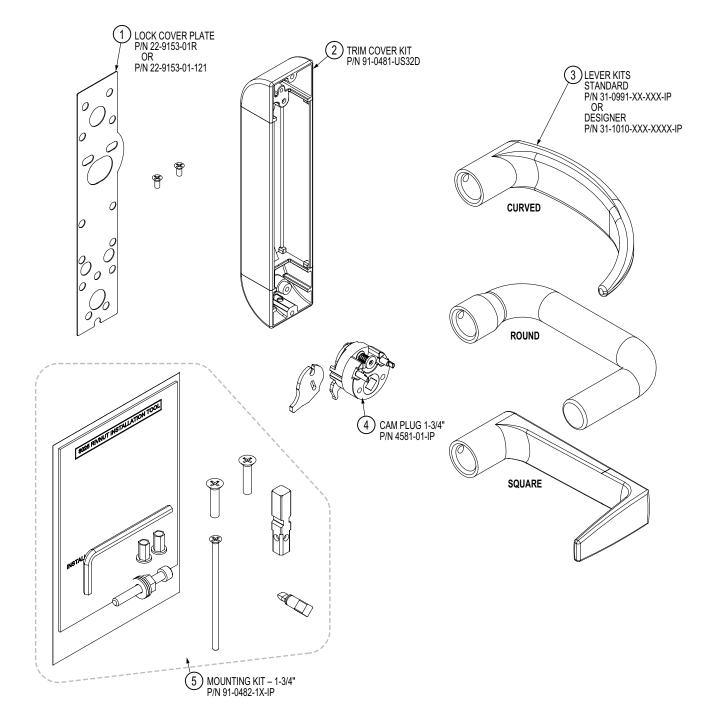
4591 Deadlatch Paddle

ITEM	PART NUMBER	DESCRIPTION	UNITS PKGD	2019 PRICE
1	29-0481-MP	Dogging key	Pkg. of 10	\$33.00
2	31-0079-MP	Dogging screw	Pkg. of 10	\$29.00
3	27-0065	Bushing	Each	\$10. ⁰⁰
4	26-0366-01	Drive shaft for 1-3/4" doors	Each	\$13. ⁰⁰
	26-0366-XX	Drive shaft for doors over 1-3/4", specify door thickness	Each	\$26. ⁰⁰
5	S277-10R16-603-MP	#10-24 × 1" truss head screw with lockwasher	Pkg. of 10	\$9. ⁰⁰
6	20-0099	"PUSH" & "PULL" indicator label	Each	\$5. ⁰⁰
7	41-0119-313	Paddle assembly, 313 finish	Each	\$63.00
	41-0119-335	Paddle assembly, 335 finish	Each	\$63. ⁰⁰
	41-0119-628	Paddle assembly, 628 finish	Each	\$63. ⁰⁰
8	28-0070-MP	Spring clip	Pkg. of 10	\$6. ⁰⁰
9	91-0060	Return spring kit, includes all four springs	Each	\$9. ⁰⁰
10	26-0383N-MP	Driver screw	Pkg. of 10	\$75.00
11	26-0398N-MP	3/8"-24 set screw	Pkg. of 10	\$28.00
12	26-0055	Shaft	Each	\$5. ⁰⁰
13	91-0914	Monitoring kit	Each	List
14	N307-516-MP	5/16-24 jam nut	Pkg. of 10	\$6. ⁰⁰
15	26-0488-MP	Binder post	Pkg. of 10	\$30.00
NS	80-0180-4591	Instruction sheet, 4591	Each	Email Only
NS	80-0180-4591M	Instruction sheet, 4591M	Each	Email Only
NS	80-0180-4591MA	Instruction sheet, 4591MA	Each	Email Only

List = Refer to current pricelist NS = Not shown



4600 HEAVY DUTY DEADLATCH HANDLES



72 TRIM

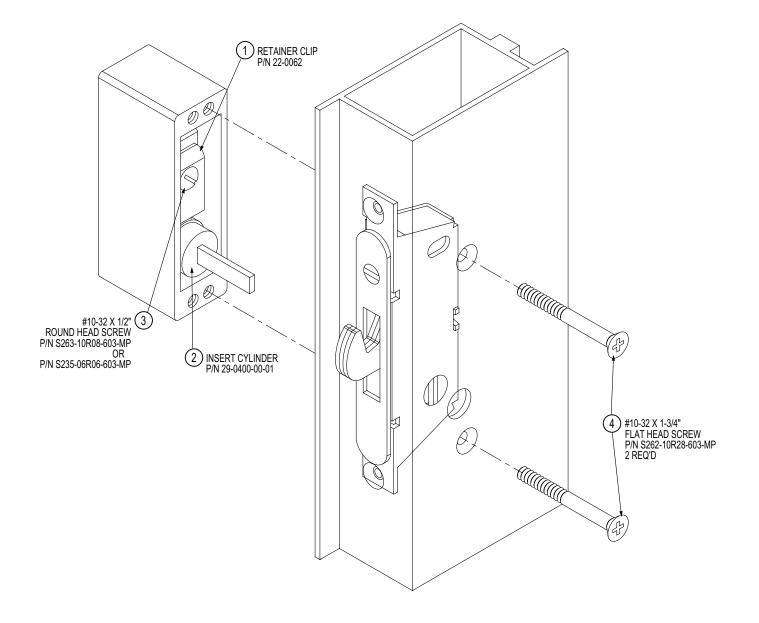
4600 HEAVY DUTY DEADLATCH HANDLES

ITEM	PART NUMBER	DESCRIPTION	UNITS PKGD	2019 PRICE
1	22-9153-01R	Lock cover plate, shim, US32D (630) finish	Each	\$10. ⁰⁰
I	22-9153-01-121	Lock cover plate, shim, 121 finish	Each	\$12. ⁰⁰
2	91-0481-US32D	Trim cover kit, US32D (630) finish	Each	\$63. ⁰⁰
	31-0991-02-10B -IP	Round lever kit, US10B (613) finish	Each	\$92. ⁰⁰
	31-0991-02-630-IP	Round lever kit, US32D (630) finish	Each	\$92. ⁰⁰
	31-0991-03-10B-IP	Square lever kit, US10B (613) finish	Each	\$92. ⁰⁰
	31-0991-03-630-IP	Square lever kit, US32D (630) finish	Each	\$92. ⁰⁰
	31-0991-01-10B-IP	Curved lever kit, US10B (613) finish	Each	\$92. 00
	31-0991-01-630-IP	Curved lever kit, US32D (630) finish	Each	\$92. ⁰⁰
	31-1010-MD0-10B-IP	Designer lever kit, Centro Series MD, 10B (613) finish	Each	\$144. ⁰⁰
	31-1010-MD0-US32D-IP	Designer lever kit, Centro Series MD, US32D (630) finish	Each	\$144. ⁰⁰
	31-1010-ME0-10B-IP	Designer lever kit, Aventura Series ME, 10B (613) finish	Each	\$144. ⁰⁰
	31-1010-ME0-US32D-IP	Designer lever kit, Aventura Series ME, US32D (630) finish	Each	\$144. ⁰⁰
	31-1010-MG0-10B-IP	Designer lever kit, Aventura Series MG, 10B (613) finish	Each	\$144. ⁰⁰
	31-1010-MG0-US32D-IP	Designer lever kit, Aventura Series MG, US32D (630) finish	Each	\$144. ⁰⁰
2	31-1010-MI0-10B-IP	Designer lever kit, Aventura Series MI, 10B (613) finish	Each	\$144. ⁰⁰
3	31-1010-MI0-US32D-IP	Designer lever kit, Aventura Series MI, US32D (630) finish	Each	\$144. ⁰⁰
	31-1010-MJ0-10B-IP	Designer lever kit, Centro Series MJ, 10B (613) finish	Each	\$144. ⁰⁰
	31-1010-MJ0-US32D-IP	Designer lever kit, Centro Series MJ, US32D (630) finish	Each	\$144. ⁰⁰
	31-1010-MN7-10B-IP	Designer lever kit, Odeon Series MN, left hand, 10B (613) finish	Each	\$144. ⁰⁰
	31-1010-MN7-US32D-IP	Designer lever kit, Odeon Series MN, left hand, US32D (630) finish	Each	\$144. ⁰⁰
	31-1010-MN8-10B-IP-IP	Designer lever kit, Odeon Series MN, right hand, 10B (613) finish	Each	\$144. ⁰⁰
	31-1010-MN8-US32D-IP	Designer lever kit, Odeon Series MN, right hand, US32D (630) finish	Each	\$144. ⁰⁰
	31-1010-MV7-10B-IP	P Designer lever kit, Odeon Series MV, left hand, 10B (613) finish	Each	\$144. ⁰⁰
	31-1010-MV7-US32D-IP	Designer lever kit, Odeon Series MV, left hand, US32D (630) finish	Each	\$144. ⁰⁰
	31-1010-MV8-10B-IP	Designer lever kit, Odeon Series MV, right hand, 10B (613) finish	Each	\$144. ⁰⁰
	31-1010-MV8-US32D-IP	Designer lever kit, Odeon Series MV, right hand, US32D (630) finish	Each	\$144. ⁰⁰
	31-1010-MW0-10B-IP	Designer lever kit, Aventura Series MW, 10B (613) finish	Each	\$144. ⁰⁰
	31-1010-MW0-US32D-IP	Designer lever kit, Aventura Series MW, US32D (630) finish	Each	\$144. ⁰⁰
4	4581-01	Cam plug 1-3/4"	Each	List
	91-0482-11-IP	Mounting kit, 1-3/4" door thickness	Each	\$57. ⁰⁰
-	91-0482-12-IP	Mounting kit, 2" door thickness	Each	\$57. ⁰⁰
5	91-0482-13-IP	Mounting kit, 2-1/4" door thickness	Each	\$57. ⁰⁰
	91-0482-14-IP	Mounting kit, 2-1/2" door thickness	Each	\$57. ⁰⁰
NS	80-0180-417	Installation instructions	Each	Email Only
NS	80-0180-416	Template	Each	Email Only

4600 Series Heavy Duty Designer Deadlatch Handles

List = Refer to current pricelist NS = Not shown





74 CYLINDERS

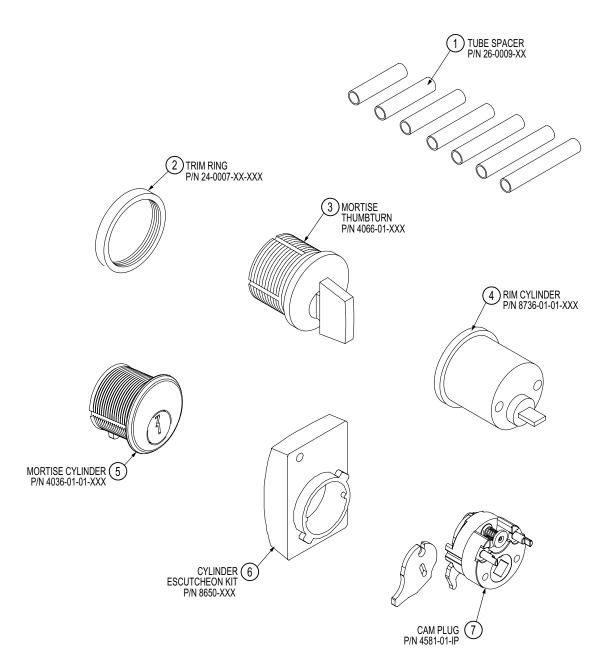


4024/4025/4026 Cylinder Pulls

ITEM	PART NUMBER	DESCRIPTION	UNITS PKGD	2019 PRICE
1	22-0062	Retainer clip	Each	^{\$} 5. ⁰⁰
2	29-0400-00-01	Insert cylinder	Each	\$32.00
3	S263-10R08-603-MP	#10-32 × 1/2" round head screw	Pkg. of 10	\$ 6. 00
3	S235-06R06-603-MP	#6-32 × 3/8" flat head undercut screw (4024)	Pkg. of 10	\$6. ⁰⁰
4	S262-10R28-603-MP	#10-32 × 1-3/4" flat head screw, 4025/4026	Pkg. of 10	\$ 7. 00
NS	26-0252-50-130	Mounting screws — 4025 cylinder \times cylinder, 2 required	Each	\$9. 00

NS = Not shown





ACCESSORIES & CYLINDERS

Accessories & Cylinders

Accessories

EM	PART NUMBER	DESCRIPTION	UNITS PKGD	2019 PRICE
	26-0009-44	Tube spacer 1-3/8"	Each	\$15. ⁰⁰
	26-0009-46	Tube spacer 1-7/16"	Each	\$15. ⁰⁰
	26-0009-50	Tube spacer 1-9/16"	Each	\$15. ⁰⁰
	26-0009-52	Tube spacer 1-5/8"	Each	\$15. ⁰⁰
1	26-0009-57	Tube spacer 1-25/32"	Each	\$15. ⁰⁰
	26-0009-62	Tube spacer 1-15/16"	Each	\$15. ⁰⁰
	26-0009-64	Tube spacer 2"	Each	\$15. ⁰⁰
	26-0009-164	Tube spacer 1-41/64"	Each	\$15. ⁰⁰
	24-0007-02-628	Trim ring, 1/8", 628 finish	Each	\$13. ⁰⁰
	24-0007-03-628	Trim ring, 3/16", 628 finish	Each	\$13. ⁰⁰
2	24-0007-04-313	Trim ring, 1/4", 313 finish	Each	\$13. ⁰⁰
2	24-0007-04-628	Trim ring, 1/4", 628 finish	Each	\$13. ⁰⁰
	24-0007-09-313	Trim ring, 3/8", 313 finish	Each	\$13. ⁰⁰
	24-0007-09-628	Trim ring, 3/8", 628 finish	Each	\$13. ⁰⁰
	4066-01-130	Mortise thumbturn, 130 finish	Each	List
3	4066-01-313	Mortise thumbturn, 313 finish	Each	List
	4066-01-335	Mortise thumbturn, 335 finish	Each	List
	8736-01-01-313	Rim cylinder, 313 finish	Each	List
4	8736-01-01-335	Rim cylinder, 335 finish	Each	List
	8736-01-01-628	Rim cylinder, 628 finish	Each	List
	4036-01-01-313	Mortise cylinder, 313 finish	Each	List
5	4036-01-01-335	Mortise cylinder, 335 finish	Each	List
	4036-01-01-628	Mortise cylinder, 628 finish	Each	List
	8650-119	Cylinder escutcheon kit, 119 finish	Each	List
	8650-121	Cylinder escutcheon kit, 121 finish	Each	List
	8650-130	Cylinder escutcheon kit, 130 finish	Each	List
	8650-313	Cylinder escutcheon kit, 313 finish	Each	List
~	8650-335	Cylinder escutcheon kit, 335 finish	Each	List
6	8650-628	Cylinder escutcheon kit, 628 finish	Each	List
	8650-US3	Cylinder escutcheon kit, US3 (605) finish	Each	List
	8650-US4	Cylinder escutcheon kit, US4 (606) finish	Each	List
	8650-US32	Cylinder escutcheon kit, US32 (629) finish	Each	List
	8650-US32D	Cylinder escutcheon kit, US32D (630) finish	Each	List
7	4581-01	Cam plug 1-3/4"	Each	List

List = Refer to current pricelist



The ASSA ABLOY Group is the global leader in access solutions. Every day, we help billions of people experience a more open world.

ASSA ABLOY Opening Solutions leads the development within door openings and products for access solutions in homes, businesses and institutions. Our offering includes doors, frames, door and window hardware, locks, perimeter fencing, access control and service.

USA

800 872 3267 | f: 800 232 7329 | adamsrite.com

customerservice.adamsrite@assaabloy.com techsupport.adamsrite@assaabloy.com orders.adamsrite@assaabloy.com

Canada

800 461 3007 | f. 800 461 8989 | assaabloydss.ca

sales.dss.ca@assaabloy.com orders.dss.ca@assaabloy.com

Patent pending and/or patent www.assaabloydss.com/patents. Copyright © 2019, Hanchett Entry Systems, Inc., an ASSA ABLOY Group company. All rights reserved. Reproduction in whole or in part without the express written permission of Hanchett Entry Systems, Inc. is prohibited. AR-052-1019



Experience a safer and more open world