





Radio module

# WLM200N5-23ESD-4.9

WIRELESS-N 4.9GHz 23DBM NETWORK MINI PCI ADAPTER WITH ESD

#### **Features**

- Atheros XSPAN family chipset
- 4.9GHz IEEE 802.11n compliant and backward compatible with 802.11a
- 4.9GHz Single-band MIMO 2x2 spatial multiplexing technique
- Maximum 20dBm output (per chain)/23dBm aggregate
- ullet Built-in ESD Protection with ESD/EMP Immunity Threshold: 15KeV  $^{\odot}$
- Supports up to 300Mbps physical data rates
- Delivers 10 times the throughput and nearly twice the range of legacy 802.11a network
- Multi-Country Roaming Supported (IEEE802.11d Global Harmonization Standard)
- 2 x MMCX or 2 x U.FL Antenna Connectors

	Technical Specifications				
Chipset	Atheros AR9220				
Host Interface	PCI Interface v2.3 (Type III-A Mini PCI form factor)				
Operating Voltage	3.3 VDC				
	11a Cont. Tx @6M 3.5W				
Power	11na Cont. Tx@HT20 MCS0   3W				
Consumption	11na Cont. Tx@HT40 MCS0 3W				
Consumption	11a Cont. Rx 0.9W				
	Standby 0.7W				
Antenna Connector	2 x MMCX or 2 x U.FL <sup>②</sup>				
	IEEE 802.11a :         54Mbps         48Mbps         36Mbps         24Mbps         18Mbps         12Mbps         9Mbps         6Mbps				
Data Rate	IEEE 802.11n :    1Nss: 65Mbps @ 800GI, 72.2Mbps @ 400GI (Max.)				
Frequency Range	IEEE 802.11a/n: 4.900-4.98 GHz				
Modulation Techniques	OFDM: BPSK, QPSK, 16QAM, 64QAM				
Radio & EMC Certification	FCC				
RoHS Compliance	Yes				
Temperature	Operating: -20°C to 70°C				
Range	Storage: -40°C to 90°C				
Humidity	Operating:5% to 95% (non-condensing) Storage: Max.90% (non-condensing)				
Dimension	59.6mm x 51.5mm x 6mm				

WLM200N5-23 ESD MIMO MINIPCI CARD RADIO								
TX SPECIFICATIONS								
		DataRate		TX Power	Tolerance			
802.11a		6-24Mbps		21dBm	±2dB			
		36Mbps		20dBm	±2dB			
		48Mbps		19dBm	±2dB			
		54Mbps		18dBm	±2dB			
		T	1					
	DataRate	TX Power (per chain)	Tolerance					
	MCS 0/8	20dBm	±2dB					
	MCS 1/9	20dBm	±2dB					
	MCS 2/10	19dBm	±2dB	<u> </u>				
5GHz 11n	MCS 3/11	19dBm	±2dB	<u> </u>				
HT 20	MCS 4/12	17dBm	±2dB					
	MCS 5/13	16.5dBm	±2dB					
	MCS 6/14	16dBm	±2dB	<u> </u>				
	MCS 7/15	16dBm	±2dB					
			RX SPEC	IFICATIONS				
	Data Rate	Sensitivity (2 chains)	Tolerance					
	6M	-97dBm	±2dB					
802.11a	9M	-97dBm	±2dB					
802.118	12M	-96dBm	±2dB					
	18M	-94dBm	±2dB					
	MCS0	-97dBm	±2dB					
	MCS1	-94dBm	±2dB					
	MCS2	-92dBm	±2dB					
5GHz 11n	MCS3	-87dBm	±2dB					
HT 20	MCS4	-84dBm	±2dB					
	MCS5	-80dBm	±2dB					
	MCS6	-79dBm	±2dB					
	MCS7	-77dBm	±2dB					

ESD CABLE SPECIFICATION				
Cable Dimensions	26cm length			
Terminal Material	Copper			
Attachment Procedure	End of ESD Cable tied to Earth Ground			

## Ordering Information (3)

CODES	Antenna Connectors type	Carton Dimension
WLM200N5-23 6AA1300ESD4.9		For 50pcs (pcs/ctn), 0.40m * 0.22m * 0.085m / 0.006 = 1.5KG For 250pc (pcs/ctn), 0.45m * 0.45m * 0.24m / 0.006 = 8.1KG
WLM200N5-23 6AB1300ESD4.9		For 50pcs (pcs/ctn), 0.40m * 0.22m * 0.085m / 0.006 = 1.5KG For 250pc (pcs/ctn), 0.45m * 0.45m * 0.24m / 0.006 = 8.1KG

- Module grounding cable included
   Depends on your order configuration
   Configurations are subject to change without notice Please contact Compex sales representatives for other available configurations

### **Compliance Information**

#### **FCC Compliance Statement:**

This device complies with Part 15 of the FCC Rules . Operation is subject to the following two conditions:

- 1. This device may not cause harmful interference, and
- 2. This device must accept any interference received, including interference that may cause undesired operation. This device must accept any interference received, including interference that may cause undesired operation. Product that is a radio transmitter is labeled with FCC ID.

#### FCC Caution:

- (1) Exposure to Radio Frequency Radiation. This equipment must be installed and operated in accordance with provided instructions and the antenna(s) used for this transmitter must be installed to provide a separation distance of at least 20 cm from all persons and must not be collocated or operating in conjunction with any other antenna or transmitter. End-users and installers must be provided with antenna installation instructions and transmitter operating conditions for satisfying RF exposure compliance.
- (2) Any changes or modifications not expressly approved by the grantee of this device could void the user's authority to operate the equipment.
- (3) This Transmitter must not be co-located or operating in conjunction with any other antenna or transmitter.
- (4) Changes or modifications to this unit not expressly approved by the party responsible for compliance could void the user authority to operate the equipment.

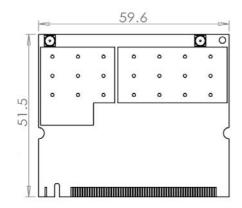
**IMPORTANT NOTE**: In the event that these conditions can not be met (for example certain laptop configurations or co-location with another transmitter), then the FCC authorization is no longer considered valid and the FCC ID can not be used on the final product. In these circumstances, the OEM integrator will be responsible for re-evaluating the end product (including the transmitter) and obtaining a separate FCC authorization.

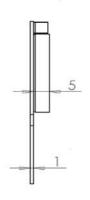
**WARNING:** The antenna gain which being use must less than 17 dBi.

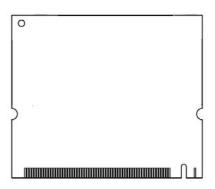
- (1) the modules FCC ID is not visible when installed in the host, or
- (2) if the host is marketed so that end users do not have straight forward commonly used methods for access to remove the module so that the FCC ID of the module is visible; then an additional permanent label referring to the enclosed module:


Contains Transmitter Module FCC ID: TK4WLM200N523-49 or Contains FCC ID: TK4WLM200N523-49 must be used.

#### **Dimensions Drawing**









#### **Compex Systems Pte Ltd**

135 Joo Seng Road, PM Industrial Building #08-01,

Singapore 368363 Tel: (65) 6286 2086 Fax: (65) 6280-9947 Email: sales@compex.com.sg

#### Compex (Suzhou) Co Ltd

NO.12, ChuangTou Industrial Square, LouFeng North, Suzhou Industrial Park, Suzhou, Jiangsu Province, China 215122

Tel: (86)-512-62950050 Fax: (86)-512-62950026



Copyright © 2010 Compex Systems. All rights reserved. COMPEX and the COMPEX logo, are registered trademarks of COMPEX Inc. Atheros and other trademarks are properties of their respective owners.

While every effort is made to ensure the information accurate, Compex does not accept liability for any errors or mistakes that may arise. Specification is subject to change without notice. DS V: 2.2.1 Rocky100526