Crestron CWD7041 Two-Way RF Transceiver Module with Integral Antenna

Operations Guide





This document was prepared and written by the Technical Documentation department at:



15 Volvo Drive Rockleigh, NJ 07647 1-888-CRESTRON

Regulatory Compliance

Federal Communications Commission (FCC) Compliance Statement

This device complies with part 15 of the FCC Rules. Operation is subject to the following conditions: (1) This device may not cause harmful interference and (2) this device must accept any interference received, including interference that may cause undesired operation.

CAUTION: Changes or modifications not expressly approved by the manufacturer responsible for compliance could void the user's authority to operate the equipment.

NOTE: This equipment has been tested and found to comply with the limits for a Class B device, pursuant to part 15 of the FCC Rules. These limits are designed to provide reasonable protection against harmful interference in a residential installation. This equipment generates, uses and can radiate radio frequency energy and if not installed and used in accordance with the instructions, may cause harmful interference to radio communications. However, there is no guarantee that interference will not occur in a particular installation. If this equipment does cause harmful interference to radio or television reception, which can be determined by turning the equipment off and on, the user is encouraged to try to correct the interference by one or more if the following measures:

- Reorient or relocate the receiving antenna
- Increase the separation between the equipment and receiver
- Connect the equipment into an outlet on a circuit different from that to which the receiver is connected
- Consult the dealer or an experienced radio/TV technician for help

Industry Canada (IC) Compliance Statement

Operation is subject of the following two conditions:

- 1. This device may not cause interference, and
- This device must accept any interference, including interference that may cause undesired operation of the device.

To satisfy RF exposure requirements, this device and its antenna must operate with a separation distance of at least 20 centimeters from all persons and must not be colocated or operating in conjunction with any other antenna or transmitter.

Contents

Two-Way RF Transceiver Module with Integral Antenna: CWD7041	1
Functions and Features	
Specifications	
Physical Description	
Ports	
Power/I-O	
Labeling Requirements	
Documentation	

Two-Way RF Transceiver Module with Integral Antenna: CWD7041

Functions and Features

The CWD7041 (hereafter referred to as "module") is a two-way radio frequency (RF) module that utilizes the 2.4 GHz frequency band to communicate with other devices.

The module operates according to the IEEE 802.15.4 specification and can be configured to minimize the possibility of interference with other devices.

The module receives RF signals from one or more Crestron devices and can transmit these signals over the air or over a cable run for further processing (depending on the application).

Functional Summary

- 2.4 GHz frequency band, IEEE 802.15.4 specification
- Range from 3 feet to 50 ft.
- Operates on one of sixteen available channels to establish optimal signal quality

Specifications

The table below is a summary of specifications for the CWD7041.

Specifications of the CWD7041


SPECIFICATION	DETAILS		
Power Requirements	0.22 Watts (3.3VDC @ 0.067A)		
Operating Frequency	2400 MHz to 2483.5 MHz (802.15.4 compliant)		
Operating Ranges*			
Minimum Distance	3 ft		
Maximum Distance Outdoors (without repeater device)	550 ft		
Available Channels	16 (numbered 11 through 26 per 802.15.4)		
Serial Communication	SPI, 3.3V Nominal		
Dimensions	Width: 1.25 in (3.18 cm)		
	Height: 1.57 in (4.00 cm)		
	Depth: 0.50 in (1.27 cm)		

^{*} The location and orientation of the module are important factors in the RF performance. With the unit located outside of any metal enclosures, the antenna is adjusted to achieve the best range. The range is dependent on its placement and the building in which it is used. The construction of the building, obstructions, and RF interference from other devices are factors determining the effective range of the unit. To prevent unit-to-unit RF interference, multiple modules operating at the same frequencies should not be installed within 3-5 feet of each other.

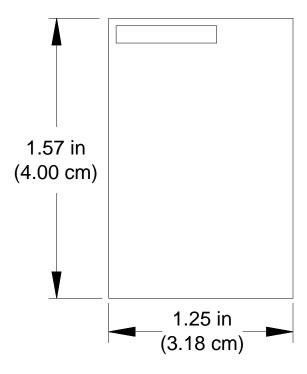
Physical Description

The module, shown below, consists of various components attached to a printed circuit board. An antenna is attached to the circuit board while a 25-pin header is for the application-specific installation.

Physical View of CWD7041



CWD7041 Detail View

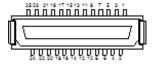


Ports

The module contains a 25-pin header. Refer to the diagrams and descriptions that follow.

Power/I-O

The 25-pin header provides power to the module, serial communications between the module and wired devices, as well as connections to the debug port. Refer to the following table for pin assignments of the module interface connector.



Power/I-O Pinout Signals

Pin#	Signal	Pin#	Signal	Pin#	Signal
1	SPI MISO	10	RESET	18	PB6
2	PB4	11	PA6	19	PC2 / JTDO
3	SPI_MISO	12	+3.3V	20	PB7
4	PB3	13	PB1	21	PC3 / JTDI
5	SPI_CLK	14	GROUND	22	PC0 / JRST
6	PA7	15	PB2	23	PC4 / JTMS
7	PA4	16	PB5	24	PC1
8	PC7	17	JTCK	25	PB0
9	PA5/PTI DATA				

Labeling Requirements

If the FCC identification number is not visible when the module is installed inside another device, then the outside of the device into which the module is installed must also display a label referring to the enclosed module. This exterior label can use wording such as the following: "Contains Transmitter Module FCC ID: EROCWD7041" or "Contains FCC ID: EROCWD7041." Any similar wording that expresses the same meaning may be used.

Documentation

The OEM integrator has to be aware not to provide information to the end user regarding how to install or remove this RF module in the users manual of the end product.

The users manual for OEM integrators must include the following information in a prominent location.

"IMPORTANT NOTE: To comply with FCC RF exposure compliance requirements, the antenna used for this transmitter must be installed to provide a separation distance of at least 20 cm from all persons and must not be co-located or operating in conjunction with any other antenna or transmitter."

