Dell E5250/5250/E5450/5450 /E5550/5550

Quick Start Guide

Language: ENGLISH

Regulatory Model: P25S, P48G, P37F

Regulatory Type: P25S001, P48G001, P37F001

Warnings

WARNING: A WARNING indicates a potential for property damage, personal injury, or death.

CAUTION: A CAUTION indicates either potential damage to hardware or loss of data and tells you how to avoid the problem.

NOTE: A NOTE indicates important information that helps you make better use of your computer.

Copyright © **2014 Dell Inc. All rights reserved.** This product is protected by U.S. and international copyright and intellectual property laws. Dell™ and the Dell logo are trademarks of Dell Inc. in the United States and/or other jurisdictions. All other marks and names mentioned herein may be trademarks of their respective companies.

Rev: A01

Setting up Your Computer

This section provides information about setting up your Dell computer.

Before Setting up Your Computer

When positioning your computer, ensure that you allow easy access to a power source, adequate ventilation, and a level surface to place your computer.

Restricting airflow around your computer may cause it to overheat. To prevent overheating ensure that you leave at least 10.2 cm (4 inches) at the back of the computer and a minimum of 5.1 cm (2 inches) on all other sides. You should never place your computer in an enclosed space, such as a cabinet or drawer when it is powered on.

WARNING: Do not block, push objects into, or allow dust to accumulate in the air vents. Do not store your Dell™ computer in a low-airflow environment, such as a closed briefcase, while it is powered on. Restricting the airflow can damage the computer or cause a fire. The computer turns on the fan when the computer gets hot. Fan noise is normal and does not indicate a problem with the fan or the computer.

CAUTION: Placing or stacking heavy or sharp objects on the computer may result in permanent damage to the computer.

Icons, Status Lights and Indicators

Icons are used to label all connectors and buttons on Dell computers. Check the following table for a description of those found on your computer.

	Power/battery status light – Indicates the power state and battery
	status.
	AC adapter connector - Connects to the AC adapter to power the
	computer and charge the battery when the computer is not in use.
	Battery status light – if the power status light does not provide
1	information on battery charge status, this light provides information
	on charge status.
(/ 3)	Wireless switch - used to either turn wireless communication on or
A	off.
	-Or-
	used to scan the local area for available wireless signals.
- 2-	Network connector – Connects your computer to a network or a
0 0	broadband device if you are using a wired network.
	VGA connector – Connects to a monitor or projector.
. ~+	USB 2.0 connector – Connects to USB devices, such as a mouse,
	keyboard, printer, external drive, or MP3 player.
	Eject the disc

headphones, or sends audio to a powered speaker or sound system. Audio in/Microphone connector – Connects to a microphone or input signal for use with audio programs. Turn up the volume Mute the sound Turn down the volume Play or pause Play the next track or chapter HDMI connector – connects to a monitor, projector, or television. SATA – connects to external devices such as hard drives and media bays, this connector also supports standard USB devices. EC ExpressCard slot – Supports one 34 mm wide ExpressCard. The computer ships with a plastic blank installed in the slot. NOTE: Blanks protect unused slots from dust and other particles. Save the blank for use when no ExpressCard is installed in the slot; blanks from other computers may not fit your computer. Display Port - connects to a monitor or projector SD-MS/MMC or Provides a fast and convenient way to view and share digital photos, music, videos, and documents stored on digital memory cards. SD/MMC-MS/Pro-xD 1394 1394 Firewire – used for high-speed data connections to external storage and digital media devices, such as still- and video cameras. ((**)** Line in – connects to audio devices such as receivers and MP3 players (**)** Line out – connects to audio devices such as stereos and speakers Wireless sync – used to synchronize connections with wireless input devices such as keyboards. Wireless sync – used to synchronize connections with wireless input devices such as keyboards and mice (for select systems only). DVI connector – used to connect monitors, projectors, and		Audio out/Headphone connector – Connects one pair of
Audio in/Microphone connector — Connects to a microphone or input signal for use with audio programs. Turn up the volume Mute the sound Turn down the volume Play or pause Play the next track or chapter Play the previous track or chapter HDMI connector — connects to a monitor, projector, or television. eSATA — connects to external devices such as hard drives and media bays, this connector also supports standard USB devices. EC ExpressCard slot — Supports one 34 mm wide ExpressCard. The computer ships with a plastic blank installed in the slot. NOTE: Blanks protect unused slots from dust and other particles. Save the blank for use when no ExpressCard is installed in the slot; blanks from other computers may not fit your computer. Display Port — connects to a monitor or projector SD/MMC — MS/Pro - XD 1394 1394 Firewire — used for high-speed data connections to external storage and digital media devices, such as still—and video cameras. (**) Line in — connects to audio devices such as receivers and MP3 players (**) Line out — connects to audio devices such as stereos and speakers USB connector — connects to peripheral devices such as printers, mice, and keyboards. Wireless sync — used to synchronize connections with wireless input devices such as keyboards and mice (for select systems only). DVI connector — used to connect monitors, projectors, and	(_{0 0})	•
Mute the sound Turn down the volume Play or pause Play the next track or chapter Play the previous track or chapter HDMI connector – connects to a monitor, projector, or television. eSATA – connects to external devices such as hard drives and media bays, this connector also supports standard USB devices. EC ExpressCard slot – Supports one 34 mm wide ExpressCard. The computer ships with a plastic blank installed in the slot. NOTE: Blanks protect unused slots from dust and other particles. Save the blank for use when no ExpressCard is installed in the slot; blanks from other computers may not fit your computer. Display Port - connects to a monitor or projector SD/MMC - MS/Pro - xD 1394 1394 Firewire – used for high-speed data connections to external storage and digital media devices, such as still- and video cameras. ((*)) Line in – connects to audio devices such as receivers and MP3 players ((*)) Line out – connects to audio devices such as stereos and speakers USB connector – connects to peripheral devices such as printers, mice, and keyboards. ((*)) Wireless sync – used to synchronize connections with wireless input devices such as keyboards and mice (for select systems only). DVI connector – used to connect monitors, projectors, and		
Mute the sound Turn down the volume Play or pause Play the next track or chapter Play the previous track or chapter HDMI connector – connects to a monitor, projector, or television. eSATA – connects to external devices such as hard drives and media bays, this connector also supports standard USB devices. ECC ExpressCard slot – Supports one 34 mm wide ExpressCard. The computer ships with a plastic blank installed in the slot. NOTE: Blanks protect unused slots from dust and other particles. Save the blank for use when no ExpressCard is installed in the slot; blanks from other computers may not fit your computer. Display Port - connects to a monitor or projector SD/MS/MMC or Provides a fast and convenient way to view and share digital photos, music, videos, and documents stored on digital memory cards. SD/MMC - MS/Pro - xD 1394 1394 Firewire – used for high-speed data connections to external storage and digital media devices, such as still- and video cameras. ((4.	
Play the next track or chapter Play the previous track or chapter ECC ExpressCard slot - Supports one 34 mm wide ExpressCard. The computer ships with a plastic blank installed in the slot. NOTE: Blanks protect unused slots from dust and other particles. Save the blank for use when no ExpressCard is installed in the slot; blanks from other computers may not fit your computer. Display Port - connects to a monitor or projector SD-MS/MMC Provides a fast and convenient way to view and share digital photos, music, videos, and documents stored on digital memory cards. SD/MMC - MS/Pro - xD 1394 Firewire – used for high-speed data connections to external storage and digital media devices, such as still- and video cameras. (A) Line in – connects to audio devices such as receivers and MP3 players (Line out – connects to audio devices such as stereos and speakers USB connector – connects to peripheral devices such as printers, mice, and keyboards. Wireless sync – used to synchronize connections with wireless input devices such as keyboards and mice (for select systems only). DVI connector – used to connect monitors, projectors, and	1))	·
Play the next track or chapter Play the previous track or chapter HDMI connector – connects to a monitor, projector, or television. eSATA – connects to external devices such as hard drives and media bays, this connector also supports standard USB devices. ExpressCard slot – Supports one 34 mm wide ExpressCard. The computer ships with a plastic blank installed in the slot. NOTE: Blanks protect unused slots from dust and other particles. Save the blank for use when no ExpressCard is installed in the slot; blanks from other computers may not fit your computer. Display Port – connects to a monitor or projector SD-MS/MMC or Provides a fast and convenient way to view and share digital photos, music, videos, and documents stored on digital memory cards. SD/MMC-MS/Pro-xD 1394 1394 Firewire – used for high-speed data connections to external storage and digital media devices, such as still- and video cameras. (A) Line in – connects to audio devices such as receivers and MP3 players (A) Line out – connects to audio devices such as stereos and speakers USB connector – connects to peripheral devices such as printers, mice, and keyboards. (I) Wireless sync – used to synchronize connections with wireless input devices such as keyboards and mice (for select systems only). DVI connector – used to connect monitors, projectors, and	×	Mute the sound
Play the next track or chapter Play the previous track or chapter HDMI connector – connects to a monitor, projector, or television. eSATA – connects to external devices such as hard drives and media bays, this connector also supports standard USB devices. EXPRESSCARD slot – Supports one 34 mm wide ExpressCard. The computer ships with a plastic blank installed in the slot. NOTE: Blanks protect unused slots from dust and other particles. Save the blank for use when no ExpressCard is installed in the slot; blanks from other computers may not fit your computer. Display Port - connects to a monitor or projector SD-MS/MMC or Provides a fast and convenient way to view and share digital photos, music, videos, and documents stored on digital memory cards. SD/MMC - MS/Pro - xD 1394 Firewire – used for high-speed data connections to external storage and digital media devices, such as still- and video cameras. (()	Turn down the volume
Play the previous track or chapter HDMI connector – connects to a monitor, projector, or television. eSATA – connects to external devices such as hard drives and media bays, this connector also supports standard USB devices. ECC ExpressCard slot – Supports one 34 mm wide ExpressCard. The computer ships with a plastic blank installed in the slot. NOTE: Blanks protect unused slots from dust and other particles. Save the blank for use when no ExpressCard is installed in the slot; blanks from other computers may not fit your computer. Display Port – connects to a monitor or projector SD/MS/MMC or Provides a fast and convenient way to view and share digital photos, music, videos, and documents stored on digital memory cards. SD/MMC-MS/Pro-xD 1394 Firewire – used for high-speed data connections to external storage and digital media devices, such as still- and video cameras. (***) Line in – connects to audio devices such as receivers and MP3 players Line out – connects to audio devices such as stereos and speakers USB connector – connects to peripheral devices such as printers, mice, and keyboards. Wireless sync – used to synchronize connections with wireless input devices such as keyboards and mice (for select systems only). DVI connector – used to connect monitors, projectors, and	▶/II	Play or pause
HDMI connector – connects to a monitor, projector, or television. eSATA – connects to external devices such as hard drives and media bays, this connector also supports standard USB devices. ExpressCard slot – Supports one 34 mm wide ExpressCard. The computer ships with a plastic blank installed in the slot. NOTE: Blanks protect unused slots from dust and other particles. Save the blank for use when no ExpressCard is installed in the slot; blanks from other computers may not fit your computer. Display Port - connects to a monitor or projector Provides a fast and convenient way to view and share digital photos, music, videos, and documents stored on digital memory cards. SD/MMC - MS/Pro - xD 1394 Firewire – used for high-speed data connections to external storage and digital media devices, such as still- and video cameras. (+) Line in – connects to audio devices such as receivers and MP3 players (+) Line out – connects to audio devices such as stereos and speakers USB connector – connects to peripheral devices such as printers, mice, and keyboards. ((-) Wireless sync – used to synchronize connections with wireless input devices such as keyboards and mice (for select systems only). DVI connector – used to connect monitors, projectors, and	>>	Play the next track or chapter
eSATA – connects to external devices such as hard drives and media bays, this connector also supports standard USB devices. ExpressCard slot – Supports one 34 mm wide ExpressCard. The computer ships with a plastic blank installed in the slot. NOTE: Blanks protect unused slots from dust and other particles. Save the blank for use when no ExpressCard is installed in the slot; blanks from other computers may not fit your computer. Display Port - connects to a monitor or projector Provides a fast and convenient way to view and share digital photos, music, videos, and documents stored on digital memory cards. SD/MMC - MS/Pro - xD 1394 Firewire – used for high-speed data connections to external storage and digital media devices, such as still- and video cameras. (+) Line in – connects to audio devices such as receivers and MP3 players (+) Line out – connects to audio devices such as stereos and speakers USB connector – connects to peripheral devices such as printers, mice, and keyboards. ((-) Wireless sync – used to synchronize connections with wireless input devices such as keyboards and mice (for select systems only). DVI connector – used to connect monitors, projectors, and	I	Play the previous track or chapter
ExpressCard slot – Supports one 34 mm wide ExpressCard. The computer ships with a plastic blank installed in the slot. NOTE: Blanks protect unused slots from dust and other particles. Save the blank for use when no ExpressCard is installed in the slot; blanks from other computers may not fit your computer. Display Port - connects to a monitor or projector Provides a fast and convenient way to view and share digital photos, music, videos, and documents stored on digital memory cards. SD/MMC - MS/Pro - xD 1394 Firewire – used for high-speed data connections to external storage and digital media devices, such as still- and video cameras. Line in – connects to audio devices such as receivers and MP3 players Line out – connects to audio devices such as stereos and speakers USB connector – connects to peripheral devices such as printers, mice, and keyboards. Wireless sync – used to synchronize connections with wireless input devices such as keyboards and mice (for select systems only). DVI connector – used to connect monitors, projectors, and	HDMI	HDMI connector – connects to a monitor, projector, or television.
ExpressCard slot – Supports one 34 mm wide ExpressCard. The computer ships with a plastic blank installed in the slot. NOTE: Blanks protect unused slots from dust and other particles. Save the blank for use when no ExpressCard is installed in the slot; blanks from other computers may not fit your computer. Display Port - connects to a monitor or projector Provides a fast and convenient way to view and share digital photos, music, videos, and documents stored on digital memory cards. SD/MMC - MS/Pro - xD 1394 Firewire – used for high-speed data connections to external storage and digital media devices, such as still- and video cameras. Line in – connects to audio devices such as receivers and MP3 players Line out – connects to audio devices such as stereos and speakers USB connector – connects to peripheral devices such as printers, mice, and keyboards. Wireless sync – used to synchronize connections with wireless input devices such as keyboards and mice (for select systems only). DVI connector – used to connect monitors, projectors, and	osata	eSATA – connects to external devices such as hard drives and
computer ships with a plastic blank installed in the slot. NOTE: Blanks protect unused slots from dust and other particles. Save the blank for use when no ExpressCard is installed in the slot; blanks from other computers may not fit your computer. Display Port - connects to a monitor or projector SD-MS/MMC or Provides a fast and convenient way to view and share digital photos, music, videos, and documents stored on digital memory cards. SD/MMC - MS/Pro - xD 1394 Firewire – used for high-speed data connections to external storage and digital media devices, such as still- and video cameras. Line in – connects to audio devices such as receivers and MP3 players Line out – connects to audio devices such as stereos and speakers USB connector – connects to peripheral devices such as printers, mice, and keyboards. Wireless sync – used to synchronize connections with wireless input devices such as keyboards and mice (for select systems only). DVI connector – used to connect monitors, projectors, and	GSAIA	media bays, this connector also supports standard USB devices.
NOTE: Blanks protect unused slots from dust and other particles. Save the blank for use when no ExpressCard is installed in the slot; blanks from other computers may not fit your computer. Display Port - connects to a monitor or projector SD-MS/MMC or Provides a fast and convenient way to view and share digital photos, music, videos, and documents stored on digital memory cards. SD/MMC-MS/Pro-xD 1394 1394 Firewire – used for high-speed data connections to external storage and digital media devices, such as still- and video cameras. Line in – connects to audio devices such as receivers and MP3 players Line out – connects to audio devices such as stereos and speakers USB connector – connects to peripheral devices such as printers, mice, and keyboards. Wireless sync – used to synchronize connections with wireless input devices such as keyboards and mice (for select systems only). DVI connector – used to connect monitors, projectors, and	EC	ExpressCard slot – Supports one 34 mm wide ExpressCard. The
Save the blank for use when no ExpressCard is installed in the slot; blanks from other computers may not fit your computer. Display Port - connects to a monitor or projector Provides a fast and convenient way to view and share digital photos, music, videos, and documents stored on digital memory cards. SD/MMC - MS/Pro - xD 1394 Firewire – used for high-speed data connections to external storage and digital media devices, such as still- and video cameras. Line in – connects to audio devices such as receivers and MP3 players Line out – connects to audio devices such as stereos and speakers USB connector – connects to peripheral devices such as printers, mice, and keyboards. Wireless sync – used to synchronize connections with wireless input devices such as keyboards and mice (for select systems only). DVI connector – used to connect monitors, projectors, and		computer ships with a plastic blank installed in the slot.
Display Port - connects to a monitor or projector SD-MS/MMC		NOTE: Blanks protect unused slots from dust and other particles.
Display Port - connects to a monitor or projector SD•MS/MMC Provides a fast and convenient way to view and share digital photos, music, videos, and documents stored on digital memory cards. SD/MMC - MS/Pro - xD 1394 Firewire – used for high-speed data connections to external storage and digital media devices, such as still- and video cameras. Line in – connects to audio devices such as receivers and MP3 players Line out – connects to audio devices such as stereos and speakers USB connector – connects to peripheral devices such as printers, mice, and keyboards. Wireless sync – used to synchronize connections with wireless input devices such as keyboards and mice (for select systems only). DVI connector – used to connect monitors, projectors, and		Save the blank for use when no ExpressCard is installed in the slot;
SD•MS/MMC or SD/MMC-MS/Pro-xD 1394 Firewire – used for high-speed data connections to external storage and digital media devices, such as still- and video cameras. Line in – connects to audio devices such as receivers and MP3 players Line out – connects to audio devices such as stereos and speakers USB connector – connects to peripheral devices such as printers, mice, and keyboards. Wireless sync – used to synchronize connections with wireless input devices such as keyboards and mice (for select systems only). DVI connector – used to connect monitors, projectors, and		blanks from other computers may not fit your computer.
music, videos, and documents stored on digital memory cards. 1394		Display Port - connects to a monitor or projector
1394 Firewire – used for high-speed data connections to external storage and digital media devices, such as still- and video cameras. Line in – connects to audio devices such as receivers and MP3 players Line out – connects to audio devices such as stereos and speakers USB connector – connects to peripheral devices such as printers, mice, and keyboards. Wireless sync – used to synchronize connections with wireless input devices such as keyboards and mice (for select systems only). DVI connector – used to connect monitors, projectors, and	SD•MS/MMC	Provides a fast and convenient way to view and share digital photos,
1394 Firewire – used for high-speed data connections to external storage and digital media devices, such as still- and video cameras. Line in – connects to audio devices such as receivers and MP3 players Line out – connects to audio devices such as stereos and speakers USB connector – connects to peripheral devices such as printers, mice, and keyboards. Wireless sync – used to synchronize connections with wireless input devices such as keyboards and mice (for select systems only). DVI connector – used to connect monitors, projectors, and	or	music, videos, and documents stored on digital memory cards.
Line in – connects to audio devices such as receivers and MP3 players Line out – connects to audio devices such as stereos and speakers USB connector – connects to peripheral devices such as printers, mice, and keyboards. Wireless sync – used to synchronize connections with wireless input devices such as keyboards and mice (for select systems only). DVI connector – used to connect monitors, projectors, and	SD/MMC - MS/Pro - xD	
Line in – connects to audio devices such as receivers and MP3 players Line out – connects to audio devices such as stereos and speakers USB connector – connects to peripheral devices such as printers, mice, and keyboards. Wireless sync – used to synchronize connections with wireless input devices such as keyboards and mice (for select systems only). DVI connector – used to connect monitors, projectors, and	1204	1394 Firewire – used for high-speed data connections to external
Line out – connects to audio devices such as stereos and speakers USB connector – connects to peripheral devices such as printers, mice, and keyboards. Wireless sync – used to synchronize connections with wireless input devices such as keyboards and mice (for select systems only). DVI connector – used to connect monitors, projectors, and	.74 <u>+</u>	storage and digital media devices, such as still- and video cameras.
Line out – connects to audio devices such as stereos and speakers USB connector – connects to peripheral devices such as printers, mice, and keyboards. Wireless sync – used to synchronize connections with wireless input devices such as keyboards and mice (for select systems only). DVI connector – used to connect monitors, projectors, and	(())	Line in – connects to audio devices such as receivers and MP3
USB connector – connects to peripheral devices such as printers, mice, and keyboards. Wireless sync – used to synchronize connections with wireless input devices such as keyboards and mice (for select systems only). DVI connector – used to connect monitors, projectors, and		players
mice, and keyboards. Wireless sync – used to synchronize connections with wireless input devices such as keyboards and mice (for select systems only). DVI connector – used to connect monitors, projectors, and	()	Line out – connects to audio devices such as stereos and speakers
Wireless sync – used to synchronize connections with wireless input devices such as keyboards and mice (for select systems only). DVI connector – used to connect monitors, projectors, and	•<+	USB connector – connects to peripheral devices such as printers,
devices such as keyboards and mice (for select systems only). DVI connector – used to connect monitors, projectors, and		mice, and keyboards.
devices such as keyboards and mice (for select systems only). DVI connector – used to connect monitors, projectors, and		Wireless sync – used to synchronize connections with wireless input
	\'	devices such as keyboards and mice (for select systems only).
televisions.	F	DVI connector – used to connect monitors, projectors, and
1		televisions.

9	HD activity light – lights when the hard drive is writing or reading
	data.

Removing and Replacing a Laptop Computer Battery

If your Dell laptop computer is shipped without the battery, install the battery before your proceed.

WARNING: Before you begin any of the procedures in this section, follow the safety instructions that shipped with your computer.

WARNING: Using an incompatible battery may increase the risk of fire or explosion. This computer should only use a battery purchased from Dell. Do not use batteries from other computers.

WARNING: Before removing the battery, shut down the computer, and remove external cables (including the AC adapter).

To install the battery

Slide the battery into the battery bay until it clicks into place.
 For some computers, this requires that the battery be inserted at a 45-degree angle.

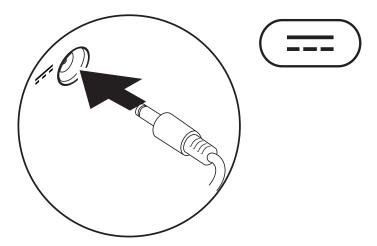
To remove the battery

- 1. Turn off the computer and turn it over.
- 2. Slide the battery release latch or latches to the unlock position until it clicks into place.
- 3. Slide the battery out.

Connecting the Power Supply

Computers With External AC Adapters (Notebooks and All-in-One Models)

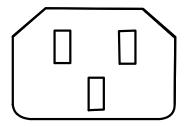
Connect the AC adapter to the computer and then plug it into an electrical outlet or surge protector. Be sure to leave your AC adapter connected throughout the setup process to ensure consistent power for your operating system to complete all configurations, and to charge your battery.



WARNING: The AC adapter works with electrical outlets worldwide. However, power connectors and power strips vary among countries. Using an incompatible cable or improperly connecting the cable to a power strip or electrical outlet may cause fire or permanent damage to your computer.


Computers with an Internal Power Supply (Desktops)

Connect the power cables for your display and computer and plug them into a surge protector or wall outlet. See your display documentation for more information on connecting power cables.



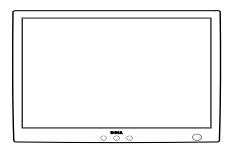
Connect the Network Cable (Optional)

To use a wired network connection, connect the network cable.



Connect an External Display (Only for Desktops)

Read the instructions that came with the display for more information.



Press the Power Button on the Computer (and Display if Connected).



Specifications

This section provides information that you may need when setting up, updating drivers for, and upgrading your computer.

NOTE: Offerings may vary by region. For more information regarding the configuration of your computer, go to dell.com/support.

AC Adapter

Type 65 W / 90 W

Input voltage 100-240 VAC

Input current (maximum) 1.7 A

Input frequency 50-60 Hz

Output current 3.34 A - 4.62 A

Rated output voltage $19.5 \pm 1 \text{ VDC}$

Appendix

Information for NOM, or Official Mexican Standard (Only for Mexico)

The following information is provided in the device(s) described in this document in accordance with the requirements of the Official Mexican Standard (NOM):

Importer:

Dell México S.A. de C.V.

Paseo de la Reforma 2620 - Flat 11°

Col. Lomas Altas

11950 México, D.F.

For details, read the safety information that shipped with your computer.

India RoHS

"This product complies with RoHS requirements as prescribed by E-Waste (Management & Handling) Rules, by the Ministry of Environment & Forests, Government of India".



For additional safety best practices information, see the Regulatory Compliance Homepage at www.dell.com/regulatory_compliance.