# LAW ENFORCEMENT PRODUCTS

CONSOLES & COMPUTER MOUNTS PRISONER & K9 TRANSPORTS EMERGENCY SCENE LIGHTING















# TABLE OF CONTENTS

# **CONSOLES & COMPUTER MOUNT PRODUCTS**

Consolidator <sup>®</sup> Consoles	
Heavy Duty Angled Mount <sup>™</sup> Consoles	. 4
Vehicle-Specific Consoles	. 5
Angled Consoles	
Enclosed Consoles	
Computer Mounts	
Telescoping Computer Bases	. 8
Laptop & Keyboard Mounting Solutions	. 9
Monitor Mounts 10	
Customized Mounting Solutions	.12
Console & Mounting Accessories	
Trunk Mounting Solutions	
Trunk Mounted Radio Trays	14
Trunk Mounted Storage Options	15

# **PRISONER & K9 TRANSPORT PRODUCTS**

Prisoner	r Transports	
	<sup>•</sup> Transports Kwik-Kit <sup>™</sup> Prisoner Transports	16
	Kwik-Kit™ Options & Accessories	17
	Van Partitions	18
	Window Guards	19
K9 Trans	sports	
	Sedan & SUV Units	20

Safety Options & Accessories ...... 21

# EMERGENCY SCENE LIGHTING PRODUCTS

Vehicle Interior Lighting	22
Roof Mounted Spotlight	23
Handheld Spotlights	24
Portable Scene Lighting	25
Magnafire Series Scene Lighting	26
Vehicle-Mounted Emergency Scene Lighting	27
Kwik-Strike 4000 <sup>™</sup> Perimeter Flood Lighting	28
Complete Vehicle Solutions	29
Sales Representative Map	30
Sales, Marketing, & Customer Service Team	31

### **EQUIPMENT CONSOLES**

Havis Consolidator Consoles and Computer Mounts are made with the driver in mind and are the first step in creating your mobile office.

### **COMPUTER MOUNTS**

Computer Mounts allow your computer to be adjusted to your individual height and position. The swivel arms make it easy to position the computer where you want it — whether in use or not.

### TRUNK MOUNTING SOLUTIONS

Havis trunk trays provide a clean and safe mounting surface for radio/ communications equipment in your police sedan.

# **MOUNTING SOLUTIONS**



# **PRISONER TRANSPORTS**

Havis has combined its years of experience in building prisoner transports with new CNC fabricating capabilities to offer affordable prisoner transport solutions that are easy to install for your department.

### **PARTITIONS & WINDOW GUARDS**

Partitions and window guards ensure officer and passenger safety and are great for converting passenger vans, sedans and sport utility vehicles into prisoner transports.

### **K9 TRANSPORTS**

K9 transports are easy to install and available for Crown Victoria, Charger, Expedition, Explorer and more!

# TRANSPORT SOLUTIONS



### **VEHICLE INTERIOR LIGHTING**

Havis can provide you with the solution to all your vehicle lighting needs.

### **VEHICLE-MOUNTED LIGHTING**

We offer a complete and custom line of telescoping pole mounts including tripods, thru-body mounts, remotes and offset side mounts.

### PORTABLE SCENE LIGHTING

All of the portable and handheld spot or floodlights are constructed of weatherproof materials to provide you reliable high-intensity light output and performance.

# **LIGHTING SOLUTIONS**





FOR MORE VEHICLE APPLICATIONS & MOUNTING ACCESSORIES, CONTACT 1-800-524-9900 OR VISIT WWW.HAVIS.COM.

# **HEAVY DUTY ANGLED MOUNT CONSOLES**

# Unique double angle shape provides excellent visibility and superior comfort

- Strongest and safest mounting solution for your mobile office
- Versatile design for laptop or modular computers
- Low-profile mount system
- Compact design effectively utilizes crucial space
- Highly durable interlocking "U" steel supports the heaviest rugged computers and docking stations



Heavy Duty Angled Mount Mobile Workstation

### Fully Adjustable Monitor Mounting Brackets ensure easy viewing for driver or passenger via tilt-swivel features (C-SM-MMP)

**Independent Keyboard** and Monitor Brackets allow installer to customize positioning

Swing Arm Feature provides easy and comfortable positioning of keyboard or laptop (C-SM-SA-1)

### **Two-Piece Housing Design**

allows the Heavy Duty Angled Mount to have the versatility of adjustable height (C-SM-830)

**Low Profile Design** allows driver a fast and safe exit via the passenger side

## **Modular Design Options:**

- Slide out printer mount (C-PMS)
- Low profile console extension
- Cup holder (C-CUP2 Series)
- Arm rest (C-ARM-3-TM)

NEW 12" Enclosed 25° Angle Heavy Duty Angled Mount Series Console (C-SM-1225)

PART #	DESCRIPTION	PART #	DESCRIPTION
C-3065-3S	Low Profile Tilt and Swivel Mount with Short Locking Handle	C-SM-1225	12" Enclosed 25° Angle Heavy Duty Angled Mount Console
S-UMM-MOT-M80	Universal Monitor Mount for Motorola MW-800 / MW-810	C-SM-MMP	Monitor Mounting Bracket for Heavy Duty Angled Mount
C-ARM-3-TM	Armrest for Tunnel Plate with Hinged Molded Pad		and Standard
C-CH-2-XL	4.5" High Plate with Two Large Cup Holders Internal Mount		9" Wide Consoles
C-SM-800	8" Enclosed Low Profile Heavy Duty Angled Mount Series	C-SM-SA-1	Mounting Bracket Complete with Swing Arm Adapter for
Console			Heavy Duty Angled Mount and 9" Wide Consoles
C-SM-1200	12" Enclosed Low Profile Heavy Duty Angled Mount Series	C-TM-CV	Tunnel Plate Base 32" Complete with Ford Crown Victoria
Console			Vehicle Mounting Brackets
C-SM-830	8" Enclosed 30° Angle Heavy Duty Angled Mount Console		

HAVIS FOR MORE VEHICLE APPLICATIONS & MOUNTING ACCESSORIES CONTACT 1-800-524-9900 OR VISIT WWW.HAVIS.COM



# **VEHICLE-SPECIFIC CONSOLES**

# Custom look for half the cost

- · Precision laser-cut steel fits every contour of your OEM interior
- Attaches directly to or replaces existing OEM console mounts for easy installation
- No modification to vehicle is required, which helps maintain resale value
- Over 500 control head specific mounting brackets to choose from
- Supports covert look for undercover professionals and chief vehicles



2002-2008 Chevrolet Trailblazer (C-VS-1300-TBZ)

### VEHICLE-SPECIFIC APPLICATIONS





7" Console Adapts to OEM Console '02-05 Ford Explorer

11" Console Adapts to OEM Console '04-07 Ford F-150 Series

12" Console Adapts to OEM Console '04-08 Dodge Durango

12" Console Adapts to OEM Console '03-06 Ford Expedition

8" Console Mounts Under-Dash '97-08 Crown Vic

12" Console for '99-07 Ford F-250, 350, 450, and 550

10" Under Dash Console '06-08 Chevrolet Impala 10" Console for 2007 Yukon/Tahoe, Suburban/Yukon XL

and Sierra/Silverado Pickup New Body Style

Pickup with Optional Bucket Seats Only

C-VS-1200-EXPD-1 12" Console for '07-08 Ford Expedition or Expedition EL with

Ford Expedition

PART #

C-VS-700-DUR

C-VS-700-EXPL

C-VS-800-CV

C-VS-0309-F250

C-VS-1000-IMP-1

C-VS-1000-TAH

C-VS-1100-F150

C-VS-1200-DUR

C-VS-1200-EXPD

DESCRIPTION 7" Console Adapts to OEM Console '04-08 Dodge Durango

C-VS-0812-CHGR 20" Console for '06-07 Dodge Charger & '05-'08 Magnum

C-VS-0812-CHGR-1 20" Console for 2008 Dodge Charger

Center Shift Console



**Chevrolet Tahoe** 



Ford Explorer



Dodge Charger

	PART #	DESCRIPTION
	C-VS-1200-EXPL	12" Console Adapts to OEM Console '02-05 Ford Explorer
		(does not fit in 2006 model)
	C-VS-1200-F250-1	12" Under Dash Console for '08 Ford F-250, 350, 450, and 550
	C-VS-1200-GM	12" Console Adapts to OEM Console '03-07 Chevrolet Silverado,
		Pickup, '03-06 Chevrolet Tahoe, Tahoe XL & Chevrolet Suburban
	C-VS-1300-TBZ	13" Console Replaces OEM Console '02-08 Trailblazer
	C-VS-1600-EXPL	16" Console for '06-08 Ford Explorer and 2008 Ford Sport Trac
	C-VS-1800-ESC-1	18" Console for 2008 Ford Escape
	C-VS-1800-ECO	18" Console Adapts to OEM Console '04-08 Ford Econoline Van
S	C-VS-1800-SAV	18" Console Adapts to OEM Console '02-08 Chevrolet
		Savanna Van
)	C-VS-2400-CHGR	24" Console for '06-07 Dodge Charger & '05-'08 Magnum
۱	C-VS-2400-CHGR-1	24" Console for 2008 Dodge Charger
	C-VS-3011-DUR	30" Console 10" High with 13" Storage Box and Armrest Mount
		'04-08 Dodge Durango



### Console Installed in Ford F-250 (C-VS-1200-F250-1)

- Easy Installation attaches directly to OEM console
- Ideal for Limited Amount of control heads or equipment
- · Perfect Unit to complete the undercover and covert operations vehicle
- Custom Fit and Appearance
- No Permanent vehicle modification required



2006-2008 Chevrolet Impala (C-VS-1000-IMP-1)

FOR MORE VEHICLE APPLICATIONS & MOUNTING ACCESSORIES CONTACT 1-800-524-9900 OR VISIT WWW.HAVIS.COM



# **ANGLED CONSOLES**

# Sloped design maximizes comfort and room

- · Ergonomically designed to make equipment easy to see, reach and operate
- · Sloped design creates additional space between seats
- · Provides maximum comfort and room for extra accessories
- Models in 25, 40 and 60 degree angles
- Ideal for light and medium weight computers and docking stations





Angled Console (C-AS-1725)

Wire Cover Panels provide a nice flush fit to your dash creating the perfect finishing touch and protecting console wiring (C-AS-WP-CV shown)

**Monitor Mounting Platforms** include fully adjustable mounting brackets making monitors easily viewable for driver or passenger (C-AS-MMP shown) (see page 10)

Conveniently Angled toward driver making vital equipment easier to see and reach (C-AS-1725 shown)

Storage Box/Arm Rest can be configured as a mini console for mounting less critical and overflow control heads. Handy storage space for ticket books, handheld radios and other equipment. Optional lock mechanism available (C-CB-1 shown)

12V Power Outlets provide additional 12V power outlets attached to the storage box

### **Tunnel Plate Extension Plates**

provide a strong and stable platform for mounting accessories including cup holder and armrest (C-TM-CV shown)

### Vehicle Specific Heavy-Duty

steel hump mount brackets provide stability, a clean "trouble-free fit" and easy installation because they bolt to existing seat-mounting holes and require no drilling

### DESCRIPTION

PART # C-AS-840-8 C-AS-840-11 C-AS-940-8 C-AS-1025

8" Enclosed 8" Deep 40° Angled Series Console 8" Enclosed 11" Deep 40° Angled Series Console 9" Enclosed 8" Deep 40° Angled Series Console 10" Enclosed 25° Angled Series Console

PART # C-AS-1060 C-AS-1325 C-AS-1525 C-AS-1725

### DESCRIPTION

10" Enclosed 60° Angled Series Console 13" Enclosed 25° Angled Series Console 15" Enclosed 25° Angled Series Console 17" Enclosed 25° Angled Series Console



# **ENCLOSED CONSOLES**

# The original Consolidator — a proven benchmark

- Enclosed Series Consoles are the original Consolidator Consoles
- Over 100,000 units sold since 1993
- High-strength extruded aluminum frame
- Easy height adjustment and installation
- Simple, modular mounting kits





Enclosed Console (C-3011)

**Maplights** with high-output halogen bulb and sliding red lens shown with side mount option (C-ML-MCB shown)

### **Laptop Computer Mounts**

TM Series computer mounting bracket for laptops and docking stations. Swivels 85° (C-3090-2 shown)

**12V Power** Outlets and Switch Panels (C-LP-2 shown)

Wide-Diameter Internal and External Cup Holders (C-CHNY shown)

Unique "Slide Track" design with extruded side rails makes adding and positioning options and accessories simple and allows them to remain adjustable

**New!** One Piece Extruded Side Panel design creates a stronger, more solid and attractive console housing.

**Tunnel Plate Base** can be used alone to mount equipment or with a console to extend equipment mounting area and mount a mobile computer (C-TM-12 shown)

### Vehicle Specific Heavy-Duty

Steel Hump Mount Brackets provide stability, a clean "trouble-free fit" and easy installation because they bolt to existing seat-mounting holes and require no drilling (C-B7 shown)

### DESCRIPTION

DADT #

$1 \wedge 1 \wedge 1 \pi$	
C-800	8" Console with Mounting Brackets
C-1000	10" Console with Mounting Brackets
C-1000-IMP	10" Console with Mounting Brackets for Chevrolet Impala
C-1200	12" Console with Mounting Brackets
C-1200-IMP	12" Console with Mounting Brackets for Chevrolet Impala
C-1400	14" Console with Mounting Brackets
C-1400-IMP	14" Console with Mounting Brackets for Chevrolet Impala

## DESCRIPTION

PART #

C-1800

C-2410

C-3010

C-AP-1395

C-1800-IMP

18" Console Complete with Mounting Brackets
18" Console with Mounting Brackets for Chevrolet Impala
24" Console 10" High with Mounting Brackets
30" Console 10" High with Mounting Brackets
13" high x 9.5" deep Internal Mount Accessory Pocket (for C-2410 and C-3010)


FOR MORE VEHICLE APPLICATIONS & MOUNTING ACCESSORIES CONTACT 1-800-524-9900 OR VISIT WWW.HAVIS.COM

# **TELESCOPING COMPUTER BASES**

# The fastest and easiest mounting system to install

- Over 30 vehicle-specific bases
- Ideal solution for limited space applications
- Height adjustable
- Dual articulating discs allow for lateral adjustment
- Configurable for many universal laptop, keyboard and docking station mounts
- Installs in most vehicles without drilling or cutting





C-Tubes Series



C-PED Series

- **Computer Mounting Platforms** have fully adjustable mounting brackets making monitors easily viewable for driver or
- Universal Computer Mounting Bracket for laptops and docking stations. Swivels 85° (C-3090 shown)

passenger via tilt/swivel features

- Heavy-Duty Design made of welded tubular steel. Mounts independently of a console. Backed by a lifetime warranty
- Locking Knob to set telescoping height
- Articulating Swivel Arms make it easy to position a computer where you want it. Made from 1/4" steel to provide stability
- No Holes Drilled uses existing seat bolts in most vehicles for easy installation
- Heavy-Duty Computer Mounts (C-PED Series) are ideal for special applications and fleet speciality vehicles

PART #	DESCRIPTION	PART #	DESCRIPTION
C-TCB-1	'95-08 Ford Crown Victoria	C-TCB-21	'98-03 Dodge Durango
C-TCB-2	C-2410 and C-3010 Consoles Universal Side Mount	C-TCB-22	'00-08 Chevrolet Impala (requires holes see C-TCB-30)
C-TCB-3	'95-99 CK Pickup, Chevrolet Suburban, Chevrolet Tahoe and	C-TCB-23	'00-07 Chevrolet Silverado, '00-07 Chevrolet Suburban,
	GMC Yukon		Chevrolet Tahoe, GMC Yukon and '97-01 Dodge Ram
C-TCB-4	'95-03 Chevrolet Pickup and GMC S-15 Jimmy, '95-04 S-10	C-TCB-24	'99-07 Ford Excursion and Ford F250-F550 Pickup
	Chevrolet Blazer	C-TCB-26	'02-08 Ford Explorer and '07-08 Sport Trac
C-TCB-5	'97-08 Ford Expedition	C-TCB-27	'02-07 Dodge Ram Pickup
C-TCB-6	'95-01 Ford Explorer, Ford Mountaineer and '99-07 Ford	C-TCB-28	'97-07 Dodge Dakota
	Ranger	C-TCB-30	'00-05 Chevrolet Impala (no holes drilled in floor)
C-TCB-7	For C Series Console Universal Side Mount	C-TCB-31	'04-07 Ford F-150 Pickup
C-TCB-7-IMP	For C Series Chevrolet Impala Console	C-TCB-32	'04-08 Chevrolet Trailblazer (except Ford Heritage)
C-TCB-8	Universal for Vans and Trucks	C-TCB-33	'04-08 Chevrolet Malibu
C-TCB-9	'89-01 Jeep Cherokee	C-TCB-34	'04-08 Chevrolet Colorado/Canyon
C-TCB-10	'96-06 Ford Taurus	C-TCB-36	'06-08 Chevrolet Impala (no holes drilled in floor)
C-TCB-12	'92-96 Ford Bronco		
C-TCB-14	60° Angle for Tunnel Plate	C-PED SERIE	S
C-TCB-17	'97-03 Ford F-150 Pickup/'04 Ford Heritage	C-PED1612-W2	2" Offset Tubes 16" high closed/26" high open
C-TCB-19	Universal Side Mount	C-PED1612-W4	4" Offset Tubes 16" high closed/26" high open

8

# LAPTOP & KEYBOARD MOUNTING SOLUTIONS

Customizable laptop or keyboard mounting system

- · Mounting platforms for most popular laptop computer manufacturers
- Supports Motorola<sup>®</sup>, L3, Data 911, Amrel, Dell<sup>®</sup>, Itronix, Panasonic<sup>®</sup>, Pentax<sup>™</sup>, TG3, TIP and others
- · Hundreds of possible configurations to meet your needs
- Quick release keyboard mount



Universal Laptop Mount (C-3090 Series)



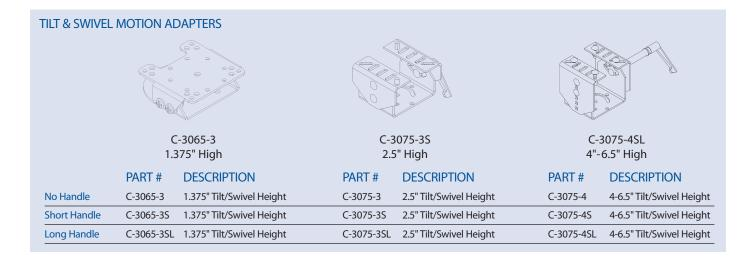
Dell Laptop on Heavy Duty Angled Mount Console

### LAPTOP MOUNTS

- Extruded Aluminum platform is strong/durable, but lightweight (proven durability over 10,000 units deployed)
- Fully Adjustable mounting makes monitor easily viewable for driver or passenger via tilt/swivel feature
- **Configurable** for almost any laptop
- Unique Stainless tabs holds tight tolerance lids
- **Cam Latch** easy to use for mounting and removing computer
- Rubber Pad dampens vibration and holds computer from sliding while in motion

# KEYBOARD MOUNTS & QUICK RELEASE SYSTEM

- **Keyboard-Specific** applications for easy installation
- Easy mount and dismount of keyboard
- **Multi-Positioning** keyboard adaptor allows for comfort and flexibility for each user





# **UNIVERSAL SWIVEL MONITOR MOUNTS**

Adjustability for two and three piece computers

- Designed for modular tablet and work station computers
- · Cam lever-locking arm allows precise swivel and tilt to any desired angle
- Adapt to all Havis hole patterns so they can be mated to any console or mount (i.e. Heavy Duty Angled Mount, Angled Series, Enclosed Series, Tubes Series, etc.)
- Brackets are available for Motorola, L3, Data 911, Amrel, Panasonic, Polaris Trooper II, JLT and others



MW800 Swivel Monitor Mount (S-UMM-MOT-M80)



FOR MORE VEHICLE APPLICATIONS & MOUNTING ACCESSORIES CONTACT 1-800-524-9900 OR VISIT WWW.HAVIS.COM

# **DASH MONITOR MOUNTS**

# Provides excellent visibility, access and safety

- · Designs fit Motorola, L3, Data 911, Amrel, Dell, Panasonic, Polaris Trooper II, JLT and others
- Excellent space-saving solution for two officer patrols and FTOs
- Positions computer and monitor in safe, convenient line of sight
- AM/FM relocation mounting
- New Swing Out option allows additional equipment to be mounted in the console





NEW! SWING OUT DATA 911 DASH MONITOR MOUNT

Fixed, Tilt/Swivel or Swing Out Mounts available (S-DMM-DATA-911-CV-SO Shown)

No Permanent vehicle modification required

Relocation of Radio in console or removal required for Fixed, Tilt, or Tilt/ Swivel Mounts (No relocation required for swing out)

Order CPU and keyboard mount brackets separately (C-3329-UNV Shown)

S-DMM-		+		+		
	Manufacturer & Model Code	Description	Vehicle Code	Description	Type Code	Description
	AMR-MTX-	Amrel Matrix DP860	CHGR-	'06 - 08 Charger	F	Fixed
	CBN-VM2-	Coban Technologies VMDT II	CV-	'96 - 08 Crown Vic*	SO	Swing Out**
	DATA-911-	Data911 D9-02-2009	IMP-	'00 - 05 Impala	Т	Tilt
	DATA-911-84-	Data911 M2C-8.4TR	IMP-1-	'06 - 08 Impala	TS	Tilt/Swivel***
	DLX-TX2-	Datalux TX200	UNV-	Universal Flat Dash		
	DRT-M3	Duratab M2 or M3	* Does not y	vork on 2008 Police Packa	- Ige Crown \	/ic with a CD player
	FSE-CAM-	Fleet Safety Equipment Cam	* Does not work on 2008 Police Package Crown Vic with a CD play     ** Swing out available with Crown Vic application ON			ic application ONLY
	L3-MV2-	L3 Mobile Vu II	]	*** TS is not available f	or Impala n	nodels prior to 2006
	LDC-CF19-	Ledco CF-19 Docking Station	]			
	MOT-M80-	Motorola MW800 or MW810	]			
	PAN-CF2-	Panasonic CF-VDL01 or CF-VDL02	]			
	PLA-LX1-	Planar LX1200-TI	]			
	POL-TPR-	Polaris Trooper II	]			
	ROBO-1205-	RoboVu-1205-PS or 1205-DLT				
	XPT-104-	Xplore Tech iX104	]			
Examples: <b>S-DMM-</b>	DATA-911	+	CV	+	SO	
S-DMM-	MOT-M80	+	IMP-1	+	F	

# **CUSTOMIZED MOUNTING SOLUTIONS**

# Ideal for system integrators

- Designs for all manufacturers and units
- Device-specific for perfect fit
- · In-house design and manufacturing for quick turnaround
- Solid construction for long life
- Unlimited configurations to match any vehicle



Laptop Computer & Docking Station



**Docking Stations** 



**Printer Mounts** 



Laptop Mounts



Glove Box CPU C-3549-800)



Glove Box Printer Mount (C-3610-CV)



Mini Side Tray Trunk Docking Station Mount (C-TTB-DS)

PART #	DESCRIPTION	PART #	DESCRIPTION
C-3371-HP450	Printer Mount Assembly for HP450/460 Printer	C-3333-800	CPU Mount for Motorola MW800 or MW810
C-3610	Pentax Printer Mount Assembly	C-3549-800	Glove Box CPU Mount Assembly MW800 or MW810 for
C-3610-ARM	Pentax Printer Mount with Armrest		'96-08 Ford Crown Victoria
C-3610-CV	Pentax Printer Mount in CV Glove Box	C-3619	CPU Trunk Mount DS for Ford Crown Victoria
C-CB-1-3610-ARM	Combo Box with Hinged Armrest, Printer and 3 LP	S-C021213A-CPU	CPU Trunk Mount for Amrel MT686 PS-Ford Crown
C-PMS	Printer Mount Slide Assembly		Victoria
C-3090	Universal Laptop Mounting Platform	S-C040203A1	MW800/MW810 CPU Housing Side Mount

# **CONSOLE & MOUNTING ACCESSORIES**

The most extensive variety of accessories and options in the industry

- Maximize officer productivity
- · Add accessories according to your departments needs
- Enhance individual mobile work environments



Docking Station, Cup Holder & Maplight



Maplights (C-MAP Series)



Combo Storage Boxes (C-CB Series)



Maplight with 12V Lighter Plug Outlets (C-ML-LP2)



Storage Box Lids with Hinge & Lock for Consoles (C-AP-1395-L)



Arm Rests (C-ARM Series)



Switch Panels and Boxes (C-SP Series)



Maplight with Switches (C-ML-PS2)



Switch Plate 2" (C-PS-4)



Cup Holders (C-CUP2 Series)



Dome Light (KR-DL)



12VDC Lighter Plug Outlets with Switches (C-LP2-PS2)



OTHER ACCESSORIES: • Airbag Switches • Accessory Pockets

Motorcycle Communication Boxes (C-MC-XXXX)

# **TRUNK MOUNTED RADIO TRAYS**

Safely mount radio and computer equipment out of sight

- Reduce clutter in the driver's compartment
- Slide-out functionality for easy access to equipment
- Heavy-duty models use 250 lbs. rated ball bearing slides
- Light to medium duty nylon slide models are available



Trunk Mounted Radio Tray (C-3190)

- Slides Open to provide easy access to electronics for service
- Automatically Locks in place when pushed closed
- **Protects Electronics** from potential damage
- Ships Assembled for easy installation
- **Second Tier** shelf for additional mounting space available



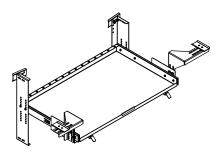
Ford Crown Victoria Full Width Radio Tray (C-3190-F)



Dodge Charger Full Width Radio Tray (C-TTB-CHGR)



Heavy Duty Bearing Slide (C-TTB Series)



Impala Full-Width Radio Tray (C-3311-2)

# **Trunk Trays with Nylon Slides**

PART #	DESCRIPTION
C-3190	Trunk Tray 15" Wide for '95-08 Ford Crown Victoria (driver side)
C-3190-P	Trunk Tray 15" Wide for '95-08 Ford Crown Victoria (pass. side)
C-3190-F	Trunk Tray 43.5" Wide for '95-08 Ford Crown Victoria (full size)
C-3311	Trunk Tray 31" Wide for '00-05 Chevrolet Impala
C-3311-2	Trunk Tray 31" Wide for '06-08 Chevrolet Impala
C-3311-18	Trunk Tray 17.5" Wide for '00-05 Chevrolet Impala
C-3311-18-2	Trunk Tray 17.5" Wide for '06-08 Chevrolet Impala

# Trunk Trays with Heavy Duty Bearing SlidesPART #DESCRIPTION

C-TTB-CHGR	Trunk Tray Bearing Slide 31" Wide for '06-08 Dodge Charger
C-TTB-CV	Trunk Tray Bearing Slide 14" Wide for '01-08 Ford Crown
	Victoria
C-TTB-CV-F	Trunk Tray Bearing Slide 42" Wide for '01-08 Ford Crown
	Victoria (full size)

# **TRUNK MOUNTED STORAGE OPTIONS**

Provide a safe and secure place for important equipment

- Enhance safety and security for important equipment
- Ideal for duty gear and tactical bags
- Modular steel dividers
- Organizes trunk for easier emergency scene deployment






- Heavy-Duty hinged lid
- Adjustable dividers
- Multiple compartments
- 18-Gauge Steel construction
- Available only for Ford Crown Victoria



Mini Slide Tray Trunk Docking Station Mount (C-TTB-DS)



Second Tier Tray and Lock Box (C-3190, C-3530-5L & C-3583)



Affordable Trunk Lighting Solution (KR-CCL)

### DESCRIPTION

Trunk Box Organizer for '96-08 Ford Crown Victoria Mini Slide Tray for Docking Station, CPU or Printer Equipment Guard for C-TTB-CV-F Padlock Bracket Trunk Side Mount '06-08 Dodge Charger (driver side) Trunk Side Mount '06-08 Dodge Charger (passenger side) Trunk Side Mount '97-08 Ford Crown Vic (passenger side)

Trunk Box Organizer (C-TBO-CV) Driver or Passenger Side Mounts



Trunk Side Mount (C-TSM-CHGR-P)

PART #	DESCRIPTION
C-3311-EG	Equipment Guard for C-3311, C-3311-2 and
	C-TTB-CHGR radio trays
C-3530-5	Trunk Tray Second Tier Shelf Assembly 5" High
C-3530-5L	Trunk Tray Second Tier Shelf 24" Wide Assembly 5" High
C-3583	Storage Box Assembly with Key Lock
C-STB-CHGR	Spare Tire Bracket for '06-08 Dodge Charger (full size tire)
KR-CCL- <u>x</u>	"Cold Cathode" (Flourescent) Compartment Light
	(see page 22 for more information)



Equipment Guard (C-TTB-EG)

> PART # C-TBO-CV C-TTB-DS C-TTB-EG C-TTB-LOCK C-TSM-CHGR-D C-TSM-CHGR-P C-TSM-CV-P

# **KWIK-KIT PRISONER TRANSPORTS**

Maximum security for officer and inmate safety

- Solid all-aluminum Kwik-Kit will not rust
- Available in one, two, three and four compartment floor plans
- Every compartment features an emergency exit hatch for fast unloading
- Keep officers and up to 12 prisoners safe
- Transferable for re-use in new vehicles providing a large savings for years of durable service





Three Compartment Kwit-Kit



"Slam-Latch"



Dome Light



Lexan Cover & Emergency Hatch

Prisoner Transport Insert (KK-120-06 shown without ceiling)

All Aluminum construction will not rust

**Heavy Gauge Aluminum** (.125) walls and benches withstand prisoner abuse

New All White Powder Coat Finish

improves appearance and visibility in compartment — easier to clean and spot contraband (\*All white kits not currently available for Sprinter Vans)

### **Standard Kwik-Kit Features Include:**

- A Unique "slam-latch" design automatically locks doors
- B Dome Lights are included to allow officers to see into compartment in preparation for unloading prisoners
- C Lexan/Spit Stopper between driver and prisoner protects officer from prisoner fluids

**Floor and Ceiling** are part of the Kwik-Kit prisoner transport design which eliminates possible drug stashing locations

- Emergency Exit Hatches allow for fast unloading in case of accident or fire. Reduces department liability
- E Standard Grab Straps allow rearcuffed prisoner to hold on during braking

**Lighter Weight Aluminum** instead of steel allows for increased payload and gas mileage savings

**Compartment Options** and aluminum construction increase pay load, allowing maximum seating capacity—eliminates multiple trips and number of vans needed

F Standard Rear Step with non-skid surface included on all models and allows safe entrance/exit



Grab Straps & Anti-Slide Bench



Side & Rear Step

# **KWIK-KIT OPTIONS & ACCESSORIES**

# Security, safety and comfort enhancements

- · Remote video for enhanced prisoner monitoring
- Climate control for passenger comfort
- Entry and exit assistance for prisoner safety
- · Lighting solutions for security and safety
- · Multiple floor plan configurations to meet your needs







Roof Mounted Power Vent (KK-PVENT)



Compartment



Rear Flip-Down Step (KK-ST-FLIP)



Video System Monitor



Intercom System (PT-INTERCOM)

**Digital Video Recorder** 



Under Bench Storage Area (KK-STORAGE)



Meal Pass Through (KK-MPT)



Roof Mounted Light (KK-RLL) & Rear Exterior Camera

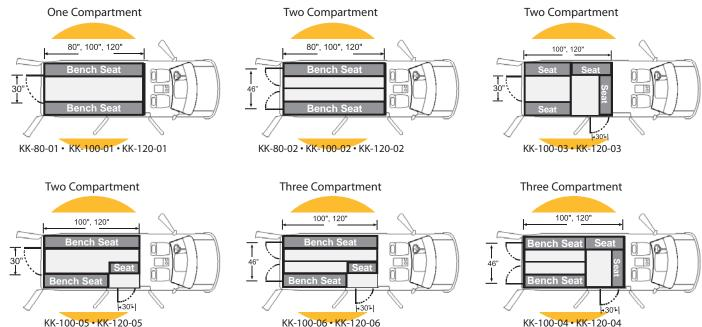


Vehicle-Specific Van Console (C-VS-1800-ECO)

• A/C Vent Adaptor Kit is available for vehicles with factory (OEM) air conditioning

• High Capacity A/C Units are available for vehicles without factory rear air-conditioning (order KK-X-HVAC Series separately)

# AVAILABLE FOR FULL SIZE AND EXTENDED FORD, CHEVROLET & SPRINTER VANS (SPRINTER KITS 119" LONG)



Four compartment kit also available for 135" Chevrolet Express Van with optional driver swing-out side entry doors

FOR MORE VEHICLE APPLICATIONS & MOUNTING ACCESSORIES CONTACT 1-800-524-9900 OR VISIT WWW.HAVIS.COM

# **VAN PARTITIONS**

# Custom built, high security transport partitions

- · Quickly convert your full-size passenger van into a prisoner transport
- Fits the van contour from floor to ceiling
- Designed for Ford and Chevrolet Vans
- 12-gauge formed and welded steel

**Front Partition** 

• Front partition with emergency exit

• Two heavy-duty slide bolts in driver

• The bottom half of the partition is 12

steel with diamond shape openings

• The top half of the partition is 12 gauge

• 1/4" lexan covers the top perforated half

compartment allow for quick removal of

hatch in top center section of the

partition.

hatch

gauge steel.

of the partition

• Front, middle, and rear partitions available



# Middle Partition

- Middle partition fits behind the first row passenger bench
- The partition wraps around the bench seat to allow for passengers access to the rearward bench seats
- The bottom half of the partition is 12 gauge steel
- The top half of the partition diamond shape openings
- There is not an emergency exit hatch in the middle partition



Partitions Installed in Van



# **Rear Partition**

- Rear partition fits behind last bench seat in a 12 or 15 passenger van.
- Emergency exit hatch is located in the top center section of the partition with removable pins or slide-bolts accessible from the rear cargo area
- The bottom half of the partition is 12 gauge steel
- The top half is 12 gauge perforated 12 gauge steel

PART # P-FRONT-1	DESCRIPTION Partition fits Chevrolet or Ford with factory side dual door	PART # P-MID-1	DESCRIPTION Partition, Middle Chevrolet or Ford Van	PART # P-REAR-1	DESCRIPTION Partition fits behind rear bench seat of Chevrolet 12-15 Passenger Van
P-FRONT-2	Partition fits Chevrolet or Ford with factory sliding door			P-REAR-2	Partition fits behind rear bench seat of Ford E-Series 12-15 Passenger Van

Partition is supplied with mounting kit and filler plates. Specify vehicle make, model & year.



HAVIS FOR MORE VEHICLE APPLICATIONS & MOUNTING ACCESSORIES CONTACT 1-800-524-9900 OR VISIT WWW.HAVIS.COM

# WINDOW GUARDS

# Easily enhance prisoner transport security

- Engineered for precise fit and easy installation
- Laser cut for each year, make, and model vehicle
- · Designed for perfect contour fit
- · No cutting, welding or painting required



Interior Window Guards



Interior Window Guards

# INTERIOR WINDOW GUARDS

- Effective, Strong and Discreet way to protect windows
- Automated Fabrication Process ensures precise contour fit for easy, clean-looking installation
- **CNC Punched** from one-piece heavy-duty steel for optimum strength and less sharp than expanded (some models available in aluminum)
- Diamond-Shaped Perforations allow for increased driver visibility
- Black Polyester Powder Coat on all parts for a long-lasting finish



Interior Window Guards



Window Bars - Ford Crown Victoria only (WBI-F7)

PART #	DESCRIPTION	PART #	DESCRIPTION
WGI-C1 thru C4	Interior Window Guards '97-08 Chevrolet Savanna	WGI-C20	Interior Window Guards '07-08 GMC Yukon and
WGI-C5	Interior Window Guards '97-05 Chevrolet Safari/Astrovan		Chevrolet Tahoe
	(swing-out rear door)	WGI-D14	Interior Window Guards '98-03 Dodge Durango
WGI-C6	Interior Window Guards '97-05 Chevrolet Safari/Astrovan	WGI-D21	Interior Window Guards '04-08 Dodge Durango
	(rear dutch door with hatch)	WGI-D22	Interior Window Guards '05-08 Dodge Magnum
WGI-C10 thru 11	Interior Window Guards '97-08 Chevrolet G Cargo Van	WGI-D23	Interior Window Guards '06-08 Dodge Charger
WGI-C12	Interior Window Guards '00-05 Chevrolet Impala	WGI-F1 thru F4	Interior Window Guards '94-08 Ford E-Series Van
WGI-C13	Interior Window Guards '00-08 Chevrolet Suburban and	WGI-F7	Interior Window Guards '98-08 Ford Crown Victoria
	GMC Yukon XL	WGI-F8	Interior Window Guards '95-06 Ford Taurus Sedan
WGI-C14	Interior Window Guards '00-06 GMC Yukon and	WGI-F12	Interior Window Guards '00-06 Ford Excursion
	Chevrolet Tahoe	WGI-F13	Interior Window Guards '02-08 Ford Explorer
WGI-C15	Interior Window Guards '97-03 Chevrolet S10 Blazer	WGI-F14	Interior Window Guards '97-08 Ford Expedition
WGI-C16	Interior Window Guards '02-08 Chevrolet Trailblazer	WGI-F15	Interior Window Guards '06-07 Ford F-250, 350, 450,
WGI-C19	Interior Window Guards '06-08 Chevrolet Impala		and 550 Pickups

# **K9 TRANSPORT SYSTEMS**

# Safety and comfort for you and your canine partner

- Unique white powder coat finish
- Easy to install
- Radius corners, molded edges and proper sized ventilation holes
- · Fabricated from heavy-duty aluminum for long-lasting durability
- · Designed to maximize officer room and visibility





Dodge Charger K9 Transport (KK-K9-D23-K)

# **K9 TRANSPORT SYSTEMS FOR SEDANS**

- **Includes Single Compartment** Kit with one sliding front door and aluminum fold-down interior window guards and door panels
- **Custom Black Molded Trim** eliminates sharp edges Available on Crown Victoria only
- Entire Rear Passenger Seat area utilized
- **Rear Guard** folds down to allow easy access and cleaning of rear window deck
- Sedan Kit Dimensions

Impala: 26" deep x 58" wide x 34" high Magnum & Charger: 24.5" deep x 59" wide x 32.5" high Crown Victoria: 27" deep x 59" wide x 35" high



Ford Crown Victoria K9 Transport (KK-K9-F7-K)

PART #	DESCRIPTION
КК-К9-С13-К	K9 Kit '00-08 Chevrolet Suburban and GMC Yukon XL (48" deep)
KK-K9-C13-K-32	K9 Kit '00-08 Chevrolet Suburban and GMC Yukon XL (32" deep)
KK-K9-C13-K-PT	K9 Kit '00-08 Chevrolet Suburban and GMC Yukon XL (PT version)
KK-K9-C14-K	K9 Kit '00-06 Chevrolet Tahoe and GMC Yukon (48" deep)
KK-K9-C14-K-32	K9 Kit '00-06 Chevrolet Tahoe and GMC Yukon 4-Door (32" deep)
KK-K9-C14-K-PT	K9 Kit '00-06 Chevrolet Tahoe and GMC Yukon (PT version)
KK-K9-C15-K	K-9 Kit '98-03 Chevrolet S10 Blazer (42" deep)
KK-K9-C16-K	K9 Kit '02-08 Chevrolet Trailblazer (5 Passenger/Short Only-42" deep)
KK-K9-C19-K	K-9 Kit '06-08 Chevrolet Impala (26" deep)
КК-К9-С20-К	K9 Kit '07-08 Chevrolet Tahoe and GMC Yukon (48" deep)
KK-K9-C20-K-32	K9 Kit '07-08 Chevrolet Tahoe and GMC Yukon 4-Door (32" deep)
KK-K9-C20-K-PT	K9 Kit '07-08 Chevrolet Tahoe and GMC Yukon (PT version)



Dodge Magnum K9 Transport (KK-K9-D22-K)

PART #	DESCRIPTION
KK-K9-D14-K	K9 Kit '99-03 Dodge Durango (42" deep)
KK-K9-D21-K	K9 Kit '04-08 Dodge Durango (42" deep)
KK-K9-D22-K	K9 Kit '05-08 Dodge Magnum (24.5" deep)
KK-K9-D23-K	K9 Kit '06-08 Dodge Charger (24.5" deep)
KK-K9-F7-K	K9 Kit '98-08 Ford Crown Victoria (27" deep)
KK-K9-F7-K-FS	K9 Kit '98-08 Ford Crown Vic w/ Fire Suppression Option
KK-K9-F12-K	K9 Kit '00-06 Ford Excursion (48" deep)
KK-K9-F12-K-32	K9 Kit '00-06 Ford Excursion (32" deep)
KK-K9-F13-K	K9 Kit '02-08 Ford Explorer (42" deep)
KK-K9-F14-K	K9 Kit '03-08 Ford Expedition (48" deep)
KK-K9-F14-K-32	K9 Kit '03-08 Ford Expedition (32" deep)
KK-K9-F14-K-PT	K9 Kit '03-08 Ford Expedition (PT version)
*Hinged window gua	rds, front sliding door, durable rubber mat & interior dome light standard

# **K9 TRANSPORT SYSTEMS**

# Safety and comfort for you and your canine partner

**Optional Safety Equipment:** 

- Automated, proactive K9 safety system
- Control vehicle temperature
- Air circulation and ventilation technology to keep K9s safe
- Remote pager



Chevrolet Tahoe K9 Kit (KK-K9-C14-K)



Chevrolet Tahoe K9 & Prisoner Transport (KK-K9-C14-K-PT)

# **K9 TRANSPORT SYSTEMS FOR SUVS**

- **SUV Kits Housing** with one front sliding door, two side door tunnels, aluminum fold-down interior window guards and door panels
- SUV Kit Dimensions

Small SUV Kit (42" Model): 42" deep x 38" wide x 33" high For Blazer, Trailblazer, Durango, and Explorer models

Large SUV Kit (48" Model): 48" deep x 47" wide x 34" high For Suburban, Tahoe, Yukon, Yukon XL, Expedition, and Excursion models (slide-in center divider available on large SUV kits to create a two-compartment unit for holding two K9's)

Large SUV Kit (32" Model): 32" deep x 47" wide x 34" high For Tahoe, Yukon, Suburban, Excursion, & Expedition models

• **K9/PT Kits** For Tahoe, Yukon, Suburban, & Expedition models Space for one prisoner on passenger side and one K9 on the driver side

# **K9 SAFETY OPTIONS & ACCESSORIES**

Added protection for your canine partner



AceK9<sup>®</sup> Remote Door Popper and Heat Sensor Unit alerts the officer when car temperature is too high. Will drop windows and turn optional exhaust fan on. Comes standard with key fob door popper to allow K9 to come to officer aid in seconds. (KK-K9-HP-5010-H) Pager alert and other option available.



Heavy-Duty Exhaust Fan quickly circulates air inside the car (KK-K9-FKT-I mounted on KK-K9-FAN-F7-1-OBR)



**Circulation Fan** draws AC/ heat into rear compartment (KK-K9-FAN)



Metal Water Bowl \*Not recommended for sedan models (KK-K9-WATER)

# **VEHICLE INTERIOR LIGHTING**

Interior dome lights, maplights and "Cold Cathode" compartment lights

- High light output
- Long life cycle
- Perfect for mobile work stations



Halogen Dome Light (KR-DL)




# DOME LIGHT

- Includes Two Sets of Interchangeable Lenses (red and clear), allows for three lens combinations
- Slim Profile for easy mounting
- Dual Push Button On/Off Switches allow for independent control of both lamps
- Two Individually Switched 7W Xelogen Lamps outperform standard LED fixtures with higher light output, comparable life cycle, lower cost and a replaceable lamp
- **7W Xelogen Lamps** provide as much usable light as 12-watt standard halogen lamps, but with less heat and lower amp draw

### MAPLIGHTS

- Provide Wider Beam and more light than LED models
- Top-Mounted or Side-Mounted models available
- Permanent Red Lens is easy-to-slide for red or white light
- Permanent Clear Lens prevents accidentally touching the lamp
- Available in 12" or 18" lengths





Affordable Trunk Lighting Solution

# "COLD CATHODE" (FLUORESCENT) COMPARTMENT LIGHTS

- Application ideal for storage areas
- 4X Brighter than comparable halogen models
- Half the Cost of LED models
- **18,000+** Hour bulb life

**KR-CCL** Series

PART #	DESCRIPTION	PART #	DESCRIPTION
KR-DL	Interior Dome Light	KR-CCL-1	"Cold Cathode" Compartment Light with 12" Lead and Switch
C-MAP-S	12" Halogen Map Light, Side Mount Gooseneck	KR-CCL-2	"Cold Cathode" Compartment Light with Dual Wire Leads and
C-MAP-SL	18" Halogen Map Light, Side Mount Gooseneck		Connectors
C-MAP-T	12" Halogen Map Light, Top Mount Gooseneck	KR-CCL-3	"Cold Cathode" Compartment Light with no Switch
C-MAP-TL	18" Halogen Map Light, Top Mount Gooseneck		

# **ROOF MOUNTED SPOTLIGHT**

# Illuminate areas that pillar-mounted spotlights cannot reach

- Continuous 360° rotation, 110° tilt
- Easy-to-use ergonomic handle design
- Dual bulb spotlight pinpoints targets easily and quickly
- Locking clutch keeps light in place during pursuit
- Bright white light
- Watertight seal
- Easy right-hand operation



in open position (CD-QS-1)



**Aerodynamic Lexan<sup>®</sup>** Faring reduces glare and protects the unit from damage

**Powder Coated,** high-strength die-cast aluminum frame

Patented Nylon Ball-and-Socket System for maintenance-free operation and waterproof installation

**Innovative Power Slip Rings** allow continuous rotation of light

**Ergonomically Designed Control** Handle folds safely up to headliner

Trigger-Style Locking Clutch Assembly secures light in any position







Ergonomically Designed Control Handle



All Weather Cover

# HANDHELD SPOTLIGHTS

# Powerful handheld light where you need it

- · A full line of powerful portable and handheld spotlights
- Designed for scene lighting requirements
- Constructed of rugged weatherproof materials
- Reliable high-intensity light output and performance
- Increase safety with up to 1,250,000 candlepower
- Battery and corded models available





Same High Intensity Discharge Bulb Technology as used on luxury cars

Handheld for quick intuitive spotting vs. remote controlled lights

Waterproof with a durable thermoplastic rubber housing

Optimized Beam Pattern for fast and accurate positioning

8' Power Cord with 12V outlet plug

35W Xenon HID or 100W Halogen available

Battery Pack run-time 1 hour 40 minutes (35W), 35 minutes (100W)



Handheld with Infrared Lens (CD-MAGNUM with CD-IR-8)



Spotlight (CD-56/5B) (includes battery pack)



Illuminating a Utility Pole (CD-RH-HID35W)



**Battery Pack Sold Separately** (CD-BP-12)

### PART # CD-12B CD-12-MAG CD-46/5B

# DESCRIPTION

Spot/flood, CD-12B, Handheld, 750K CP Spotlight, CD-12MAG, Handheld, 1,250K CP Spot/flood, CD-46/5B, 12V, Handheld CD-56/5B Spot/flood, CD-56B, 12V, Handheld, 6.5ah Battery CD-BP-12 **Battery Pack** CD-CL-12-M Spotlight, Handheld, CL-12, with Momentary SW CD-GEN-46B Spot/flood, 46B, 12V, Handheld CD-GEN-56B Spot/flood, 56B, 12V, Handheld

### PART # DESCRIPTION

### CD-MAGNUM Spotlight head, CD-12 Handheld CD-PULS500 Spot/flood, Handheld, 12V, with 9' Power Cord CD-PULS750 Spot/flood, Handheld, 12V, with 9' Power Cord CD-RH-HAL100W Spotlight, Handheld, HAL100W12V, rbr hsng, 8' Cord CD-RH-HID35W Spotlight, Handheld, XEN35W12V, rbr hsng, 8' Cord

**OPTIONS:** 

CD-IR-7 Infrared Lens, 7" CD-IR-8 Infrared Lens, 8.5"



# **PORTABLE SCENE LIGHTING**

# Scene lighting from any vehicle in your fleet

- New HID Technology provides more light per watt than traditional Quartz Halogen fixtures
- No generator needed
- Telescoping tripod available
- Runs off any standard 12V outlet







Magnafire Illuminates Accident Scene (KR-731)

- Short Tripod fits in the trunk to provide a quick solution to unpredictable nighttime situations (-SL models)
- Large Grab Handle makes pole easy to carry
- Extruded, 1/3 Round Legs neatly fold closed for a professional appearance
- All Magnafire 3000<sup>®</sup> and 5000<sup>®</sup> flood light housings, switch boxes, swivel knuckles and lens frames are made from die cast aluminum. This ensures repeat quality, product uniformity, and precise fit
- One-Piece Lens Assembly and Front Relamping Ability make bulb changes easier than ever. Unlike extruded fixtures, it has a field replaceable modular reflector. This means you can repair it without having to buy a whole new light

# PERFECT FOR:

- Patrol Vehicles
- Emergency and Disaster Response
- SWAT and Tactical Response
- DUI Enforcement and Check Points
- Search and Rescue
- Utility and Public Works
- Military Operations
- Fire Departments

PART #DESCRIPTIONKR-SB-832-SL800 Series Tripod with Magnafire 3000® Lighthead, 150W HID\*KR-731700 Series Tripod with Magnafire 3000® Lighthead, 70W HID\*

PART #DESCRIPTIONKR-EC-5012V Extension Cord, 50' reelKR-GG-3000Grille Guard for Magnafire 3000 Lighthead\*

\*Also Available in Magnafire 5000<sup>®</sup> Lighthead Compact Design (see page 26 for more information)



# **MAGNAFIRE SERIES SCENE LIGHTING**

# Versatile high intensity lighting

- Two sizes available for any mounting space
- Available in Halogen or HID
- Mounts on any of Havis poles/mounts
- Bright, smooth floodlight beam pattern that lets you put light where you need it



The Magnafire floodlight incorporates all of the features necessary for today's public safety professionals: High-intensity light output, compact design, and durability. Its mirror-polished reflector has increased vertical surface area and rounded parabolic corners for optimum efficiency.

The new Magnafire 5000<sup>™</sup> is specifically designed to save space. This compact light allows many different mounting applications. The Magnafire series is known for being superior in design, brightness, efficiency, and durability. No generator is needed for the 12V version! The new Magnafire 5000<sup>™</sup> produces more light with less power, reduces maintenance time, saves money, and best of all saves space!



Magnafire 3000 Series Light Fixture



13.5″ wide x 5.31″ high x 4.90″ deep



Magnafire 5000 Series Light Fixture



9.18″ wide x 5.31″ high x 4.90″ deep



# MAGNAFIRE 3000 SERIES

WAGNAFIRE SOUD SERIES							
Part Number	Watts	Volts	Amps	Bulb Type	Bulb Lumen Rating*	Bulb Life	
KR-31	70	12	6	Metal Halide HID	6,000	10,000 hrs	
KR-31-24	70	24	3	Metal Halide HID	6,000	10,000 hrs	
KR-32	150	12	13	Metal Halide HID	11,250	10,000 hrs	
KR-32-24	150	24	7	Metal Halide HID	11,250	10,000 hrs	
KR-33	350	120	3	Quartz Halogen	13,250	400 hrs	
KR-36	750	120	6.25	Quartz Halogen	25,200	400 hrs	
KR-37	750	220	3.5	Quartz Halogen	19,200	1500 hrs	
KR-39	900	240	4.2	Quartz Halogen	32,000	2,000 hrs	

# MAGNAFIRE 5000 SERIES



Part Nur	mber	Watts	Volts	Amps	Bulb Type	Bulb Lumen Rating*	Bulb Life
KR-51		70	12	6	Metal Halide HID	6,000	10,000 hrs
KR-51-2	.4	70	24	3	Metal Halide HID	6,000	10,000 hrs
_	-		_	_			
KR-53		350	120	3	Quartz Halogen	13,250	400 hrs
KR-55		500	120	4.5	Quartz Halogen	10,500	2,000 hrs
KR-56		750	120	6.25	Quartz Halogen	25,200	400 hrs
KR-57		750	220	3.5	Quartz Halogen	19,200	1500 hrs

# **VEHICLE-MOUNTED EMERGENCY SCENE LIGHTING**

# Versatile high intensity lighting

- Configurable to meet your vehicle needs
- · Custom line of telescoping pole mounts
- Tripods available
- Thru-body mounts, remote mounts, offset side mounts and recessed body mounts



Remote Head Telescoping Pole Mounts



- Unlimited lighting solutions are available for all types of vehicles
- For years we have been a vendor of choice for fire departments across the country and now our proven lighting solutions are used extensively by law enforcement as well
- For homeland security, disaster management, and crime scenes, our high intensity lighting can be configured for any vehicle – whether new or retrofit

# ADDITIONAL MOUNTING APPLICATIONS:

- Offset Side Mounts
- Aerial & Platform Mounts
- Recessed Body Mounts
- Remote-Head Mounts
- Thru-Body Pole Mounts
- Portable/Demountable Mounts




Bottom & Top Raise Telescoping Pole Mounts



Light Heads for Tower Mounting Applications



Tripod Truck Mount

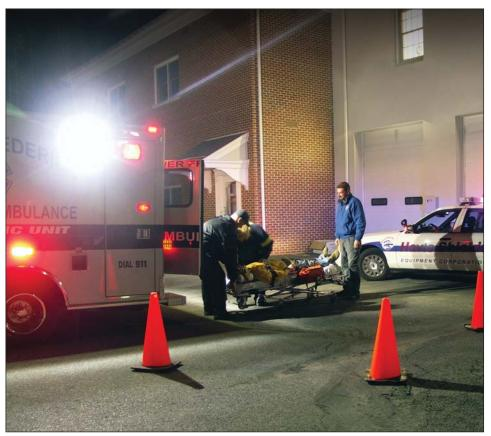


**Remote Head Mounts** 

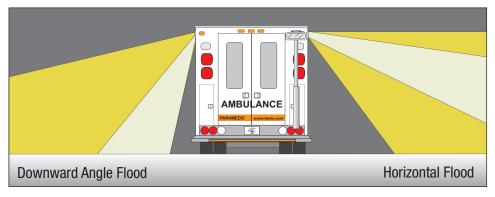
# **KWIK-STRIKE 4000 PERIMETER FLOOD LIGHTING**

Twice the light output with half the current draw

- Recess mount in the wall of a truck body
- Die cast aluminum housing
- Flush mount fixture
- 12V HID or 120V Halogen



Kwik-Strike 4000 Perimeter Flood Lighting



Features a choice of two beam patterns



- 12v HID or 120v Halogen available
- **35 watt**, 12v HID Model features instant "on" and hot restrike
- Flush Mount Fixture (1.875" deep) recesses cleanly in standard 2" truck wall
- Easy Front Access to ballast and bulb
- **Available** in chrome (standard) or white finish



Kwik-Strike 4000 Chrome Finish (*Standard*)



Kwik-Strike 4000 White Finish (Optional)

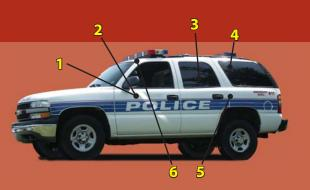


Kwik-Strike 4000 Surface Mount Casting (*Optional*) (*KR-4000-SMC*)

# **COMPLETE VEHICLE SOLUTIONS**

For Sedans, SUV's, Trucks, Vans, and more

- Equipment Consoles & Computer Mounts are made with the driver in mind and are the first step in creating your mobile office
- Prisoner Transports provide maximum security for officer and inmate safety
- K9 Transports ensure safety and comfort for you and your canine partner
- Portable Scene Lighting is constructed of weatherproof materials to provide you reliable high-intensity light output and performance





# **1 EQUIPMENT CONSOLES**

Maximize comfort and room in your mobile office with these highstrength aluminum consoles. Versatile design allows for hundreds of configurations to meet your departments' needs. *See pages 4 thru 7* 



# **2 COMPUTER MOUNTS**

We offer mounting solutions for various types of computers from laptops to three-piece computers. Versatile design allows for hundreds of configurations to meet your specific needs. *See pages 8 thru 11* 



# **BRISONER TRANSPORTS**

Havis has combined its years of experience in building prisoner transports with new CNC fabricating capabilities to offer affordable prisoner transport solutions that are easy to install for your department.

See pages 16 thru 17

# **4 K9 T**RANSPORTS

Safety and Comfort for you and your canine partner. Large selection of K9 kits available for sedans and SUV's. Many standard and optional safety features provide added protection for your arson dog. *See pages 20 thru 21* 



# **5 12 VOLT PORTABLE SCENE LIGHTS**

Quickly take the light where you need it with a Telescoping or non-telescoping tripod flood light. These can be stored in a small compartment or mounted on the side of the vehicle.

See pages 25 thru 26



# **6** PORTABLE & ROOF MOUNTED SPOTLIGHTS

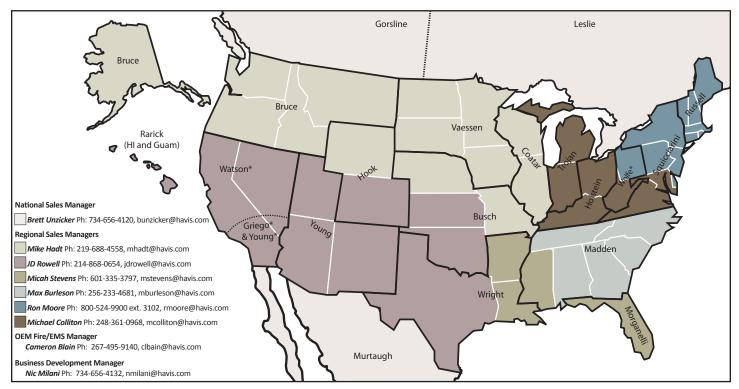
Portable and rechargeable spot or flood lights are perfect for a quick response. Light and easy to carry. (CD Series) *See page 24* 

Roof Mounted Spotlights ergonomically designed handle controls very powerful spotlight from inside the vehicle. (CD-QS Series) *See page 23* 



# Havis Sales Representatives

### **Over 75 Factory Trained Independent Representatives to Serve You**



# Havis Independent Sales Representatives

**Over 75 Factory Trained Independent Representatives to Serve You** 

### Northern California\* and Northern Nevada\*

ANDY WATSON, WATTCO 2230 Cordelia Rd, Fairfield, CA 94534 PHONE: (707) 435-9233, wattco@mindspring.com \*CA zip codes 93600-96200 and NV zip codes 89200-89885

### Southern California\* and Southern Nevada\*

TONY GRIEGO, ASG Marketing 417 Associated Road #281, Brea, CA 92821 CELL: (714) 715-1957, griegotony@yahoo.com \*Non Fire/EMS Markets - CA zip codes 90000–93599 \*Non Fire/EMS Markets - NV zip codes 89000-89199

### Washington, Oregon, Idaho, Montana, Alaska

KENT D. BRUCE, Kent D. Bruce Co., LLC PO Box 225, Black Diamond, WA 98010 PHONE: (360) 886-9410, kent@kdbco.com

### Hawaii

PHIL RARICK, Pacific Sales Representatives, Inc. PO Box 240256, Honolulu, HI 96824-0256 PHONE: (808) 373-4666 or 1-800-555-4051 (toll free) psrinc@hawaii.rr.com

### Colorado and Wyoming

TERRY HOOK, TJ Hook Enterprises 5720 West Asbury Place, Lakewood, CO 80227 PHONE: (303) 601-5942, tjhook1@juno.com

### Arizona, New Mexico, Utah, Southern California\*, Southern Nevada\*

CHARLOTTE YOUNG, Charlotte Young & Associates PO Box 911, Glendora, CA 91740 PHONE: (626) 914-5115, cr.young2@verizon.net \*Fire Market Only - CA zip codes 90000–93599, \*Fire Market Only - NV zip codes 89000-89199

### North Dakota, South Dakota, Minnesota, Iowa

JIM VAESSEN, Jim Vaessen Limited 2201 Red Road, Isle, MN 56342 PHONE: (320) 676-4949, jvaessen@frontiernet.net

### Nebraska, Kansas, Oklahoma, Missouri

JEFFREY & JAROD BUSCH, Busch and Associates, LLC. 12705 South Rene Street, Olathe, KS 66062 PHONE: (913) 390-1777, jeff@buschandassociates.com

### Texas, Arkansas, Louisiana\*

JOHN WRIGHT, Marketing Services & Associates 1133 West Main Street, Arlington, TX 76013 PHONE: (817) 459-2001, john@johnwrightassoc.com \*Including Memphis, TN

### Michigan and Indiana

CRAIG TROJAN, C.S. Trojan & Associates, Inc. 1175 Rickett Road, Suite 3, Brighton, MI 48116 PHONE: (810) 227-7775, ctrojan@earthlink.net

### Wisconsin and Illinois

DENNIS COATAR, Coatar & Associates, Inc. 19027 Jodi Road- Suite F, Mokena, IL 60448 PHONE: (708) 478-5220, dcoatar@ix.netcom.com

### Maine, New Hampshire, Vermont, Massachusetts, Rhode

Island, Connecticut KEVIN RUSSELL, Kevin Russell & Associates LLC P.O. Box 625, Old Lyme, CT 06371 PHONE: (860) 388-3933, kfrussell@sbcglobal.net

### New York and New Jersey

ROBERT SQUICCIARINI, Mobile Fleet 160 Howells Rd, Bay Shore, NY 11706 PHONE: (866) 674-1110 or (631) 206-2920 robsq@mobilefleet.com

### Pennsylvania\*\* (Eastern), Delaware, Maryland, Virginia, and Washington, DC

KEVIN WALKER, Mobile Fleet 139 Greenfield Drive, Reedsville, PA 17084 PHONE: (866) 674-1110 or (631) 206-2920 kevin@mobilefleet.com \*\*Except PA zip codes 15000-16900 (see Kurte Wolfe) and 18800-19499 (contact Havis at 1-800-524-9900)

### Pennsylvania (Western)\* and West Virginia

KURT WOLFE, Wolfe Marketing 1930 Worcester Dr., Pittsburgh, PA 15243 PHONE: (412) 429-8442, wolfes@mail.com \*PA zip codes 15000-16900 only

### **Ohio and Kentucky**

MIKE HOLSTEIN, Holstein & Associates 9031 Heritage Drive, Plain City, OH 43064 PHONE: (614) 873-2121, mike@holsteinandassociates.com

### Alabama, Georgia, South Carolina, North Carolina,

Tennessee, Mississippi TOM MADDEN, Tom Madden & Associates 3545 Cruse Road NW – Suite 301 Lawrenceville, GA 30044 PHONE: (770) 638-3141, tmadden@tjmadden.com

### Florida

AL MORGANELLI, Morganelli & Associates 1401 Saratoga Street, Deland, FL 32724 PHONE: (800) 824-8303 (FL only) or (386) 738-3669 strobeal@aol.com

### Western Canada (British Columbia, Alberta, Yukon, North West Territories, Saskatchewan)

HARVEY GORSLINE 2121 Capistrano Crescent, Kelowna, BC. V1V 2A3 Canada PHONE: (250) 491-3286, havis@shaw.ca

### Eastern Canada (Manitoba, Ontario, Quebec, New Brunswick,

Nova Scotia, Prince Edward Island, Newfoundland) MALCOLM LESLIE, Malcolm Leslie & Associates 400 Morobel Drive-Unit 3, Milton, Ontario L9T 4N6 Canada PHONE: (905) 878-8457, mleslie@whelencanada.com

### Mexico

TERRY MURTAUGH, American Products Marketing Mercurio 65, Col. San Bernardo 85460, Guaymas, Sonora C.P. 85460 Mexico PHONE: +52 011-52-622-222-0900 terrymurtaugh@prodigy.net.mx

# Havis Factory Sales Team

### Chairman/CEO

Joe Bernert Ph: 800-524-9900 ext. 3119, jbernert@havis.com

# President

Mike Bernert Ph: 800-524-9900 ext. 3124, mbernert@havis.com

### **Chief Operating Officer**

Mike Zani Ph: 734-656-4128, mzani@havis.com

# SALES SUPPORT

SOUTH TEAM

Brett Unzicker Ph: 734-656-4120, bunzicker@havis.com Inside Sales Manager Jamie Bryant Ph: 734-656-4109, jbryant@havis.com Fleet Tech Support Mark Sundy Ph: 800-524-9900 ext. 3105, msundy@havis.com

Marketing Manager Dustin Sundy Ph: 800-524-9900 ext. 3110, dsundy@havis.com

### **Regional Sales Managers**

Mike Hadt Ph: 219-688-4558, mhadt@havis.com

JD Rowell Ph: 214-868-0654, jdrowell@havis.com

Inside Sales- Regional Account Representative Randy Manas Ph: 800-524-9900 ext. 3113, rmanas@havis.com

Pat Stankiewicz Ph: 734-656-4106, pstankiewicz@havis.com

Inside Sales- Regional Customer Liaison George Greenig Ph: 800-524-9900 ext. 3176, ggreenig@havis.com

### **Regional Sales Managers**

**National Sales Manager** 

Micah Stevens Ph: 601-335-3797, mstevens@havis.com

Max Burleson Ph: 256-233-4681, mburleson@havis.com

### Inside Sales- Regional Account Representative Maryann Reitz Ph: 800-524-9900 ext. 3159, mreitz@havis.com

Carrie Moyer Ph: 734-656-4108, cmoyer@havis.com

### **Regional Sales Managers**

Ron Moore Ph: 800-524-9900 ext. 3102, rmoore@havis.com

Michael Colliton Ph: 248-361-0968, mcolliton@havis.com

# Inside Sales-Regional Account Representative

Brett Young Ph: 734-656-4121, byoung@havis.com

# Inside Sales- Regional Customer Liaison

Lori Spaeth Ph: 800-524-9900 ext. 3106, lspaeth@havis.com

# ASSISTANTS OEM MARKETS

OEM Fire/EMS Manager Cameron Blain Ph: 267-495-9140, clbain@havis.com Inside Sales (OEM Fire/EMS) Rebecca Tweed Ph: 800-524-9900 ext. 3121, rtweed@havis.com

Business Development Manager Nic Milani Ph: 734-656-4132, nmilani@havis.com

### Inside Sales Assistants *Elizabeth Lynch* Ph: 800-524-9900 ext. 3164, elynch@havis.com *Gail Lampert* Ph: 734-656-4139, glampert@havis.com



**HAVIS DEMONSTRATION VEHICLES** 

31

PRINCIPALS

WEST TEAM

Manufactured By:

# HA /IS

75 Jacksonville Road Warminster, PA 18974 Tel: 1.800.524.9900 • 215.957.0720 Fax: 215.957.0729 • sales@havis.com www.havis.com

# Distributed By:





Motorola<sup>®</sup> is a registered trademark of Motorola, Inc. Dell<sup>®</sup> is a registered trademark of Dell Inc. Hewlett-Packard<sup>®</sup> is a registered trademark of Hewlett-Packard Company. Panasonic<sup>®</sup> is a registered trademark of Matsushita Electric Industrial Co., Ltd. Itronix<sup>®</sup> is a registered trademark of General Electric Corporation. Pentax<sup>™</sup> is a trademark PENTAX Corporation. Consolidator<sup>®</sup>, Magnafire 3000<sup>®</sup>, Questar<sup>®</sup> and Premium Floodlights<sup>®</sup> are registered trademarks of Havis. Heavy Duty Angled Mount<sup>™</sup>, <sup>™</sup>, Kwik-Kit<sup>™</sup> and Kwik-Strike 4000<sup>™</sup> are trademarks of Havis.