CHOOSING THE RIGHT WALK-BEHIND MOWER

The first step to a great looking lawn is choosing the right lawn mower. Consider the various options and features available at Lowe's and choose the mower that is right for you and your lawn. The size and terrain of your lawn and the number and kinds of obstacles you have to mow around will all play a part in your choice.

Walk-behind mowers are either self-propelled or push type. Self-propelled gas mowers are available in both front-wheel drive (FWD) and rear-wheel drive (RWD) designs. Push mowers are available in gas-powered, electric-powered or manual reel designs. Cutting decks have similar cutting widths and many models convert easily from mulching to bagging to side discharge.



OPTIONS TO CONSIDER

- Gas-powered engine, electric or manual

The chart (below) will help you determine which

	UP TO 1/4 ACRE	1/4-1/3 ACRES	1/3-1/2 ACRES
FLAT TERRAIN	Electric Mower Gas Push Mower	Electric Mower Self-Propelled FWD	Self-Propelled FWD Self-Propelled RWD
HILLY OR UNEVEN TERRAIN	Push Mower with High Rear Wheels	Self-Propelled RWD	Self-Propelled RWD With Large Rear Wheels

- Self-propelled or push mower
- Front-wheel drive (FWD) or rear-wheel drive (RWD)

options are best for your lawn.

1/3-1/2 ACRES	
Self-Propelled FWD Self-Propelled RWD	
	ITEM/MODE
	ENGINE
Self-Propelled RWD	STARTING S
With Large Rear Wheels	TRANSMISS
VVIICCIS	DECK SIZE
	DECK CAPA
	WHEEL HEIC

- Cutting width
- Mulching or bagging or side discharge

DURAMAXX (ØBLACK & D	
14 in 2-N-1 Electric Mower	18 in. 2-N-1 Elec	

ELECTRIC CORDED MOWERS

 No gas, oil or tune-ups make Powerful 8 Amp motor

1-1/2 to 3-3/4 in. to

No-rust polymer deck

amA 8

One Touch

Mulch, Bagging

2 Year Repair

6-Position, Single Lever

6 in. Front & Rear (15 cm)

• Single lever, 6-position wheel height adjustment easily changes cutting height from Lightweight design makes mower easy to maneuver accommodate grass length Four individual height

6.5 Amp

18 in.

2 Year

One Touch

Side Discharge

4-Position, Individual Wheel

6 in. Front & Rear (15 cm)

settings from 3/4 to 2-3/4 in. Durable steel deck

it effortless to start and

height adjustment easily

1-3/4 in. - 3-3/4 in.

Durable steel deck

84881/25013 \$

Side Discharge, Mulch

7-Position, Single Lever

7 in. Front & Rear (18 cm)

2 Year Repair

12 Amp

One Touch

Push

18 in.

chanaes cuttina heiaht from

18 in. 2-N-1 Electric Mower 18 in. 2-N-1 Electric Mower

- 2-N-1: Mulch, side discharge The efficient 12 Amp motor provides power and even Single lever, 7-position wheel cutting results for a beautiful, manicured lawn
 - Ultra-durable, no-rust polymer deck is easy to clean and guaranteed for life

317719/MM1800 \$

12 Amp

Push

18 in.

2 Year

One Touch

Mulch, Bagging

6-Position, One Touch

7 in, Front & Rear (18 cm)

 A push of a button allows users to start mowing without frustrating starting issues



BLACK & DECKER*

18 in. 2-N-1 Electric Mower 14 in. 2-N-1 Cordless Mower

- with Flip Handle LIFETIME polymer lawn mower deck mulches and
- discharges Flip-over handle keeps extension cord out of your

147397/MM675 \$

Side Discharge, Mulch

6-Position, One Touch

7 in, Front & Rear (18 cm)

12 Amp

Push

18 in.

2 Year

One Touch

 Clean electric power means instant lawn mower starts, plus no oil, tune-ups or trips to the service station



Removable 24V 240 watt

Single lever, 6-position wheel

changes cutting height from

No-rust polymer deck

grass length

373445/25163 \$

One Touch

Mulch, Bagging

2 Year Repair

DIRAMAYY (

24V Removable Battery

6-Position, Single Lever

7 in, Front & Rear (18 cm)

height adjustment easily

CORDLESS MOWERS

20 in. 3-N-1 High Wheel Cordless Mower

battery cuts up to 5,000 sq. ft. Removable 24V. 480 watt battery cuts up to 10,000 sq. ft.

338491/25183 \$

Side Discharge, Mulch, Bagging

24V Removable Battery

7-Position, Single Lever

7 in. Front!/ 10 in. Rear

(18 cm/25 cm)

2 Year Repair

One Touch

Push

20 in.

- Durable steel deck Single lever, 7-position wheel
- height adjustment easily 1-1/2 - 4 in. to accommodate changes cutting height from 1-1/2 - 3-3/4 in. to accomodate grass length



BLACK & DECKER*

19 in. 2-N-1 Cordless 19 in. 2-N-1 Cordless Mower Self-Propelled Mower Easy to start and much

- quieter than gas mowers - Self-propelled feature allows allowing for early morning you to adjust the mowing mowing without waking the speed to vour personal pace so you can achieve great cutting results with
- Removable 36V battery and highly efficient motor allow the user to mow up to 1/3 of Removable 36V battery and an acre on a full charge No-rust polymer deck

374748/CM1936 \$

One Touch

Mulch, Bagging

(18 cm/23 cm)

Variable, One Touch

7 in. Front / 9 in. Rear

2 Year Warranty, Lifetime

Warranty on Polymer Deck

Push

19 in.

36V Removable Battery

acre on a full charge No-rust polymer deck

225855/SPCM1936 \$

36V Removable Battery

One Touch

19 in.

Self-Propelled

Mulch, Bagging

(18 cm/23 cm)

Variable, One Touch

7 in. Front / 9 in. Rear

2 Year Warranty, Lifetime

Warranty on Polymer Deck

minimal effort

highly efficient motor allow

you to mow up to 1/3 of an





16 in. Push Reel Mower 16" Steel rust resistant blade

provides ideal mulching • 10" Wheel

289516/26063 \$

Each Wheel Manual Adjustment

10 in. Wheels (25 cm)

REEL MOWERS

Includes rear bag and 4 wheels

Mulch and/or Bagging (Included)

Each Wheel Manual Adjustment

10 in. Front / 6 in. Rear

(25 cm/15 cm)

20 in. Push Reel Mower

provide ideal mulching

289517/26073

Push

20 in.

2 Year





19.5 in. Razor Cut 33 Premium Reel Mower

• 20" Steel rust resistant blades Touchless cutting technology Maintenance free case hardened steel cylinder

339854/78366

Infinite (15 mm - 45 mm)

8 in. Wheels (20 cm)

1 Year Manufacturer

BRILL

Push

19.5 in.

- Cutting height infinetly adjustable from 2/3 to 1-4/5 in
- Exceptionally light, quiet and easy to use



21.5 in. Razor Cut 38 Premium Reel Mower

Touchless cutting technology

- Maintenance free case
- hardened steel cylinder Cutting height infinetly
- adjustable from 2/3 to 1-4/5 in.
- Exceptionally light, quiet and easy to use

Infinite (15 mm - 45 mm)

8 in. Wheels (20 cm)

1 Year Manufacturer

319799/78371

Push

N/A

Pull

N/A

ntroducing the German engineered Brill Razor

naintenance-free design and touchless cutter

echnologies differentiate it from every other lawn

nower in North America. They also make getting

rid of vesterday's petroleum rotary lawn mowers

not only simple, but smart.

21.5 in.



Powerful Selection

brighter well-lit store.

WHY LOWE'S WALK

BEHIND MOWERS?

Trusted brands for every budget, including Canadiana, Canadiana Elite, John Deere, Black & Decker, and Duramaxx.

Lowe's has exceptional product selection, customer

Parts and Accessories for All Makes and Models

service and expertise, packaged into a cleaner,

We offer the best selection of outdoor power

equipment parts and maintenance items of any

national home improvement retailer. Choose from a

large selection of parts for all brands of equipment.

Extended Protection Plans

Lowe's offers peace of mind with extended protection plans. For more information on our extensive line up or to set up a service call, contact us at 1-866-46LOWES or see a store associate.

Knowledgeable Associates

Our skilled outdoor power specialists are trained and certified by the manufacturers and Lowe's.

Visit Lowes.ca to view our full selection of Outdoor Power Equipment for every season

Credit

With low monthly payments and no annual fees, the Lowe's credit card offers a wide range of flexible credit services specially designed for your needs. You can also view and pay your bill free online. For more information, visit Lowes.ca.



*Zero Monthly Payments and Interest for 6 Months applies to single-receipt, in-store purchases of \$299 or more (and an other items purchased on the same sales receipt). Purchases must be made with a Lowe's® Consumer Credit Card account No monthly payments will be required and no finance charges will be assessed on this promotional purchase if you pay th charges. If you do not, finance charges will be assessed on the promotional balance from the date of the purchase and monthly payments will be required. Standard account terms apply to non-promotional purchases. Existing cardholde should see their credit card agreement for their standard terms. AIR 28.8%. Offer is subject to credit approval by GE Mone Lowe's® US Credit products.



SELF-PROPELLED DRIVE OPTIONS

Drive systems reduce moving time and alleviate operator fatigue while moving larger lawns or hilly, rough terrain. Systems are either front-wheel (FWD) or rear-wheel (RWD) drive.

SPEED CONTROLS

- Single speed self-propelled mowers move at one set speed
- Variable speeds allow you to select a pace that is comfortable 2. 2.5. 3 or 4 mph.
- MowMentum[™] found on John Deere mowers, is a continuously adjustable, variable speed feature that matches your pace.



CUTTING DECKS

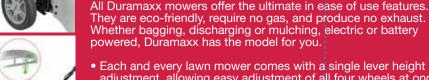
Many cutting decks are 2-N-1 or 3-N-1 convertible, changing easily from bagging to mulching to side discharge. Rear bagging is preferred, as it better manages the weight of clippings. Rear bagging also makes it easier to maneuver around trees and planting beds. Deck designs have come a long way, with the increased popularity of mulching. The inner shape of the cutting deck dome has been fine-tuned to maximize the effect of mulching blades.











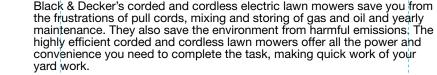


owered. Duramaxx has the model for you. • Each and every lawn mower comes with a single lever height adjustment, allowing easy adjustment of all four wheels at once

- All offer mulching capabilities, which cuts grass several times into fine pieces that decompose to add nutrients back into your lawn
- Decks have been designed to allow for optimum air flow, which lifts the grass for a superior cut. ONLY AT 2 2-YEAR REPAIR WARRANT



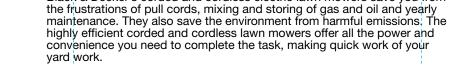
simple to start with the pull of a handle. Cut cylinder lawn mower. The ultra lightweight,



All Black & Decker corded and cordless electric lawn mowers come with a 2 year warranty.

BLACK& DECKER®

Black & Decker's corded and cordless electric lawn mowers are easy and



*Lifetime limited warranty on polymer decks.

BRIGGS & STRATTON® PRODUCT EMISSIONS

The emissions from Briggs & Stratton® engines made today average 75% less than models made in 1995 Engines being introduced in the marketplace in 2012 have an additional 35% lower smog forming emissions (HC+N0x) than products made prior to 2010.



WHY CHOOSE CANADIANA **WALK BEHIND MOWERS?**

ReadyStart® Electric

Provides effortless starting. Electric start, no pulling required. Just turn the key and mow.

ReadyStart®

Just pull for power. ReadyStart® automatic choke senses engine temperature to deliver the right amount of fuel to the carburetor. No priming required.

Prime 'N Pull™

Push the primer and pull. Push the primer bulb of the Prime 'N Pull™ system 3 times to deliver the proper amount of fuel to the carburetor, then pull to start.

Exclusive Smart Phone Code Content

- Getting Started
- Winterization
- General Maintenance
- Parts and Service Information

The Starting Promise

Briggs & Stratton Corporation warrants to the original owner that select Canadiana, Canadiana Elite or John Deere Walk Behind Mowers equipped with 675 Series[™] engine 700 Series mengines, 700 Series DOV® engines equipped with ReadyStart® or Professional Series[™] engines will always start on the first or second pull, or we will fix it for





POWERFUL, DEPENDABLE, EFFICIENT



4-N-1 Cutting

- Mulching Bagging
- Side Discharge
- Rear Discharge
- 19" Deck Width
- 5. Folding Handles Single Lever Handle 6. Ergonomic Handle Height Deck Adjustment 9-Position
- Get the free mobile app a http://gettag.mobi

Visit www.canadianaproducts.com for more details

4. Briggs & Stratton

• 5.5 ft-lbs. gross torque wheel size

550ex SeriesT

OHV Engine

FreshStart[®]

ReadyStart®

Bars with Soft Grip

8. Rugged 1" Bar Tubing

7. Engine QR Codes

• 140cc



GAS POWERED PUSH MOWERS



20 in. Push Mower 22 in. 2-N-1 Push Mower

Standard bail control

_____ 373930/7800903

Prime 'N Pull"

Side Discharge, Mulch

8 in. Front & Rear (20 cm)

140cc

Push

22 in.

7-Position

3 Year Limited

- Briggs & Stratton[®]
 450 Series[™] engine Briggs & Stratton® 550e Series™ engine • 4.50 ft-lbs. gross torque • 5.50 ft-lbs. gross torque
- Standard bail control

148cc

STARTING SYSTEM

DECK SIZE

DECK CAPABILIT

WHEEL HEIGHT

ADJUSTABLE

WARRANTY

DID YOU KNOW?

Prime 'N Pull™

Side Discharge

3 Year Limited

7 in. Front & Rear (18 cm)

3-Position

CANADIANA

22 in. 2-N-1 Push Mower

 Briggs & Stratton® 550e Series™ engine

___ 373931/7800904 \$_

140cc

Push

22 in.

Prime 'N Pull™

Mulch, Bagging

8 in. Front & Rear (20 cm)

7-Position

3 Year Limited

• 5.50 ft-lbs. gross torque Standard bail control



22 in. 3-N-1 Push Mower

550e Series™ engine • 5.50 ft-lbs. gross torque

___ 373932/7800905 \$___

Side Discharge, Mulch, Bagging

8 in. Front & Rear (20 cm)

140cc

Push

22 in.

7-Position

3 Year Limited

Prime 'N Pull™

 Briggs & Stratton® Standard bail control



22 in. 3-N-1 FWD Self-Propelled

- Briggs & Stratton® 625e[™] Series engine
- 6.25 ft-lbs. gross torque
- FreshStart® fuel cap keeps fuel fresh

___ 373933/7800906 \$___

Side Discharge, Mulch, Baggin

8 in. Front & Rear (20 cm)

190cc

22 in.

9-Position

3 Year Limited

Prime 'N Pull™

Front Wheel Drive



Briggs & Stratton®



550ex™ Series engine

• 5.50 ft-lbs. gross torque

___ 373934/881731 \$

9-Position, Single Lever

4 Year Limited

ReadyStart®, No Choke, No Prime

140cc

19 in.

• Equipped with ReadyStart® an

FreshStart® auto choke

19 in. 4-N-1 Push Mower 22 in. 3-N-1 High Wheel Push Mower

- Briggs & Stratton[®] 675e[™] Series engine
- 6.75 ft-lbs. gross torque • 12 in, rear wheels make this ideal for rough terrain and
- uneven ground • Equipped with ReadyStart® and FreshStart® auto choke

ReadyStart®. No Choke. No Prime

_____ 373935/7800907

190cc

22 in.

9-Position

4 Year Limited

7 in. Front / 8 in. Rear (18 cm/20 cm) 8 in. Front / 12 in. Rear (20 cm/30 cm) 8 in. Front & Rear (20 cm

Side & Rear Discharge, Mulch, Bagging Side Discharge, Mulch, Bagging



_ 373936/7800908 \$___

22 in.

9-Position

4 Year Limited

ReadyStart®. No Choke. No Prime

Side Discharge, Mulch, Bagging





22 in. 3-N-1 FWD Self-Propelled Mower

- Briggs & Stratton® 675ex™ Series engine
- 6.75 ft-lbs. gross torque Variable speed drive with single lever speed control lever speed control
- Equipped with ReadyStart® and Equipped with ReadyStart® and FreshStart® auto choke FreshStart® auto choke

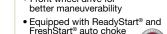




JOHN DEERE



- Briggs & Stratton® • Briggs & Stratton® 675ex™ Series engine 700 Quantum Series™ engine
- 6.75 ft-lbs. gross torque • 7.0 ft-lbs. gross torque Variable speed drive with single Patented MowMentum™ drive for effortless mowing at your
 - · Front wheel drive for



No Choke, No Prime

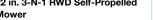




- 7.0 ft-lbs. gross torque
- own pace • Rear-wheel drive provides
- FreshStart® auto choke







- Briggs & Stratton® 700 Quantum Series™ engine
- Patented MowMentum[™] drive for effortless mowing at your

No Choke, No Prime

consistent traction on any terrian Equipped with ReadyStart® and







875 Professional Series™ engine

Briggs & Stratton®

- 8.75 ft-lbs. gross torque
- Patented MowMentum™ drive for effortless mowing at your own pace

374775/BG20670 \$_____ 374776/BG20671 \$__ 190cc Electric Kev Start

HOW TO MAINTAIN GAS OUTDOOR EQUIPMENT

CHANGE OIL

- Check oil level regularly: fill to mark on dipstick DO NOT OVERFILL
- Change oil after first 5 hours of use, then after every 50 hours or at the beginning of the season

AIR CLEANER

- Replace air cleaners at least once a season with original parts, more often under dusty conditions
- Changing your air filters assures optimum performance and maximum protection for your engine
- **GASOLINE** • Use clean, fresh, unleaded gas, not E85
- Do not mix oil with gas • Fuel stabilizer assures fuel freshness and easier starting


SPARK PLUG

• Replace spark plug at the beginning of every season and/or every 100 hours of use

A STORAGE

- Use fuel stabilizer to prevent stale gas over storage
- Drain engine oil and refill
- Pour 1/2 oz. (14 ml) of oil into spark plug hole Replace spark plug and crank engine slowly
- Clean dirt from engine and store in a clean, dry area







ENVIRONMENTAL INNOVATION

New North American small engine regulations require a 35% reduction in exhaust emissions

At Lowe's, all of our 2012 Canadiana™. Canadiana Elite™, and John Deere™ gas mowers feature new Briggs & Stratton® engines that reduce exhaust and evaporative emissions, for clean-running engines that meet the new standards.

Featuring guieter mufflers, these new engines are the lightest in their class and create less vibration, which means longer engine life.

Longer lasting. Fuel efficient. Gas mowers from Lowe's save you money while generating fewer emissions for a healthier planet.