

# **DECORATIVE HEAT LAMPS**Models DL-400, -500, -700, -725, -750, -760, -775, -800 DLH-400, -500, -700, -725, -750, -760, -775, -800

Hatco Decorative Heat Lamps hold food warm at kitchen work areas, waitress pickup stations, or customer serving points, while enhancing your décor. Compliment your décor with the 200 watt maximum lighting only option. Match your heat lamps to your customer lighting needs.

#### **FLEXIBILITY**

The Hatco DL series offers great flexibility with standard and high watt bulbs, or lighting only applications, eight lamp shade styles, eight different mounting arrangements, four switch options, and twenty colors to customize your operation.

# **QUALITY**

The following features assure the finest performance for years to come.

- Standard and high watt bulbs available.
- Models available in eight lamp shade styles.
- Eight different mounting arrangements to choose from.
- Four switch options.
- Available in seven *Designer* colors: Warm Red, Black, Gray Granite, White Granite, Navy Blue, Hunter Green, Antique Copper.
- Available in seven gloss finishes: Smooth White, Gleaming Gold, Glossy Gray, Bold Black, Radiant Red (lampshade only), Brilliant Blue (lampshade only), Clear Brushed Metal (lampshade only)
- Available in six plated finishes: Bright Brass, Bright Nickel, Bright Copper, Antique Brass, Antique Nickel, Antique Bronze
- Available for food holding and display, or lighting only applications.

See our Decorative Lamp Configurator on the Hatco website: www.hatcocorp.com







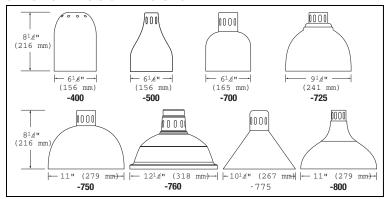
www.hatcocorp.com • E-mail: equipsales@hatcocorp.com



# **DECORATIVE HEAT LAMPS**

Models DL-400, -500, -700, -725, -750, -760, -775, -800 DLH-400, -500, -700, -725, -750, -760, -775, -800

#### **SHADE STYLES & DIMENSIONS**

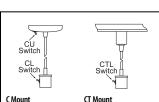


#### **SPECIFICATIONS**

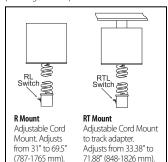
Model⁴	Maximum Watt Bulb (Not Included)	Volts*	Shipping Weight
DL (Luminaire)	200	120	6-10 lbs. (3-6 kg)▼
DL (Standard)	250	120	6-10 lbs. (3-6 kg)▼
DLH (High Watt)	375	120	6-10 lbs. (3-6 kg)▼

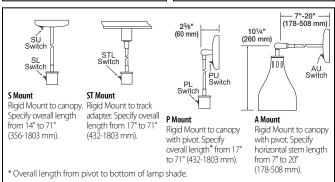
▲ Not field convertible. \* Single phase. ▼ Depending on components.

# **MOUNTING STYLES**



**C** Mount CT Mount Cord Mount to canopy. Cord Mount to track Specify overall length adapter. Specify from 17" (432 mm) overall length from 17 to any length. (432 mm) to any length





#### ORDERING INSTRUCTIONS

Luminaire lamps are for lighting only, LUMINAIRE option must be specified when lamps are utilized for decorative purposes only (no heating). This option is not field convertible. Maximum 200 watts.

### CLEARANCE REQUIREMENTS

**NOTE:** Install STANDARD WATT (120V bulb, 250W) no closer than 1" (25 mm) from a sidewall and no closer than 16" (406 mm) above a flammable surface, or no closer than 5" (127 mm) to a non-combustible surface.

**NOTE:** Install HIGH WATT (120V, 375W bulb) no closer than 1" (25 mm) from a sidewall and no closer than 27" (686 mm) above a flammable surface, or no closer than 5" (127 mm) to a non-combustible surface.

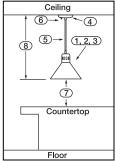
#### Specify the following information with your order.

- 1. Voltage: 120V (240V Export Models)
- **2. Bulb Code:** 200W = Luminaire, 250W =
- DL, 375W (UL Listed) = DLH

#### **Bulb Color/Coating:**

250W- Clear Uncoated Clear Coated Red Uncoated or Red Coated 375W- Clear Uncoated Clear Coated Red Uncoated, or Red Coated

3. Shade Style Code: -400, -500, -700, 725, -750, -760, -775, -800 Unit Color: Warm Red, Black, Gray Granite, White Granite, Navy Blue, Hunter Green, Antique Copper, Smooth White, Gleaming Gold, Glossy



Gray, Bold Black, Radiant Red\* (lampshade only), Brilliant Blue\* (lampshade only), Clear Brushed Metal\* (lampshade only), Bright Brass\*, Bright Nickel\*, Bright Copper\*, Antique Nickel\*, Antique Brass\*, Antique Bronze\*

- 4. Mounting Style Code: R, RT, C, CT, S, ST, P, A
- 5. Cord/Track Color: Black (standard), White (optional)
- **6. Switch Location Code:** Upper (U), Lower (L), Remote (R), or None (N). (DLH must be remote or none).
- 7. Clearance: from bulb to surface (see NOTE above)
- 8. Overall Unit Length: from ceiling to bottom of warmer lamp shade or from center of shade to wall
- \* Special process required, see price list for additional pricing.



# **SWITCH LOCATIONS**

U – Upper ▼~ R - Remote

L – Lower ■ ▼

- **N None** (supplied by installer)
- ▼ Not available on high watt models. Not available on track mounts or R mounting style.
- Not available on A mounting style.
  - ◆ Up to seven 250W lamps, or three 375W lamps maximum per remote switch.







**Upper Switch** 

Lower Switch

Remote Switch (Accommodates 16 amps)

## **OPTIONS (NOT FOR RETROFIT)**

- Designer Colors: Warm Red, Black, Gray Granite, White Granite, Navy Blue, Hunter Green, Antique Copper
- ☐ Gloss Finishes: Smooth White, Gleaming Gold, Glossy Gray, Bold Black (standard), Radiant Red (Lamp shade only), Brilliant Blue (Lamp shade only), Clear Brushed Metal (Lamp shade only)
- Plated Finishes: Bright Brass, Bright Nickel, Bright Copper, Antique Nickel, Antique Brass, Antique Bronze
- ☐ White Cord (Black is standard) (C and R mounts only)
- ☐ Luminaire Lighting (200W bulb maximum not included) **ACCESSORIES**
- Uncoated Clear Bulb, 250W

- ☐ Coated Clear Bulb, 250W
- ☐ Uncoated Red Bulb, 250W
- ☐ Coated Red Bulb, 250W
- ☐ Uncoated Clear Bulb, 375W (120V DLH models only)
- ☐ Coated Clear Bulb, 375W (120V DLH models only) ☐ Uncoated Red Bulb, 375W (120V DLH models only)
- ☐ Coated Red Bulb, 375W (120V DLH models only)
- ☐ Track Mount Bar (Specify 4', 8', or 12' (1219, 2438, or 3658 mm) track length and color option of black or white for track and adapter) (120V only) (Maximum 1920 watts per any length track)
- ☐ Additional Track Installation and Modification Kit (Specify color option of black or white)

# **PRODUCT SPECS Decorative Heat Lamp**

The Decorative Heat Lamp shall be a Hatco Model ... as manufactured by the Hatco Corporation, Milwaukee, WI 53234 U.S.A.

With 24/7 parts and service assistance (U.S. and Canada only), the Decorative

Heat Lamp shall be rated at ... watts, ... volts and be ... inches (millimeters) in overall length. It shall consist of a powdercoated or gloss vented lamp shade and mounting. Switch locations can be upper, lower, remote or supplied by installer. Bulb options are uncoated or coated, clear or red, 250W (DL models) or 375W (DLH models).

HATCO CORPORATION P.O. Box 340500 Milwaukee, WI 53234-0500 U.S.A. • (800) 558-0607 • (414) 671-6350 Fax (800) 543-7521 • Int'l. Fax (414) 671-3976 • www.hatcocorp.com • E-mail: equipsales@hatcocorp.com