Help Line

Australia + 1-800-33-11-77 Canada + 1-800-665-4339 México + 1-800-234-1185 United States + 1-800-955-0959

Fellowes

Australia + 61-3-8336-9700 Benelux + 31-(0)-76-523-2090 Canada + 1-905-475-6320 + 49-(0)-5131-49770 Deutschland + 33-(0)-1-30-06-86-80 France Italia + 39-071-730041 + 81-(0)-3-5496-2401 Japan Korea + 82-2-3462-2884 + 60-(0)-35122-1231 Malaysia Polska + 48-22-481-96-12 España + 34-91-748-05-01 Singapore + 65-6221-3811 United Kingdom + 44-(0)-1302-836836 United States + 1-630-893-1600

www.fellowes.com

Felowes 1789 Norwood Avenue, Itasca, Illinois 60143-1095 • USA • 630-893-1600 Polska Singapore United Kingdom United States Australia Benelux Canada China Japan Korea Deutschland

http://www.fellowes.com © 2008 Fellowes, Inc. Part No. 403694 Rev B



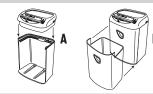
ENGLISH Model PS-14Cs Shredder head Disconnect power switch SafeSense® Technolog Card/CD entry Indicator lights (red) ○ 💰 Paper Jam SafeSense® override switch 🖵 🔘 O Door Open Overheated Not active SafeSense® (vellow) Sheet capacity gauge 00 Standby (green) Sheet capacity icon See safety instructions below Control switch Pull-out bin Auto-On (I) Paper entry Off (0) R Reverse (R)

Breakthrough Safety Technology! SafeSense® stops shredding when hands are too close to the opening.

SET UP

Disconnect Power Switch must be in ON position to operate shredder.

Insert waste bag (Fellowes #36052) for easy disposal







CAPABILITIES

Will shred: Paper, credit cards, CD/DVD's, staples and small paper clips Will not shred: Continuous forms, adhesive labels, transparencies, newspaper. cardboard, large paper clips, laminates or plastic other than noted above

Paper shred size:

Cross-Cut. ..5/32 inches x 1-1/2 inches (3.9mm x 38mm)

Maximum:

14*
1*
10-12 minutes

* 20lb., 8.5 inches x 11 inches (75g) paper at 120v, 60 Hz, 4.0Amps; heavier paper, humidity or other than rated voltage may reduce capacity. Recommended daily usage rates: 25-50 paper passes; 25 cards; 10 CDs.

IMPORTANT SAFETY INSTRUCTIONS — Read Before Using!

WARNING



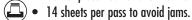
• Keep away from children and pets. Keep hands away from paper entry. Always set to off or unplug when



 Keep foreign objects – gloves, jewelry, clothing, hair, etc. — away from shredder openings. If object enters top opening, switch to Reverse (R) to back out object.



- on or near shredder. Do not use canned air on shredder. (4) • Do not use if damaged or defective. Do not open shredder head.
- Do not place near or over heat or water source.



ACAUTION

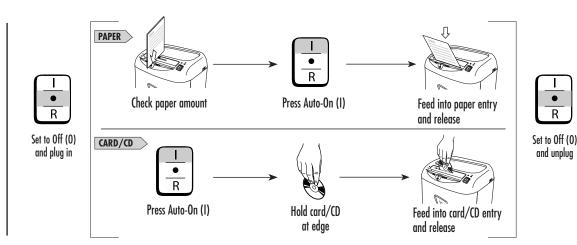
- Avoid touching exposed blades under Cross-Cut shredder head.
- Use only designated entry for cards/CDs. Keep finger away from CD hole.
- The grounded socket-outlet shall be installed near the equipment and shall be easily accessible.

OPERATION



Continuous operation: 10-12 minute maximum

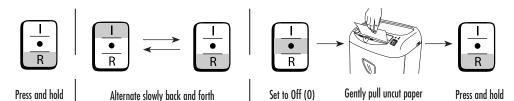
NOTE: Shredder runs briefly after each pass to clear entry Continuous operation beyond 10-12 minutes will trigger 20-minute cool down period.



TROUBLESHOOTING

Reverse (R)

* Paper jam: Set to Off (0) and empty bin. Replace bin, close door and follow any or all of the below procedures.



ATTENTION: If the SafeSense® light remains on, you must engage the Some Override Switch in order to perform steps above. Once the jam is cleared, reset the SafeSense® feature (See SafeSense® instructions below)

from paper entry. Plug in.

Reverse (R)

-X SafeSense® paper jam: If the SafeSense® feature activates (SafeSense® light remains on) to cause the user to think the shredder has igmmed when it has not, use the **Override Switch** to deactivate the SafeSense® feature and clear the paper. Warning — when switch is in override position, the SafeSense® light will flash and the SafeSense® feature will NOT function. Once the paper is cleared, reset the SafeSense® feature.

Sensor light illuminated—paper jammed SafeSense® override switch 🖵 💭

Indicator liahts:

Yellow - SafeSense® active

Make sure bin is pushed in

-☆- I Wait 20 minutes for motor to cool down

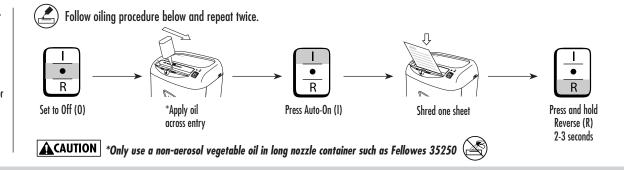
Yellow flashing - SafeSense® not active

MAINTENANCE

Run regularly in reverse for one minute

Oil when bin is full, or immediately, if:

- Capacity decreases
- Motor sounds different, or Shredder stops running



WARRANTY

consumer. Fellowes warrants all other parts of the machine to be free of defects in material and product. workmanship for 1 year from the date of purchase by the original consumer. If any part is found to be defective during the warranty period, your sole and exclusive remedy will be repair or replacement, are valid worldwide, except where different limitations, restrictions, or conditions may be required at Fellowes' option and expense, of the defective part.

This warranty does not apply in cases of abuse, mishandling, or unauthorized repair. ANY IMPLIED For more details or to obtain service under this warranty, please contact us or your dealer. WARRANTY, INCLUDING THAT OF MERCHANTABILITY OR FITNESS FOR A PARTICULAR PURPOSE, IS

LIMITED WARRANTY Fellowes, Inc. ("Fellowes") warrants the cutting blades of the machine to be free from defects in material and workmanship for 5 years from the date of purchase by the original no event shall Fellowes be liable for any consequential or incidental damages attributable to this

by local law.

3 2