


SMARTGYCLE

PHYSICAL LEARNING ARCADE SYSTEM



CONSUMER

 Please keep these instructions for future reference, as they contain important information.

GETTING STARTED



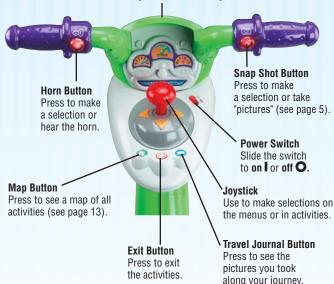
- Insert the game cartridge into the socket in the side of the cycle. Push to be sure it's fully inserted.
- Turn your TV or VCR power on.
- Slide the power switch on the cycle to on I.
- To find the picture on your TV screen, set your TV's or VCR's mode selector to INPLIT or VIDEO IN



CYCLE CONTROLS

Handlebar

Use for steering on the road or in games.







Customize your vehicle!

- Use the joystick to scroll through vehicle choices. Press either handlebar button to make your selection.
- Repeat this process to choose the color and horn for your vehicle.



Object Number



Find the objects.

- Pedal the cycle to move down the road. The faster you pedal the faster you go! Use the handlebar to steer.
- Collect the object shown in the upper left corner of the screen.
 Simply drive into them. Don't bump into the other objects. Look at the number of objects you've collected in the upper left corner of the screen.



Taking snap shots.



Off ramps

 Keep traveling down the road or head onto an off-ramp for other fun games and activities. Simply bear to the side of the road as you see one approaching.

Hint: If you miss your ramp, you can pedal in reverse to back up.

MUD MATH





- Use the joystick to move the dinosaur into the mudballs.
- Level 1 Hit only mud balls with the number highlighted on the bottom of the screen.
- **Level 2** Hit the mud balls in numerical order.
- **Level 3** Hit the mud balls in numerical order, counting by 2's.
- When you're finished with this activity, press the exit button to return to the road. Pedal to the next activity.





Learn about different dinosaur sizes!

- Count the rocks on the bottom of the screen to see how big the dinosaur is!
- Pedal the cycle to allow Diego to fly over the dinosaur.
- When you're finished with this activity, press the exit button to return to the road. Pedal to the next activity.










- Use the joystick to choose a rock.
 Press a red handlebar button to select the rock and place a dino on it.
- Watch, as the game chooses a rock. You're next, choose another rock.



- Get three dinosaurs in a row (up and down, side to side or diagonal) and you win!
- Count how many baby dinos cross the river.
- When you're finished with this activity, press the exit button to return to the road. Pedal to the next activity.





Pedal as fast as you can to the finish line!

 Use the joystick to choose 1 Player or 2 Player game. Press either handlebar button to select the game.



1 Player

 Pedal down the road as fast as you can to the finish line. Try to speed past the other characters. Get to the finish line first and you win!

Hint: Collect stars along the way for a speed boost!



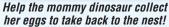


- 2 Player
- Each player takes a turn. Pedal down the road as fast as you can to the finish line. Look at your time.
- Now it's time for Player 2 to beat your time.

- · The player with the fastest time wins.
- When you're finished with this activity, press the exit button to return to the road. Pedal to the next activity.







• Use the joystick to move the mommy dinosaur toward an egg.

Hint: Pedal the cycle to move faster.

 Collect as many eggs as you can. Try to collect all 20 eggs! Be careful not to slip in mud or puddles or trip on a log.



Flower

- Eat flowers along the way for a speed boost.
- · Look at your score on the screen!
- When you're finished with this activity, press the exit button to return to the road. Pedal to the next activity.











- Listen as Dora tells you how to sort the objects: bigest to smallest, tallest to shortest, etc.
- Look at the bottom of the screen.
 Use the joystick to choose an object.
 Press a red handlebar button to select the object and put it in place.
- When you're finished with this activity, press the exit button to return to the road. Pedal to the next activity.



Move like a dinosaur!

- Complete all the activities to unlock the bonus activity.
- Pedal the cycle to jump and roar like a real dinosaur!
- When you're finished with this activity, press the exit button (y) to return to the road. Pedal to the next activity.

TRAVEL JOURNAL



See previous snap shot

See next snap shot

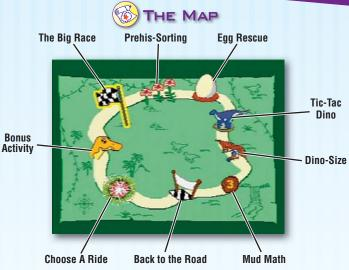
Press the travel journal button
 Then use the joystick and handlebar buttons to review and select a snap shot.



Stamp Tool Erase

- Next, use the joystick and handlebar buttons to select the stamp tool to decorate your picture.
- Choose a stamp with the joystick and handlebar buttons and place it on the snap shot.
- Select the erase button to clear the screen and decorate another picture.





 You can travel down the road and head onto an off-ramp to access activities or simply press the map button to visit any of the activities around the course.

CARE

- Wipe with a clean cloth dampened with a mild soap and water solution.
 Do not immerse.
- This product has no consumer serviceable parts. Do not take this product apart.



Protect the environment by not disposing of this product with household waste (2002/96/EC). Check your local authority for recycling advice and facilities (Europe only).



CONSUMER INFORMATION VISIT US ON LINE AT WWW.SERVICE.FISHER-PRICE.COM

Call our Consumer Relations Department, toll-free at **1-800-432-5437**, 9 AM - 7 PM EST Monday through Friday and 11 AM - 5 PM EST Saturday. Hearing-impaired consumers using TTY/TDD equipment, please call 1-800-382-7470. Write to us at: Fisher-Price® Consumer Relations, 636 Girard Avenue, East Aurora, New York 14052.

GREAT BRITAIN: Mattel UK Ltd, Vanwall Business Park, Maidenhead SL6 4UB. Helpline: 01628 500303, www.service.mattel.com/uk

For countries outside the United States:

CANADA: Questions? 1-800-432-5437. Mattel Canada Inc., 6155 Freemont Blvd., Mississauga, Ontario L5R 3W2; www.service.mattel.com.

AUSTRALIA: Mattel Australia Pty. Ltd., 658 Church Street, Locked Bag #870, Richmond, Victoria 3121 Australia. Consumer Advisory Service 1300 135 312.

NEW ZEALAND: 16-18 William Pickering Drive, Albany 1331, Auckland.

ASIA: Mattel East Asia Ltd, Room 1106, South Tower, World Finance Centre, Harbour City, Tsimshatsui, HK, China.



Stretch your mind with other software titles for your Smart Cycle[®]!

Each sold separately and subject to availability.















©2008 Viacom International, Inc. All Rights Reserved. Dora the Explorer, Go Diego Go, SpongeBob SquarePants and all related titles, logos and characters are trademarks of Viacom International, Inc. SpongeBob SquarePants created by Stephen Hillenburg.

SCOOBY-DOO and all related characters and elements are trademarks of and © Hanna-Barbera.

WB SHIELD: TM & © Warner Bros. Entertainment Inc.

Fisher-Price, Inc., a subsidiary of Mattel, Inc., East Aurora, NY 14052 U.S.A. ©2008 Mattel, Inc. All Rights Reserved. ® and ™ designate U.S. trademarks of Mattel, Inc., unless otherwise indicated.

www.fisher-price.com