

This product is the sword type wireless controller that is compatible with the exclusive software, "ONIMUSHA 3" for "PlayStation 2". When you flourish this controller, a character in the game also flourishes his/her sword and other ms, so you can fully enjoy a realistic game play.

This controller can be used for some software that is compatible with an analog controller (DUALSHOCK2), but proper performance of this controller is not guaranteed.

# Package Contents of This Product

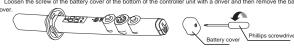


Operation manual 1 piece Guarantee certificate 1 sheet

Communicable distance: Maximum 5 m Note: Communicable distance may be shorten due to ambient condition Approximately 30 hours Note: Battery life varies depending on play frequency.

Weight (Controller unit): Approximately 480g (including three alkaline AA batteries) Number of channels: 8 channels

Installing batteries \* Note: Additionally AA alkaline batteries and a Phillips screwdriver are needed





Note: Use a driver of which size fits the screw head of the hattery cover

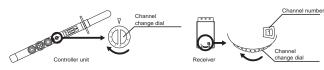
When the battery power weakens, the LED display flashes on and off in red color and the

- Use alkaline AA batteries. Other types of battery may not assure full performance of this controller
- ☑ This controller package does not include batteries. Please purchase batteries additionally.
- Make sure to exchange entire old batteries when their power weakens. If using an old battery with new batteries, chemical leakage from an old battery might occur.
- ☑ Install the batteries in the proper direction of plus (+) and minus (-). Please refer to the bottom illustration of the previous page.
- Make sure to read carefully the after-mentioned information on "Safety Information for Battery".

Connect the receiver included in this package directly to the terminal of the controller of the



This controller has eight channels. If you feel some inconvenience due to frequent loss of control mbers of this controller and the receiver to the other number



- ☑ If you change the channel number while playing a game, temporary loss of control may occur
- Make sure to read carefully the after-mentioned information on "Cautions for Communication"

When operating the POWER/VIBRATION switch to turn on the power supply, you can choose ON/OFF of the vibration function.

Turns on the power supply and the controller can perform the same vibration as the analog controller (DUALSHOCK2).

Turns on the power supply and turns off the vibration function of the controller.

 $\blacksquare$  This controller has not the energy saving function. Make sure to set the POWER/VIBRATION switch to the OFF position.

Make sure to read carefully the after-mentioned information on "Vibration Function"

I FD display: Red 1) ANALOG mode but Button (Attack) x Button (Soul absorption / Cand SELECT button (Pause) [Press hard = Power charging] Channel change dial POWER/VIBRATION switch Left stick (Moves a player / Item selec (Press long = Displays current position) - I 1 button (Defense) Right stick (No function) Back

- (\*1) In the exclusive software "ONIMUSHA 3" for "PlayStation2", ON/OFF button of ANALOG mode is not effective. This button is always ON (LED display: Red).
- (\*2) Soft swing might lose control. However, too hard swing may cause unexpected injury or accidents. Pay attention to your own and surrounding condition

L3 and R3 button will be effective when inserting the left stick and the right respectively. This controller supports the analog modes of the analog controller (DUALSHOCK2) and the analog controller (DUALSHOCK) SCPH 110 and SCPH-1200.

Make sure to put your wrist through the strap and grip the controller firmly with both hands not to be thrown off unexpectedly when you play using this co

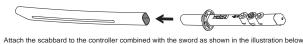


Make sure to read carefully the after-mentioned information on "Caution"

HORI Co., Ltd. Operation Manual for ONIMUSHA 3 AKECHI's Style Sword Controller (Front ) 1192-64 03/12/16

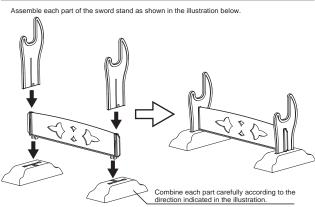
After your reading, retain this manual for feature reference

Attach the sword to the controller as shown the illustration blow

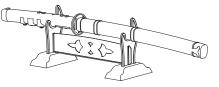




- \* The sword and the scabbard are set only for visual use. When you play with this controller, make sure to emove the scabbard and the sword from the controlle
- Make sure to read carefully the after-mentioned information on "Caution"



This sword stand can support the controller attached to the sword and the scabbard as the excellent



When playing with this controller, make sure to remove the scabbard and the sword from the controller. Never swing the controller still attached to the scabbard and the sword. Very dangerous such a play is! Thrown scabbard and sword may cause injury and damage against surrounding household furniture. Never done!

Make sure to look around to check whether any persons and substances are out of the controller touchable area in order to avoid from hitting them by the controller. Further, keep any person off during a play. The controller swung by a player is very dangerous and may cause a personal injury and damage against surrounding household furniture from a hit.

Make sure to put your wrist through the strap and grip the controller firmly with both hands not to be thrown off unexpectedly when you play using this controller. This controller is so heavy that e.g., a fall on your foot may cause a severe injury

Do not whip the strap around your finger and so on

It is very dangerous because blood flow obstruction may occur.

There may be possible accident caused by the strap, so that keep it off from the kids below the age of three.

Do not use the controller in irregular manners such as hitting, knocking by the controller or wielding the controller.

Never point at any person with this controller

It is so much dangerous if you point at a person that the pointed person may injure you from his/her self-defensive mind.

Do not move around with the bare controller not to give a false idea to any person. Make sure carry it in the case or your bag. Keep off the controller set from the kids below the age of three after a play to ensure their safety.

Kid's play with it may cause unexpected injury and/or accidents Do not let this controller drop, or give a strong impact or abnormal force on the controller

Broken fragment may injure your body. Do not use a broken or deformed controller. It is dangerous

Never disassemble or modify the controller

We are never responsible for any accident, damage and/or loss caused from wrong handling by

Please be forewarned, we are not responsible for any compensation of injury, damage and/or loss caused by such wrong handling.

Keep the distance between this controller and the receiver within 5 m for successful communication. However the possible distance range for communication may become smaller due to environment condition such as radio noise, electromagnetic interference or radio

Do not use this controller and the receiver near apparatus (e.g., wireless devices) that may cause radio interference or electromagnetic interference. Loss of normal control or malfunction of other devices may be caused. Use the controller keeping off large metal substances such as steel furniture as far as possible.

If you feel some inconvenience due to frequent loss of control, change the current channel ch numbers of this controller and the receiver to the other number

Get rest for 15 minutes after playing for 30 minutes as a rough rule for your health if you want to play a game for a long time.

Please do not play a game if you are tired or short of sleep as it is not favorable condition for

Some symptom such as temporary muscle spasm or loss of consciousness appears in rare

Some symptom such as temporary muscle spasm or loss of consciousness appears in rare casecs on a player when receiving a strong light stimulus or looking at flashing TV screen. If you have such an experience, make sure to consult a medical doctor before playing a game. Immediately stop a play and consult a medical doctor, if you feel such as the above-mentioned symptoms, nausea, fatigue or a symptom like travel sickness when looking at the playing screen. Immediately leave off a play, if you feel fatigue or unexpected pain on your hand or arm during a game play. If such a symptom appears in a game play or continues after that, abort a play and make sure to consult a medical doctor. If you ignore these cautions, it might cause some

When you feel some bad condition such as eye fatigue or dry, stop a play and get rest for 5 to

10 minutes.

Never play with this product if you have some disease of bones or a joint.

Never play with this product if you have a bone fracture at your finger, hand or wrist, or you are suffering dislocation, have your muscle torn or have a strain.

If you have some disease at a part of hand or arm or get fatigue from other factor, a game play

might deteriorate such symptoms. If you have some of such symptoms, make sure to consult a medical doctor before playing a game.

Make a room brighter and keep a correct distance when playing a game.

This product is the sensory type game controller with vibration function

The vibration function is available only for the software that supports the vibration function When you enjoy the vibration function, activate the vibration function of game software at the

For more information, see an operation manual of software

### Caution for Your Health (Vibration Function)

Stop a play immediately, if you feel fatigue, sick or pain on your hand and/or arm. If such a symptom does not disappear after some rest, consult a medical doctor.

Never hit bone-close parts of human body such as head, elbow and knee, or face and abdominal area with this product.

Never use the vibration function of this product if you have some disease of bones or a joint.

Never use the vibration function of this product if you have a bone fracture at your finger, hand or wrist, or you are suffering dislocation, have your muscle torn or have a strain. A play with

of wins, or you are suffering usbocation, have your intosection on have a stall. A play with wibration function might deteriorate such symptoms.

Do not use this product for a long time continuously. It is recommended that you get rest every 30 minutes play as a rough rule.

## **⚠** CAUTION

Do not use other type battery than AA battery. Do not also use an old battery together with Do not use other type dattery than AA battery. Do not also use all not beattery logerated anew battery or other types of battery (alkaline AA battery is recommended). It might cause injury or a burn by a break of battery or chemical leak because of the difference of battery performance. Never use a rechargeable battery (e.g., NiCd battery).

Make sure to install the batteries in the proper direction of plus (+) and minus (-).

If install the batteries in the reverse direction (+ and - sides are reversed), it might cause injury and/or a burn from heat and/or break of battery by short-circuit, or chemical leakage. Remove the batteries when the batteries are dead or no use for a long time. If leave batteries in the controller for a long time during no use, it might cause injury and/or a burn from chemical leakage due to over discharge.

### / WARNING

Never touch the battery with bare hands if chemical leakage is observed. If the battery chemical gets into your eyes or it sticks on your body and/or clothes, it might cause blindness, injury and/or skin inflammation.

If you didn't get immediate disease, some symptom might appear gradually because of chemical

reaction. Take the following action immediately. When the battery chemical gets into your eyes, do not rub your eyes but promptly flush your eyes with fresh water such as tap water thoroughly, and then consult a medical doctor. When the battery chemical sticks on your body and/or cloth, immediately flush them with fresh water thoroughly. Consult a medical doctor if you have any disease on your skin or injury. Keep the battery off a baby.

If swallowing it, the battery causes suffocation or serious disease of internal organ such as

Do not place the battery in a fire, heat, break down, modify and charge it, or wet it with water and other liquid. It might burst or cause chemical leakage and lead to injury and a burr

## FCC WARNING

Changes or modifications not expressly approved by the party responsible for compliance could void the user's authority to operate the equipment.

NOTICE
This equipment has been tested and found to comply with the limits for a Class B digital device, pursuant to part 15 of the FCC Rules. These limits are designed to provide reasonable protection against harmful interference in a residential installation.
This equipment generates, uses and can radiate radio frequency energy and, if not installed and used in accordance with the instructions, may cause harmful interference to radio communications. However, there is no guarantee that interference will not occur in a particular installation. If this equipment does cause harmful interference to radio or television reception, which can be determined by turning the equipment off and on, the user is encouraged to try to correct the interference by one or more of the following measures:

-Reorient or relocate the receiving antenna
-Increase the separation between the equipment and receiver.

-Connect the equipment into an outlet on a circuit different from that to which the receiver is connected.

-Consult the dealer or an experienced radio/TV technician for help.

This device complies with part 15 of the FCC Rules. Operation is subject to the following two conditions: (1) this device may not cause harmful interference, and (2) this device must accept any interference received, including interference that may cause undesired operation.

Photos and illustrations may be somewhat different from the actual product.

Please be forewarned. The specifications and appearance of this product may be changed without notice.

PlayStation and DUALSHOCK are the registered trademark of Sony Computer Entertainment Inc.

Character Samanosuke by @ Te Long Production,

© CAPCOM CO., LTD. 2004 ALL RIGHTS RESERVED.



Do not leave this product on the dusty and humid place Do not hit this product with any substance or give high impact by e.g. falling.

Never disassembly, repair or modify this product.

CAPCOM CO., LTD. HORI Co., Ltd. Head Office: Saedocho 640, Tozuki Ward, Yokohama City

2 045-934-6787