JBL

Venue Series

Key Features:

- Two-Way Mid-high Design, with hornloaded midrange for 90° x 50° pattern control to 500 Hz
- Very High Peak Output capability
- Trapezoidal enclosure for easy cluster arrangements
- DuraFlex finish, tough, weather resistant and paintable
- ▶ 12 Suspension points (M10 Thread)

The model VS2210-9 is a mid-high boxed system that provides maximum SPL, all in a single compact package that can be configured with other Venue Series systems. With nominal 90° coverage pattern, systems can be splayed together for increased coverage and/or SPL requirements. A newly designed 10" cone midrange driver loads the waveguide midrange horn, extending pattern control and giving exceptional clarity and projection. The proven Optimized Aperture[™] HF horn completes this unique design.

The VS2210-9 is designed for bi-amplified use only, utilizing the DSC260 digital controller for crossover, signal alignment and equalization functions, provides optimum system performance. Additional equalization in the DSC260 is user adjustable for room tunings.

The VS2210-9 is part of the JBL Venue Series, a family of modular loudspeaker systems designed for fixed installation applications ranging from speech reinforcement to large scale music productions. All models are fitted with suspension points that accept M10 threads. The enclosures are coated with a hard wearing, weather resistant, textured finish DuraFlex. Premium 13 ply wood and an 18 gauge steel, foam backed grille enable the Venue Series system to comply with environmental test specifications.

Components:

The VS2210-9 utilizes the 2012H, a new 10" cone driver designed specifically for loading into the midrange horn, covering the mid-frequency range. The transducer is rear loaded with Thermal Transfer[™] chamber for maximum efficiency.

The 38mm (1.5 in) exit 2447J large format compression driver is coupled to an Optimized Aperture Bi-Radial[®] horn providing smooth even coverage. The Optimized Aperture horn provides lower throat distortion than its earlier predecessors while extending frequency response to nearly 20 kHz.

Two-Way Loudspeaker System Utilizing Horn-Loaded Midrange



Specifications:

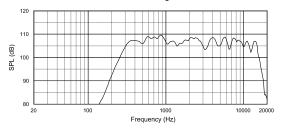
230 Hz - 17 kHz
280 Hz - 16 kHz
85° averaged 500 Hz to 16 kHz
50° averaged 500 Hz to 16 kHz
10.0 averaged 500 Hz to 16 kHz
10.0 dB averaged 500 Hz to 16 kHz
DSC260
2012H; 254 mm (10 in) dia., 76 mm (3 in)
edgewound ribbon voice coil
8 Õhms
250 W, AES; 1000 W Peak
106 dB, 1 W @ 1m (3.3 ft)
136 dB, @ 1 m (3.3 ft)
600 W
2447J; 100 mm (4") diaphragm and voice coil dia.,
38 mm (1.5") throat dia.
16 Ohms
75 W, AES; 300 W Peak
111 dB, 1 W, @ 1 m (3.3 ft)
136 dB, @ 1 m (3.3 ft)
200 W
Trapezoidal, 22.5° side angles, birch plywood
Mil-Std 810, IPX4 per IEC 529
12 points; accepts M10 threaded hardware
Black DuraFlex coating
Black powder coated zinc treated 18 gauge
perforated steel grille with foam backing
2 x NL8 Neutrik Speakon connectors
759 mm x 572 mm x 572 mm (29.88 in x 22.50 in
x 22.50 in)
41.3 kg (91 lbs.)

¹Measured on-axis in the far field with 1 watt (2.83 V RMS @ 8 ohms or 4.0 V RMS @ 16 ohms) input and referenced to 1 meter distance using the inverse square law. Listed sound pressure represents an average from 300 Hz to 16 kHz. ²Recommended Amplifier is a power capability value that should be taken as a guide.

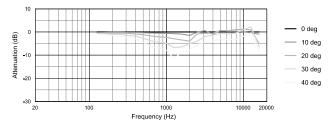
JBL continually engages in research related to product improvement. New materials, production methods, and design refinements are introduced into existing products without notice as a routine expression of that philosophy. For this reason, any current JBL product may differ in some respect from its published description, but will always equal or exceed the original design specifications unless otherwise stated.

VS2210-9 2 way System

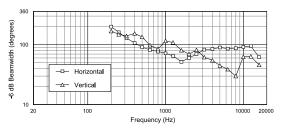
Frequency response is measured on-axis at a distance referenced to 1 meter at 1-watt using a recommended controller, shown as a half-space (2π) environment.



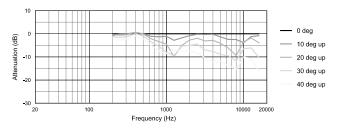
Horizontal Off-Axis Frequency Response



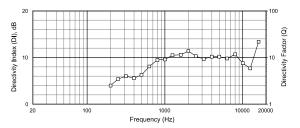
Beamwidth vs. Frequency



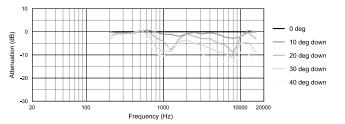
Vertical Off-Axis Frequency Response (up)

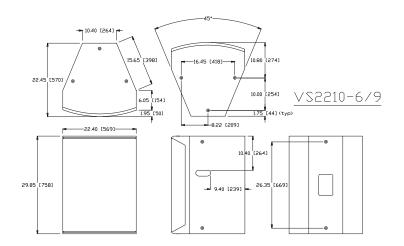


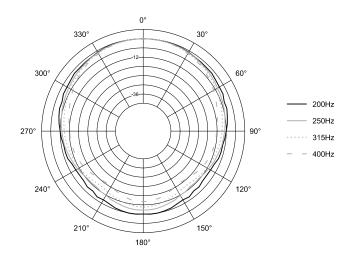
Directivity vs. Frequency



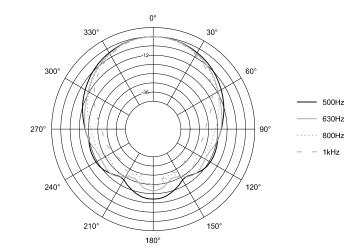
Vertical Off-Axis Frequency Response (down)

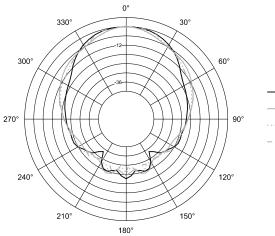




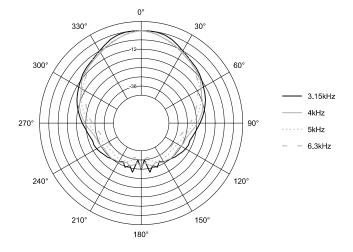


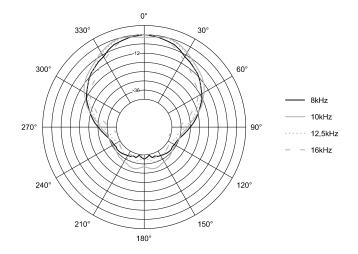
Horizontal 1/3 Octave Polars

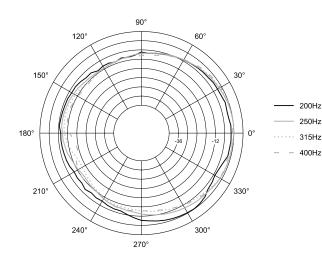




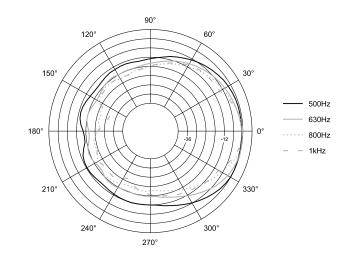


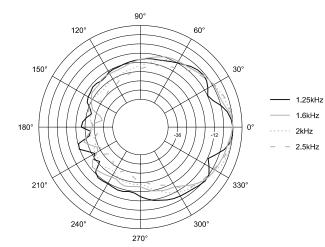


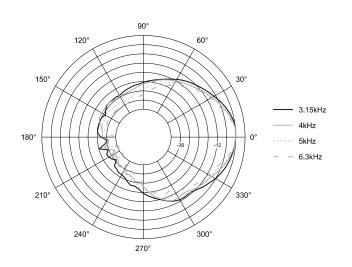


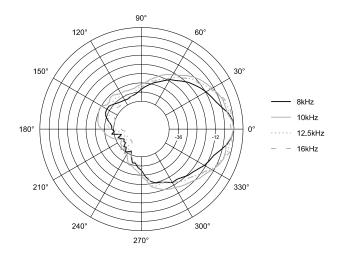


Vertical 1/3 Octave Polars











SS VS2210-9 CRP 15M 1/98