

🏋 Bluetooth





©1991 Wonderland Music Company, Inc. (BMI) / Walt Disney Music Company (ASCAP) Under License by Walt Disney Records. All Rights Reserved. Music by Alan Menken, Words by Howard Ashman

Under License by Walt Disney Records. All Rights Reserved. ©1991 Wonderland Music Company, Inc. (BMI) / Walt Disney Music Company (ASCAP) c by Alan Menken, Words by Howard Ash

Be**auty Wnd The Beast** Music by Alan Menken, Words by Howard Ashman (1997 Wonderland Music (Company, Inc. (BMI), Walt Disney Music (Col (ASCAP) Under License by Walt Disney Records. All Rights Reserved. Co**mething In** Straket Words by Howard Ashman Alland Allan

® denote U.S. Trademarks. U.S. Pat. Pend. roduct and colors may vary. Ketain this information for future reference.

neir respective owners. ann armanu ewares, pueules ainter complement (nekt democroates) ann armanu ewares, pueules ainter armanu ewares, pueules ainter armanu ewares, pueules de sa service mark of Apple Inc. Phylic logo, iPhone, iPad, and iPad soud marties. App Store is a service mark of Apple Inc. And other Google Play, and the Google Play, pod pare to a service mark of Tagleriard Inc. Android, Coogle Play, and the Google Play, pod on are pegietred trademarks of womed by the Bluerooth Slo, inc and any use of such marks of Google inc. The Sluerooth Slo, and marks and to an armes are those of such marks. Their inceptions of the such and trade manes are those of such marks. Jance Code Belle app works with select iPhone ®, iPad ®, iPod touch ® and Android devices. Updates affect compatibility. Check dancecodebelle.

**4p9 Assailable through June 30, 2019.** Note: Hassbro is only responsible from sond ferms and ble for Hassbro-generated content. Please refer to third party ferms and conditions for further information.

L4291000N9

сотрготетте не топстюппетепт. Le présent appareil est conforme aux GMP d'Industrie. Canada eper plicables aux appareils roibin exempts de licence. L'exploitation test autorisée aux deux conditions us invantes : (1) l'appareil ne doit pas produire de pérulligage, et (2) l'appareil doir accepter tout brouillag prédiectrique, cut in même si le brouillage ets usus prédient de l'en compromettre le fonctionnement.

may not cause interference, and (2) this device must accept any interference, including interference that may cause undesired operation of the device. Carrier frequency: 2.4 GHz This device complies with Industry Canada's license-exempt RSSs. Operation is subject to the following two conditions: (1) this device

(A) (B) (B) (MB-3(B)

operate tne equipment. Changes or modifications to this unit not expressly approved by the party responsible for compliance could void the user's authority to

Increase the separation between the equipment and the receiver. Consult the dealer or an experienced radio/TV technician for help. Reorient or relocate the receiving antenna.

PECSTATEMENT

Jihs device complies with Part 15 of the FCC Rules. Operation
is subject to the following two conditions: (1) This device may
is subject to the following two conditions: (1) This device must accept
not cause harmful interference, and (2) this device must accept
any interference received, including interference that may cause
undesired operation. NOTE: This equipment has been fested and
found to comply with the limits for a class B alightal device, pursuant
reasonable protection against harmful interference in a residential
installation. This equipment generates, uses and can addist acid
with the instructions, may cause harmful interference to radio
will not occur in a particular installation. If this equipment does
can be determined by furning the equipment of any one of the
can be determined by furning the equipment off and on, the user is
encouraged to try to correct the interference by one or more of the
fellowing massures. collowing measures: Suconraged to try to correct the interference by one or more of the

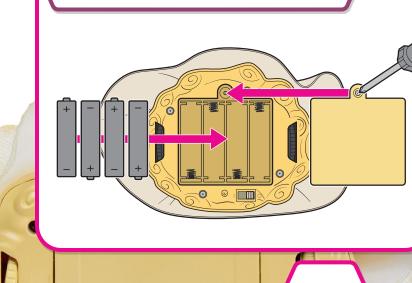
- 2. If your doll isn't responding properly, it may be time to change the batteries
- c. Make supplies that the doll is within 10 feet of device, and not connected to another device. If it is, disconnect by closing that device.

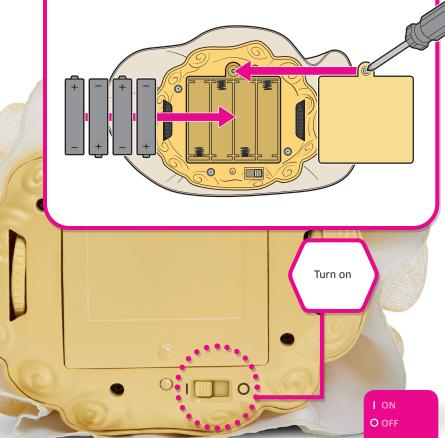
  d. Allow the app to turn on Bluetooth® if prompted.
  - a. Be sure that the doll is powered on. Replace batteries if there's no power. b. Follow app instructions for connecting the doll to your device.
    - T. If your doll's not responding to the app:

**TROUBLESHOOTING** 

### **INSTALL BATTERIES 4X 1.5V AA ALKALINE BATTERIES**

Use a Phillips/cross head screwdriver (not included).





# **IMPORTANT: BATTERY INFORMATION A** CAUTION:

# 1. TO AVOID BATTERY LEAKAGE

- a. Always follow the instructions carefully. Use only batteries specified and be sure to insert them correctly by matching the + and - polarity markings.
- b. Do not mix old batteries and new batteries or standard (carbon-zinc) with alkaline batteries.
- c. Remove exhausted or dead batteries from the product.
- d. Remove batteries if product is not to be played with for a long time.
- e. Do not short-circuit the supply terminals.
- RECHARGEABLE BATTERIES: Do not mix these with any other types of batteries. Always remove from the product before recharging. Recharge batteries under adult supervision. DO NOT RECHARGE OTHER TYPES OF BATTERIES.
- 2. Should this product cause, or be affected by, local electrical interference, move it away from other electrical equipment. Reset (switching off and back on again or removing and re-inserting batteries) if necessary.



Customer Code: 5008/C32740000\_352024\_Dance Code Belle\_Inst\_FAR\_REV.indd

2017-04-0402/Anne/2017-04-19/Gracol 2006

滙能設計制作(深圳)有限公司 www.artechgraphics.com.hk | info@artechgraphics.com.hk | Tel 755-3322 8070 C M Y K



## APP PLAY


#### BRING BELLE TO LIFE THROUGH CODING

- 1. Download the Dance Code Belle app.
- 2. Turn on Bluetooth® on your device.
- 3. Press doll's necklace to wake her up.
- 4. Follow prompts on screen to connect Belle doll and design your own dances.





#### **MORE WAYS TO PLAY**





### **DANCE WITH BELLE**

**(** 

Gently move her arms forward or backward to control her motion.









Move Left

Move Right

Move Forward

Move Backward

## **PLAY TIPS**

- 1. For optimum results, play on a smooth, flat, hard surface.
- 2. Be careful she doesn't fall off table edges.
- 3. Press and hold necklace for 3 seconds to put Belle in sleep mode.
- 4. Belle enters sleep mode after approximately 1 minute. Press necklace to wake up.
- 5. Be gentle with Belle. Don't lift or carry her by her arms.







