



Handheld Code Reader HR-100B HR-101B Series Instruction Manual Communication Unit HR-UC1 Desktop holder HR-PU1

Introduction

Read this instruction manual before using the product in order to achieve maximum performance. Keep this instruction manual in a safe place after reading it so that it can be used at any time.

Symbols

The following symbols alert you to important messages. Be sure to read these messages carefully.

A DANGER	It indicates a hazardous situation which, if not avoided, will result in death or serious injury.
WARNING	It indicates a hazardous situation which, if not avoided, could result in death or serious injury.
	It indicates a hazardous situation which, if not avoided, could result in minor or moderate injury.
NOTICE	It indicates a situation which, if not avoided, could result in product damage as well as property damage.
► Important	It indicates cautions and limitations that must be followed during operation.

N Point It indicates additional information on proper operation.

Reference It indicates tips for better understanding or useful information.

indicates the reference pages in this manual or the reference pages in separate manuals.

Trademarks

 Microsoft, Windows, Windows Vista/7/8 and Excel are registered trademarks or trademarks of Microsoft Corporation in the United States and other countries.

Safety Precautions

General cautions

A DANGER	 This product is only intended to detect object(s). Do not use this product for the purpose to protect a human body or a part of human body. This product is not intended for use as an explosion-proof product. Do not use this product in a hazardous location and/or potentially explosive atmosphere.
A CAUTION	 At startup and during operation, be sure to monitor the functions and performance of this product and confirm normal operation. Take substantial safety measures to avoid any damage in the event that this product malfunctions. Using this product in applications other than specified in this manual is prohibited. Fire, electric shock or product failure may occur.
NOTICE	 KEYENCE cannot guarantee the functionality or performance of units that have been modified or used with specifications other than those described in this manual. When the KEYENCE products are used in combination with other devices, functions and performance may be degraded, depending on the operating conditions and surrounding environment.

Precautions on LED products

A CAUTION	 Controls or adjustments other than those specified in this manual may result in a hazardous amount of LED exposure. Make sure to observe the following instructions. Otherwise, injury to the human body (eyes, skin, etc.) may result. Do not directly stare into the laser beams or specularly reflected light. This product is not equipped with a mechanism to stop laser emission when disassembled. Never disassemble this product. Do not directly stare into the laser beams using an optical apparatus. If you observe the laser beams with certain types of optical apparatus (e.g. loupe, magnifying glass, microscope) within the distance of 100 mm, injury to eyes may result.

Precautions on Proper Use

	-
	 When using the HR-UC1/PU1, make sure to use the optional AC adaptor (OP-87530/88046). Using AC adaptors other than these may result in fire, electric shock, or product failures.
ΝΟΤΙCE	 Do not disassemble or modify the HR-100B Series. Doing so may damage the unit. The HR-100B Series is a precision instrument. Dropping this product or subjecting it to shock may cause damage. Be careful when carrying or using this unit. Do not allow water, oil, dust, or other foreign substances to stick to the scanner of the HR-100B Series. This may cause read errors. Use a soft, dry cloth to wipe any substance from the scanner. (Do not use a cloth dipped in alcohol or other cleaning substance.) Place cables as far away as possible from high-voltage lines and power lines. Otherwise, generated noise may cause product failure or operation errors. Do not hold the HR-100B Series by its cable. The main unit may strike the wall and may be damaged. Also due to the stress on the cables, the wires may break. Be sure to periodically clean the power connection part of AC adaptor connected to the OP-87530/8046 as it tends to catch dust. Tracking phenomenon may result in fire. Also, disconnect the AC adaptor from the outlet if not using for a long period of time. Use AC power cords that fit shapes of plugs used in each country and/ or region. Also, check if such cords comply with the relevant regulations and standards in each country and/ or region.

Precautions on regulations and Standards

CE Marking

Keyence Corporation has confirmed that this product complies with the essential requirements of the applicable EC Directive(s), based on the following specifications. Be sure to consider the following specifications when using this product in the Member States of European Union.

R&TTE Directive



HR-100B, HR-101B and HR-UC1 comply with the requirements of the R&TTE Directive

• Declaration of Conformity for each country in accordance with the R&TTE Directive are listed at the end of this document.

Precautions on Bluetooth

Remove the main battery of HR-100B Series near locations where using wireless devices is banned at medical institutions or near electric devices for medical purposes. Carry and use the product away from an implanted cardiac pacemaker.

Important

- Depending on the environment, communication may be impossible. Before starting actual operation, be sure to test the operation.
- If this product is used near devices with the same frequency band, such as a wireless LAN device, microwave oven, heating equipment for industrial use, high-frequency equipment for medical use, etc., radio wave interference may occur and the communication speed will become slow or communication may become impossible.
- Communication may be impossible at locations near metallic objects, locations surrounded with metallic walls or where there is a lot of metallic powder.
- Possible communication distance is approx. 10 m of vision, however, even within 10 m, communication may become impossible depending on the environment. Check the communication availability before using.
- With the frequency band for this unit, premise radio stations (license required), specified low power radio stations (license not required) and amateur radio stations (license required) for identifying mobile objects are operating. Those mobile objects are used for industrial, scientific and medical equipment and also used for factory production lines.
- medical equipment, and also used for factory production lines.
 Before using this unit, be sure to check that premise radio stations, specified low power radio stations and amateur radio stations for identifying mobile objects are not operating in the vicinity.
- If radio wave interference occurs from the this unit against premise radio stations for identifying mobile objects, change the usable frequency immediately or stop the electric wave generation, and then contact the below phone number in regard to taking necessary measures (e.g. setting a partition) to avoid interference.

- [Japan]
 Never disassemble or modify this unit as this conduct is prohibited by the Radio Act. This unit is specified radio equipment based on Japan's Radio Act, and has obtained a certification of construction type according to the standard specified by the Radio Act. [China]
- 1.
 - 使用频率: 2.4 2.4835 GHz
 - 等效全向辐射功率(EIRP):
 - 天线增益<10dBi时: ≤100 mW 或≤20 dBm
 - 最大功率谱密度: 天线增益<10dBi时: ≤20 dBm / MHz(EIRP)
- 载频容限: 20 ppm
- 杂散发射(辐射)功率(对应载波±2.5倍信道带宽以外): ≤-36 dBm / 100 kHz (30 - 1000 MHz) ≤-33 dBm / 100 kHz (2.4 - 2.4835 GHz)
 - ≤-40 dBm / 1 MHz (3.4 3.53 GHz) ≤-40 dBm / 1 MHz (5.725 5.85 GHz) ≤-30 dBm / 1 MHz (其它1 - 12.75 GHz)
- 2. 不得擅自更改发射频率、加大发射功率(包括额外加装射频功率放大器),不得擅 自外接天线或改用其它发射天线;
- 3. 使用时不得对各种合法的无线电通信业务产生有害干扰;一旦发现有干扰现象 时, 应立即停止使用, 并采取措施消除干扰后方可继续使用;
- 4. 使用微功率无线电设备,必须忍受各种无线电业务的干扰或工业、科学及医疗应 用设备的辐射干扰;
- 5. 不得在飞机和机场附近使用。

[Thai]

This telecommunication equipment conforms to NTC technical requirement.

Checking the Package

■ Main unit (HR-100B or HR-101B)1 ■ Instruction manual1





Options

Communication cable







- HR-1C3RB RS-232C type for HR-UC1



Communication unit

■ HR-UC1



Desktop holder

HR-PU1



Battery pack

HR-B1



AC adapter







Explanation of symbols

DC Mark _ _ _ This symbol indicates a direct current.

AC adapter polarity mark



This symbol indicates the polarity of the power plug.

This symbol indicates the rotation direction to open or close the

WEEE.

Mark for opening and closing

This symbol indicates a

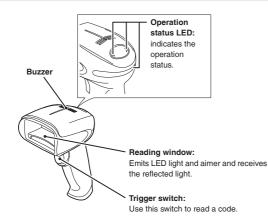
separate collection for

WEEE

the lid.

battery lid.

Part Names and Functions



Operation status LED

The operation status LED lights up as below according to the operation status.

LED color	LED light-up timing
Green • When a code is read • When a setting code is read in the setting mode	
Red	 When an operation error occurs when an operation is specified When an invalid setting code is read while reading a setting code

Basic Operations

Bring the reading window to the code and press the trigger switch. The LED light and the aimer indicating the reading position are emitted, and the code is read.



- When the code is read, the operation status LED (green) lights up and the buzzer sounds.
- (The operation status LED and the buzzer can be disabled.)
- The read code data is sent to the connected PC or other equipment.

Removing the battery cover

1 Rotate the screw counterclockwise to loosen it.




2 Push the cover up and at an angle with your thumb to remove it.

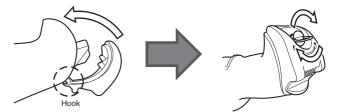


Inserting the battery and securing the cover

1 Insert the battery straight in as shown in the figure below.



2 Attach the cover to the hook and close it. Rotate the screw clockwise to secure the cover.



3 Return the metal loop used to rotate the screw to the flat position.







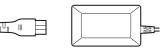
[Communication unit] Connecting the communication cable

1 Insert the connector straight in with the tab facing outward.



[Communication unit/Desktop holder] Connecting the power cable

1 Insert the AC cable into the AC adapter.



2 Insert the connector of the AC adapter as shown in the figure below.



Pairing

1 Read the barcode on the back of the communication unit. After a series of short beeps, a tone sounds if pairing is successful.



FCC Regulations

HR-100B, HR-101B and HR-UC1 comply with the following regulations specified by the FCC.

Applicable regulation
 FCC Part 15 Subpart B ClassB

FCC Part 15 Subpart C

• This device complies with part 15 of the FCC Rules. Operation is subject to the following two conditions: (1)This device may

not cause harmful interface, and (2) this device must accept any interference received, including interference that may

cause undesired operation.

Note: This equipment has been tested and found to comply with the limits for a Class B digital device, pursuant to part 15 of the FCC Rules. These limits are designed to provide reasonable protection against harmful interference in a residential installation. This equipment generates, uses and can radiate radio frequency energy and, if not installed and used in accordance with the instructions, may cause harmful interference to radio communications. However, there is no guarantee that interference will not occur in a particular installation. If this equipment does cause harmful interference to radio or television reception, which can be determined by turning the equipment off and on, the user is encouraged to try to correct the interference by one or more of the following measures:

- Reorient or relocate the receiving antenna.
- Increase the separation between the equipment and receiver.
- Connect the equipment into an outlet on a circuit different from that to which the receiver is connected.
- Consult the dealer or an experienced radio/TV technician for help.

• This equipment complies with FCC radiation exposure limits set forth for an controlled environment and meets the FCC radio frequency (RF) Exposure Guidelines. This equipment has very low levels of RF energy that is deemed to comply without testing of specific absorption rate(SAR).

A CAUTION	 When using the HR-UC1, be sure to attach the ferrite core the nearest position of HR-UC1 to the communication cable and AC adapter. * Please use the following product for the ferrite core. Ferrite core(Manufacturer) : ZCAT3035-1330(TDK) The number of times of the turn : 2 turns When using the HR-UC1, be sure to provide Class D ground for installation location. FCC CAUTION Changes or modifications not expressly approved by the party responsible for compliance could void the user's authority to operate the equipment.

IC (Industry Canada) Regulations

The HR-100B, HR-101B and HR-UC1 comply with the following regulations specified by the IC.

• Applicable regulation

ICES-003

 This device complies with Industry Canada's licence-exempt RSSs. Operation is subject to the following two conditions: (1) this device may not cause interference, and (2) this device must accept any interference, including interference that may cause undesired operation of the device.

• Le présent appareil est conforme aux CNR d'Industrie Canada applicables aux appareils radio exempts de licence.L'exploitation est autorisée aux deux conditions suivantes : (1) l'appareil ne doit pas produire de brouillage, et (2) l'utilisateur de l'appareil doit accepter tout brouillage radioélectrique subi, même si le brouillage est susceptible d'en compromettre le fonctionnement.

• This equipment complies with IC radiation exposure limits set forth for an uncontrolled environment and meets RSS-102 of the IC radio frequency (RF) Exposure rules. This equipment has very low levels of RF energy that are deemed to comply without testing of specific absorption rate (SAR).

 Cet équipement est conforme aux limites d'exposition aux rayonnements énoncées pour un environnement non contrôlé et respecte les règles d'exposition aux fréquences radioélectriques (RF) CNR-102 de l'IC. Cet équipement émet une énergie RF très faible qui est considérée comme conforme sans évaluation du débit d'absorption spécifique (DAS).

General specifications

Handheld Code Reader

Model		HR-100B	HR-101B		
Туре			Standard type	High resolution type	
_ight-receiving part	Sensor		CMOS image sensor		
light-receiving part	Number of pixels		838×640 pixels		
Light-emitting part	Light source		Red LED)	
light and aimer)	LED class		Exempt group (IE	C62471)	
	Supported symbol	2D Code	QR, MicroQR, DataMatrix (ECC200) PDF417, MicroPDF417, GS1 Composite (CC-A/CC-B/CC-C), MaxiCode, AztecCode		
	Supported symbol	Barcode	CODE39, ITF, 2of5 (Industrial 2of5), NW-7 (Codabar), CODE128, GS1-128, GS1 DataBar, CODE93, JAN/EAN/UPC, MSI, Postal, CODE11, 2of5		
	Minimum resolution	2D code	0.169 mm	0.127 mm	
Reading specifications	winini futti resolution	Barcode	0.127 mm	0.076 mm	
	Reading distance	2D code	15 mm to 180 mm (Cell size: 0.254 mm)	0 mm to 114 mm (Cell size: 0.254 mm)	
	(Typical examples)	Barcode	25 mm to 115 mm (Narrow bar width: 0.127 mm)	0 mm to 96 mm (Narrow bar width: 0.127 mm)	
	Focal distance		100 mm	50 mm	
	Field of view in focal dist	tance	106 mm × 80 mm	64 mm × 49 mm	
	Standard		Bluetooth Ve	r 2.1	
	Frequency		2.4 GHz band	width	
Wireless	Broadcast output		Class 2		
	Communication distance		Approx. 10 m with few	v obstructions	
	Baud rate		Max 1 Mb	os	
	Ambient temperature		0°C to 50°C		
	Ambient storage temperature		-40°C to 70°C		
	Ambient humidity		5 to 95% (No condensation)		
Environmental	Storage ambient humidity		5 to 95% (No condensation)		
resistance	Ambient luminance		Sunlight: 10,000 lx, fluorescent lamp: 2,000 lx		
	Drop impact resistance		Concrete 1.8 m, 50 times		
	Operating environment		No dust or corrosive gas present		
	Enclosure rating		IP41		
	Model		HR-B1		
Battery	Continuous usage time (typical value:1scan/s)		14 hours		
	Charging time		Approx. 4.5 hours with AC adapter Approx. 9 hours through USB bus power		
Dimension		161 mm × 86 mm (Head) × 71 mm (Head)			
Weight		Approx. 22	5 g		

Communication unit/Desktop holder

Model			HR-UC1	HR-PU1
Туре			Communication unit	Desktop holder
	Standard		Bluetooth Ver 2.1	
	Frequency		2.4 GHz bandwidth	
Wireless	Broadcast output		Class 2	
	Communication dist	tance	Approx. 10 m with few obstructions	
	Baud rate		Max 1 Mbps	
	USB	Standard	USB Ver 1.1 (USB-HID, USB-COM)	
	000	Supported OS	Windows 8, 7, Vista, XP	
		Synchronization method	Asynchronous	
		Transmission code	ASCII code	
Communication	RS-232C	Baud rate	300, 600, 1200, 2400, 4800, 9600, 19200, 38400, 57600, 115200 bps	
		Data length	7/8 bit	
		Parity check	None/Odd/Even	
		Stop bit length	1/2 bit	
Charging time	-		Approx. 4.5 hours Approx. 9 hours through USB	
	Ambient temperature (When not charging)		0°C to s	50°C
	Ambient temperature (When charging)		5°C to 40°C	
Environmental	Ambient storage temperature		-40°C to 70°C	
esistance	Ambient humidity		5 to 95% (No condensation)	
	Storage ambient humidity		5 to 95% (No condensation)	
	Drop impact resistance		Concrete 1 m, 50 times	
	Operating environment		No dust or corrosive gas present	
	Enclosure rating		IP41	
	Power supply voltage		DC 4.5 V	to 5.5 V
Rating	Current consumption (USB)		500 mA	
	Current consumption (AC adapter)		1000 mA	
Dimension			81 mm × 132 mm × 101 mm	
Weight			Approx.	180 g

Battery pack

Model		HR-B1	
Туре		Lithium ion rechargeable battery	
Nominal output voltage		3.75 V	
Nominal capacity		2400 mAh	
Environmental	Ambient storage temperature	-20°C to 60°C	
resistance Storage ambient humidity		45 to 85% (No condensation)	
Dimension		21 mm x 22 mm x 100 mm	
Weight		Approx. 65 g	

Communication cable

Model	HR-1C3UN	HR-1C3UC	HR-1C5UC	HR-1C3RB
Cable type	Straight		Curl	
Cable length	Appro	ж. 3 m	Approx. 5 m	Approx. 3 m
Interface		USB		RS-232C
Connector	USB (A type)		D-sub 9 pin (female)	
Weight	Approx. 130 g	Approx. 130 g	Approx. 200 g	Approx. 160 g

AC adapter

Model		OP-87530	OP-88046	
Rating	Input	AC100 to 240 V 50/60 Hz 0.27 to 0.17 A		
naung	Output	DC5 V Max. 2 A	DC5 V Max. 2.5 A	
Ambient temperature		0°C to 40°C		
Ambient storage temperature		-20°C to 60°C	-10°C to 70°C	
Dimension		72 mm \times 47 mm \times 27 mm (excluding cables)	81 mm × 50 mm × 31 mm (excluding cables)	
Weight		Approx. 140 g	Approx. 175 g	

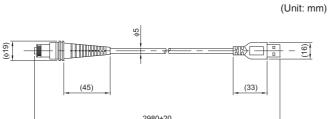
Dimensional Outline Drawings

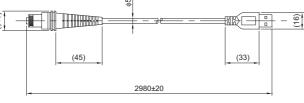
HR-100B/101B

(Unit: mm) (7 86 43 161



30

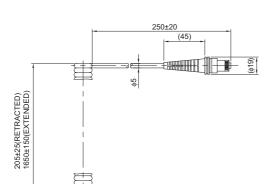






■ HR-1C5UC

540±40(RETRACTED) 4300±150(EXTENDED)



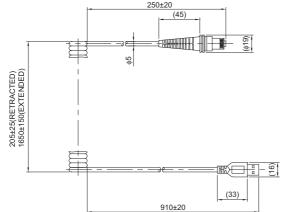


(16) ----

(¢19)

E

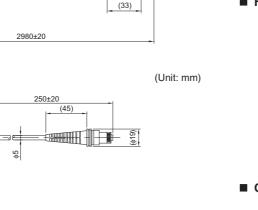
(33)

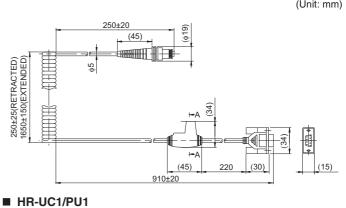


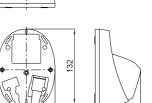
250±20 (45)

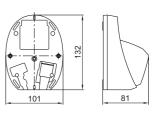
φ2

250±20



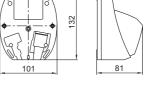




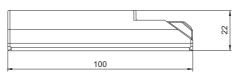


HR-B1

HR-1C3RB



(Unit: mm)

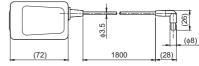




OP-87530

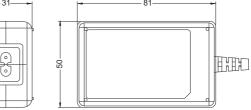
(Unit: mm)





OP-88046

(Unit: mm)



31 81 (Unit: mm)

(Unit: mm)

Declaration of Conformity for Each Country in Accordance with the R&TTE Directive

CS	KEYENCE CORPORATION tímto prohlašuje, že tento HR-100B/HR-101B/
Česky	HR-UC1 je ve shodě se základními požadavky a dalšími příslušnými
[Czech]	ustanoveními směrnice 1999/5/ES.
da	Undertegnede KEYENCE CORPORATION erklærer herved, at følgende
Dansk	udstyr HR-100B/HR-101B/HR-UC1 overholder de væsentlige krav og øvrige
[Danish]	relevante krav i direktiv 1999/5/EF.
de Deutsch [German]	Hiermit erklärt KEYENCE CORPORATION, dass sich das Gerät HR-100B/ HR-101B/HR-UC1 in Übereinstimmung mit den grundlegenden Anforderungen und den übrigen einschlägigen Bestimmungen der Richtlinie 1999/5/EG befindet.
et	Käesolevaga kinnitab KEYENCE CORPORATION seadme HR-100B/
Eesti	HR-101B/HR-UC1 vastavust direktiivi 1999/5/EÜ põhinõuetele ja nimetatud
[Estonian]	direktiivist tulenevatele teistele asjakohastele sätetele.
en English	Hereby, KEYENCE CORPORATION, declares that this HR-100B/HR-101B/ HR-UC1 is in compliance with the essential requirements and other relevant provisions of Directive 1999/5/EC.
es Español [Spanish]	Por medio de la presente KEYENCE CORPORATION declara que el HR-100B/HR-101B/HR-UC1 cumple con los requisitos esenciales y cualesquiera otras disposiciones aplicables o exigibles de la Directiva 1999/5/CE.
el	ΜΕ ΤΗΝ ΠΑΡΟΥΣΑ ΚΕΥΕΝCE CORPORATION ΔΗΛΩΝΕΙ ΟΤΙ ΗR-100Β/
Ελληνική	ΗR-101Β/HR-UC1 ΣΥΜΜΟΡΦΩΝΕΤΑΙ ΠΡΟΣ ΤΙΣ ΟΥΣΙΩΔΕΙΣ ΑΠΑΙΤΗΣΕΙΣ
[Greek]	ΚΑΙ ΤΙΣ ΛΟΙΠΕΣ ΣΧΕΤΙΚΕΣ ΔΙΑΤΑΞΕΙΣ ΤΗΣ ΟΔΗΓΙΑΣ 1999/5/ΕΚ.
fr	Par la présente KEYENCE CORPORATION déclare que l'appareil HR-100B/
Français	HR-101B/HR-UC1 est conforme aux exigences essentielles et aux autres
[French]	dispositions pertinentes de la directive 1999/5/CE.
it	Con la presente KEYENCE CORPORATION dichiara che questo HR-100B/
Italiano	HR-101B/HR-UC1 è conforme ai requisiti essenziali ed alle altre disposizioni
[Italian]	pertinenti stabilite dalla direttiva 1999/5/CE.
Iv	Ar šo KEYENCE CORPORATION deklarē, ka HR-100B/HR-101B/HR-UC1
Latviski	atbilst Direktīvas 1999/5/EK būtiskajām prasībām un citiem ar to saistītajiem
[Latvian]	noteikumiem.
It	Šiuo KEYENCE CORPORATION deklaruoja, kad šis HR-100B/HR-101B/
Lietuvių	HR-UC1 atitinka esminius reikalavimus ir kitas 1999/5/EB Direktyvos
[Lithuanian]	nuostatas.
nl	Hierbij verklaart KEYENCE CORPORATION dat het toestel HR-100B/
Nederlands	HR-101B/HR-UC1 in overeenstemming is met de essentiële eisen en de
[Dutch]	andere relevante bepalingen van richtlijn 1999/5/EG.
mt	Hawnhekk, KEYENCE CORPORATION, jiddikjara li dan HR-100B/HR-101B/
Malti	HR-UC1 jikkonforma mal-ħtiġijiet essenzjali u ma provvedimenti oħrajn
[Maltese]	relevanti li hemm fid-Dirrettiva 1999/5/EC.
hu	Alulírott, KEYENCE CORPORATION nyilatkozom, hogy a HR-100B/
Magyar	HR-101B/HR-UC1 megfelel a vonatkozó alapvető követelményeknek és az
[Hungarian]	1999/5/EC irányelv egyéb előírásainak.
pt	KEYENCE CORPORATION declara que este HR-100B/HR-101B/HR-UC1
Português	está conforme com os requisitos essenciais e outras disposições da
[Portuguese]	Directiva 1999/5/CE.
sl	KEYENCE CORPORATION izjavlja, da je ta HR-100B/HR-101B/HR-UC1 v
Slovensko	skladu z bistvenimi zahtevami in ostalimi relevantnimi določili direktive
[Slovenian]	1999/5/ES.
sk	KEYENCE CORPORATION týmto vyhlasuje, že HR-100B/HR-101B/
Slovensky	HR-UC1 spĺňa základné požiadavky a všetky príslušné ustanovenia
[Slovak]	Smernice 1999/5/ES.
fi	KEYENCE CORPORATION vakuuttaa täten että HR-100B/HR-101B/
Suomi	HR-UC1 tyyppinen laite on direktiivin 1999/5/EY oleellisten vaatimusten ja
[Finnish]	sitä koskevien direktiivin muiden ehtojen mukainen.
sv	Härmed intygar KEYENCE CORPORATION att denna HR-100B/HR-101B/
Svenska	HR-UC1 står I överensstämmelse med de väsentliga egenskapskrav och
[Swedish]	övriga relevanta bestämmelser som framgår av direktiv 1999/5/EG.
is	Hér með lýsir KEYENCE CORPORATION yfir því að HR-100B/HR-101B/
Íslenska	HR-UC1 er í samræmi við grunnkröfur og aðrar kröfur, sem gerðar eru í
[Icelandic]	tilskipun 1999/5/EC.
no	KEYENCE CORPORATION erklærer herved at utstyret HR-100B/HR-101B/
Norsk	HR-UC1 er i samsvar med de grunnleggende krav og øvrige relevante krav i
[Norwegian]	direktiv 1999/5/EF.

WARRANTIES AND DISCLAIMERS

- (1) KEYENCE warrants the Products to be free of defects in materials and workmanship for a period of one (1) year from the date of shipment. If any models or samples were shown to Buyer, such models or samples were used merely to illustrate the general type and quality of the Products and not to represent that the Products would necessarily conform to said models or samples. Any Products found to be defective must be shipped to KEYENCE with all shipping costs paid by Buyer or offered to KEYENCE, at its sole option, will refund the purchase price of, or repair or replace at no charge any Products found to be defective. This warranty does not apply to any defects resulting from any action of Buyer, including but not limited to improper installation, improper interfacing, improper repair, unauthorized modification, misapplication and mishandling, such as exposure to excessive current, heat, coldness, moisture, vibration or outdoors air. Components which wear are not warranted.
- (2) KEYENCE is pleased to offer suggestions on the use of its various Products. They are only suggestions, and it is Buyer's responsibility to ascertain the fitness of the Products for Buyer's intended use. KEYENCE will not be responsible for any damages that may result from the use of the Products.
- (3) The Products and any samples ("Products/Samples") supplied to Buyer are not to be used internally in humans, for human transportation, as safety devices or fail-safe systems, unless their written specifications state otherwise. Should any Products/Samples be used in such a manner or misused in any way, KEYENCE assumes no responsibility, and additionally Buyer will indemnify KEYENCE and hold KEYENCE harmless from any liability or damage whatsoever arising out of any misuse of the Products/Samples.
- (4) OTHER THAN AS STATED HEREIN. THE PRODUCTS/SAMPLES ARE PROVIDED WITH NO OTHER WARRANTIES WHATSOEVER. ALL EXPRESS, IMPLIED, AND STATUTORY WARRANTIES, INCLUDING, WITHOUT LIMITATION, THE WARRANTIES OF MERCHANTABILITY FITNESS FOR A PARTICULAR PURPOSE, AND NON-INFRINGEMENT OF PROPRIETARY RIGHTS, ARE EXPRESSLY DISCLAIMED. IN NO EVENT SHALL KEYENCE AND ITS AFFILIATED ENTITIES BE LIABLE TO ANY PERSON OR ENTITY FOR ANY DIRECT, INDIRECT, INCIDENTAL, PUNITIVE, SPECIAL OR CONSEQUENTIAL DAMAGES (INCLUDING, WITHOUT LIMITATION, ANY DAMAGES RESULTING FROM LOSS OF USE, BUSINESS INTERRUPTION, LOSS OF INFORMATION, LOSS OR INACCURACY OF DATA, LOSS OF PROFITS, LOSS OF SAVINGS, THE COST OF PROCUREMENT OF SUBSTITUTED GOODS SERVICES OR TECHNOLOGIES, OR FOR ANY MATTER ARISING OUT OF OR IN CONNECTION WITH THE USE OR INABILITY TO USE THE PRODUCTS, EVEN IF KEYENCE OR ONE OF ITS AFFILIATED ENTITIES WAS ADVISED OF A POSSIBLE THIRD PARTY'S CLAIM FOR DAMAGES OR ANY OTHER CLAIM AGAINST BUYER. In some jurisdictions, some of the foregoing warranty disclaimers or damage limitations may not apply.

BUYER'S TRANSFER OBLIGATIONS:

If the Products/Samples purchased by Buyer are to be resold or delivered to a third party, Buyer must provide such third party with a copy of this document, all specifications, manuals, catalogs, leaflets and written information provided to Buyer pertaining to the Products/Samples.

E 1101-3

KEYENCE CORPORATION

1-3-14, Higashi-Nakajima, Higashi-Yodogawa-ku, Osaka, 533-8555, Japan

ww.keyence.com	1
----------------	---

THAILAND

Ph: +66-2-369-2777

PHONE: +81-6-6379-2211 AUSTRIA HONG KONG NETHERLANDS Ph: +43 22 36-3782 66-0 Ph: +852-3104-1010 Ph: +31 40 20 66 100 BELGIUM HUNGARY POLAND Ph: +36 1 802 73 60 Ph: +32 1 528 1222 Ph: +48 71 36861 60 ROMANIA BRAZIL INDIA Ph: +55-11-3045-4011 Ph: +91-44-4963-0900 Ph: +40 269-232-808 CANADA INDONESIA SINGAPORE Ph: +1-905-366-7655 Ph: +62-21-2966-0120 Ph: +65-6392-1011 CHINA SLOVAKIA ITALY Ph: +421 2 5939 6461 Ph: +86-21-3357-1001 Ph: +39-02-6688220 CZECH REPUBLIC KOREA SLOVENIA Ph: +82-31-789-4300 Ph: +386 1-4701-666 Ph: +420 222 191 483 FRANCE MALAYSIA SWITZERLAND Ph: +33 1 56 37 78 00 Ph: +60-3-7883-2211 Ph: +41 43-45577 30 GERMANY MEXICO ταίωαΝ Ph: +49 6102 36 89-0 Ph: +52-55-8850-0100 Ph: +886-2-2718-8700

Specifications are subject to change without notice.

Copyright (c) 2015 KEYENCE CORPORATION. All rights reserved 13817E 1115-1 96M13817 Printed in Japan





8