Subject: NB Labs Multichannel Electrodes and Headstages.

Dear Colleague,

Since 1989, NB Labs has built more than 7500 microwire electrodes and 325 JFET source follower headstages for various investigators. NB Labs has designed 19 different electrode arrays and bundles for investigators world wide. Our catalogue has been requested by more than 500 investigator's world wide.

Since 1990 investigators using NB Labs products have published papers (37) in The Journal of Neuroscience, Neurophysiology, Hippocampus, Neuron, Synapse, Nature, Alcoholism, Brain Research, Proc. Natl. Acad. Sci. and Science. In addition 123 Society of Neuroscience Abstracts have been submitted.

NB Labs electrodes and headstages are establishing the standard in a variety of applications in real time neurophysiological data collection. These products have been used in a variety of successful applications, recorded successfully in rats, raccoons, cats, rabbits, ferrets and monkeys.

Scientists find that having our custom-made multichannel electrodes and headstages frees them to concentrate on their experimental preparation without a need to be concerned with the reliability of the electrode.

NB Labs quality control procedures allow, for the first time, microwire electrode arrays and bundles to be available to many investigators in reasonable volumes at reasonable costs.

Physiological investigators now have access to proven multichannel electrodes and headstages.

NB Labs will work with you to provide the highest quality electrodes and JFET headstages you want and need. We stress quality and customer satisfaction.

Sincerely

616 0257

Larry Andrews

President/NB Labs

E-mail: nblabslarry@texoma.net

 \mathcal{Z}

PUBLISHED PAPERS USING NB LABS PRODUCTS

<u>1993</u>

Nature, Feb. 11, 1993 Vol. 361, pages 533-536, (Induction of immediate spatio temporal changes in thalamic networks by peripheral block of ascending cutaneous information.) by Miguel A. L. Nicolelis, Rick C. S. Lin, Donald J. Woodward and John K. Chapin.

Proc. Natl. Acad. Sci. USA, March 15, 1993 Vol. 90, (Dynamic and distributed properties of many-neuron ensembles in the ventral posterior medial thalamus of awake rats.) by Miguel A. L. Nicolelis, Rick C. S. Lin, Donald J. Woodward and John K. Chapin

Brain Research 626(1-2):14-22, Oct. 29 (Firing patterns of nucleus accumbens neurons during cocaine self-administration in rats.) by Carelli R.M., King V.C., Hampson R.E. and Deadwyler S.A.

1994

Journal of Neuroscience, March 1994 Vol. 14, pages 1224-1244, (Electrophysiological and pharmacological evidence for the role of the nucleus accumbens in cocaine self-administration in freely moving rats.) by Dr. Jing-Yu Chang, Steven F. Sawyer, Rong-Sheng Lee and Donald J. Woodward.

Brain Research, 626 pages 14-22, (Firing patterns of nucleus accumbens neurons during cocaine self-administration in rats.) by Dr. Regina Carelli, Virginia C. King, Robert E. Hampson and Sam A. Deadwyler.

Journal of Neuroscience, Vol. 14, issue 6, June 1994, pages 3511-3532, (Spatiotemporal structure of somatosensory responses of many-neuron ensembles in rat ventral posterior medial nucleus of the thalamus.) by Dr. Miguel A. L. Nicolelis and John K. Chapin.

Journal of Neuroscience, Nov. 1994, (Behavioral associations of neuronal activity in the ventral tegmental area of the rat.) by Ann E. K. Kosobud, Glenda C. Harris and John K. Chapin.

Kopf Carrier, published Oct. 1994 by David Kopf instruments, (Multichannel extracellular recording techniques.) by Craig Weiss and John F. Disterhoft

Journal of Neuroscience 14(12):7735-46, Dec. (A comparison of nucleus accumbens neuronal firing patterns during cocaine self-administration and water reinforcement in rats.) by Carelli R.M. and Deadwyler S.A.

1995

Science, Vol. 268. pages 1353-1358, June 2, 1995, (Sensorimotor encoding by synchronous neural ensemble activity at multiple levels of the somatosensory system.) by M. A. L. Nicolelis, L. A. Baccala and John K. Chapin.

Alcoholism: Clinical and Experimental Research, Vol. 19, No. 1 Feb. 1995, (Sensitivity of nucleus accumbens neurons in vivo to intoxicating doses of ethanol.) by Jose R. Criado, Rong-Sheng Lee, Greta I. Berg and Steven J. Henriksen.

Science, Vol. 270. pages 1316-1318, 1995, (Ensemble Activity and Behavior: What's the Code?) Sam A. Deadwyler and Robert E. Hampson

1996

Journal of Neuroscience, Vol 16, January 1, 1996, (Hippocampal ensemble activity during spatial Delayed-Non-Match-to-Sample Performance in rats.) by Sam a. Deadwyler, Terry Bunn and Robert E. Hampson.

Science, April 12, 1996, (Plasticity of a Thalamocortical Pathway Dynamically Modulated by Behavioral state.) by Manual Castro-Alamancos and Barry W. Connors

Journal of Neurophysiology, Vol. 75, No. 5, May 1996, (Active Tactile Exploration Influences the Functional Maturation of the Somatosensory System.) by Miguel A. L. Nicolelis, Laura M. O. De Oliveiera, Rick C. S. Lin and John K. Chapin.

Brazilian Journal of Medical and Biological Research, 29, 1996, (Beyond Maps: A Dynamic View of the Somatosensory System.) by M. A. L. Nicolelis

Journal of Neuroscience, Vol. 74, No. 2, pp. 483-497, 1996, (Neuronal Spike Activity in Rat Nucleus Accumbers During Cocain Self-Administration Under Different Fixed-Ratio Schedules.) by J.-Y. Chang, J. M. Paris, S. F. Sawyer, A. B. Kirillov and D. J. Woodward.

Hippocampus, 6:281-293, 1996, (Hippocampal Place Fields: Relationship Between Degree of Field Overlap and Cross-Correlations Within Ensembles of Hippocampal Neurons.) By Robert E. Hampson, Douglas Byrd, Joanne K. Konstantopoulos, Terence Bunn, And Sam A. Deadwyler

Proc. Natl. Acad. Sci. USA, Nov. 26; 93(24): 13487-13493(Ensemble codes involving hippocampal neurons are at risk during delayed performance tests.) by Hampson RE, Deadwyler SA

Electroencephalogr. Clin. Neurophysiol. Suppl., 45:113-122(Neural network mechanisms of oscillatory brain states: characterization using simultaneous multi-single neuron recordings.) by Chapin JK, Nicolelis MA

Synapse, Nov;24(3):308-311 (Dual factors controlling activity of nucleus accumbens cell-firing during cocaine self-administration. by Carelli RM, Deadwyler SA

Journal of Neural Systems, 7(4):489-495 (Reafference and attractors in the olfactory system during odor recognition.) by Kay L.M., Lancaster L.R., and Freeman W.J.

Journal of Neuroscience, May 15,10(16):3459-3473 (Phasic Firing of Single Neurons in the Rat Nucleus Accumbens Correlated with the Timing of Intravenous Cocaine Self-Administration.) by Laura L. Peoples and Mark O. West

Journal of Neuroscience, Apr,277(1): 385-393 (Dose-dependent transitions in nucleus accumbens cell firing and behavioral responding during cocaine self-administration sessions in rats.) by Carelli R.M., Deadwyler S.A.

Experimental Brain Research, 111(3):385-92, Oct. (The estrous cycle and the olivo-cerebellar circuit, II. Enhanced selective sensory gating of responses from the rostral dorsal accessory olive.) by Smith S.S. and Chapin J.K.

Experimental Brain Research, 111(3):371-84, Oct. (The estrous cycle and the olivo-cerebellar circuit, I. Contrast enhancement of sensorimotor-correlated cerebellar discharge...) by Smith S.S. and Chapin J.K.

Synapse, 24(3):308-11, Nov. (Dual factors controlling activity of nucleus accumbens cell-firing during cocaine self-administration.) by Carelli R.M. and Deadwyler S.A.

Pro. Natl. Acad. Sciences USA, 93(24):13487-93, Nov. (Ensemble codes involving hippocampal neurons are at risk during delayed performance tests.) by Hampson R.E. and Deadwyler S.A.

Journal of Pharmacology & Experimental Therapeutics, 277(1):385-93 Apr. (Dose-dependent transitions in nucleus accumbens cell firing and behavioral responding during cocaine self-administration sessions in rats.) by Carelli R.M. and Deadwyler S.A.

1997

Alcohol. Clin. Exp. Res., 21(2) 368-374 Apr. (Ethanol inhibits single-unit responses in the nucleus accumbens evoked by stimulation of the basolateral nucleus of the amygdala.) by Criado J.R., Lee R-S, Berg G.I. and Henriksen S.J.

Neuron, 18(4):539-37 Apr. (Reconstructing the engram: Simultaneous, multisite, many single neuron recordings.) by Nicolelis M.A., Ghazanfar A.A., Faggin B.M., Votaw S. and Oliveira L.M.

Synapse, 26(1):22_35, May (Single neuronal responses in medial prefrontal cortex during cocaine self-administration in freely moving rats.) by Chang J.Y., Sawyer S.F., Paris J.M., Kirillov A and Woodward D.J.

Brain Research, 754(1-2):12-20 Apr. (Neuronal responses in prefrontal cortex and nucleus accumbens during heroin self-administration in freely moving rats.) by Chang J.Y., Zhang L, Janak P.H. and Woodward D.J.

Pharmacol. Biochem. Behav., Jul;57(3):495-504 (Cellular mechanisms underlying reinforcement-related processing in the nucleus accumbens: electrophysiological studies in behaving animals.) by Carelli R.M. and Deadwyler S.A.

Annual Rev. Neuroscience, 20:217-244 (The significance of neural ensemble codes during behavior and cognition.) by Deadwyler S.A. and Hampson R.E.

Brain Research, Jun 20, 760(1-2):261-265 (Firing rate dependent effect of cocaine on single neurons of the rat lateral striatum.) by Pederson CL, Wolske M, Peoples L.L. and West M.O.

Brain Research, May 23;757(2):280-284 (Operant behavior during sessions of intravenous cocaine infusion in necessary and sufficient for phasic firing of single nucleus accumbens neurons.) by Peoples L.L., Uzwiak A.J., Gee F and West M.O.

Journal of Neurophysiology, 78: 506-510 (Nonlinear Processing of Tactile Information in the Thalamocortical Loop.) by Asif A. Ghazanfar and Miguel A.L. Nicolelis

Proc. Natl. Acad. Sci. USA, Aug. Vol. 94, 9428-9433, (Immediate and simultaneous sensory reorganization at cortical and subcortical levels of the somatosensory system.) by Barbara M. Faggin, Kevin Tri Nguyen and Miguel A. L. Nicolelis

ABSTRACTS USING NB LABS PRODUCTS

SOCIETY FOR NEUROSCIENCE ABSTRACTS, VOLUME 16, 1990

- 105.9 MULTI-CHANNEL SINGLE-UNIT RECORDINGS FROM AWAKE, FREELY MOVING RATS WITH 6-OHDA-INDUCED DAMAGE TO THE DOPAMINERGIC NIGROSTRIATAL PROJECTION.

 S.F. Sawyer, C., Myre, B.N. Lee, B.N. Maddux and D.J. Woodward
- 110.10 ACTIVITY OF NEURONS IN NUCLEUS ACCUMBENS DURING COCAINE SELF-ADMINISTRATION IN FREELY MOVING RATS.

 LY. Chang, S.F. Sawyer, R.-S. Lee, B.N. Maddux and D.J. Woodward
- 176.17 EFFECTS OF SYSTEMIC OF ETHANOL AND BEHAVIOR ON MANY-NEURON ACTIVITY IN RAT NEOSTRIATUM AND NUCLEUS ACCUMBENS DURING LONG

-TERM ON-OFF TREADMILL LOCOMOTOR BEHAVIOR.

R.-S. Lee, B.N. Madux and D.J. Woodward

SOCIETY FOR NEUROSCIENCE ABSTRACTS. VOLUME 17, 1991

- 248.17 MULTI NEURAL RESPONSES IN THE SI AND MI CORTEX DURING LEARNING OF A STIMULUS CUED MOTOR TASK.

 1.K., Chapin and R.T., Mariano
- 248.19 MODELING THE CIRCUIT CHARACTERISTICS WHICH MAY UNDERLIE OSCILLATORY NNPROPERTIES OF THALAMORTICAL NETWORKS.

T. Fisher, A. Gupta, M.A.L. Nicolelis and J.K. Chapin

- 248.20 APPLYING MULTI-SINGLE UNIT RECORDING TECHNIQUES TO THE STUDY OF PLASTICITY AT MULTIPLE LEVELS OF THE RAT THIGEMINAL PATHWAY.

 M.A.L. Nicolelis, R.C.S. Lin and J.K. Chapin
- 482.8 CHRONIC MULTI-CHANNEL SINGLE-UNIT RECORDINGS FROM 6-OHDA- TREATED RATS DURING L-DOPA-INDUCED CIRCLING.

S.F. Sawyer, C.D. Myre and D.J. Woodward

CORRELATION BETWEEN NUCLEUS ACCUMBENS NEURONAL ACTIVITY AND COCAINE SELF-ADMINISTRATION BEHAVIOR IN RATS.

J.Y. Chang, S.F. Sawyer, R.-S. Lee and D.J. Woodward

SOCIETY FOR NEUROSCIENCE ABSTRACTS, VOLUME 18, 1992

- 65.17 OSCILLATORY PROPERTIES OF NEURONS IN A NEWLY DEFINED REGION OF THE PRETECTAL AREA.

 Rowshanak Hashemiyoon and John J. Chapin
- 294.12 CHRONIC ENSEMBLE NEURON RECORDINGS IN RAT NEOSTRIATUM AFTER 6-OHDA: NETWORK PROPERTIES. S.F. Sawyer, A.B. Kirillov, C.D. Myre and D.J. Woodward
- 355.18 ENSEMBLE NEURON ACTIVITY IN MEDIAL FRONTAL CORTEX OF AN AWAKE BEHAVING ANIMAL: ADVANCES IN METHODOLOGY.

J.M. Paris, S.F. Sawyer, A. Kirillov, and D.J. Woodward

- 375.5 ACTIONS OF DRUGS OF ABUSE ON REWARD-RELATED ACTIVITY IN NEURONS OF THE VENTRAL TEGMENTAL AREA AND PREFRONTAL CORTEX IN THE RAT.

 A.E. Kosobud, G.C. Harris and J.K. Chapin
- 438.6 ALTERATIONS IN THE PHYSIOLOGY OF THE ROSTRAL DORSAL ACCESSORY OLIVE (rDAO) ACROSS HORMONE STATES.

Sheryl S. Smith

445.9 FUNCTIONAL SIGNIFICANCE OF ANATOMIC CONNECTIONS BETWEEN CA1 AND CA3
HIPPOCAMPAL CELLS DURING DELAYED MATCH TO SAMPLE BEHAVIOR IN THE RAT.
R.E. Hampson, M.T. Kirby, K.E. Alexander, V.C. King, and S.A. Deadwyler

384.9	THALAMIC RETICULAR NUCLEUS OF THE RAT. T.M. Fisher, M.A.L. Nicolelis, and J.K. Chapin
584.10	MULTIVARIATE STATISTICAL TECHNIQUES ALLOW CHARACTERIZATION OF DISTRIBUTED POPULATION CODES IN SIMULTANEOUSLY RECORDED NEURONAL ENSEMBLES. L. Bacala, M.A.L. Nicolelis, and J.K. Chapin
584.11	DISTRIBUTED PROCESSING OF SOMATIC INFORMATION BY NETWORKS OF THALAMIC CELLS INDUCES TIME- DEPENDENT SHIFTS OF THEIR RECEPTIVE FIELDS. M.A.L. Nicolelis, Rick C.S. Lin, and J.K. Chapin
584.12	SOMATOSENSORY STIMULATION SUPPRESS 8-12 Hz OSCILLATIONS IN THE VENTRAL POSTERIOR COMPLEX OF AWAKE RATS AS PREDICTED BY A COMPUTER MODEL. Amitabha Gupta, Miguel A.L. Nicolelis, and John K. Chapin
656.9	ELECTROPHYSIOLOGICAL RECORDINGS OF NUCLEUS ACCUMBENS NEURONAL ACTIVITY DURING A MODIFIED FR-3 SCHEDULE FOR COCAINE SELF-ADMINISTRATION. D.J. Woodward, J.Y. Chang, and S.F. Sawyer
	SOCIETY FOR NEUROSCIENCE ABSTRACTS, VOLUME 19, 1993
49.2	CHRONIC, SIMULTANEOUS RECORDINGS OF ENSEMBLES OF SINGLE NEURONS ACROSS ALL LEVELS OF THE TRIGEMINAL PATHWAY IN AWAKE RATS. OBSERVING THE FUNCTIONAL DYNAMICS OF A SENSORY PATHWAY AT WORK. M.A.L. Nicolelis, C.S. Lin, and J.K. Chapin
49.3	DEVELOPMENTAL PLASTICITY IN THE RODENT VPM THALAMUS RESEMBLES LONG-TERM THALAMIC REORGANIZATION OBSERVED IN ADULT PRIMATES. D.S. Lin. M.A.L. Nicolelis, M.E. Diamond, and J.K. Chapin
49.4	PHASE RELATIONSHIPS BETWEEN OSCILLATORY DISCHARGES RECORDED SIMULTANEOUSLY AT CORTICAL. THALAMIC AND BRAINSTEM LEVELS. John K. Chapin, and Miguel A.L. Nicolelis
49.5	QUANTIFYING THE CONNECTIVITY PROPERTIES UNDERLYING THE DYNAMICS OF THE RODENT TRIGEMINAL NETWORK. L.A. Baccala, M.A.L. Nicolelis, and J.K. Chapin
215.13	DIFFERENTIAL PHASIC MODULATION OF SHORT AND LONG LATENCY AFFERENT SENSORY TRANSMISSION TO SINGLE NEURONS IN THE VPL THALAMUS IN BEHAVING RATS. H.C. Shin, H.J. Park, and J.K. Chapin
418.4	RESPONSES OF NUCLEUS ACCUMBENS NEURONS TO NOVELTY STIMULI AND HEROIN SELF-ADMINISTRATION IN THE FREELY-MOVING RAT. RS. Lee, S.C. Steffensen, G.F. Koob, R.L. Howard, R. Lintz, G. Berg and S.J. Henriksen
650.8	NEURONAL ENSEMBLES IN RAT NEOSTRIATUM COACTIVATED ACROSS DIFFERENT BEHAVIORS. A.B. Kirillov, S.F. Sawyer and D.J. Woodward
660.6	MODELING OF SPATIAL VS BEHAVIORAL FIRING OF HIPPOCAMPAL COMPLEX SPIKE CELLS. R.E. Hampson, T. Bunn, D.R. Byrd and S.A. Deadwyler
759.6	FIRING PATTERNS OF NUCLEUS ACCUMBENS NEURONS DURING COCAINE SELF- ADMINISTRATION AND APPETITIVE REINFORCEMENT IN RATS. R M Carelli V C King and S A Deadworder.

ENSEMBLE RECORDING IN FRONTAL CORTEX AND NUCLEUS ACCUMBENS IN FREELYMOVING RATS DURING COCAINE SELF-ADMINISTRATION.

J.Y. Chang, J.M. Paris, S.F. Sawyer and D.J. Woodward

759.9

SOCIETY FOR NEUROSCIENCE ABSTRACTS, VOLUME 20, 1994

57.2	NEURONAL RESPONSES IN RAT VIBRISSA CORTEX DURING BEHAVIOR. M.S. Fee and D. Kleinfield
57.19	DECODING SENSORIMOTOR POPULATION CODES USING DISCRIMINANT AND CANONICAL CORRELATION ANALYSIS. John K. Chapin and Miguel A.L., Nicolelis
57.20	NEONATAL IMPAIRMENT OF ACTIVE WHISKER MOVEMENTS DISRUPTS THE SPATIOTEMPORAL ORGANIZATION OF RECEPTIVE FIELDS IN THE RAT SOMATOSENSORY THALAMUS. M.A.L. Nicolelis, R.C.S. LIN and J.K. Chapin
187.7	POPULATION ANALYSES REVEAL THAT RAT HIPPOCAMPUS ENCODES BOTH SPATIAL AND TASK-SPECIFIC INFORMATION DURING DELAYED-NONMATCH-TO-SAMPLE TASKS. R.E., Hampson, D.R. Byrd and S.A. Deadwylet
327.6	NEURONAL ACTIVITIES IN THE STRIATUM DURING PERFORMANCE OF A REACTION-TIME TASK. S.F. Saywet, M.G. Laudach, A.B. Kirtikov and D.J. Woodward
327.7	NEURONAL ACTIVITIES IN BASAL GANGLION AND FRONTAL CORTEX DURING DELAYED MATCH TO SAMPLE TASK IN FREELY MOVING RATS. <u>IY. Chang, M.G. Laubach, A. Kirillov and D.J. Woodward</u>
327.8	ENCODING OF A SEQUENCE OF BEHAVIORAL EVENTS BY NEURONAL ENSEMBLES IN THE STRIATUM. M.G. Laubach, S.F. Sawyer, A.B. Kirillov and D.J. Woodward
332.4	COMPARISON OF HIPPOCAMPAL SINGLE CELL ACTIVITY DURING HIPPOCAMPAL-DEPENDENT AND HIPPOCAMPAL-INDEPENDENT EYEBLINK CONDITIONING. C. Weirs, M.A. Kronforsi and J.F. Dissertoft
338.15	ENSEMBLE NEURAL ACTIVITY IN THE PARAVENTRICULAR NUCLEUS (PVN) OF THE AWAKE RAT: RELATION TO FEEDING CYCLES. J.M., Paris, R.V., Subrahmanyam, A., Kirillov, S.F., Leibowitz and D.J., Woodward
339.7	EFFECTS OF STRESS ON VENTRAL TEGMENTAL UNIT ACTIVITY IN FREELY-BEHAVING RAT. J.W. Smythe and A. Gratton
485.13	SIMULTANEOUS RECORDINGS OF MULTI-SINGLE NEURONAL ENSEMBLES IN THE SUBCORTICAL VISUAL SYSTEM REVEAL PROPAGATION OF OSCILLATORY WAVES. Rowshanak bashemiyoon and John K. Chapin
658.8	NALOXONE FAILS TO BLOCK INHIBITORY EFFECTS OF ETHANOL ON SPONTANEOUS AND AMYGDALA-EVOKED SINGLE UNIT ACTIVITY OF NUCLEUS ACCUMBENS NEURONS. RS. L. L. J. R. Criado, G. I. Berg and S. J. Henriksen
714.5	17B-ESTRADIOL ALTERS SENSORY PROCESSING IN WHISKER RESPONSIVE CELLS OF PRINCIPAL TRIGEMINAL (PrV) AND DORSAL ACCESSORY OLIVARY (rDAO) NUCLEI OF THE RAT. M.C. Kennedy, S.S. Smith M.A.L, Nicolelis and J.K, Chapin
714.6	LOCAL APPLICATION OF ESTRADIOL FACILITATES SYNCHRONIZED RHYTHMIC OLIVARY ACTIVITY. Sheryl S. Smith

SOCIETY FOR NEUROSCIENCE ABSTRACTS, VOLUME 21, 1995

51.4 THE VARIABILITY OF EXTRACELLULAR SPIKE WAVEFORMS IS NOT RANDOM: NEW ALGORITHMS FOR SPIKE SORTING.

P.P. Mitta, M.S. Fee and D. Kleinfeild

51.5 TEMPORAL CORRELATIONS BETWEEN SINGLE UNITS IN SI VIBRISSAL CORTEX AND MYSTACIAL ELECTROMYOGRAPHIC ACTIVITY IN RAT.

M.S. Fee, P.P. Mitra and D. Kleinfeld

51.8	REVERBERATORY INTERACTIONS BETWEEN VPM THALAMUS AND SI CORTEX DURING PROCESSING OF SOMATOSENSORY STIMULI IN AWAKE RATS. J.K. Chapin and M.A.L., Nicolelis
54.1	NEONATAL WHISKER REMOVAL ALTERS ENCODING OF TACTILEINFORMATION IN THE RAT VPM THALAMUS. L.A. Baccala, J.K. Chapin and M.A.L. Nicolelis
54.2	BEYOND THE BARRELS: THE ANATOMICAL AND FUNCTIONALORGANIZATION OF CORTICOFUGAL PROJECTIONS IN THE RAT SOMATOSENSORY SYSTEM. S. Casal, B. Carswell, L.M. Oliveta and M.A.L. Nicloelis
54.3	DISTRIBUTED PROCESSING OF TACTILE INFORMATION BY MULTIPLE CORTICAL AREAS IN THE RAT. A.A. Ghazanfar, B. Faggin and M.A.L. Nicolelis
170.6	HOW ARE BEHAVIORAL EVENTS ENCODED BY SINGLE NEURONS AND NEURAL ENSEMBLES IN THE STRIATUM? M.G. Laubach, A.B. Kirilkov and D.J. Woodward
176.10	CHOLINERGIC AND DOPAMINERGIC MODULATION OF CENTRAL AUDITORY PROCESSING IN A COMPUTER MODEL OF THE CA3 REGION OF THE HIPPO CAMPUS. K.A Flach, G.A. Gerbardt and L.E. Adler
266.3	SPATIOTEMPORAL RESPONSES PROPERTIES OF SUBCORTICAL VISUAL SYSTEM OSCILLATIONS. Rowshanak Hashemiyoon and John K. Chapin
285.6	INCREASED CROSS-CORRELATION OF ACCUMBENS NEURAL ACTIVITY UNIQUE TO COCAINE SELF- ADMINISTRATION IN RATS. R.M. Carelli and S.A. Deadwyler
292.14	RESPONSES OF NUCLEUS ACCUMBENS NEURONS TO HEROIN: SELF-ADMINISTRATION BEHAVIOR, ANTAGONISM BY NALOXONE AND RE-ACQUISITION IN THE FREELY MOVING RATS. RS. Lee, M. Piercy, G.F. Koob and S.J. Henriksen
292.15	ACUTE EFFECTS OF HEROIN AND ETHANOL ON AMYGDALA-DRIVEN NUCLEUS ACCUMBENS (NA∞) NEURONS. <u>I.R. Criado</u> , G.I. Berg, RS. Lee and S.J. Henriksen
292.16	INHIBITION OF VTA INTERNEURONS AND NUCLEUS ACCUBENS NEURONS BY OPIOIDS. S.J. Henriksen, RS. Lee, J.H. Mayer and S.C. Steffensen
348.10	EFFECTS OF A SALT LOAD ON ENSEMBLE UNIT ACTIVITY IN THE PARAVENTRICULAR NUCLEUS (PVN) OF THE AWAKE, BEHAVING RAT. J.M. Paris, R.V. Subrahmanyam, M.F. Callahan and D.J. Woodward
465.8	REAFFERENCE AND RHINENCEPHALIC MARKERS DURING OLFACTORY PERCEPTION IN RATS. L.M. Kay and W.J. Freeman
486.2	ETHANOL ALTERS THE RESPONSE PROPERTIES OF NEURONS IN THE STRIATUM OF THE AWAKE, BEHAVING RAT. P.H. Janak, M.G. Laubach and D.J. Woodward
751.8	ESTRADIOL FACILITATES SYNCHRONIZED OLIVARY OSCILLATIONS DURING WHISKER MOVEMENT IN THE RAT INDEPENDENT OF INPUT FROM THE PRINCIPAL TRIGEMINAL NUCLEUS (PrV) OR THE SPINAL NUCLEUS OF V (SpV) R.J., Markowitz, J.K., Chapin, T.M., Fisher and S.S., Smith
758.14	THE EFFECT OF -THC ON NEURONAL ACTIVITY IN THE FRONTAL CORTICAL-BASAL GANGLIA SYSTEM DURING A DELAYED MATCH TO SAMPLE TASK IN RATS. J-Y. Chang. M.G. Laubach. A.B. Kirillov and D.J. Woodward
759.7	HIPPOCAMPAL CAI SINGLE NEURON ACTIVITY DURING TRACE EYEBLINK CONDITIONING. C. Weirs, M.A. Kronforst and J.F. Disterhoft
815.10	RETRODICTING SENSORY STIMULI AND PREDICTING MOTOR BEHAVIOR FROM NEURAL ACTIVITY. G. Gaal, L.M. Kay and W.J. Freeman

SOCIETY FOR NEUROSCIENCE ABSTRACTS. VOLUME 22, 1996

16.6	SIMULTANEOUS NEURONAL ENSEMBLE RECORDINGS AT MULTIPLE TRIGEMINAL SYSTEM LEVELS: SELECTIVE CORTICAL RESPONSIVENESS TO ACTIVE DISCRIMINATIVE WHISKING. John K. Chapin, Ronald S. Markowitz, Miguel A.L Nicolelis
47.8	SPATIOTEMPORAL REPRESENTATION OF MULTI-WHISKER STIMULI IN THE THALAMOCORTICAL LOOP. A.A. Ghazanfar, L.M.O. Olivetia, V.S. Votaw, and M.A.L. Nicolelis
48.8	IMMEDIATE AND SIMULTANEOUS REORGANIZATION IN THE BRAINSTEM, THALAMUS, AND CORTEX INDUCED BY PERIPHERAL DEPRIVATION. B.M.Faggid, K.T., Nguyen and M.A.L., Nicolelis
74.6	RESPONSES OF NUCLEUS ACCUMBENS AND VTA NONDOPAMINE NEURONS TO HEROIN IN FREELY-MOVING RATS. R.S. Lee, P. Griffin, S.C. Steffensen, S. Casaiman, and S.J. Henriksen
74.7	ENSEMBLE NEURAL ACTIVITY IN THE NUCLEUS ACCUMBENS (NAc) AND PREFRONTAL CORTEX (PFC) OF THE AWAKE RAT DURING FOOD AND WATER REINFORCEMENT, AND HEROIN SELF-ADMINISTRATION. RV Subrahmanyam. JM Paris, J-Y Chang. DJ Woodward
74.16	PHARMACOLOGICAL CHARACTERIZATION OF OPIATE INTERACTIONS WITH NA∞ NEURONS IN VIVO. <u>I.R. Criado</u> , <u>G.I. Berg. R.S. Lee, S.C. Dulawa and S.J. Henriksen</u>
171.19	CORTICOSTERONE MODULATES HIPPOCAMPAL CHOLINERGIC THETA ACTIVITY VIA MINERALOCORTICOID RECEPTORS. D. Murphy, B. Costall and J. W. Smythe
185.4	SINGLE UNIT RESPONSES RECORDED IN THE NUCLEUS ACCUMBENS OF RATS DURING ETHANOL SELF- ADMINISTRATION ARE RELATED TO BOTH OPERANT RESPONDING AND REINFORCER DELIVERY. P.H. Janak and D.J. Woodward
355.1	CORRELATION BETWEEN SINGLE-UNIT ACTIVITY AND THE AUDITORY EVOKED RESPONSE TO PAIRED CLICK STIMULI IN THE RAT. K.A. Flach, R. Johnson, G.M. Rose, G.A. Gerhardt, L.E. Adler and P. Bickford
363.4	ASSOCIATIVE FACTORS CONTROL ACCUMBENS CELL FIRING DURING COCAINE SELF-ADMINISTRATION IN RATS. R.M. Carelli and S.A. Deadwyler
363.6	EFFECTS OF CONTINGENT VS. NONCONTINGENT INTRAVENOUS COCAINE INFUSIONS ON THE FIRING PATTERNS OF INDIVIDUAL NEURONS IN THE NUCLEUS ACCUMBENS OF RATS. L.L. Peoples, A.J. Uzwiak and M.O. West
363.9	SINGLE NEURONAL AVTIVITY IN MESOLIMBIC SYSTEM DURING COCAINE AND HEROIN SELF- ADMINISTRATIONS IN FREELY MOVING RATS. JY. Chang and D.J. Woodward
363.10	PHASIC FIRING PATTERNS RECORDED FROM INDIVIDUAL NUCLEUS ACCUMBENS NEURONS DURING COCAINE APPETITIVE BEHAVIOR. A.J. Uzwiak, M.O. West and L.L. Peoples
420.8	HIGH RESOLUTION IMAGING OF RAT NEOCORTICAL NEUROMS IN VIVOUSING TWO-PHOTON EXCITATION LASER SCANNING MICROSCOPY.
420.9	D.W. Tank, K. Svoboda, R.A. Stepnoski, D. Kleinfeld, W. Denk IN VIVO OPTICAL IMAGING OF DENDRITIC CALCIUM DYNAMICS IN NEOCORTICAL NEURONS UNDER SENSORY STIMULATION. K. Svoboda, W. Denk, D. Kleinfeld, D.W. Tank
422.3	SPATIOTEMPORAL STRUCTURE OF STIMULUS INDUCED ELECTRICAL ACTIVITY IN TURTLE VISUAL CORTEX. IC Prechtl, L.B. Cohen, P.P. Mitta, and D. Kleinfeld
431.7	TIME-FREQUENCY ENCODING TO VARIATIONS IN REACTION-TIME PERFORMANCE BY NEURONAL ENSEMBLES IN THE RODENT STRIATUM AND PREMOTOR CORTEX. Mark G. Laubach and Donald J. Woodward

	DYNAMIC BRAIN IMAGES. P.P. Mitra, B.Pesaran, S. Ogawa, D. Kleinfeld, K. Ugurbil
447.14	DELTA-9-TETRAHYDROCANNABINOL INFLUNCES SEQUENTIAL MEMORY IN RATS PERFORMING A DELAYED-NONMATCH-TO-SAMPLE TASK. Robert F, Hampson, Douglas R, Byrd, Joanne, K, Konstantopoulos, TerenceBunn, and Sam A. Deadwyler
447.15	ENHANCEMENT OF RAT HOPPOCAMPAL ENSEMBLE ACTIVITY BY CX516 PROTECTS AGAINST ERRORS IN SPATIAL DNMS. Sam A. Deadwyler, Douglas R. Byrd, Joanne K. Konstantopoulos, Gareth J.O. Evans, Gary Rogers and Robert E. Hamnson
449.14	VENTRAL TEGMENTAL AREA NON-DOPAMINE NEURONAL ACTIVITY AND RESPONSIVENESS TO ANESTHESIA S.C. Steffensen, S.A. Raymond, RS. Lee, and S.J. Henriksen
453.14	HIPPOCAMPAL CHOLINERGIC BLOCKADE INCREASES ANXIETY IN THE BLACK-WHITE BOX AND SOCIAL I NTERACTION TESTS. J.W. Smythe, D. Murphy, S. Bhatnagar, C. Timothy, and B. Costall
512.2	PROGESTERONE WITHDRAWAL PRODUCES BENZODIAZEPINE IN-SENSITIVITY: A BEHAVIORAL STUDY. M.H. Moran, M. Goldberg, S.J., Wieland, D., Bitran and S.S., Smith
512.3	TOWARD AND ANIMAL MODEL OF OVARIAN HORMONE-RELATED MOOD DISORDERS. Daniel Bitran, Phyllis Renda, Steven M. Solano, and Sheryl S. Smith
631.2	WHAT VISUAL STIMULUS PARAMETERS CONTROL THE AMPLITUDE AND SPATIOTEMPORAL PHASE PATTERING OF OSCILLATIONS IN THE SUBCORTICAL VISUAL SYSTEM? Rowshanak Hashemiyoon and John K. Chapin
638.11	MAPPING ESTRADIOL-SENSITIVE OSCILLATING NEURONAL CLUSTERS WITHIN THE INFERIOR OLIVE. R.S. Markowitz, R.CS. Lin, J.K. Chapin, and S.S. Smith
717.11	SUPPORT FOR THE KINDLING HYPOTHESIS IN MULTIPLE CHEMICAL SENSITIVITY SYNDROME (MCSS) INDUCTION. L.M. Kay
719.4	POPULATION VECTOR ANALYSIS OF THE RELATIVE TIMING BETWEEN MOVEMENT KINEMATICS AND CORTICAL ACTIVITY IN BOTH PRIMARY AND PREMOTOR CORTICES. D.W. Moran, A. Kakavand and A.B. Schwartz
719.5	DYNAMIC CORRELATIONS OF MOTOR CORTICAL ACTIVITY WITH KINETIC AND KINEMATIC PARAMETERS OF HAND MOVEMENT. A.Kakavand, D.W. Moran and A.B. Schwartz
795.3	SIMULATANEOUS POPULATIONS OF SINGLE-CELL ACTIVITY RECORDED BILATERALLY IN PRIMATE MOTOR CORTEX. P.D. Perepelkin and A.B. Schwartz
795.10	LONG-TERM SIMULTANEOUS RECORDINGS OF NEURONAL ENSEMBLES ACROSS MULTIPLE CORTICAL

CHARACTERISATION AND REMOVAL OF RESPIRATORY, CARDIC AND VASOMOTOR OSCILIATIONS IN

AREAS IN BEHAVING PRIMATES.

M.A.L. Nicolelis, B. Carswell, L.M.O. Oliveira, A.A. Ghazanfar, J.K. Chapin, R.C.S. Lin, R.J. Nelson, and

809.23 EFFECTS OF HIPPOCAMPAL MINERALOCORTICOID AND GLUCOCORTICOIDRECEPTOR BLOCKADE ON ANXIETY.

C. Timothy, D. Murphy, B. Costall and J.W. Smythe

Association for Research in Otolaryngology, Midwinter Meeting, 1996

EXAMINING THE STABILITY OF RECORDINGS FROM MULTICHANNEL ELECTRODE ARRAYS IN THE AUDITORY CORTEX.

D.R. Kipke and R.O. Dettloff

438.4

SOCIETY FOR NEUROSCIENCE ABSTRACTS, VOLUME 23, 1997

73.12	UNIQUE DYNAMICAL PATERNS REPRESENT SPECIFIC FEATURES OF VISUAL STIMULI. Rowshanak Hashemiyoon and John K. Chapin
81.6	MULTIPLE SINGLE-UNIT RECORDING IN THE STRIATUM OF FREELY-MOVING RATS: EFFECTS OF 6-OHDA DOPAMINE DEPLETION AND DOPAMINE AGONISTS. L.J.Kish, L.E. Adler, P.C. Bickford, K.A. Flach and G.A. Gerhardt
173.15	NOCICEPTIVE RESPONSES OF ANTERIOR CINGULATE TO THERMAL STIMULI IN FREELY MOVING RATS. M-MBackonja
181.3	SPATIOTEMPORAL ENCODING OF REACTION-TIME PERFORMANCE IN THE CORTICO-BASAL GANGLIA SYSTEM. Mark Laubach and Donald J. Woodward
195.9	EXPECTATION AND RESPONSE OUTCOME SIGNALING IN HIPPOCAMPAL CA3 PYRAMIDAL CELLS DURING OLFACTORY-CUED DNMS PERFORMANCE. S.P. Wiebe and U.V. Staubli
197.11	DISRUPTION OF ENCODING BUT NOT RECOGNITION BY CANNABINOIDS VIA DIFFERENTIAL ACTION ON HIPPOCAMPAL MEMORY CIRCUITS. Robert E. Hampson, Justin Rawley, John D. Simeral, Douglas R. Byrd Jianet K. Brooks and Sam A. Deadwyler
197.12	FACILITATED ENCODING OF TASK RELEVANT EVENTS IN ENSEMBLES OF HIPPOCAMPAL NEURONS BY THE AMPAKINE CX516 (CORTEX PHARMACEUTICALS) S.A. Deadwyler, G.S. Rogers, G.Lynch and R.E. Hampson
205.4	AN APPROACH TO THE ANALYSIS OF SPIKE TRAIN ACTIVITY IN THE MESOLIMBIC SYSTEM DURING A PROGRESSIVE RATIO TASK FOR COCAINE SELF-ADMINISTRATION. A.V. Azarov, J.Y. Chang, P.H. Janak and D.J. Woodward
205.7	TONIC FIRING OF INDIVIDUAL NUCLEUS ACCUMBENS NEURONS RECORDED DURING COCAINE SELF- ADMINISTRATION BEHAVIOR. F.X. Guyette, A.J. Uzwiak, M.O. West and L.L. Peoples
205.8	PHASIC FIRING PATTERNS ON TWO TIME BASES RECORDED FROM INDIVIDUAL NUCLEUS ACCUMBENS NEURONS DURING COCAINE SELF-ADMINISTRATION BEHAVIOR. A.J. Uzwiak, F. Gee, M.O. West and L.L. Peoples
205.9	COMPARISON OF SHORT AND LONG DURATION FIRING OF NUCLEUS ACCUMBENS NEURONS DURING COCAINE SELF-ADMINISTRATION SESSIONS IN RATS. R.M. Carelli and S.A. Deadwyler
310.5	VENTRAL TEGMENTAL AREA NON-DOPAMINE NEURONAL ACTIVITY DURING CORTICAL AROUSAL. RS. Lee, S.C. Steffensen and S.J. Henriksen
399.6	NEURAL ENSEMBLE ENCODING OF TACTILE INFORMATION BY MULTIPLE CORTICAL AREAS IN PRIMATES. M.A.L. Nicolelis, L.M.O. Oliveira, A.A. Ghazanfar, M.G. Shuler, J.K. Chapin, R.J. Nelson, and J.H. Kaas
408.1	ADAPTATION PRODUCES SIMILAR CHANGES IN TASTE RESPONSE PROFILES IN THE NUCLEUS OF THE SOLITAR TRACT AND THE PARABRACHIAL NUCLEUS OF THE PONS IN THE RAT. C.H. Lemon, P.M. Dilotenzo and M.D. Kawamoto
507.6	CORRELATION OF FIRING BETWEEN RAT CEREBELLAR GOLGI CELLS. B.P. Vos. R. Maex. E. De Schutter
533.4	INCREASED BURST FIRING OF VTA NEURONS IN RATS DURING ENTRY INTO A NOVEL ENVIROMENT. <u>A.E.K., Kosobud, S.S. White and G.V. Rebec</u>
552.7	NEURAL POPULATION ACTIVITY IN SENSORIMOTOR CORTEX CAN CONTROL AND EXTERNAL "ARM" MOVEMENT SYSTEM. J.K. Chapin, R.S. Markowitz, K.A. Moxon and M.A.L. Nicolelis
700.2	TACTILE PROCESSING BY THALAMIC NEURAL ENSEMBLES: THE ROLE OF CORTICAL FEEDBACK. A.A. Ghazanfar, D.J. Krupa and M.A.L. Nicolelis
700.3	BEHAVIORAL NODIFICATION OF TACTILE RESPONSES IN THE RAT THALAMOCORTICAL LOOP. Erika E. Fanselow, Metri J. Rosen and Miguel A.L. Nicolelis

700.4	EFFECTS OF NEONATAL UNILATERAL FACIAL NERVE CUT ON TACTILE RESPONSES IN ADULT RAT SI CORTEX. Laura M.O. de Oliveira, Marshall G. Shuler, Suzette G. Casal, Miguel A.L., Niclelis
700.5	ROLE OF SI CORTEX IN RECEPTIVE FIELD REORGANIZATION IN VPM THALAMUS FOLLOWING PERIPHERAL DEAFFERENTATION. D.J. Krupa, AA., Ghazanfar and M. A.L. Nicolelis
700.6	SUBCUTANEOUS PERIORAL INJECTIONS OF CAPSAICIN CAUSE IMMEDIATE REORGANIZATION OF MULTI-WHISKER RECEPTIVE FIELDS IN ANESTHETIZED RATS. S.A. Simon, Donald B. Katz, Psyche Log and Miguel A.L. Nicolelis
806.1	OLFACTORY BULB MITRAL CELL ACTIVITY DURING OLFACTORY DISCRIMINATION AND LEARNING IN THE RAT. L.M. Kay and G. Laurent
913.6	CORTICO-THALAMIC INTERACTIONS IN RESPONSE TO WHISKER STIMULATION IN A COMPUTER MODEL OF THE RAT BARREL SYSTEM. K.A. Moxon and J.K., Chapin
926.7	THE NEURONAL AND BEHAVIORAL CORRELATIONS IN MEDIAL FRONTAL CORTEX AND NUCLEUS ACCUMBENS DURING COCAINE SELF-ADMINISTRATION IN FREELY MOVING RATS. <u>LY. Chang and D.J. Woodward</u>
933.18	NEURONS RECORDED FROM THE AMYGDALA AND NUCLEUS ACCUMBENS OF THE RAT DURING ETHANOL SELF-ADMINISTRATION. P.H. Janak and D.J. Woodward

LARRY ANDREWS 1918 AVE A DENISON, TEXAS 75020



NB LABS HEADSTAGES AMPLIFIER

HD-16

FEATURES

- * JFET Source Follower
- * Low Noise
- * 8 Channel Single or 16 Channel Double
- * DB25 Connector Provided (if required)

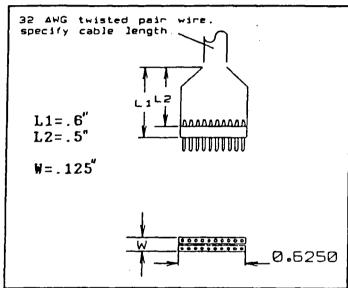
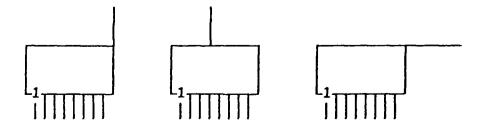


Figure 1. Headstage dimensions.

Headstage can be built 3 ways.



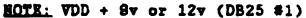
MB Labs 1918 Ave A Denison, Texas 75020

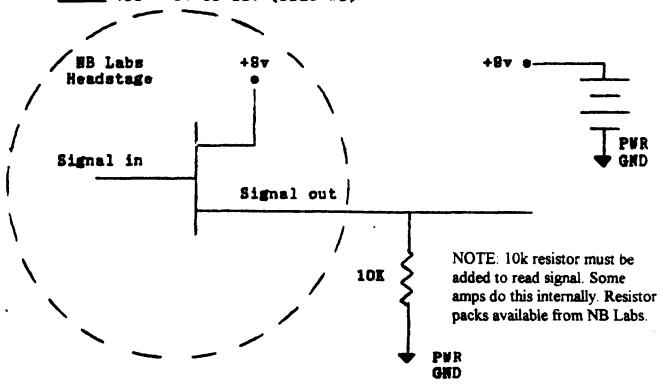
16 CHANNEL JPRT HEADSTAGE

DB25	\$ 'B								
10	11	12	13	14	15	18	17	19	21
oh. g	ch. 10	ch. 11	ch. 12	ch. 13	ch. 14	ch. 15	ch. 16	and 2	et. 2
ch.	ch. 2	ch. 3	ch.	ch. 5	ch. 6	ch. 7	ch.	gnd 1	mt. 1
2	J		5	6	,	8	8	18	20

Ch. 1 - 18 have JFETS.

The ground and the stimulation channels don't have JFETS.





LARRY ANDREWS NB LABS ELECTRODE ARRAY PATTERNS

Each dot represents a 50 micron wire channel and its position in the array. This is not the actual size of the array, just a representation.

 2x3x3 8 Channel	For small areas. Unlike bundles, you know which wire is which channel using this design.
2x4 8 Channel	For small narrow areas. The distance between rows and individual wires can be varied to fit need of the user.
1x8 8 Channel	For thin areas. Also can be cut at an angle.
2x8 16 Channel	For long narrow areas. Each row can be the same length or cut at different lengths or angels.

NB Labs Products

8 CHANNEL ELECTRODES

	Bundles							<u>P/N</u>			
0	Grou	and wire			5		\$40.00*				
0	Both	ground a	and stimu	lation wi	ге		9	SB 104		\$42.00	
	Arra	YS									
0	Grou	and wire						S103		\$50.00	
0	Both	ground a	and stimu	lation wi	re			S104		\$52.00	
	8 CHANNEL CONNECTOR										
	oh. 1	oh. 2	oh. 3	oh.	oh. 8	oh.	oh . 7	ch.	and 1	st.	
	Bon	dles		16 CH	ANNEL	ELECTI	RODES				
0	No g	round or	stim. wir	e				DN101		\$55.00	
0	Grou	ınd wire,	no stim.	wire				DN103		\$ 57.50	
0	Both ground and stim, wires							DN104		\$59.00	
	Arrays										
0	No g	round or	stim. wir	es				D101		\$70.00	
0	Grou	and wires	;					D103		\$72.00	

16 CHANNEL CONNECTOR

D104

\$75.00

Both ground and stim, wires

oh.	ch.	ch.	oh.	oh.	ch.	ch.	ch.	and	et.
1	2	3	4	5		7	8	1	1
ch.	eh.	oh.	oh.	oh.	oh.	ch.	ch.	and	*t.
9	10	11	12	13	14	15	16	2	

<u>PRO</u>	TECTION CAPS and CONNECTORS	<u>P/N</u>	COST
o	Mating male connector - Single	CS101	\$7.5 0
	Double	CD101	\$15.00
	JFET HEADSTAGE		
0	4 Channel (6 pin)+	HS4	\$175.00
0	8 Channel (10 pin**)	HS8	\$295.00
0	16 Channel (Duel 10 pin)	HD16	\$495.00

HEADSTAGE OPTIONS

LED's \$110.00

Copper Shield \$75.00

RP1 - 8 channel resistor pack \$50.00

RP2 - 16 channel resistor pack \$70.00

Headstages have up to 60" of #32 twisted pair wire and optional DB25p connector.

- * All prices are for Stainless Steel 50 micron diameter wire, Teflon coated.
- + 4 channel electrodes are also available. Call for prices.
- ** 10 pin connector, approx. .070" x .625".

LARRY ANDREWS

NB Labs 1918 Ave. A

Denison, Texas

75021

Telephone: (903) 465-2694

Fax: (903) 463-5905

E-mail: nblabslarry@texoma.net