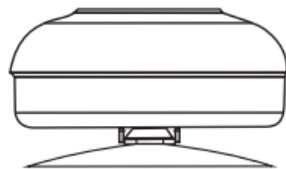


Shenzhen MARK Trading CO.,LTD

## User Manual

IS-894



www.marvo-tech.com

Tel:+86-755-27496655

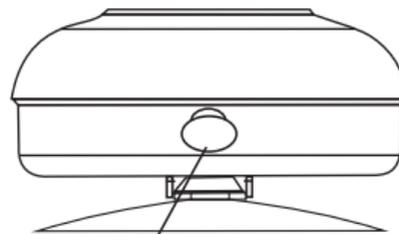
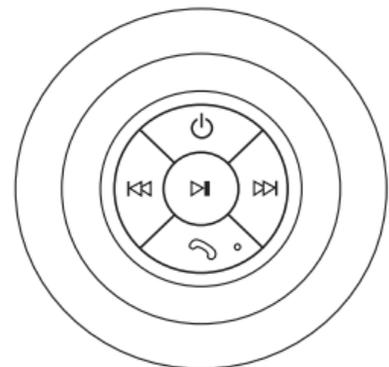
Fax:+86-755-27497699

## Shower Speaker

### Button description

- ⏻ On/Off:To switch on or off the unit
- ⏮ Short press for the previous song,long press for turning down the volume.
- ⏭ Short press for the next song,long press for turning up the volume.
- ☎ Phone:To pick up or hang up a phone call
- ⏸ Play/Pause the music

### Product Overview



DC5V

### Bluetooth Pairing

- Ⓞ When the speaker off state, long press the Switch button(about 3 seconds), will appear blue lights flashing,then enter into the be searched state (remember that the Speaker can be searched by other devices ,when it only in the be searched state.)
- Ⓞ Open the phone's bluetooth and click search for Bluetooth devices, until your mobile phone search to a signal from the speaker, and show the speaker name:2BOOM-BT290
- Ⓞ Click the name of your speaker to connect, when the connection is successful, the speaker indicator light will keep blue (if the older versions of Bluetooth mobile phone prompted for a password, enter0000)At last open the music from your phone and play.
- Ⓞ Once this speaker is paired and connected with your mobile phone,next time when you switch on this speaker,it will connect to your mobile phone automatically as long as the Bluetooth in your mobile phone is on

### Usage Tips

- Ⓞ Make sure your mobile devices are Bluetooth -enabled before using this product.
- Ⓞ Please fully charge the speaker before using it for the first time.
- Ⓞ In order to protect the circuit of this speaker and ensure the long-term performance of the built-in battery, please do not play music while charging.
- Ⓞ The operating range of the speaker may be influenced by obstructions such as walls and pillars. To ensure a stable connection, we recommend avoiding these.

### What's Included

- 1pc Speaker
- 1pc user manual
- 1pc USB Charging cable

### Trouble shooting

Symptoms	Causes	Solutions
Can not switch the speaker on	Battery empty	Charge the battery
Unable to pair the speaker	Speaker is already switched on, and it is not in pairing mode.	Refer to the section of "Pairing 2BOOM-BT290 to mobile phone or other device"

### Technical Specification

Bluetooth Speaker  
Version:VER2.1+EDR  
Power output:3W\*1RMS  
Speaker size: 2" X 1  
Frequency response:200Hz~20KHz  
Built-in lithium battery 300MAH

