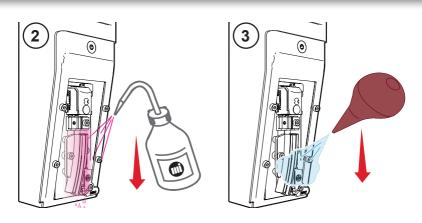
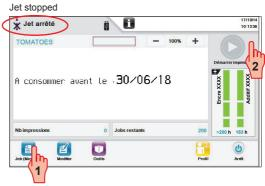
G Head cleaning









When using certain inks or operating the printer in harsh environments (hot and/or dusty environments), you will need to clean the head thoroughly. See user manual or Sheet A47081.



M Head cleaning











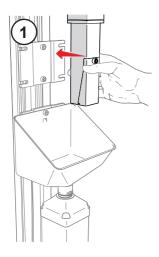


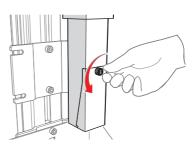
Jet stopped





Only use Markem-Imaje cleaning fluid.

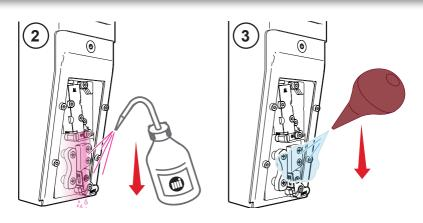


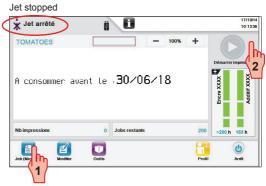






M Head cleaning









When using certain inks or operating the printer in harsh environments (hot and/or dusty environments), you will need to clean the head thoroughly. See user manual or Sheet A47081.



Troubleshooting





Consult the troubleshooting screens (if available)



Acknowledge the fault or alarm









Acknowledge all faults and alarms



Information

S/N: Serial number:		
Additive ref.:		
Ink Ref.:		

For Marking & Coding Equipment. Photographs and drawings are not binding in detail. This document was originally written in French. The French text of this document shall alone be authentic and shall prevail in the event of a dispute. Markem-Imaje reserves the right to modify the specifications of its products without prior notice. Any reproduction, even partial, of this document is prohibited. Translation of the original manual: the original manual (in French) is available on the DVD supplied with the printer.

© 2014 Markem-Imaje All Rights Reserved. English version



the team to trust •••

User Documentation Department

en

10/2014 - A



A48552

www.markem-imaje.com

Markem-Imaje Industries 9, rue Gaspard Monge - B.P. 110 26501 BOURG-LES-VALENCE Cedex - France tel 33 (0)4 75 75 55 00 fax 33 (0)4 75 82 98 32

