

Exit Devices

PRICE LIST 67PHI

EFFECTIVE: JANUARY 1, 2018

dormakaba 🚧





Contents

GENERAL INFORMATION

Terms and Conditions	4
Quoting and Ordering	34
Warranty	6
Return Authorization (RA) - Warranty	37
Return Authorization (RA) - Non Warranty	38
Fulfillment Issues	38
How to Order/Finishes/General Information	7
Forms	39
Special Weights	33

2000 APEX SERIES WIDE STILE DEVICES, TRIMS & OPTIONS	
Rim Devices	8
Surface Vertical Rod Devices	9
Mortise Devices	10
Wood Door Concealed Vertical Rod Devices	13
Concealed Vertical Rod Devices	14

2000 APEX SERIES NARROW STILE DEVICES, TRIMS & OPTIONS	
Rim Devices	11
Concealed Vertical Rod Devices	12
Decorative Levers	15

5000 RELIANT SERIES RELIANT DEVICES, TRIMS & OPTIONS	
Rim Devices	16
Surface Vertical Rod Devices	17

100, 200, 300 OLYMPIAN SERIES OLYMPIAN DEVICES, TRIMS & OPTIONS	
Rim Devices	18
Surface Vertical Rod Devices	19
Mortise Devices	20

ARM-A-DOR®	
Completed Product Assemblies	21
Optional Kits	21
Deadbolts	21

TRIMS - WIDE STILE, NARROW STILE, OLYMPIANPull and Lever Trims22

ELECTRICAL PRODUCTS	
Door Position Monitoring Switch	26
Electric Mortise Lock	26
Exit Alarm Kits	26
Power Supplies, Control Module, Battery Backup	25
Power Transfers	26

ACCESSORIES

Dummy Touchbars, Mortise Lock, Fire Bolt Assembly, Transom Bracket, Tools, Cylinders 24

CONVERSION KITS	
Cylinder Attachment Kits	32
Cylinder Dogging Kits	28
Electric Lock/Unlock Kits	26
ELR Conversion Kits	25
MLR Conversion Kit	25
Monitoring Conversion Kits	25
Q Option Retrofit Kits	25
Shim Kits	28
Trim Conversion Kits	32

27
29
30
31

MISCELLANEOUS	
Accessories	24
Cylinders	24
Mortise Locks	24
Mullions and Fittings	23
Screws and Fasteners	7
Security Screws	7
Sex Bolts	7
Strikes	23



TERMS AND CONDITIONS OF SALE

The terms and conditions contained herein shall govern the sale of all Stanley products located in the Stanley price catalog and/or offered for sale by Stanley Security Solutions, Inc., except for those products as set forth under separate Stanley Value Added Reseller Agreements. The acceptance of any order is expressly made conditional upon your assent to these Terms and Conditions of Sale.

PRICES: Stanley reserves the right, in its sole discretion, to change or amend its price list (including, but not limited to, adding or removing Products from the price list), and standard terms and conditions of sale as contained in its catalogs, price list or published sales policies, without incurring any liability whatsoever to its Customer or others. All orders will be filled at the Stanley List Price in effect at the time of order placement. All prices are subject to change without notice and are not guaranteed.

TAXES: List prices do not include federal, state or local taxes.

ORDERS: No order for Products shall be deemed to have been accepted by Stanley until written notice of its acceptance is received by the Customer from Stanley via an order acknowledgement. Stanley reserves the right, in its sole discretion, to decline to accept any order. Purchase Orders will bind Stanley only to the extent accepted by Stanley's written confirmation or delivery.

Stanley will attempt to fill orders in the order in which they are received, subject to prior orders. However, Stanley reserves the right to allocate orders or fill an order or orders ahead of prior orders, if, in its judgment, the facts warrant such a change.

Any additional provisions in a Purchase Order, including any pre-printed terms, shall be void and not binding on Stanley, unless expressly accepted by Stanley. For greater certainty, the acceptance by Stanley of a Purchase Order shall not be deemed acceptance of the additional terms of such Purchase Order.

Stanley will accept orders via phone, email, fax or courier. Stanley will send out an order acknowledgement for all orders received via email, phone or fax.

Note: Receipt or possession of this price catalog does not grant approval to quote or purchase Stanley products. Please contact your Stanley Sales Representative for further details.

KEYING SYSTEM ORDERS: All orders of keying systems specifying delayed fulfillment must be fulfilled within twelve (12) months of the order date. Said request for fulfillment must include complete keying instructions for the order to be acknowledged with an estimated delivery date. Failure to properly request fulfillment of the order within twelve (12) months of the order date will make the order void and nonrefundable.

SPECIAL ORDERS: Any modification to a standard product configuration is considered a special order. No credits will be issued for returned special orders unless authorized by Stanley Customer Service.

INCOMPLETE ORDERS: An incomplete order is one that is not fully specified according to the appropriate nomenclature required for that product. Any incomplete order will not be entered and will be referred to the appropriate Stanley Sales Representative for resolution.

SAMPLES: Please contact your local Stanley Sales Representative for sample requests.

MINIMUM CHARGE: The expense of handling an order necessitates a minimum charge of \$50.00 net per invoice.

CREDIT LIMITS: Stanley's policy is to extend Net 30-day terms/open account combined with a credit line based on financial capacity. For all accounts Stanley requires a Credit Application and Sales Tax Exempt Certificate (if applicable). Stanley evaluates traditional sources of credit information: D&B, trade and bank references, financial information, and business plans. The supply of credit herein shall be at the discretion of Stanley. If available information and/or financial circumstances will not support open accounts terms, Stanley offers Cash in Advance and Credit Card (MasterCard or VISA) terms. Stanley performs periodic reviews of credit lines and terms of payment and may request updated financial information.

Stanley reserves the right to withhold delivery of Product if Customer does not meet Stanley's credit requirements for the amount of Product ordered, or the amount of Product which remains unpaid (whether or not overdue) exceeds the limit established by Stanley for Customer. Customer shall provide, at Stanley's request, an acceptable letter of credit or guarantee or security in a form and amount determined by Stanley.

If Customer shall become overdue on its account or otherwise defaults in any payment to Stanley or if its financial condition shall at any time appear inadequate to warranty further shipment on an open account basis, Stanley shall have the right, without liability, to refuse to accept any or all orders, to cancel any and all orders, to delay shipments, or to require advance payment before accepting or shipping any orders. All orders and all shipments are subject to approval by the Stanley Credit Department.

PAYMENT TERMS: Stanley standard payment terms are 2% 15, net 30 days from date of invoice.

Effective September 28, 2014, a \$45.00 convenience fee will apply to all payments made by Credit Card towards open invoices on your account. You may choose to pay by credit card by reaching out to your Credit Analyst directly in order to process payment. You can avoid paying the \$45.00 convenience fee by enrolling and paying open invoices via Billtrust Invoice Gateway (https://secure.billtrust.com/stanleymechanical/ig/signin) with an ACH Payment (bank transfer from checking or savings account) free of charge. Payments by check, or money order should continue to be sent directly to the remit-to address noted on invoices.

Stanley shall be entitled to charge and Customer shall pay interest on overdue invoices at the rate of two percent (2%) per month calculated from the date of the invoice to the date of payment, including any attorney fees incurred by Stanley resulting from the collection of such overdue payment. Customer shall pay all sums owing to Stanley without any deduction or abatement and Customer shall have no right of set-off.

In the event that Customer disputes any portion of the payment due, Customer shall be obligated to pay the balance which is not the subject of dispute.

Without limiting any other rights it may have under these terms of sale and applicable law, all of Stanley's obligations under this Agreement, including obligations of supply, or any Purchase Order, can be suspended or cancelled should Customer be delinquent in making payment for previously shipped Products.

October 2015



TERMS AND CONDITIONS OF SALE (continued)

INTERNATIONAL SALES:

International Resellers located outside of the United States of America who place orders are subject to and must pay by (1) Cash in Advance, (2) Confirmed Irrevocable Letter of Credit, (3) Standby Letter of Credit.

All international shipments shall be FCA (Incoterms 2010) from Stanley's facility in Indianapolis, Indiana USA. Stanley shall be deemed to have delivered all Products and related goods when such are put in the custody of a carrier at Stanley's plant or warehouse above, at which time all title and risk of loss or damage shall pass to Customer.

SHIPPING/FREIGHT: All Products shall be shipped FOB Origin domestic or FCA International (INCOTERMS 2010) from Stanley's facility in Indianapolis, Indiana USA. Stanley shall be deemed to have delivered all Products and related goods when such are put in the custody of a carrier at Stanley's plant or warehouse above, at which time all title, risk of loss or damage shall pass to Customer. All shipments will be made in accordance with the preferred routing, carrier assignments, and operational guidelines of Stanley. Customer shall bear all costs of freight, insurance and associated costs and shall make all arrangements for same.

Single or combined shipments including Stanley lock sets, exit devices, hinges and door closers will be considered for free freight with orders at or above \$5000 net (product combination must be on same purchase order). Orders less than \$5,000 will be shipped freight prepaid with shipping cost added to the invoice, including a nominal freight charge to be determined by Stanley at time of shipping.

Hinge only orders will be considered for free fright with orders at or above \$750 net. Orders less than \$750 will be shipped freight prepaid with shipping cost added to the invoice, including a nominal freight charge to be determined by Stanley at time of shipping.

These freight terms apply only to a single destination within the contiguous United States.

Should a shipment qualify for one of Stanley's free freight programs, the Products shall be shipped FOB Origin domestic (with exception to prepaid freight) or FCA International (INCOTERMS 2010) (with exception to prepaid freight) from Stanley's facility in Indianapolis, Indiana USA.

DELIVERY: Orders shall be acknowledged and given a scheduled delivery date based on estimated manufacturing lead times. Manufacturing lead time will begin once all information is received to process an order. Delivery dates given by Stanley as part of order acknowledgment for accepted orders for Products or related goods will be honored by Stanley on a best effort basis. Shipping dates shown on order acknowledgments are based upon Stanley's estimate and cannot be guaranteed. Stanley will not be liable for any loss or damage resulting from delay in filling orders, including any direct or consequential loss or damage. Stanley reserves the right to make partial shipments unless the order specifies otherwise.

CHANGES/CANCELLATIONS: After orders are entered for manufacturing, changes or cancellations cannot be accepted without Stanley written permission, and may be subject to a change or cancellation charge equivalent to 30% of the purchase price.

Orders for special and/or custom designed goods not immediately saleable to another customer are not changeable, cancelable, or returnable.

RETURNED GOODS: Stanley Customer Service MUST authorize all warranty and non-warranty related returns. Requests for returns can be initiated by submitting an email to BAS-rgacreditgrp.us@dormakaba.com. Only goods with an invoice date of less than one (1) year will be considered for a non-warranty related return and product must be returned in original packaging and in a resalable condition. All material returned to Stanley, regardless of the reason, must have a correct RA number applied to the outside of the shipping carton. A restocking charge of 30% of the purchase price will be applied to the Customer's account except for warranty returns. Transportation charges of returned goods must be prepaid by Customer. All goods must be returned within sixty (60) calendar days of RA issue date. Product not returned in salable condition or after sixty (60) days of the RA issue date is subject to disposal by Stanley with no credit issued.

Stanley cannot authorize the return of discontinued product. Under no circumstances will special order items be accepted for return, unless covered by warranty.

EXPORT REGULATIONS: Customer agrees to conform to, and abide by, the export laws and regulations of the US, including, but not limited to, the Export Administration Act of 1979 as amended and its implementing regulations. Diversion contrary to US laws and regulations is prohibited.

MASTERKEYING: Stanley Masterkey Code and Masterkey Service Policy can be found at www.bestaccess.com.

LIMITED WARRANTY: The terms and conditions outlined above are subject to Stanley's Limited Warranty, which is included in the Stanley Price Catalog and is incorporated herein by reference. Upon return of a defective product, Stanley shall either repair or replace the product, in its sole discretion, in accordance with our standard warranty

EXCEPT AS SET FORTH HEREIN, STANLEY MAKES NO WARRANTIES, EXPRESSED OR IMPLIED, AND BUYER ACKNOWLEDGES THAT NO REPRESENTATIONS, WARRANTIES, PROMISES OR STATEMENTS HAVE BEEN MADE BY STANLEY, WITH RESPECT TO THIS PRODUCT, OR ANY PART OR PORTION THEREOF. IN ADDITION, STANLEY MAKES NO WARRANTY OF MERCHANTABILITY OF THIS PRODUCT OR ANY PART OR PORTION THEREOF, FOR ANY PURPOSE, NOR ANY WARRANTY WHICH EXTENDS BEYOND THE DESCRIPTION ON THE FACE HEREOF. STANLEY SHALL NOT, IN ANY EVENT, BE LIABLE FOR ANY CONSEQUENTIAL OR INCIDENTAL DAMAGES SUFFERED BY BUYER OR ANYONE CLAIMING BY, THROUGH OR UNDER BUYER, AS A RESULT OF THE CONDITION OF THIS PRODUCT, OR ANY PART OR PORTION THEREOF, AND THERE ARE NO ORAL OR WRITTEN UNDERTAKINGS OR AGREEMENTS OF ANY TYPE PROVIDED BY STANLEY EXCEPT AS EXPRESSLY SET FORTH HEREIN. SOME STATES DO NOT ALLOW LIMITATIONS ON HOW LONG AN IMPLIED WARRANTY LASTS OR PROHIBIT THE EXCLUSION OR LIMITATION OF INCIDENTAL OR CONSEQUENTIAL DAMAGES, SO THE ABOVE LIMITATION AND EXCLUSIONS MAY NOT APPLY IN YOUR STATE.

GOVERNING LAW: These Terms and Conditions of Sale and any subsequent sales agreements between Stanley and Customer shall be construed in accordance with the laws of the State of Indiana. The United Nations Convention on Contracts for the International Sale of Goods shall not apply to this Agreement.

October 2015



WARRANTY

What is Covered: Stanley Security Solutions, Inc. ("Stanley") warrants that all Products manufactured by Stanley and sold under its trade name "PRECISION HARDWARE" are free of defects in materials and workmanship as outlined below. The sole and exclusive liability of Stanley under this warranty is limited to the repair or replacement of any Product or component part covered by the warranty at the sole discretion of Stanley.

Who is Covered: This warranty is extended only to Stanley's distributors of products and the end user who purchases products for purposes other than resale (collectively, "Purchaser").

Hardware Warranty Period:

- Apex, Arm-A-Door, Reliant, Olympian Series (3, 4, 5R Exit Devices) mechanical products shall be warranted for five (5) years from the date of sale.
- Apex, Arm-A-Door, Reliant, Olympian Series (3, 4, 5R Exit Devices) electrical products shall be warranted for one (1) year from the date of sale
- RM Mullions (811 & 822 Series) shall be warranted for five (5) years from date of sale.
- Finishes shall be warranted for three (3) years from the date of sale excluding US10B/613 "Oil Rubbed Bronze" finish.

Stanley Wi-Q[™] Technology and B.A.S.I.S. Software:

.

- Stanley warrants that all software shall be free from defects in materials and workmanship and will function in substantial accordance to the specifications for a period of one (1) year from the date of installation.
- Specific Limitations:
 - This warranty does not cover any post-sales technical support under the following circumstances: 0
 - Problems caused by misuse of software or hardware
 - . Failure to provide a network connection or site phone line for a modem connection, if deemed necessary by Stanley
 - Technical support for network software products
 - Technical support for software installed on computer hardware or computer operating system that is no longer . commercially available for purchase.

Warranty Claims: Any Products believed to be defective as covered by this warranty may not be returned without prior written Returned Materials Authorization (RMA) from Stanley Product Support (800) 392-5209 covering specific items and quantities within thirty (30) days from the discovery of the alleged defect(s). Stanley will inform the purchaser where to ship said Product(s), shipping charges prepaid by you, for examination. In the event such examination reveals a defect covered by this warranty; Stanley will, at its sole option, repair or replace the Product, and return it or its replacement to the purchaser, with charges only for shipping.

Exclusions: This warranty specifically excludes, and Stanley shall not be held responsible for the following: a) COSTS ASSOCIATED WITH INSTALLING, REMOVING OR REINSTALLATION OF THE PRODUCT.

- Damage caused by Product malfunction or failure attributable to acts of God. b)
- Improper use or installation. C)
- d) Poor or no maintenance.
- Work performed by someone other than an Authorized Stanley technician. e)
- f) Failure to follow Stanley's operating instructions or environmental specifications.
- Incorrect application, modification, vandalism, erosion or corrosion, shipping and/or handling, improper storage, accident, misuse, abuse or g) any other cause not within the control of Stanley.
- This warranty is void if any modification is made to the warranty product, regardless of whether the modification causes or contributes to the h) alleged defect. All modifications are made at the risk and expense of the party making the modifications.
- Stanley shall not be liable for any repairs, replacements, or adjustments to the product or any costs of labor performed by the Purchaser or i) others without Stanley's prior written approval.
- Stanley provides no warranty or guarantee that its cores and/or cylinders will function properly or be mechanically compatible with products i) not manufactured by Stanley.
- The US10B/613 finish is considered to be a living finish that will change over time with use and age and is expressly excluded from this k) warranty. The finish changes that occur are indicative of normal wear and tear and reflect the essence of a living finish. The finish changes are not considered manufacturing defects and are not covered by this warranty.

Third Party Warranty: Except as otherwise provided above, Stanley makes no warranty, express or implied, with regard to third party hardware or software and expressly disclaims the implied warranties or conditions of merchantability or merchantable quality, fitness for a particular purpose, title, infringement and those arising by statute or otherwise in law. Customer's sole recourse for warranty claims is with the manufacturer of the Product. However, Stanley agrees to pass through any third party warranty that Stanley receives from the manufacturer of the Products to Purchaser. The extent of any third party warranty details, terms and conditions, remedies and procedures may be expressly stated on, or packaged with, or otherwise accompanying the Products.

LIMITATION OF WARRANTIES: THIS WARRANTY IS GIVEN EXPRESSLY AND IN PLACE OF ALL OTHER WARRANTIES, EXPRESS OR IMPLIED, INCLUDING ANY IMPLIED WARRANTIES OF MERCHANTABILITY OR FITNESS FOR PARTICULAR PURPOSE. THERE ARE NO UNDERSTANDINGS, AGREEMENTS, REPRESENTATIONS, OR WARRANTIES NOT SPECIFIED HEREIN.

STANLEY SHALL NOT, IN ANY EVENT, BE LIABLE FOR ANY CONSEQUENTIAL, INCIDENTAL, INDIRECT, SPECIAL OR PUNITIVE DAMAGES SUFFERED BY PURCHASER OR ANYONE CLAIMING BY, THROUGH OR UNDER PURCHASER, AS A RESULT OF THE CONDITION OF THIS PRODUCT, OR ANY PART OR PORTION THEREOF.

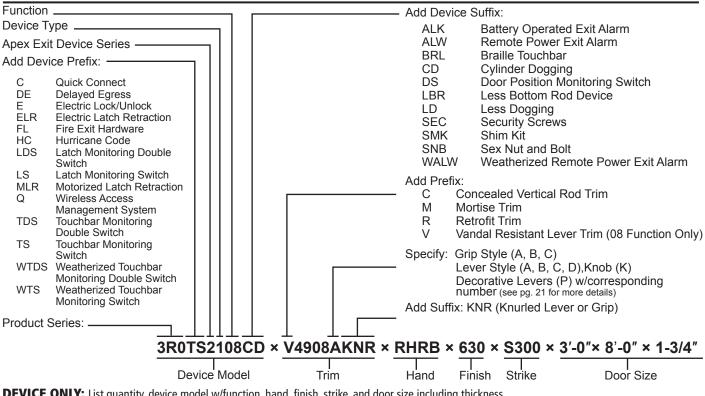
SOME STATES DO NOT ALLOW LIMITATIONS ON HOW LONG AN IMPLIED WARRANTY LASTS OR PROHIBIT THE EXCLUSION OR LIMITATION OF INCIDENTAL OR CONSEQUENTIAL DAMAGES, SO THE ABOVE LIMITATION AND EXCLUSIONS MAY NOT APPLY IN YOUR STATE.

THIS WARRANTY IS GOVERNED BY THE LAW OF THE STATE OF INDIANA WITHOUT REGARD TO ITS CONFLICTS OF LAW PRINCIPLES. STANLEY AND PURCHASER AGREE THAT THE UNITED NATIONS CONVENTION ON CONTRACTS FOR THE INTERNATIONAL SALE OF GOODS SHALL NOT APPLY TO SALE OF THE PRODUCTS COVERED BY THIS WARRANTY.



How to Order / Finishes / General Information

HOW TO ORDER



DEVICE ONLY: List quantity, device model w/function, hand, finish, strike, and door size including thickness. Note: For greater exit device mounting heights, see extended bottom rods (pages 35, 36, 37 & 38)

FINISHES

For standard finishes in each series, see individual product pages. For other finishes, consult factory.

BHMA	US	DESCRIPTION
600*	USP	Primed for Paint
605	US3	Bright Brass, Clear Coated
606	US4	Satin Brass, Clear Coated
612	US10	Satin Bronze, Clear Coated
613	US10B	Satin Bronze, Oxidized, Oil Rubbed
625	US26	Bright Chrome Plated
626W		Weatherized Satin Chrome
628	US28	Satin Aluminum, Clear Anodized
630	US32D	Satin Stainless Steel
630AM		Satin Stainless Steel with
		UltraShield™ Antimicrobial coating
689*		Aluminum Paint / Powder Coat
695*		Dark Bronze Paint / Powder Coat

UltraShield[™] Antimicrobial finish coating option available to Apex Exit Devices & Trims. 630AM list price add \$65.00 Exit Devices, \$26.00 Trims

SPLIT FINISHES

When split finish is specified, the finish listed first is for outside trim. To obtain proper list price, add "Device Only" price (see specific device page), to appropriate "Trim" price (pag. 29). *Mullion finishes 689 & 695 finishes for Reliant series exit devices.

DEVICES FOR DOOR WIDTHS

Stock Size for 3'-0" or 4'-0" wide door is available for all series of devices. Stock Size for 2'-0" to 2'-6" wide door is also available for

Apex wide stile only. At customers request, 10 or more devices of any one door width will be cut at the factory free of charge. For factory cutting of less than 10 devices of any one size, add \$24 list per device cutting charge. Factory cutting of custom sizes for Reliant series exit devices not available.

DOOR THICKNESS

Rim and Surface Vertical Rod exit device accommodates doors ranging from 1 3/4"- 2 1/4" Mortise and Concealed Vertical Rod exit devices accommodate 1 3/4" thick doors. For applications exceeding the door thickness referenced above, please consult Product Support. Additional charges will apply.

FASTENERS

Furnished standard with machine screws and full thread wood/sheet metal screws. Specify Sex Nuts and Bolts "SNB" where recommended or required by the door manufacturer.

SEX NUTS & BOLTS (Not furnished standard)

1/4-20 Thread - When used with top & bottom

surface vertical rod latches: (Part # 02399-91 x Finish).

10-24 Thread – When used with end cap bracket, active case and rod guides: (Part # 02408-91 x Finish). If Sex Nuts and Bolts are required, see individual device pages for quantity required and pricing. To order separately, specify "SNB" × Finish. List price \$12 each.

SECURITY SCREWS

All exposed screws will be Torx[®] pin tamper resistant machine screws. Specify "SEC" Security Screws. If Security Screws are specified see individual device pages for the price.



2100 3R0 – Apex Rim – Reversible, Wide Stile

	OUT	SIDE FUNCTION	DEVICE × TRIM	628	606, 612 613, 630	626W Weatherized	605 625
	PUL	L TRIM:					
l Trim:	01	Exit only, cover plate	2101 × 1701	1326	1528	1672	1709
	02 03	Exit only, dummy trim Key retracts latchbolt	2102 × 1702A 2103 × 1703A	1479	1681	1825	187
	05 15	Key controls thumb piece Thumb piece always active	2105 × 1705A 2115 × 1715A	1583	1785	1929	197
	LEV	(Devices with 2000C Series Trim are the same price) ER/KNOB TRIM:	_		-	-	
	01	Exit only, cover plate	2101 × 4901	1371	1573	1717	175
	02 03	Exit only, dummy trim Key retracts latchbolt	2102 × 4902A 2103 × 4903A	1677	1879	2023	213
er/Knob	08 08	Key controls lever/knob Key controls lever	2108 × 4908A 2108 × V4908A	1791	1993	2137	225
Trim:	14 10	Lever/knob always active Inside key controls lever/knob	2114 × 4914A 2110 × 4908A				
D	10	Outside key retracts latchbolt Inside key controls lever/knob	2110 × V4908A 2110 × 4914A	2106	2309	2479	259
		/ICE ONLY:					
		01, 02, 03, 05, 08, 14, 15	21, 2101, 2102, 2103*, 2105, 2108, 2114, 2115	1220	1422	1566	156
		*2103 Device × Cylinder Only Application includes Cylinde	er Attachment Kit "CA-03"				
	E	Elec. Device Electric Lock/Unlock Outside Trim	E2103 × 4908A E2103 × V4908A	2350	2552	2696	281

PREFIX	(ADD TO DEVICE #)	ADD	SUFFIX	(ADD TO DEVICE #)	ADD		
С	Pre-Terminated Quick Connect Plug **	N/C	ALK	Exit Alarm: battery operated kit (9V battery included)	580		
DE	Delayed Egress: REQUIRES PS161-6 Power	Supply 1618	ALW	Exit Alarm: remote power kit (12 or 24 VDC)	580		
DE	(page 31)	1010	BRL	Braille Touchbar	97		
Ε	Electric Lock/Unlock with Lock/Unlock mon (see above)	toring _	CD	Cylinder Dogging: 1-1/4" Mortise Cylinder not included	87		
	Electric Latch Retraction: REQUIRES ELR150	Series	DS	Door Position Monitoring Switch	121		
ELR	Power Supply (pg. 32)	809	LD	Less Dogging	38		
HC	Hurricane Code Device	38	SEC	Security Screws	50		
LDS	Latchbolt Monitoring Double Switch	280	SNB	Sex Nut and Bolt (6 req'd) without Trim	72		
LS	Latchbolt Monitoring Switch	230	SNB	Sex Nut and Bolt (2 req'd) with Trim	24		
MLR	Motorized Latch Retraction	900	WALW	Weatherized Exit Alarm:	754		
Q	Wireless Access Management System	489	VVALVV	Remote power (24 VDC)			
TDS	Touchbar Monitoring Double Switch	280	Device	for Retrofit Applications prefix Trim with the letter "R"			
TS	Touchbar Monitoring Switch	230	(e.g. R4				
WTDS	WeatherizedTouchbar Monitoring Double S	witch 406	Devices	are priced less cylinders. If cylinder is required please se	ρ		
WTS	Weatherized Touchbar MonitoringSwitch	325		rs on pg. 30.	C		
OTES	• UltraShield [™] Antimicrobial finish coating	option available to Apex Ex	• Devices	for 3'-0" door are furnished standard.			
01201	Devices & Trims.			; for 2'-6" & 4'-0" doors are available at no extra charge.			
	- 630AM list price for Exit Devices	Add 65.00	** See St	anley Hinges & Door Accessories price book for Wire Har	ness pro		
	- 630AM list price for Trims	Add 26.00		ty is voided for Non-weathered electrical options used or d to the elements	applica		

Specify: Device No. with options \times Trim \times Hand \times Finish \times Door Width, Height and Thickness.



2200

3R0 – Apex Surface Vertical Rod – Reversible, Wide Stile

-

	OUTS	SIDE FUNCTION	DEVICE × TRIM	628	606, 612 613, 630	626W Weatherized	605 625
	PUL	L TRIM:					
Pull Trim:	01	Exit only, cover plate	2201 × 1701	1863	2076	2240	2277
	02	Exit only, dummy trim	2202 × 1702A	2016	2229	2393	2438
	03	Key retracts latchbolt	2203 × 1703A	2010	2229	2395	2430
\bigcirc	05	Key controls thumb piece	2205 × 1705A	2120	2333	2497	2543
	15	Thumb piece always active	2215 × 1715A	2120	2555	2497	2343
		(Devices with 2000C Series Trim are the same price)					
5	LEV	ER/KNOB TRIM:					
	01	Exit only, cover plate	2201 × 4901	1908	2121	2285	2320
	02	Exit only, dummy trim	2202 × 4902A	2214	2427	2591	2705
	03	Key retracts latchbolt	2203 × 4903A	2214	2427	2331	2705
9	08	Key controls lever/knob	2208 × 4908A				
Lever/Knob	08	Key controls lever	2208 × V4908A	2328	2541	2705	2821
Trim:	14	Lever/knob always active	2214 × 4914A				
9	DE\	/ICE ONLY:					
3		01, 02, 03, 05, 08, 14, 15	22, 2201, 2202, 2203*, 2205, 2208, 2214, 2215	1757	1970	2134	2134
E		* 2203 Device × Cylinder Only Application includes Cylinde	er Attachment Kit "CA-03"				
	E	Elec. Device (see above)	E2203 × 4908A	3117	3330	3494	3610
	FL	Fire Rated Hardware Specify prefix "FL" (e.g. FL2103)	Dogging option NOT availa	ble		Add	180.00

Options

PREFIX	(ADD TO DEVICE #)	ADD
С	Pre-Terminated Quick Connect Plug **	N/C
DE	Delayed Egress: REQUIRES PS161-6 Power Supply (pg. 32)*	1618
ELR	Electric Latch Retraction: REQUIRES ELR150 Series Power Supply (pg 23)	809
HC	Hurricane Code Device	38
LS	Latchbolt Monitoring Switch	230
MLR	Motorized Latch Retraction	900
Q	Wireless Access Management System	489
TDS	Touchbar Monitoring Double Switch	280
TS	Touchbar Monitoring Switch	230
WTDS	Weatherized Touchbar Monitoring Double Switch	406
WTS	Weatherized Touchbar Monitoring Switch	325
NOTEC.	a Ultra Chield TM Antingiana hiel finish as ating antion avail	ما ما ما

- **NOTES:** UltraShield[™] Antimicrobial finish coating option available to Apex Exit Devices & Trims.
 - Add 65.00 - 630AM list price for Exit Devices
 - 630AM list price for Trims Add 26.00
 - Devices for Retrofit Applications prefix Trim with the letter "R" (e.g. R4908A).
 - Devices are priced less cylinders. If cylinder is required please see cylinders on pg. 30.
 - Devices for 3'-0" door are furnished standard.
 - Devices for 2'-6" & 4'-0" doors are available at no extra charge.
 - Top Rod for 7'-0" high door is furnished standard.

SUFFIX	(ADD TO DEVICE #)	ADD					
ALK	Exit Alarm: battery operated kit (9V battery included)	580					
ALW	Exit Alarm: remote power kit (12 or 24 VDC)	580					
BRL	Braille Touchbar	97					
CD	Cylinder Dogging: 1-1/4" Mortise Cylinder not included	87					
DS	Door Position Monitoring Switch	121					
LBR	Less Bottom Rod (no extra charge)	-					
LD	Less Dogging	38					
SEC	Security Screws	50					
SNB	SNB Sex Nut and Bolt (10 req'd - not including rod guides) without Trim	120					
SNB	SNB Sex Nut and Bolt (8 req'd - not including rod guides) LBR Device without Trim	96					
SNB	SNB Sex Nut and Bolt (6 req'd - not including rod guides) with Trim	72					
SNB	SNB Sex Nut and Bolt (4 req'd - not including rod guides) LBR Device with Trim	48					
TMB	Transom Bracket	61					
WALW	Weatherized Exit Alarm: remote power (24 VDC)	754					
 Top Rod for 8'-0" to 12'-0" high door is available at no extra charge. (See catalog for fire rating). Warranty is voided for Non-weathered electrical options used on applications exposed to the elements * Rod and Latch Guards provided by others ** See Stanley Hinges & Door Accessories price book for Wire Harness product 							

SPLIT FINISHES: When split finish is specified, the finish listed first is for outside trim. To obtain proper list price, add "Device Only" price to appropriate "Trim" price.

Specify: Device No. with options × Trim × Hand × Finish × Door Width, Height and Thickness.





Ontion

2300 3R0 – Apex Mortise - Handed, Wide Stile

	OUTSIDE FUNCTION	DEVICE × TRIM	628	606, 612 613, 630	626W Weatherized	605 625
	PULL TRIM:					
ull Trim:	01 Exit only, cover plate	2301 × 1701	1832	2047	2207	2244
	02 Exit only, dummy trim	2302 × 1702A	1985	2200	2360	240
3	03 Key retracts latchbolt	2303 × 1703A	1905	2200	2500	240
3	05 Key controls thumb piece	2305 × M1705A	2000	2204	2464	251
	15 Thumb piece always active	2315 × M1715A	2089	2304	2464	251
	(Devices with M2000C Series Trin	n are the same price)				
5	LEVER/KNOB TRIM:					
	01 Exit only, cover plate	2301 × 4901	1877	2092	2252	2287
	02 Exit only, dummy trim	2302 × 4902A	2183	2398	2558	267
	03 Key retracts latchbolt	2303 × M4903A	2105	2390	2330	2072
8	08 Key controls lever/knob	2308 × M4908A				
ever/Knob	08 Key controls lever	2308 × VM4908A	2297	2512	2672	2788
Trim:	14 Lever/knob always active	2314 × M4914A				
9	10 Inside key controls lever/knob	2310 × M4908A				
3	Outside key retracts latchbolt	2310 × VM4908A	2612	2828	3014	3130
	10 Inside key controls lever/knob	2310 × M4914A				
G	DEVICE ONLY:					
	01, 02, 03, 05, 08, 14, 15	2301, 2302, 2303*, 2305, 2308, 2314, 2315	1726	1941	2101	2101
-	E Elec. Device E Electric Lock/Unlock Outside Trim	E2303 × M4908A E2303 × VM4908A	2893	3108	3268	3384

FL Fire Rated Hardware Specify prefix "FL" (eg FL2303) Dogging option NOT available

Add 180.00

PREFIX	(ADD TO DEVICE #)		ADD	SUFFIX	((ADD TO DEVICE #)	ADD	
С	Pre-Terminated Quick Connect Plug **		N/C	ALK	Exit Alarm: battery operated kit (9V battery included)	580	
DE	Delayed Egress: REQUIRES PS161-6 Powe	r Supply (pg.	1618	ALW	Exit Alarm: remote power kit (12 or 24 VDC)	580	
DL	32)		1010	BRL	Braille Touchbar	97	
E	Electric Lock/Unlock with Lock/Unlock mo above)	nitoring (see	-	CD	Cylinder Dogging: 1-1/4" Mortise Cylinder not include	87	
ELR	Electric Latch Retraction: REQUIRES ELR15	50 Series	809	DS	Door Position Monitoring Switch	121	
ELK	Power Supply (pg. 32)		809	LD	Less Dogging	38	
HC	Hurricane Code Device		38	SEC	Security Screws	50	
LS	Latchbolt Monitoring Switch		230	SNB	Sex Nut and Bolt (6 req'd) without Trim	72	
MLR	Motorized Latch Retraction		900	SNB	Sex Nut and Bolt (2 req'd) with Trim	24	
TDS	Touchbar Monitoring Double Switch		280	WALW	Weatherized Exit Alarm: remote power (24 VDC)	754	
TS	Touchbar Monitoring Switch		230	Device	es are priced less cylinders. If cylinder is required please		
WTDS	WeatherizedTouchbar Monitoring Double	Switch	406		linders on pg. 30.		
WTS	Weatherized Touchbar Monitoring Switch		325	Device	es for 3'-0" door are furnished standard.		
IOTES:	OTES: • UltraShield [™] Antimicrobial finish coating option available to Apex Exit Devices & Trims.				ortise lock body ONLY see page 29. nty is voided for Non-weathered electrical options used plications exposed to the elements		
	- 630AM list price for Exit Devices	Add 65.00		For 2'-6" & 4'-0" doors are available at no extra charge. ** See Stanley Hinges & Door Accessories price book for Wire Harness product			
	- 630AM list price for Trims	Add 26.00					

TO ORDER:

Specify: Device No. with options × Trim × Hand × Finish × Door Width, Height and Thickness.



24.00 3R0 – Apex Rim - Non Handed, Narrow Stile

				606, 612	626W	605
	OUTSIDE FUNCTION	DEVICE × TRIM	628	613, 630	Weatherized	625
	PULL TRIM:					
Pull Trim:	01 Exit only, cover plate	2401 × 2001	1482	1692	1846	1883
	02 Exit only, dummy trim03 Key retracts latchbolt	2402 × 2002C 2403 × 2003C	1635	1845	1999	2044
\odot	LEVER TRIM:					
	01 Exit only, cover plate	2401 × 2901	1527	1737	1891	1926
5	02 Exit only, dummy trim 03 Key retracts latchbolt	2402 × 2902A 2403 × 2903A	1833	2043	2197	2311
	08 Key controls lever14 Lever always active	2408 × 2908A 2414 × 2914A	1947	2157	2311	2427
~	DEVICE ONLY:					
Lever/Knob	01, 02, 03, 08, 14	2401, 2402, 2403*, 2408, 2414	1376	1586	1740	1740
Trim:	* 2403 Device × Cylinder Only Application	includes Cylinder Attachment Kit "NCA-03".				

FL Fire Rated Hardware Specify prefix "FL" (eg FL2403) Dogging option NOT available

Add 180.00

Options

PREFIX	(ADD TO DEVICE #)	ADD
С	Pre-Terminated Quick Connect Plug **	N/C
DE	Delayed Egress: REQUIRES PS161-6 Power Supply (pg. 32)	1618
ELR	Electric Latch Retraction: REQUIRES ELR150 Series Power Supply (pg. 32)	809
MLR	Motorized Latch Retraction	900
TDS	Touchbar Monitoring Double Switch	280
TS	Touchbar Monitoring Switch	230
WTDS	WeatherizedTouchbar Monitoring Double Switch	406
WTS	Weatherized Touchbar MonitoringSwitch	325
NOTES:	UltraShield [™] Antimicrobial finish coating option ava Apex Exit Devices & Trims. G30AM list price for Exit Devices Add 65.0 Add 65.0 Add 65.0	0

- 630AM list price for Trims Add 26.00
- Devices are priced less cylinders. If cylinder is required please see cylinders on pg. 30.
- Warranty is voided for Non-weathered electrical options used on applications exposed to the elements

SUFFIX	(ADD TO DEVICE #)	ADD
ALK	Exit Alarm: battery operated kit (9V battery included)	580
ALW	Exit Alarm: remote power kit (12 or 24 VDC)	580
BRL	Braille Touchbar	97
CD	Cylinder Dogging: 1-1/4" Mortise Cylinder not included	87
DS	Door Position Monitoring Switch	121
LD	Less Dogging	38
SEC	Security Screws	50
SNB	SNB Sex Nut and Bolt (4 req'd) without Trim	48
SNB	SNB Sex Nut and Bolt (2 req'd) with Trim	24
WALW	Weatherized Exit Alarm: remote power (24 VDC)	754

- 2403 \times 2903A Device uses Rim Cylinder, 2408 \times 2908A Device uses Mortise Cylinder.
- Devices for 3'-0" door are furnished standard.
- Devices for 4'-0" doors are available at no extra charge.
- ** See Stanley Hinges & Door Accessories price book for Wire Harness product

SPLIT FINISHES: When split finish is specified, the finish listed first is for outside trim. To obtain proper list price, add "Device Only" price to appropriate "Trim" price.

TO ORDER: Specify: Device No. with options × Trim × Hand × Finish × Door Width, Height and Thickness.



2600 3R0 – Apex Concealed Vertical Rod - Non Handed, Narrow Stile

Pull Trim:

1	0			
	e	D		
I				
I	C	ŀ		1

OUTS	IDE FUNCTION	DEVICE × TRIM	628	606, 612 613, 630	626W Weatherized	605 625
LEV	ER TRIM:					
01	Exit only, cover plate	2601 × 2901	2179	2403	2571	2606
02	Exit only, dummy trim	2602 × 2902A	2485	2709	2877	2991
03	Key retracts latchbolt	2603 × 2903A	2403	2709	2011	2991
08	Key controls lever	2608 × 2908A	2599	2823	2991	3107
14	Lever always active	2614 × 2914A	2599	2025	2991	5107
DEV	ICE ONLY:					
	01, 02, 03, 08, 14	2601, 2602, 2603*, 2608, 2614	2028	2252	2420	2420
	*2603 Device × Cylinder Only Application includes Cylinder	Attachment Kit "NCA-03"				

FL Fire Rated Hardware Specify prefix "FL" (e.g. FL2603) Dogging option NOT available Add 180.00

Options

PREFIX	(ADD TO DEVICE #)	ADD
С	Pre-Terminated Quick Connect Plug **	N/C
DE	Delayed Egress: REQUIRES PS161-6 Power Supply (pg. 32)	1618
ELR	Electric Latch Retraction: REQUIRES ELR150 Series Power Supply (pg. 32)	809
MLR	Motorized Latch Retraction	900
TDS	Touchbar Monitoring Double Switch	280
TS	Touchbar Monitoring Switch	230
WTDS	WeatherizedTouchbar Monitoring Double Switch	406
WTS	Weatherized Touchbar MonitoringSwitch	325
NOTES:	 UltraShield[™] Antimicrobial finish coating option availato Apex Exit Devices & Trims. 	able
	- 630AM list price for Exit Devices Add 65.00	
	- 630AM list price for Trims Add 26.00	
	• Devices are priced less cylinders. If cylinder is required please see cylinders on pg. 30.	
	 2603 × 2903A Device uses Rim Cylinder, 2608 × 2908, Device uses Mortise Cylinder. 	Ą

- Warranty is voided for Non-weathered electrical options used on applications exposed to the elements
- Devices for 3'-0" door are furnished standard.

SUFFIX	(ADD TO DEVICE #)	ADD
ALK	Exit Alarm: battery operated kit (9V battery included)	580
ALW	Exit Alarm: remote power kit (12 or 24 VDC)	580
BRL	Braille Touchbar	97
CD	Cylinder Dogging: 1-1/4" Mortise Cylinder not included	87
DS	Door Position Monitoring Switch	121
LBR	Less Bottom Rod (no extra charge)	-
LD	Less Dogging	38
SEC	Security Screws	50
SNB	SNB Sex Nut and Bolt (4 req'd) without Trim	48
SNB	SNB Sex Nut and Bolt (2 req'd) with Trim	24
WALW	Weatherized Exit Alarm: remote power (24 VDC)	754

- Devices for 2'-6" & 4'-0" doors are available at no extra charge.
- Top Rod for 6'-8" to 8'-0" high door is furnished standard.
- Top Rod for 8'-0" to 10'-0" high door is available at no extra charge. (See catalog for fire rating).
- ** See Stanley Hinges & Door Accessories price book for Wire Harness product

SPLIT FINISHES: When split finish is specified, the finish listed first is for outside trim. To obtain proper list price, add "Device Only" price to appropriate "Trim" price.

TO ORDER:

Specify: Device No. with options × Trim × Hand × Finish × Door Width, Height and Thickness.



2700

3R0 – Apex Wood Door Concealed Vertical Rod - Reversible, Wide Stile

	OUTS	SIDE FUNCTION	DEVICE × TRIM	628	606, 612 613, 630	626W Weatherized	605 625
	PUL	L TRIM:					
Pull Trim:	01	Exit only, cover plate	2701 × 1701	2280	2504	2682	2719
	02	Exit only, dummy trim	2702 × 1702A	2422	2657	2835	2880
	03	Key retracts latchbolt	2703 × 1703A	2433	2657	2835	2880
	05	Key controls thumb piece	2705 × 1705A	2527	2761	2020	2985
	15	Thumb piece always active	2715 × 1715A	2537	2761	2939	2905
5	LEV	ER/KNOB TRIM:					
	01	Exit only, cover plate	2701 × 4901	2325	2549	2727	2762
	02	Exit only, dummy trim	2702 × 4902A	2631	2855	3033	3147
	03	Key retracts latchbolt	2703 × 4903A	2051	2055	5055	5147
	08	Key controls lever/knob	2708 × 4908A				
Lever/Knob	08	Key controls lever	2708 × V4908A	2745	2969	3147	3263
Trim:	14	Lever/knob always active	2714 × 4914A				
9	DEV	/ICE ONLY:					
3		01, 02, 03, 05, 08, 14, 15	2701, 2702, 2705,	2174	2398	2576	2576
		01, 02, 03, 03, 03, 14, 15	2708, 2714, 2715				
a	F	Elec. Device	E2703 × 4908A	3534	3758	3936	4052
	L	Electric Lock/Unlock Outside Trim	E2703 × V4908A	5554	5750	5550	7052
	FL	Fire Rated Hardware Specify prefix "FL" (e.g	g. FL2703) Dogging option NOT avail	able		Add	180.00

-

3		
C.		

Options

PREFIX	(ADD TO DEVICE #)	ADD	
С	Pre-Terminated Quick Connect Plug **	N/C	
DE	Delayed Egress: REQUIRES PS161-6 Power Supply (pg. 1 32)		
ELR	Electric Latch Retraction: REQUIRES ELR150 Series Power Supply (pg. 32) 809		
LS	Latchbolt Monitoring Switch	230	
MLR	Motorized Latch Retraction	900	
Q	Wireless Access Management System	489	
TDS	Touchbar Monitoring Double Switch		
TS	Touchbar Monitoring Switch	230	
WTDS	WeatherizedTouchbar Monitoring Double Switch	406	
WTS	Weatherized Touchbar MonitoringSwitch	325	
NOTES:	 UltraShield[™] Antimicrobial finish coating option av Apex Exit Devices & Trims. 	ailable to	
	- 630AM list price for Exit Devices Add 65	5.00	
	- 630AM list price for Trims Add 26	5.00	
	 Devices for Retrofit Applications prefix Trim with the letter "R' (e.g. R4908A). 		

• Devices are priced less cylinders. If cylinder is required please see cylinders on page 30.

SUFFIX	(ADD TO DEVICE #)	ADD
ALK	Exit Alarm: battery operated kit (9V battery included)	580
ALW	Exit Alarm: remote power kit (12 or 24 VDC)	580
BRL	Braille Touchbar	97
CD	Cylinder Dogging: 1-1/4" Mortise Cylinder not included	87
DS	Door Position Monitoring Switch	121
LBR	Less Bottom Rod (no extra charge)	-
LD	Less Dogging	38
SEC	Security Screws	50
SNB	SNB Sex Nut and Bolt (6 req'd) without Trim	72
SNB	SNB Sex Nut and Bolt (2 req'd) with Trim	24
WALW	Weatherized Exit Alarm: remote power (24 VDC)	754

- Devices for 3'-0" door are furnished standard.
- Devices for 2'-6" & 4'-0" doors are available at no extra charge.
- Top Rod for 6'-8" to 8'-0" high door is furnished standard.
- Top Rod for 8'-1" to 10'-0" high door is available at no extra charge. (See catalog for fire rating).
- · Warranty is voided for Non-weathered electrical options used on applications exposed to the elements
- ** See Stanley Hinges & Door Accessories price book for Wire Harness product

SPLIT FINISHES: When split finish is specified, the finish listed first is for outside trim. To obtain proper list price, add "Device Only" price to appropriate "Trim" price.

TO ORDER: Specify: Device No. with options × Trim × Hand × Finish × Door Width, Height and Thickness.



2800 3R0 – Apex Concealed Vertical Rod - Reversible, Wide Stile

-	OUTS	SIDE FUNCTION DE	EVICE × TRIM	628	606, 612 613, 630	626W Weatherized	605 625
	PUL	L TRIM:					
Pull Trim:	01	Exit only, cover plate 28	01 × 1701	2017	2237	2405	2442
	02 03	j, i j i j i j i j i j i j i j i j i j i	02 × C1702A 03 × C1703A	2170	2390	2558	2603
3	05 15	.,	05 × C1705A 15 × C1715A	2274	2494	2662	2708
	LEV	ER/KNOB TRIM:					
5	01	Exit only, cover plate 28	01 × 4901	2062	2282	2450	2485
	02 03		02 × 4902A 03 × 4903A	2368	2588	2756	2870
	08 08	,	08 × 4908A 08 × V4908A	2482	2702	2870	2986
ever/Knob	14	Lever/knob always active 28	14 × 4914A				
Trim:	CAS	ST PLATE:					
3	03	Key Retracts Latch Bolt 280 (pull by others)	03 × C03	2102	2322	2490	2490
	DE\	/ICE ONLY:					
¢		01. 02. 03. 05. 08. 14. 15	01,2802,2803*, 05, 2808, 2814, 2810	1911	2131	2299	2299
		*2803 Device x Cylinder Only Application requires C03 Trim, see	page 22				
ast Plate:	E		803 x 4908A 803 x V4908A	3271	3491	3659	3775
	FI	Fire Rated Hardware Specify prefix "EI" (e.g. El 2803) Dogo					Add 180 00

FL Fire Rated Hardware Specify prefix "FL" (e.g. FL2803) Dogging option NOT available

Add 180.00

PREFIX	(ADD TO DEVICE #)	ADD	SUFFIX	(ADD TO DEVICE #)	ADD	
С	Pre-Terminated Quick Connect Plug **	N/C	ALK	Exit Alarm: battery operated kit (9V battery included)	580	
DE	Delayed Egress: REQUIRES PS161-6 Power Supply (pg	^{j.} 1618	ALW	Exit Alarm: remote power kit (12 or 24 VDC)	580	
DL	32)	1010	BRL	Braille Touchbar	97	
ELR	Electric Latch Retraction: REQUIRES ELR150 Series Power Supply (pg. 32)	809	CD	Cylinder Dogging: 1-1/4" Mortise Cylinder not included	87	
HC	Hurricane Code Device	38	DS	Door Position Monitoring Switch	121	
LS	Latchbolt Monitoring Switch	230	LBR	Less Bottom Rod (no extra charge)	-	
MLR	Motorized Latch Retraction	900	LD	Less Dogging	38	
TDS	Touchbar Monitoring Double Switch	280	SEC	Security Screws	50	
TS	Touchbar Monitoring Switch	230	SNB	SNB Sex Nut and Bolt (6 req'd) without Trim	72	
WTDS	Weatherized Touchbar Monitoring Double Switch	406	SNB	SNB Sex Nut and Bolt (2 req'd) with Trim	24	
WTS	Weatherized Touchbar Monitoring Switch	325	WALW	Weatherized Exit Alarm: remote power (24 VDC)	754	
 NOTES: • UltraShield™ Antimicrobial finish coating option available to Apex Exit Devices & Trims. • 630AM list price for Exit Devices Add 65.00 • 630AM list price for Trims Add 26.00 • Devices are priced less cylinders. If cylinder is required please see cylinders on pg. 30. • Devices are priced less cylinders. If cylinder is required please see cylinders on pg. 30. • Devices are priced less cylinders. If cylinder is required please see cylinders on pg. 30. • Devices are priced less cylinders. If cylinder is required please see cylinders on pg. 30. • Devices are priced less cylinders. If cylinder is required please see cylinders on pg. 30. • Devices for 2'-6" & 4'-0" doors are available at no extra charge. • Top Rod for 6'-8" to 8'-0" high door is furnished standard. • Top Rod for 8'-1" to 10'-0" high door is available at no extra charge. • Devices for 2'-6" & 4'-0" doors are available at no extra charge. • Devices for 2'-6" k 4'-0" doors are available at no extra charge. • Devices for 2'-6" k 4'-0" door is furnished standard. • Top Rod for 8'-1" to 10'-0" high door is available at no extra charge. • Warranty is voided for Non-weathered electrical options used on applications exposed to the elements ** See Stanley Hinges & Door Accessories price book for Wire 						
	• Devices for 3'-0" door are furnished standard.			s product		

TO ORDER:

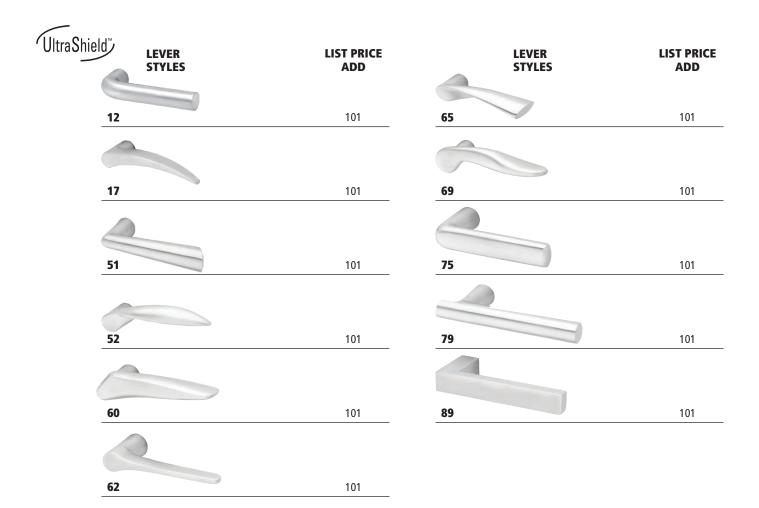
Specify: Device No. with options × Trim × Hand × Finish × Door Width, Height and Thickness.



2900/4900 Series Trims

Decorative Levers list price

\$101 PER TRIM (ONE LEVER)



92 Lever option also available

TO ORDER: Specify: Device No. with options x Trim x Hand x Finish x Door Width, Height and Thickness.



5100 4R0 – Reliant Rim - Non Handed

	OUTSIDE FUNCTION	DEVICE × TRIM	689 695	TRIM ONLY	689 695
Plate	PLATE:				
	01 Exit only, cover plate	5101 × 501	522	501	51
	PULL TRIM:				
	02 Exit only, dummy trim	5102 × 602	539	602	68
	03 Key retracts latchbolt	5103 × 603	229	603	00
Pull Trim	02 Exit only, dummy trim	5102 × 702A	590	702A	119
	03 Key retracts latchbolt	5103 × 703A	590	703A	
	LEVER TRIM:				
0	08 Key controls lever	5108 × 808A	737	808A	266
	14 Lever always active	5114 × 814A	757	814A	200
	DEVICE ONLY:				
	01, 02, 03, 08, 14	5101, 5102, 5103*, 5108, 5114	471	-	-
0	*5103 Device × Cylinder Only Application inc	ludes Cylinder Attachment	Kit "CA-03"		
-	FL Fire Rated Hardware Specify prefix "FL"	(e.g. FL5103) Dogging op	tion NOT availabl	e	Add 180.00





Options

	(ADD TO DEVICE #)	ADD
TDS TO	ouchbar Monitoring Double Switch	280
TS TO	ouchbar Monitoring Switch	230
WTDS W	VeatherizedTouchbar Monitoring Double Switch	406
WTS W	Veatherized Touchbar MonitoringSwitch	325

SUFFIX	(ADD TO DEVICE #)	ADD
ALK	Exit Alarm: battery operated kit (9V battery included)	580
ALW	Exit Alarm: remote power kit (12 or 24 VDC)	580
CD	Cylinder Dogging: 1-1/4" Mortise Cylinder not included	87
LD	Less Dogging	38
SNB	 SNB Sex Nut and Bolt (4 req'd) without Trim 	48
SNB	 SNB Sex Nut and Bolt (2 req'd) with Trim 	24
WALW	Weatherized Exit Alarm: remote power (12 or 24 VDC)	754

NOTES: • Devices are priced less cylinders. If cylinder is required please see cylinders on pg. 30.

- Devices for 3'-0" door are furnished standard.
- Warranty is voided for Non-weathered electrical options used on applications exposed to the elements
- Weatherized Exit Alarm: remote power (24 VDC)
- Devices for 4'-0" doors are available at no extra change.
- 603 and 703 Trims use a Rim Cylinder, 808A Trims use a Mortise Cylinder.
- Factory cutting of custom sixes for Reliant series exit devices not available.

TO ORDER:

• Factory cutting of custom sixes for Reliant series exit devices not available.



5200

4R0 – Reliant Surface Vertical Rod - Reversible

Plate

Pull Trim



1

OUTSIDE FUNCTION	DEVICE × TRIM	689 695	TRIM ONLY	689 695
PLATE:				
01 Exit only, cover plate	5201 × 501	861	501	51
PULL TRIM:				
02 Exit only, dummy trim	5202 × 602	878	602	68
03 Key retracts latchbolt	5203 × 603	0/0	603	00
02 Exit only, dummy trim	5202 × 702A	929	702A	119
03 Key retracts latchbolt	5203 × 703A	929	703A	119
LEVER TRIM:				
08 Key controls lever	5208 × 808A	1,076	808A	266
14 Lever always active	5214 × 814A	1,070	814A	200
DEVICE ONLY:				
01, 02, 03, 08, 14	5201, 5202, 5203*,	810	-	_
01, 02, 03, 00, 14	5208, 5214	010	-	-
*5203 Device × Cylinder Only Applica	tion includes Cylinder Attachment	Kit "CA-03"		

FL Fire Rated Hardware Specify prefix "FL" (e.g. FL5103) Dogging option NOT available

Add 180.00

Lever Trim



Options					
PREFIX	(ADD TO DEVICE #)	ADD			
TDS	Touchbar Monitoring Double Switch	280			
TS	Touchbar Monitoring Switch	230			
WTDS	WeatherizedTouchbar Monitoring Double Switch	406			
WTS	Weatherized Touchbar MonitoringSwitch	325			

- **NOTES:** Devices are priced less cylinders. If cylinder is required please see cylinders on pg. 30.
 - Devices for 3'-0" door are furnished standard.
 - Devices for 4'-0" doors are available at no extra charge.
 - 603 and 703 Trims use a Rim Cylinder, 808A Trims use a Mortise Cylinder
 - \bullet Top Rod for 7'-0" high door is furnished standard.
 - Top Rod for 8'-0" to 10'-0" high door is available at no extra charge. (See catalog for fire rating).
 - Factory cutting of custom sixes for Reliant series exit devices not available.
 - Warranty is voided for Non-weathered electrical options used on applications exposed to the elements

SUFFIX	(ADD TO DEVICE #)	ADD
ALK	Exit Alarm: battery operated kit (9V battery included)	580
ALW	ALW Exit Alarm: remote power kit (12 or 24 VDC)	
CD	Cylinder Dogging: 1-1/4" Mortise Cylinder not included	87
LBR	Less Bottom Rod (no extra charge)	0
LD	Less Dogging	38
SNB	 SNB Sex Nut and Bolt (8 req'd - not including rod guides) without Trim 	96
SNB	 SNB Sex Nut and Bolt (6 req'd - not including rod guides) LBR Device w/o Trim. 	72
SNB	 SNB Sex Nut and Bolt (6 req'd - not including rod guides) with Trim 	72
SNB	 SNB Sex Nut and Bolt (4 req'd - not including rod guides) LBR Device with Trim 	48
WALW	Weatherized Exit Alarm: remote power (24 VDC)	754

• Factory cutting of custom sixes for Reliant series exit devices not available.





Ρ

5R0 – Olympian Rim - 100 Handed, R100 Reversible, Crossbar



	OUT	SIDE FUNCTION	DEVICE × TRIM	606, 612 613, 630	605 625
im:	PUL	L TRIM:			
	01	Exit only, cover plate	101, R101 × 1701	1560	1747
	02	Exit only, dummy trim	102, R102 × 1702A	1713	1908
	03	Key retracts latchbolt	103, R103 × 1703A	1/15	1906
	05	Key controls thumb piece	105, R105 × Y1705A	1817	2013
	15	Thumb piece always active	115, R115 × Y1715A	1017	2015
		(Devices with 2000C Series Trim are the sam	e price)		
	LEV	/ER/KNOB TRIM:			Į
	01	Exit only, cover plate	101, R101 × 4901	1605	1790
	02	Exit only, dummy trim	102, R102 × 4902A	1911	2175
	03	Key retracts latchbolt	103, R103 × 4903A	1511	2175
_	08	Key controls lever/knob	108, R108 × Y4908A		
Knob	08	Key controls lever	108, R108 × VY4908A	2025	2291
Trim:	14	Lever/knob always active	114, R114 × Y4914A		
	DE\	/ICE ONLY:			
			101, R101, 102, R102,		
	01 02	2, 03, 05, 08, 14, 15	103*, R103*, 105, R105,	1454	1604
	01, 02	2, 03, 03, 00, 14, 13	108, R108, 114, R114,		
			115, R115		
	*103	or R103 Device × Cylinder Only Application in	cludes Cylinder Attachment Kit "CA-03"		

FL Fire Rated Hardware Specify prefix "FL" (e.g. FL103) Dogging option NOT available

Add 180.00

Options

SUFFIX	(ADD TO DEVICE #)	ADD
CBR	Reinforced Crossbar	55
LD	Less Dogging	38
SEC	Security Screws (crossbar arm screws are hex socket head)	50
SNB	 SNB Sex Nut and Bolt (8 req'd) without Trim 	96
SNB	 SNB Sex Nut and Bolt (4 req'd) with Trim 	48

NOTES: • Devices are priced less cylinders. If cylinder is required please see cylinders on pg. 30.

- Devices for 3'-0" door are furnished standard.
- Devices for 4'-0" doors are available at no extra charge.
- Trim No. with prefix "Y" is for Olympian Device only.

SPLIT FINISHES: When split finish is specified, the finish listed first is for outside trim. To obtain proper list price, add "Device Only" price to appropriate "Trim" price.

TO ORDER: Specify: Device No. with options × Trim × Hand × Finish × Door Width, Height and Thickness.



5R0 – Olympian Surface Vertical Rod - Non Handed, Crossbar 200

DEVICE × TRIM



Pull Trim:

OUTSIDE FUNCTION

PULL TRIM:

4	C	0		
ļ				
l	1	Î	1	
1				
Į	1			

Lever/Knob Trim:

3

	01	Exit only, cover plate	201 × 1701	2131	2333		
	02	Exit only, dummy trim	202 × 1702A	2284	2494		
	03	Key retracts latchbolt	203 × 1703A	2204	2494		
	05	Key controls thumb piece	205 × Y1705A	2388	2599		
	15	Thumb piece always active	215 × Y1715A	2500	2333		
_		(Devices with 2000C Series Trim are the same price)					
	LEV	ER/KNOB TRIM:					
	01	Exit only, cover plate	201 × 4901	2176	2376		
	02	Exit only, dummy trim	202 × 4902A	2482	2761		
	03	Key retracts latchbolt	203 × 4903A	2402	2701		
	08	Key controls lever/knob	208 × Y4908A				
	08	Key controls lever	208 × VY4908A	2596	2877		
_	14	Lever/knob always active	214 × Y4914A				
	DEV	/ICE ONLY:					
		01, 02, 03, 05, 08, 14, 15	201, 202, 203*, 205, 208, 214, 215	2025	2190		
	*203 Device × Cylinder Only Application includes Cylinder Attachment Kit "CA-03"						

FL Fire Rated Hardware Specify prefix "FL" (e.g. FL203) Dogging option NOT available

Add 180.00

605

625

Options

SUFFIX	(ADD TO DEVICE #)	ADD
CBR	Reinforced Crossbar	55
LBR	Less Bottom Rod (no extra charge)	-
LD	Less Dogging	38
SEC	Security Screws (crossbar arm screws are hex socket head)	50
SNB	• SNB Sex Nut and Bolt (12 req'd - not including rod guides) without Trim	144
SNB	• SNB Sex Nut and Bolt (10 req'd - not including rod guides) LBR Device without Trim	120
SNB	 SNB Sex Nut and Bolt (8 req'd - not including rod guides) with Trim 	96
SNB	 SNB Sex Nut and Bolt (6 req'd - not including rod guides) LBR Device with Trim 	72
TMB	Transom Bracket	61

606, 612

613, 630

- NOTES: Devices are priced less cylinders. If cylinder is required please see cylinders on pg. 30.
 - Devices for 3'-0" door are furnished standard.
 - Devices for 4'-0" doors are available at no extra charge.
 - Top Rod for 7'-0" high door is furnished standard.
 - Top Rod for 8'-0" to 12'-0" high door is available at no extra charge. (See catalog for fire rating).
 - Trim No. with prefix "Y" is for Olympian Device only.

SPLIT FINISHES: When split finish is specified, the finish listed first is for outside trim. To obtain proper list price, add "Device Only" price to appropriate "Trim" price.

TO ORDER: Specify: Device No. with options × Trim × Hand × Finish × Door Width, Height and Thickness.



5R0 – Olympian Mortise - Handed, Crossbar



300



	OUT	SIDE FUNCTION	DEVICE × TRIM	606, 612 613, 630	605 625
Trim:	PUL	L TRIM:			
	01	Exit only, cover plate	301 × 1701	2100	2303
	02 03	Exit only, dummy trim Key retracts latchbolt	302 × 1702A 303 × 1703A	2253	2464
	05 15	Key controls thumb piece Thumb piece always active	305 × M1705A 315 × M1715A	2357	2569
	LEV	(Devices with M2000C Series Trim are the same price) /ER/KNOB TRIM:			
	01	Exit only, cover plate	301 × 4901	2145	2346
	02 03	Exit only, dummy trim Key retracts latchbolt	302 × 4902A 303 × M4903A	2451	2731
er/Knob	08 08	Key controls lever/knob Key controls lever	308 × M4908A 308 × VM4908A	2565	2847
Trim:	14	Lever/knob always active	314 × M4914A	2303	2017
,	DE\	/ICE ONLY:			
		01, 02, 03, 05, 08, 14, 15	301, 302, 303, 305, 308, 314, 315	1994	2160
	FL	Fire Rated Hardware Specify prefix "FL" (eg FL203) I	Dogging option NOT availa	ble	Add 180.00

Options

SUFFIX	(ADD TO DEVICE #)	ADD
CBR	Reinforced Crossbar	55
LD	Less Dogging	38
SEC	Security Screws (crossbar arm screws are hex socket head)	50
SNB	 SNB Sex Nut and Bolt (8 req'd) without Trim 	96
SNB	 SNB Sex Nut and Bolt (4 req'd) with Trim 	48

NOTES: • Devices are priced less cylinders. If cylinder is required please see cylinders on pg. 30.

- Devices for 4'-0" doors are available at no extra charge
 For mortise lock body ONLY see pg. 30.
- Devices for 3'-0" door are furnished standard
- SPLIT FINISHES: When split finish is specified, the finish listed first is for outside trim. To obtain proper list price, add "Device Only" price to appropriate "Trim" price.

TO ORDER:

Specify: Device No with options × Trim × Hand × Finish × Door Width, Height and Thickness



7R0 – Arm-A-Dor® – Security Exit Hardware



COMPLETE PRODUCT ASSEMBLIES

PRODUCT NUMBER	DESCRIPTION	ALARM	FITS DOOR WIDTHS	FITS JAMBS UP TO	US28/628
A101-001	Automatic Relock	No	3' TO 4'	6 3/4″	1285
A101-002	Automatic Relock	Yes*	3' TO 4'	6 3/4"	1434
A101-012	Automatic Relock	No	3' ONLY	5 1/4" - 5 3/4"	1133
A101-013	Automatic Relock	Yes*	3' ONLY	5 1/4" - 5 3/4"	1285
A101-014	Automatic Relock	No	4' ONLY	5 1/4" - 5 3/4"	1238
A101-015	Automatic Relock	Yes*	4' ONLY	5 1/4" - 5 3/4"	1388
A102-001	Manual Relock	No	3' TO 4'	6 3/4"	1238
A102-002	Manual Relock	Yes*	3' TO 4'	6 3/4″	1388
A101-F01	Automatic-Fire Rated	No	3' TO 4'	6 3/4"	1434
A101-F02	Automatic-Fire Rated	Yes*	3' TO 4'	6 3/4″	1583

* ALARM MODELS A101-002, A101-013, and A101-F02 require two 9 volt batteries (INCLUDED) and a

Standard 1-1/8" mortise cylinder (NOT INCLUDED)

кіт		
NUMBER	DESCRIPTION	
4103-002	Switch - For wiring to existing system (one individual kit)	67
103-003	Alarm Sub - Assembly	586
104-001	Low Profile Installation Kit - For door jambs greater than 6 3/4"	175
106-001	Standard Double Door Kit - For all models	262
106-002	Low Profile Installation Kit - For jamb depths greater than 6 3/4"	280
107-001	A/C Adapter Kit - For plug in battery back-up	298
107-002	A/C Adapter Hard Wire Kit - Wiring to electrical system w/battery back-up	412
ROP SHIP	Drop Ship Fee For Items Shipped Under \$300	67

DEADBOLTS (REQUIRED) FOR DOUBLE DOOR APPLICATIONS:				
MODEL	DESCRIPTION			
1881-003	Sliding Deadbolt w/Padlock locking Hasp & Strike	187		
1883-003	Sliding Deadbolt Keylocking with Strike	214		

NOTES: • Prepaid Freight on all shipments of 30 or more units.

• Express Program (ship within 48 hours) available for up to 10 units for extra 20% limited to models A101-002, 101-013, A101-015.

TO ORDER: Specify: 7R–A101-001 × US28/628.

Trim - Apex Wide & Narrow Stile, Olympian



TRIM NUMBER	606, 612, 613, 630	605, 625
1701, R1701, 2001 (cover plate)	106	143
1702A, R1702A, 1703A, R1703A, C1702A, C1703A, 2002C, 2003C	259	304
1705A, R1705A, 1715A, R1715A, C1705A, C1715A, Y1705A, Y1715A, M1705A, M1715A, RM1705A, RM1715A, 2005C, 2015C, Y2005C, Y2015C, M2005C, M2015C	363	409

• 630 Trim furnished for 628 Devices. Grip Style "A" and "B" are furnished 626 for 630 Trim.

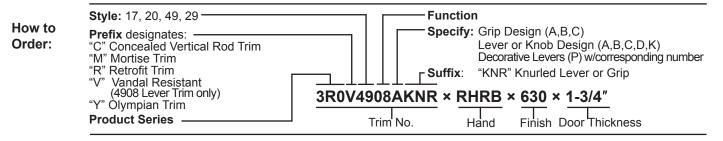
C03

- Specify No. C03 Cylinder Attachment Trim for Cast Plate 2803 Device when Pull by Others is specified. "Pull by others"
 - Available in 605, 606, 612, 613, 625 and 626 finishes.
 - Add \$191.00 to the price of the device.

TRIM NUMBER	606, 612 613, 630	605, 625
4901, R4901, 2901 (cover plate)	151	186
4902A, R4902A, 4903A, R4903A, M4903A, RM4903A, 2902A, 2903A	457 -	571 -
4908A, R4908A, 4914A, R4914A, Y4908A, Y4914A, M4908A, M4914A, RM4908A, RM4914A, 2908A, 2914A	571	687
V4908A, RV4908A, VM4908A, VY4908A, RVM4908A	571	687

• Lever Trims are shipped handed. Specify Hand.

- 626 Trim is furnished for 628, 626W and 630 Devices.
- 2900 Series Trims are available for Apex Narrow Stile only.
- Knurled Knob/Lever, Grip "KNR" add \$87.00



- NOTES: UltraShield™ Antimicrobial finish coating option available to Apex Trims. 2900 Series T rim Rim Type Cylinder for "03" function and Mortise - 630AM list price for Trims
 - For pricing on trims for the 5100 and 5200 series devices, see pages 22 and 23.
 - Devices are priced less cylinders. If cylinder is required please see cylinders on pg. 29.
 - Trims with "M" prefix require 1-1/4" Mortise Type Cylinder on page 30.
- Type Cylinder for "08" function, not furnished standard. Use 1-1/4" long standard Mortise Cylinder . Specify when required.
- All other Trims require Rim Type Cylinder .
- Trim No. with prefix "Y" is for Olympian Device only.
- No extra charge for different Lever or Grip styles. A Lever/Grip Standard.



Mullions and Strikes

DESCRIPTION	I	PRODUCT NO.	PRIMER 600	ALUMINUM 689 OR DARK BRONZE 695
Complete Mulli	ion Assemblies			
	MULLION - 2" × 2" × 8'-0"			
Standard		811	494	583
REMOVABLE	MULLION - 2" × 3" × 8'-0"			
Standard		822	630	718
Fire Labeled (Inc	ludes Stabilizers)	FL822	809	898
Hurricane Code		HC822	898	986
Fire Labeled Hur	ricane Code	FLC822	1079	1166
KEY REMOV	ABLE MULLION - 2" × 3" × 8'-0"			
Standard		KR822	1079	1211
Fire Labeled (Inc	ludes Stabilizers)	FLKR822	1298	1390
Hurricane Code		HCKR822	1390	1482
Fire Labeled Huri	ricane Code (Includes Stabilizers)	FLHCKR822	1515	1571
Above Mullion Note: MCS822 m	ghts add \$19 for each additional 12" or less Prices include Top and Bottom Fittings. nullion cap spacer available as suffix option for 822 series mullions	(e.g. 822MCS x 600 x 8').		
	d (FL) and Hurricane Code (HC) mullions 8'0" high maximum			
	kit see 822 mullion accessories below.			
	MULLION FITTINGS	MCOLL	4.04	447
Mullion Cap		MC811	101	117
Bottom Fitting-fl	at sill	MB811	73	95
Mullion Cap		MC822	165	181
Bottom Fitting-fl		MB822	134	156
	ABLE MULLION CAP KIT	KMC022	404	F1C
Mullion Cap Asse		KMC822	494	516
	lion Cap Assembly	KMC822F	713	695
		MCC022	71	96
*Mullion Cap Sp	acer • mullion) - Dull Black	MCS822 ST989	71 80 (Dull Black)	86
Interlock - Dull B				
Interiock - Dull B	IdCK	S1447	61 (Dull Black)	
DESCRIPTION	SERIES	STRIKE NO.	DULL BLACK	605, 606, 612 613, 625, 626W, 630
STRIKES - RI		STRIKE NO.	DEAGA	015, 025, 02011, 050
JINIKES - KI	2100, 5100, 100, R100, FL2100, FL5100, FL100, FR100	\$300		
Standard	2400, FL2400-Pair of Doors with Mullion	3200	67	_
Stanuaru	2400, FL2400-Fail of Doors with Multion 2400, FL2400-Single Door (Roller Strike)	\$988	84	-
	2100, 2400, 5100, 100, R100, FL2100, FL2400, FL5100,	3300	04	-
	FL100, FLR100 (Roller Strike)	S301	84	
	2100, 2400, 5100, 100, R100, FL2100, FL2400, FL5100,		04	
Optional	FL100, FLR100 (Roller Strike)	S458	84	
	2100, 5100, 100, R100 (Roller Strike)	S988	84	
	$2100 \times 2200, 5100 \times 5200, 100 \times 200$	S459	46	-
STRIKES - VE	ERTICAL ROD DEVICES	5155	10	
Top Strike	2200, FL2200, 5200, FL5200, 200, FL200	\$300	67	
Optional	2200, FL2200, 5200, FL5200, 200, FL200	\$301	84	-
Bottom Strike	2200, FL2200, 5200, FL5200, 200, FL200	S460	55	-
	ORTISE DEVICES			
Standard	Std Curved Lip Single Door ANSI (handed)	S982	-	67
	Flat 7/8" Lip ANSI (handed)	\$983	-	67
Optional	Open Back ANSI (handed)	S984	-	125
1	Open Back 8" × 1-1/4" (handed)	\$985	-	133
STRIKES - CO	DNCEALED VERTICAL ROD DEVICES			
Top Strike	2700, FL2700, 2800, FL2800, 2600, FL2600	\$519	67	-
Bottom Strike	2700, FL2700, 2800, FL2800, 2600, FL2600	S460	55	-
Sottom Strike	_,, LE,, E000, LE000, 2000, 1 2000	5100		



Accessories

	DECORDINA		630	606, 612	626W
	DESCRIPTION	PRODUCT NO.	628	613, 630	605, 625
RIGID DUMM	Wide Stile Rigid	671DR-3, 671DR-4			
чрех	Narrow Stile Rigid	N673DR-3, N673DR-4	640	808	934
	Narrow Stile Rigid	10/2/10/2/10/2/1-4			
ACTIVE DUM	MY TOUCHBAR WITH MICRO SWIT	СН			
Apex	Wide Stile Active	TS672DA-3, TS672DA-4	1086	1101	1233
	Narrow Stile Active	TSN674DA-3, TSN674DA-4	1000	1101	1255
OPTIONS FOR	ACTIVE DUMMY TOUCHBAR				
ALK	Exit Alarm: battery operated kit (9V batte	erv included)			580
ALW	Exit Alarm: remote power kit (12 or 24 V				580
D	Cylinder Dogging: 1-1/4" Mortise Cylinder				87
DS	Door Position Monitoring Switch				121
TDS	Touchbar Monitoring Double Switch				280
SERIES	DESCRIPTION	PRODUCT NO.	ALL FINISHES		
MORTISE LOC				_	
	Functions 01, 02, 03	M303, M303F			
Apex &	Functions 05, 08, 14, 15	M308, M308F	630		
Dlympian	Functions 10	M310, M310F			
 For Electric Mor 	tise Lock see page 32.				
	tise Lock see page 32. cylinder not included. If cylinder is required	please see cylinders below.			
• 1-1/4″ mortise o	cylinder not included. If cylinder is required	please see cylinders below.			
 1-1/4" mortise of Lock front furnise 	cylinder not included. If cylinder is required shed beveled.	please see cylinders below.			
 1-1/4" mortise of Lock front furnis Available in 605 	cylinder not included. If cylinder is required shed beveled. 5, 606, 612, 613, 625, 630 Finishes.	please see cylinders below.			
 1-1/4" mortise of Lock front furnise Available in 605 When ordering set 	cylinder not included. If cylinder is required shed beveled. 5, 606, 612, 613, 625, 630 Finishes. specify: model no., hand and finish.	please see cylinders below.			
 1-1/4" mortise of Lock front furnis Available in 605 When ordering se.g. M303 × RHR 	cylinder not included. If cylinder is required shed beveled. 6, 606, 612, 613, 625, 630 Finishes. specify: model no., hand and finish. B × 630)				
 1-1/4" mortise of Lock front furnis Available in 605 When ordering s (e.g. M303 × RHR 	cylinder not included. If cylinder is required shed beveled. 5, 606, 612, 613, 625, 630 Finishes. specify: model no., hand and finish. B × 630) DESCRIPTION	please see cylinders below. PRODUCT NO.			
 1-1/4" mortise of Lock front furnis Available in 605 When ordering side (e.g. M303 × RHR SERIES FIRE BOLT AS	cylinder not included. If cylinder is required shed beveled. 5, 606, 612, 613, 625, 630 Finishes. specify: model no., hand and finish. B × 630) DESCRIPTION		154		
 1-1/4" mortise of Lock front furnise Available in 605 When ordering set of the set	cylinder not included. If cylinder is required shed beveled. 5, 606, 612, 613, 625, 630 Finishes. specify: model no., hand and finish. IB × 630) DESCRIPTION SEMBLY Fire Bolt Assembly	PRODUCT NO.	154		
 1-1/4" mortise of Lock front furnise Available in 605 When ordering set (e.g. M303 × RHR SERIES FIRE BOLT AS Apex & Olympian TRANSOM BR 	cylinder not included. If cylinder is required shed beveled. 5, 606, 612, 613, 625, 630 Finishes. specify: model no., hand and finish. (B × 630) DESCRIPTION SEMBLY Fire Bolt Assembly RACKET	Р Р Р Р Р Р Р Р Р Р Р Р Р Р Р Р Р Р Р 			
 1-1/4" mortise of Lock front furnise Available in 605 When ordering set (e.g. M303 × RHR SERIES FIRE BOLT AS Apex & Olympian TRANSOM BR 	cylinder not included. If cylinder is required shed beveled. 5, 606, 612, 613, 625, 630 Finishes. specify: model no., hand and finish. IB × 630) DESCRIPTION SEMBLY Fire Bolt Assembly	. Р РRODUCT NO. FB277 ТМВ453	65		
 1-1/4" mortise of Lock front furnise Available in 605 When ordering set (e.g. M303 × RHR SERIES FIRE BOLT AS Apex & Olympian TRANSOM BR 	cylinder not included. If cylinder is required shed beveled. 5, 606, 612, 613, 625, 630 Finishes. specify: model no., hand and finish. (B × 630) DESCRIPTION SEMBLY Fire Bolt Assembly RACKET	Р Р Р Р Р Р Р Р Р Р Р Р Р Р Р Р Р Р Р 	65		
 1-1/4" mortise of Lock front furnise Available in 605 When ordering set (e.g. M303 × RHR SERIES FIRE BOLT AS Apex & Olympian TRANSOM BR 	cylinder not included. If cylinder is required shed beveled. 5, 606, 612, 613, 625, 630 Finishes. specify: model no., hand and finish. (B × 630) DESCRIPTION SEMBLY Fire Bolt Assembly RACKET	. Р РRODUCT NO. FB277 ТМВ453	65		
 1-1/4" mortise of Lock front furnis Available in 605 When ordering state (e.g. M303 × RHR SERIES FIRE BOLT AS Apex & Olympian TRANSOM BF Apex & Olympian 	cylinder not included. If cylinder is required shed beveled. 5, 606, 612, 613, 625, 630 Finishes. specify: model no., hand and finish. (B × 630) DESCRIPTION SEMBLY Fire Bolt Assembly RACKET	. Р РRODUCT NO. FB277 ТМВ453	65		
 1-1/4" mortise of Lock front furnise Available in 605 When ordering state When ordering state M303 × RHR SERIES FIRE BOLT AS Apex & Olympian TRANSOM BR Apex & Olympian 	cylinder not included. If cylinder is required shed beveled. 5, 606, 612, 613, 625, 630 Finishes. specify: model no., hand and finish. B × 630) DESCRIPTION SEMBLY Fire Bolt Assembly RACKET Transom Bracket	PRODUCT NO. FB277 TMB453 (Use Strike No. S300,see pg. 31	65		
 1-1/4" mortise of Lock front furnise Available in 605 When ordering size, M303 × RHR SERIES FIRE BOLT AS Apex & Olympian TRANSOM BF Apex & Olympian TOOLS All Devices 	cylinder not included. If cylinder is required shed beveled. 5, 606, 612, 613, 625, 630 Finishes. specify: model no., hand and finish. B × 630) DESCRIPTION SEMBLY Fire Bolt Assembly RACKET Transom Bracket 7/32 " Dogging Key	PRODUCT NO. FB277 TMB453 (Use Strike No. S300,see pg. 31 DK220 HW996	65		
 1-1/4" mortise of Lock front furnise Available in 605 When ordering st (e.g. M303 × RHR SERIES FIRE BOLT AS Apex & Olympian TRANSOM BR Apex & Olympian 	cylinder not included. If cylinder is required shed beveled. 5, 606, 612, 613, 625, 630 Finishes. specify: model no., hand and finish. (B × 630) DESCRIPTION SEMBLY Fire Bolt Assembly RACKET Transom Bracket 7/32 " Dogging Key 5/32 " Hex Wrench*	PRODUCT NO. FB277 TMB453 (Use Strike No. S300,see pg. 31 DK220 HW996	65) 18		
 1-1/4" mortise of Lock front furnise Available in 605 When ordering s (e.g. M303 × RHR SERIES FIRE BOLT AS Apex & Olympian TRANSOM BF Apex & Olympian TOOLS All Devices 	cylinder not included. If cylinder is required shed beveled. 5, 606, 612, 613, 625, 630 Finishes. specify: model no., hand and finish. B × 630) DESCRIPTION SEMBLY Fire Bolt Assembly CACKET Transom Bracket 7/32" Dogging Key 5/32" Hex Wrench* * Hex Wrench for crossbar plugs and mo	PRODUCT NO. FB277 TMB453 (Use Strike No. S300,see pg. 31 DK220 HW996 rtise active case.	65) 18 See BEST Price		
 1-1/4" mortise of Lock front furnise Available in 605 When ordering s (e.g. M303 × RHR SERIES FIRE BOLT AS Apex & Olympian TRANSOM BF Apex & Olympian TOOLS All Devices 	cylinder not included. If cylinder is required shed beveled. 5, 606, 612, 613, 625, 630 Finishes. specify: model no., hand and finish. (B × 630) DESCRIPTION SEMBLY Fire Bolt Assembly RACKET Transom Bracket 7/32 " Dogging Key 5/32 " Hex Wrench*	PRODUCT NO. FB277 TMB453 (Use Strike No. S300,see pg. 31 DK220 HW996	65) 18 See BEST Price Book for more		
 1-1/4" mortise of Lock front furnise Available in 605 When ordering s (e.g. M303 × RHR SERIES FIRE BOLT AS Apex & Olympian TRANSOM BF Apex & Olympian TOOLS All Devices 	cylinder not included. If cylinder is required shed beveled. 5, 606, 612, 613, 625, 630 Finishes. specify: model no., hand and finish. B × 630) DESCRIPTION SEMBLY Fire Bolt Assembly CACKET Transom Bracket 7/32" Dogging Key 5/32" Hex Wrench* * Hex Wrench for crossbar plugs and mo	PRODUCT NO. FB277 TMB453 (Use Strike No. S300,see pg. 31 DK220 HW996 rtise active case.	65) 18 See BEST Price		
 1-1/4" mortise of Lock front furnise Available in 605 When ordering set e.g. M303 × RHR SERIES FIRE BOLT AS Apex & Olympian TRANSOM BF Apex & Olympian TOOLS All Devices 	cylinder not included. If cylinder is required shed beveled. 5, 606, 612, 613, 625, 630 Finishes. specify: model no., hand and finish. B × 630) DESCRIPTION SEMBLY Fire Bolt Assembly CACKET Transom Bracket 7/32" Dogging Key 5/32" Hex Wrench* * Hex Wrench for crossbar plugs and mo	PRODUCT NO. FB277 TMB453 (Use Strike No. S300,see pg. 31 DK220 HW996 rtise active case.	65) 18 See BEST Price Book for more		
 1-1/4" mortise of Lock front furnise Available in 605 When ordering seg. M303 × RHR SERIES FIRE BOLT AS Apex & Olympian TRANSOM BF Apex & Olympian TOOLS All Devices 	cylinder not included. If cylinder is required shed beveled. 5, 606, 612, 613, 625, 630 Finishes. specify: model no., hand and finish. B × 630) DESCRIPTION SEMBLY Fire Bolt Assembly CACKET Transom Bracket 7/32" Dogging Key 5/32" Hex Wrench* * Hex Wrench for crossbar plugs and mo	PRODUCT NO. FB277 TMB453 (Use Strike No. S300,see pg. 31 DK220 HW996 rtise active case.	65) 18 See BEST Price Book for more detail		

Note: Rim and mortise cylinders (housings) as well as interchangeable cores are available from our BEST product line. Please ask your local Stanley Security Solutions sales representative about the many options available to fit your specific requirements including patented keying systems such as BEST CORMAXTM.



Electrical Products

DESCRIPTION		PRODUCT NO	LIST PRICE
POWER SUPPLY - SERIES ELR150 (REQUIRE	D FOR ELR DEVICES)		
Power Supply including (1) control module for (1) dev	ice	ELR151	671
Power Supply including (2) control modules for (2) de	vices	ELR152	918
Power Supply including (3) control modules for (3) de	vices	ELR153	1167
Power Supply including (4) control modules for (4) de	vices	ELR154	1415
Power Supply, no control modules		ELR150	426
CONTROL MODULE			
Control Module card (on/off adjustable Time Delay sta	andard)	CM150-08	249
BATTERY BACK-UP		D7450.07	452
Battery back-up card (batteries not included)		BT150-07	457
POWER SUPPLY - SERIES PS160-6 (REQUIR			
Power Supply (6 amp) operates up to (4) DE Devices (wire run permitting)	PS161-6	697
POWER SUPPLY - SERIES RPSMLR (RPSMLI	R MODELS CAN POWER UP TO (2		450
Small enclosure, no battery storage		RPSMLR2	450
Large enclosure for battery storage (Batteries not incl	uded)	RPSMLR2BB	530
CONVERSION KITS		PRODUCT NO	
ELECTRIC LATCH RETRACTION*			
For 3'-0", 4'-0" Apex Wide Stile Device		ELRK-3, ELRK-4, ELRKF-3, ELRKF-4	842
For 3'-0", 4'-0" Apex Narrow Stile Device		NELRK-3, NELRK-4, NELRKF-3, NELRKF-4	842
• ELR Conversion Kits are ONLY available for Apex 20 * Requires PHI ELR150 Power Supply (see above).	ou series devices.		
MOTORIZED LATCH RETRACTION			
Motorized Latch Retraction Retrofit Kit		RPMLR-K	900
NOTE: When RPMLR-K is ordered for existing exit devi is recommended to include a blank hinge filler. See PF catalog www.precisionhardware.com			
MONITORING			_
All Apex Devices	Touchbar Monitoring Switch	TSK309	230
All Apex Devices	Touchbar Monitoring Double Switch	TDSK310	280
Apex Wide Rim Device Only	Latchbolt Monitoring Switch	LSRK298	230
Apex Wide Rim Device Only	Latchbolt Monitoring Double Switch	LDSRK299	280
Apex Wide SVR or CVR Devices Only	Latchbolt Monitoring Switch	LSVK910	230
Q OPTION RETROFIT KITS			
Wireless Access Management System			
	QSRK5267 – 2103 Rim		
	QSVK5268 – 2203, 2703 Surface and	Concealed Vertical Rod	508
	Surface and Conceled Vertical Rod		
NOTE: For additional product details see Apex 2000 se			
Latchbolt Monitoring for Apex Mortise Devices, spec	cify LSM303 or LSM308 Electric Mortise	Lock, see pg. 32.	
ELECTRIC RIM DEVICE			
2103, FL2103 Rim Devices	Electric Lock/Unlock Outside Trim	E2103K	559



Electrical Products - (continued)

DESCRIPTION	PRODUCT NO.	ALL FINISHES
ELECTRIC MORTISE LOCK		
Latchbolt monitoring, "03" Function	LSM303, LSM303F	840
Latchbolt monitoring, "08" Function	LSM308, LSM308F	640
Electric lock/unlock with switch to monitor outside trim (locked/unlocked)	EM303, EM303F	1173
Electric lock/unlock with switches to monitor the outside trim (locked or unlocked) and to monitor the latchbolt	LSEM303, LSEM303F	1226

NOTES:

• Fail Secure "FSE" is furnished standard. When Fail Safe is required specify "FS".

• Electric lock/unlock option specify 24V.

• Price does not include 1-1/4" mortise cylinder. If cylinder is required please see cylinders on pg. 30.

• Lock front furnished beveled.

• When ordering specify: model no., voltage (24V), Fail Safe/Fail Secure, hand and finish.

(e.g. EM303 \times 24V \times FS \times RHRB \times 630)

DEVICE SERIES	DESCRIPTION	DEVICE SIZE	KIT NO.	ALL FINISHES
EXIT ALARM KIT				
	Battery Operated*	3'-0"	ALK-3	
Anov Wido Stilo	Battery Operated	4'-0"	ALK-4	580
Apex Wide Stile .	Remote Power	3'-0"	ALW-3	000
	Remote Power	4'-0"	ALW-4	
	Dattery Onevated*	3'-0"	NALK-3	
Anov Norrow Ctile	Battery Operated*	4'-0"	NALK-4	580
Apex Narrow Stile	Domete Douter	3'-0"	NALW-3	080
	Remote Power	4'-0"	NALW-4	
	Dettern Orenneted*	3'-0"	RALK-3	
D-1:+**	Battery Operated*	4'-0"	RALK-4	520
Reliant**	Damata Davan	3'-0"	RALW-3	528
	Remote Power	4'-0"	RALW-4	
Notes:				
• WH495 Wiring Harness - Required for Remote Ar	ming/Disarming the Alarm.			38

• Narrow and Wide Stile, kits are available in 605, 606, 612, 613, 625, 628, 630 Finishes.

• To order specify Kit No. and Finish (e.g. ALK- 3×630).

* For Battery operated kits a 9 Volt Battery is included.

** Reliant Series, kits are available in 689 or 695 Finishes.

DEVICE SERIES	DESCRIPTION	DEVICE SIZE	KIT NO.	
DOOR POSITION MONITORING SWITCH*				
Apex Wide Stile	Door Position Switch Kit	All	DS880	121
Apex Narrow Stile	Door Position Switch Kit	All	NDS986	121
* Kit includes Endcap and Endcap Mounting Bracket, specify finish.				

DESCRIPTION	PRODUCT NO.	
POWER TRANSFER		
Conc Power Transfer - accepts 5/16" wire bundle - max. 120° degree swing	EPT-5	218
Door Loop - Armored Flex Conduit (less wires) 18" long - max. 120° degree swing	EPT-2	64
Electric Power Transfer	EPT-12C	492



Apex Component Assemblies - Wide Stile

	FUNCTION/		STEEL	629	606, 612 613,	626W
DESCRIPTION ACTIVE CASE (INCLUDES LOCK SID		ASSEMBLY NO.	PLATED	628	630	605 625
Rim - Reversible	01, 02 , 03 05, 08, 14, 15	A2103 A2108	_	557	555	591
Rim - Reversible (Fire Rated)	01, 02 , 03 05, 08, 14, 15	A2103F A2108F	-	695	692	736
Surface Vertical Rod - Reversible	01, 02, 03 05, 08, 14, 15	A2203, A2203F A2208, A2208F				
Mortise - Reversible	01, 02, 03, 05 08, 14, 15	A2303 A2303F	_	557	555	591
Concealed Vertical Rod (metal) - Reversible	01, 02, 03 05, 08, 14, 15	A2803, A2803F A2808, A2808F	_	777		151
Concealed Vertical Rod (wood) - Reversible	01, 02, 03 05, 08, 14, 15	A2703, A2703F A2708, A2708F				
TOP LATCH						
Surface Vertical Rod (630 furnished for 628, includes Latch Cover)	2200, FL2200	TL22, TL22F	_	-	330	374
Concealed Vertical Rod (metal, includes Top Latch & Rod Assembly)	2800, FL2800	TL28-8, TL28-10, TL28F-8, TL28F-10	224	-	-	-
Concealed Vertical Rod (wood, includes Top Latch & Rod Assembly)	2700, FL2700	TL27-8, TL27-10, TL27F-8	344	-	-	-
BOTTOM LATCH						
Surface Vertical Rod (630 furnished for 628, includes Latch Cover)	2200, FL2200	BL22, BL22F	-	-	292	335
Concealed Vertical Rod (metal, includes Top Latch & Rod Assembly)	2800, FL2800	BL28, BL28F	159	-	-	-
Concealed Vertical Rod (wood, includes Top Latch & Rod Assembly)	2700, FL2700	BL27, BL27F	267	-	-	-
COVERS						
ACTIVE CASE						
Rim Rim "10" Function - Handed	2100, FL2100 2110, FL2110	AC21 AC2110				
Surface Vertical Rod Mortise Mortise "10" Function - Handed	2200, FL2200 2300, FL2300 2310, FL2310	AC22 AC23 AC2310	-	112	159	208
Concealed Vertical Rod	2700, FL2700, 2800, FL2800	AC23				
SVR LATCH CASE						
(Top or Bottom) (630 furnished for 628)	2200, FL2200	LC22	_	-	142	173

Notes:

• Assembly Nos. with Suffix "F" designate Assemblies for Fire Exit Hardware.

• Specify Hand for all reversible Active Case Assemblies.



Apex Component Assemblies - Wide Stile

DESCRIPTION	FUNCTION/ DEVICE TYPE	ASSEMBLY NO.	STEEL PLATED	628	606, 612 613, 630	626W 605 625
TOUCHBAR COMPONENTS						
Fouchbar Assembly	All Devices	TBA-3, FLTBA-3, TBA-4,		834	964	1,075
less active case, end cap & brkt.)	All Devices	FLTBA-4, TBA-26, FLTBA-26	-	034	964	1,075
DEVICE ENDCAP						
Endcap	All Devices	EC992	-	-	74	98
Nounting Bracket	All Devices	MB305	51	-	-	-
CENTER CHASSIS						
Concealed Vertical Rod (metal)	2800, FL2800	CCH344	334	-	-	-
TOP ROD						
Surface Vertical Rod	7'-0″	TR1854				
Includes Rod Pin, Clip & Rod Guide)	8'-0"	TR1855				
630 furnished for 626 and 628)	1 0'-0"	TR1857	-	-	85	112
12'-0" is not available on Fire Rated Devices)	12'-0"	TR5197				
	6'-8" to 8'-0"	TR551				
Concealed Vertical Rod (metal)	8'-1" to 10'-0"		123	-	-	-
	6'-8" to 8'-0"	TR554				
Concealed Vertical Rod (wood)	8'-1" to 10'-0"		203	-	-	-
BOTTOM ROD	8-1 1010-0					
Surface Vertical Rod Includes Rod Pin, Clip & Rod Guide)	All Devices	BR1859			85	112
630 furnished for 626 and 628)	All Devices	DKIOJY	-	-	60	112
•						
Concealed Vertical Rod	All Devices	BR553	123	-	-	-
metal) (Includes Bottom bolt)						
Concealed Vertical Rod	All Devices	BR556	203	-	-	-
wood) (Includes Bottom bolt)						_
EXTENDED BOTTOM ROD						
Surface Vertical Rod	All Devices	BR5247-09	-	-	142	173
Concealed Vertical Rod	All Devices	BR5244-09	103	-	-	-
(metal) (Bottom bolt NOT included)		5113211103	105			
Concealed Vertical Rod	All Devices	BR5246-09	103	_	_	_
wood) (Bottom bolt NOT included)	All Devices	DI(J240-05	105	_	-	-
ROD GUIDE, PIN & CLIP						
Surface Vertical Rod	2200, FL2200	RG124	-		44	45
CYLINDER DOGGING KIT						
Cylinder Dogging Kit				154	154	159
1-1/4" Mortise Cylinder not included, see pg. 30)	All Devices	CDK-3, CDK-4	-	154	154	159
DOUBLE CYLINDER KIT - "10" FUNCTION	- HANDED					
Cylinders not included, see pg. 30)						
Rim Device						
Includes locking/cylinder assy., cylinder collar and		RDC-10	-	427	475	550
ctive case cover)						
Aortise Device						
Includes M310 Mortise Lock, extension assy.,		MDC-10	-	1,057	1,105	1,180
ylinder bracket/collar and active case cover)			_	1,007	1,105	1,100
SHIM KIT						
		CMK004	C1			
Due set of 1/8" shims	All Devices	SMK994	61		-	-
BACK PLATE						
Access Control Trim	All Devices	BP21	59	-	-	-
enter Driven Cam						

Note: Converts 2101, 2102, 2103, 2108 to 21 Center driven cam exit device



Apex Component Assemblies - Narrow Stile

DESCRIPTION	FUNCTION/ DEVICE TYPE	ASSEMBLY NO.	STEEL PLATED	628	606, 612 613, 630	626W 605, 625
ACTIVE CASE (INCLUDES LOCK SIDE FIL					,	,
Rim - Non Handed	All Functions	A24 A24F	-	614 750	611 748	610 794
Concealed Vertical Rod metal) - Non Handed	All Functions	A26, A26F	-	614	611	652
COVER						
ACTIVE CASE						
Rim	2400, FL2400	AC24	-	112	159	208
Concealed Vertical Rod	2600, FL2600	AC26				
TOUCHBAR COMPONENTS						
Γouchbar Assembly less active case, end cap & bracket)	All Devices	NTBA-3, FLNTBA-3, NTBA-4, FLNTBA-4		835	972	1,075
DEVICE ENDCAP						
Endcap	All Devices	NEC993	-	-	74	98
Mounting Bracket	All Devices	NMB591	51	-	-	-
CENTER CHASSIS						
Concealed Vertical Rod (metal)	2600, FL2600	CCH343	362	-	-	-
TOP LATCH						
Concealed Vertical Rod	2600	TL28-8, TL28-10	224	-	-	-
metal, includes Top Latch & Rod Assembly)	FL2600	TL28F-8, TL28F-10	224			
BOTTOM LATCH						
Concealed Vertical Rod	2600	BL28	159	-	-	-
metal, includes Bottom Bolt & Rod Assembly)	FL2600	BL28F	133			
TOP ROD						
Concealed Vertical Rod (metal)	6'-8" to 8'-0"	TR551	123	-	-	-
· · ·	8'-1" to 10'-0"	TR552				
BOTTOM ROD						
Concealed Vertical Rod (metal)	All Devices	BR553	123	-	-	-
Includes Bottom Bolt)						
EXTENDED BOTTOM ROD						
Concealed Vertical Rod (metal)	All Devices	BR5244-09	103	-	-	-
Bottom bolt NOT included) CYLINDER DOGGING KIT						_
Narrow Cylinder Dogging Kit 1-1/4" Mortise Cylinder Not Included, see pg.30)	All Devices	NCDK-3, NCDK-4	-	154	154	159
SHIM KIT						
		NEMKOOF				
(it consists of: one set of 1/8" shims	All Devices	NSMK995 (Dull Black)	61	-	-	-
lotor:						

Notes:

• Assembly Nos. with Suffix "F" designate Assemblies for Fire Exit Hardware.

PRECISION

Reliant Component Assemblies

			STEEL		
DESCRIPTION	DEVICE TYPE	ASSEMBLY NO.	PLATED	689, 695	BLACK
COVERS					
ACTIVE CASE					
Rim	5100, FL5100	AC5100	_		80
Surface Vertical Rod	5200, FL5200	AC5200			
SVR Latch Case (Top or Bottom)	5200, FL5200	LC5200	-	-	59
DEVICE ENDCAP			-		
Endcap	All Devices	REC999	50	-	34
Mounting Bracket	All Devices	MB305	50		51
TOP LATCH					
Surface Vertical Rod	5200, FL5200	TL52, TL52F	-	-	223
(Includes Latch Cover)		., .			-
BOTTOM LATCH					
Surface Vertical Rod	5200, FL5200	BL52, BL52F	-	-	187
(Includes Latch Cover)					_
TOP ROD	7'-0″	DTD10C0			
Surface Vertical Rod	7-0 8'-0″	RTR1860		61	
(Includes Rod Pin, Clip & Rod Guide)	8-0 10'-0"	RTR1861 RTR1863	-	01	-
BOTTOM ROD	10-0	2001717			_
Surface Vertical Rod (metal)					
(Includes Rod Pin, Clip & Rod Guide)	All Devices	RBR1864	-	61	-
EXTENDED BOTTOM ROD					
Surface Vertical Rod	All Devices	BR5248-09	-	102	
ROD GUIDE, PIN & CLIP					
Surface Vertical Rod	5200, FL5200	RRG123	-		34
CYLINDER DOGGING KIT					
Reliant Cylinder Dogging Kit				100	
(1-1/4" Mortise Cylinder Not Included)		RCDK-3, RCDK-4	-	123	-
Notes:					

Assembly Nos. with Suffix "F" designate Assemblies for Fire Exit Hardware.
Top and Bottom Latch assemblies are priced with covers, deduct cover price if not required.



Olympian Component Assemblies - Crossbar

	FUNCTION/		606, 612	605
DESCRIPTION	DEVICE	ASSEMBLY NO	613, 630	625
ACTIVE CASE				
Rim - Handed	01, 02, 03	A103	777	868
	05, 08, 14, 15	A108		000
Rim - Reversible	01, 02, 03	AR103	777	868
	05, 08, 14, 15	AR108		000
Rim - Handed	01, 02, 03	A103F	916	1,009
	05, 08, 14, 15	A108F	510	1,005
Rim - Reversible	01, 02, 03	AR103F	916	1,009
	05, 08, 14, 15	AR108F	510	1,000
Surface Vertical Rod - Reversible	01, 02, 03	A203, A203F	777	868
	05, 08, 14, 15	A208, A208F		
Mortise - Handed	All Functions	A303, A303F	777	868
INACTIVE CASE				
All - Reversible	All Devices	B123, B123F	560	645
TOP LATCH				
Surface Vertical	200	TL22	330	374
Rod	FL200	TL22F		574
BOTTOM LATCH				
Surface Vertical	200	BL22	292	335
Rod	FL200	BL22F	252	
COVERS				
ACTIVE CASE				
Rim - Handed	100, FL100	AC10, AC10F		
Rim - Reversible	R100, FLR100	ACR10, ACR10F	160	210
Surface Vertical Rod	200, FL200	AC20, AC20F	100	210
Mortise	300, FL300	AC30, AC30F		
INACTIVE CASE				
Panic Exit Hardware	All Devices	HS123	160	210
Fire Exit Hardware	All Devices	HS123F	100	210
SVR LATCH CASE				
(Top or Bottom)	200, FL200	LC22	142	173
Notes:				

• Assembly Nos. with Suffix "F" designate Assemblies for Fire Exit Hardware.

• Assemblies are priced with covers, deduct cover price if not required.

* Specify Hand for all reversible or handed Active Case Assemblies.



Olympian Component Assemblies - Crossbar

DESCRIPTION	FUNCTION/ DEVICE	ASSEMBLY	NO	STEEL PLATED	606, 612 613, 630	605 625
CROSSBAR*		3' DOOR	4' DOOR		-	
Standard	All Devices	CB123-3	CB123-4	-	109	133
Reinforced	All Devices	CBR123-3	CBR123-4	-	129	153
Knurled	All Devices	CBK123-3	CBK123-4	-	269	296
CROSSBAR PLUG						
	All Devices	CP123		-	25	28
TOP ROD*						
Surface Vert Rod	7'-0"	TR1854				
	8'-0"	TR1855		-	85	112
	10'-0"	TR1857				
	12'-0"	TR5197				
BOTTOM ROD*						
Surface Vertical Rod	All Devices	BR1859		-	85	112
EXTENDED BOTTOM ROD						
Surface Vertical Rod	All Devices	BR5247-09		-	142	173
ROD GUIDE, PIN & CLIP						
Surface Vertical Rod	200, FL200	RG124		-	44	45
BACK PLATE ASSEMBLIES -	RIM DEVICES					
Rim	01, 02, 03	BP103		61	_	_
	05, 08, 14, 15	BP108		UI	-	-
Surface Vert Rod	01, 02, 03	BP203		61		
	05, 08, 14, 15	BP208		01	-	-

NOTES:

* 630 furnished for 626

Trim Component Assemblies

SERIES	DESCRIPTION	KIT NO			
TRIM FUNCTION CO	NVERSION KITS				
4900 Trim	From "03" to "08" or "02" to "14"	FC-08	YFC-08	Olympian	154
V4900 Trim	From "03" to "08" or "02" to "14"	VFC-08	YVFC-08	Olympian	
	From 4900 Trim to V4900 Trim	B-49-01	YB-49-01	Olympian	154
M4900 Trim	From "03" to "08" or "02" to "14"	MFC-08	MYFC-08	Olympian	
2900 Trim	From "08" to "03" (**specify Lever Style and finish)	NFC-03			154
	From "03" to "08" (**specify Lever Style and finish)	NFC-08			
CYLINDER ATTACH	MENT KITS - CYLINDERS NOT INCLUDED				
	1700, 2000, 4900, V4900, 603 and 703A Series Trim	CA-03T			32
Wide Stile	Device, "03" function, no outside Trim	CA-03			18
Narrow Stile	Device, "03" function, no outside Trim	NCA-03			30
	2900 Trim - for "03" function	CA-2903			36
	2900 Trim - for "08" function	CA-2908			36
Reliant	808A Trim (specify finish 689 or 695)	RCA-08			36

** Please see specific catalog pages for finish designation.



Weight Chart

VEIGHTS ARE TO THE NEAREST 0.25 LB.		528	605, 606	, 612, 613, 625,	626W, 630	689, 695
ND FOR ESTIMATING PURPOSES ONLY.	WIDE	NARROW	WIDE	NARROW	OLYMPIAN	RELIANT
DEVICES - LESS TRIM						
Rim	15.00	14.25	18.50	18.00	14.00	15.00
Surface Vertical Rod	18.00	_	23.25	_	19.00	18.50
ess Bottom Rod	17.25	_	21.25	_	18.00	16.75
Mortise	17.00	_	20.00		16.00	
Concealed Vertical Rod (metal)	19.25	18.75	22.50	22.00	—	_
ess Bottom Rod	18.25	17.50	21.50	21.00	—	
Concealed Vertical Rod (wood)	18.75	_	22.50	—	_	_
less Bottom Rod	17.00	—	21.00	—	—	
Device with DE option: add 13.00						
TRIMS						
1700A	3.00	_	3.00	—	3.00	—
2000A	3.25	—	3.25	—	3.25	—
2900A	—	3.00	—	3.00	—	—
1900A, 4900K	5.50	—	5.50		5.50	
/4908A	6.00	_	6.00	—	6.00	—
203	2.00	—	2.00	—	2.00	
501	—	_	—	—	—	0.75
502, 603	—	_			_	1.00
702, 703	—	—	—	—	—	1.75
308A, 814A	—	—	—	—	—	3.25
ACTIVE CASE ASSEMBLY						
Rim Device	2.50	2.00	2.50	2.00	6.00	1.25
/ertical Rod Device	3.00	—	3.00	—	6.00	1.25
Nortise Device	2.25	—	2.25	—	5.50	—
Concealed Vertical Rod (metal)	3.00	1.75	3.00	1.75	—	—
Concealed Vertical Rod (wood)	3.00	—	3.00	—	—	—
TOUCHBAR ASSEMBLY						
3'- 0" Device	10.25	10.25	13.75	13.75	—	10.25
1'- 0" Device	11.50	11.50	15.00	15.00	—	11.00
ELR Device	12.50	12.50	15.00	15.00	—	_
Dummy Touchbar	8.75	8.75	14.50	14.50	—	—
INACTIVE CASE ASSEMBLY						
3'- 0" Device	—	—	—	—	3.00	—
TOP LATCH ASSEMBLY						
Surface Vertical Rod	2.50	_	2.50	—	2.50	2.00
Concealed Vertical Rod	2.75	2.75	2.75	2.75	—	
BOTTOM LATCH ASSEMBLY						
Surface Vertical Rod	2.00	—	2.00	—	2.00	1.75
Concealed Vertical Rod	2.50	2.50	2.50	2.50	—	—
IULLIONS	077		20.00	FLODD		20
11	822			FL822		
IULLION FITTINGS						
C811 0.50						
B811 0.50	MC822F		2.25	KMC822F		3
B822 1.00						
IORTISE LOCK 303, M308, M310 2.75						
OW ENERGY OPERATOR						
-4990 40.00						
-4990T 40.00						
L ECTRONICS 5-161						
- 191						



QUOTING & ORDERING

Price quotations are based on one (1) shipment to one (1) location, and are valid as identified in the quote but in no case longer than one year from the date of the quote. All exceptions will be evaluated on an individual basis.

All quotation requests will be provided by the Stanley Representative where the project is located.

QUOTING PROCESS AND PROCEDURES: The following information is necessary to secure a price quotation from Stanley.

- Distributor Name
- Distributor Location
- Distributor Contact Name & Phone Number
- Distributor e-mail contact
- Project Name
- Project Location
- Bid Date
- Architects Name, Phone Number, and Architects Location
- Specification Writer Name, Phone Number and Location
- Competitive Influence / Specification
- List of materials to be quoted

Every attempt will be made by Stanley to provide the price quotation in a timely manner. Upon completion, you will receive a copy of the quotation which will also include a valid quotation number. Once the project is secured, a copy of the quotation must accompany your purchase order and be forwarded to Stanley Customer Service Department in Indianapolis for processing.

NON-STANDARD PRODUCT REQUEST: Please contact your Stanley Representative to complete a Non-Standard Product Request Form. All requests should be submitted to the following email address:

Email: product_request@sbdinc.com

Upon receipt of a special order request, Stanley will review the configuration and determine if Stanley is capable of making the special order product and will provide a response to the customer. If Stanley is able to make the special order product, Stanley will provide a specific sku/configuration to the customer for the special order product. This sku/configuration must be identified on all Purchase Orders. In addition, the Purchase Order must be marked as a "Special Order".

ORDERING: The following information is required for Stanley to successfully process any order:

- Itemized Purchase Order (PO)
- Stanley Approved Quote

Please send all orders to BAS-orderentry.us@dormakaba.com or by fax to 877-835-1030

NOTE: for detailed information on how to place an order for Stanley Best products as well as Stanley masterkey services please see the detailed section regarding "Stanley Best Ordering".

ADD ON ORDERS FOR QUOTED PROJECTS: To place an addon order from a quoted project the Distributor must include the original quote, PO number and/or Stanley's original order number. Add-On orders will be accepted for a period one (1) year from the original order date. **STOCKING ORDERS:** All orders for stock replenishment should be marked as "Stock" and indicate a "Ship To" address that coincides with the stocking Distributor warehouse location.

INCOMPLETE ORDER PROCESS: All orders are screened upon receipt for complete information. If an order is received incomplete, Stanley Customer Service will make one (1) attempt to contact a Distributor directly for the missing requirements. If the information is not made available to Stanley at that time the order will be referred to the local Stanley Representative for resolution. All incomplete orders will be cancelled if not resolved after sixty (60) calendar days.

PRICE DISCREPANCY PROCESS: All entered orders are reviewed by Stanley Customer Service for accuracy and pricing consistency between the Distributor and Stanley. Any order determined by Stanley, in its sole and absolute discretion, to have a value greater than the Total Price shown on the Distributor purchase order will be held by Stanley for a Price Discrepancy. Stanley quotes are also reviewed to ensure that they are complete, approved, and match the PO. Due to pricing sensitivity, all price discrepancies must be resolved exclusively by your Stanley Representative.

ORDER CANCELLATION/CHANGES: All requests for Order Cancellations and Changes (Quantity, Shipping, Finish, Function, etc) should be sent directly to Stanley Customer Service. Requests via phone will be accepted, but must be accompanied by a written request. Factory Order Number, PO Number, Account Info, and Detailed Changes must be clearly indicated. Change requests can be submitted via the following methods:

Email: BAS-cshelp.us@dormakaba.com Fax: 1-877-835-1030

All order cancellations or changes will be subject to a cancellation fee as defined in Stanley's Terms and Conditions of Sale.

PRODUCTION SCHEDULING AND "DO NOT SHIP BEFORE"

REQUESTS: All orders are scheduled for production and shipping based on current production lead times and availability. Scheduling is completed only when an order is released from both credit and pricing review.

Exceptions to this policy are made only when the PO is clearly marked: "Do Not Ship Before" followed by the date. (Required Date, Expected Date, etc. do not apply) These orders will be scheduled to ship on or after the date listed.

Changes to "Do Not Ship Before" dates are required in writing and should be sent to: BAS-cshelp.us@dormakaba.com.

Be advised orders not clearly marked with a "Do Not Ship Before" designation will be payable within normal terms from the actual shipment date.

EXPEDITE REQUESTS:

- Expedite requests will be reviewed and accommodated by Stanley based on production lead times and availability.
- See the then current Stanley Quick Ship Program for details.



QUOTING & ORDERING (continued)

WHOLESALE PURCHASE: Distributors are also free to utilize Stanley's Authorized Wholesalers to purchase product. Stanley does not make any guarantee of availability or pricing for purchases from an Authorized Wholesaler and the discounts afforded to Distributor by Stanley shall not apply to purchases from an Authorized Wholesaler. The terms and conditions and price of product shall be mutually as agreed between Distributor and Wholesaler.



STANLEY BEST CYLINDER AND PRECISION EXIT DEVICE ORDERS

For current pricing and ordering information associated with Stanley Best cylinders please see the Stanley Best Price Catalog.



RETURNED AUTHORIZATION (RA)

RA REQUESTS: A Return Authorization Form must be utilized to return defective products still under warranty or products deemed repairable by Stanley. All products returned to Stanley must have a correct Return Authorization (RA) number applied to the outside of the shipping carton. All products must be returned within sixty (60) calendar days of RA issue date. This process can take up to seven (7) days after product is received at Stanley's factory. If a defective product presents a security risk, an advance replacement may be requested.

RA PROCESS: Requests for warranty related returns can be initiated by submitting an email to **BAS-rgacreditgrp.us@dormakaba.com**.

The RA Request Form must be completed entirely to process an RA. The following information will be needed:

- End User Name
 - Sales Order Number
 Item Number

• Description of the Problem

Account Number

Contact Name

- Item Quantity
- Phone Number
- Purchaser Order Number
- 1. Upon review and approval of the submitted RA request, a claim number is logged and provided back to the requestor by a Stanley Team member.
- 2. Once a claim number is issued, this number should be noted on all references and communications regarding the applicable situation to ensure a claim is easily identified.
- Defective product should be returned to the address below. The shipment must be marked with the approved RA claim number to ensure prompt processing and attention. All shipping charges prepaid by customer.

BEST Access Solutions, Inc. Attn: Returns Department 6161 East 75th Street Indianapolis, IN 46250

- 4. When material is received at Stanley's factory, Stanley will assess and determine the nature of the defect.
- 5. Defective goods are replaced upon Stanley's determination.
- 6. Credit for material and freight is issued only if deemed appropriate by Stanley. If approved, credit is initiated and a credit memo is mailed to the Distributor within fifteen (15) business days.

PURCHASE ORDERS:

A Purchase Order (PO) will be required if the Product is:

- 1. Defective and not under warranty, or
- 2. An advance replacement is required without verification of whether the product is defective and under warranty.

Please send Purchase Orders to the following:

- Preferred Method Email: BAS-rgacreditgrp.us@dormakaba.com
- Fax: 1-877-835-1030



RETURNED AUTHORIZATION (RA) NON-WARRANTY

RA POLICY: A Return Authorization Form must be utilized to return products that are not defective and otherwise in a resalable condition. Only goods with an invoice date of less than one (1) year will be considered for a non-warranty related return. All materials returned to Stanley for any reason (other than warranty), must have a correct Return Authorization (RA) number applied to the outside of the shipping carton. A thirty percent (30%) re-stocking charge (of the purchase price) will be applied to the Distributor's account for orders returned, including orders that were placed by customer in error. Transportation charges of returned goods must be prepaid by the Distributor. All goods must be returned within sixty (60) calendar days of RA issue date. All goods must be returned in original packaging and be in resalable condition. Product not returned in saleable condition is subject to disposal by Stanley with no credit issued. Commercial Hardware items that are special made to order items will not be returned under any circumstances.

RA PROCESS: Requests for non-warranty related returns can be initiated by submitting an email to **BAS-rgacreditgrp.us@dormakaba.com**.

The RA Request Form must be completed entirely to process an RA. The following information will be needed:

Item Number

- End User Name Sales Order Number
- Account Number
 - Item Quantity
- Contact Name
- Phone Number
 Description of the Problem
- Purchaser Order Number
- 1. Upon review and approval of the submitted RA request, a claim number is logged and provided back to the requestor by a Stanley Team member:
- 2. Once a claim number is issued, this number should be noted on all references and communications concerning said RA.
- 3. Product should be returned to the address below. The shipment must be marked with the approved RA claim number to ensure prompt processing and attention. All shipping charges prepaid by customer.

BEST Access Solutions, Inc. Attn: Returns Department 6161 East 75th Street Indianapolis, IN 46250

- 4. The RA will be processed once material is received at Stanley's factory provided it is received in its original packaging and is in saleable condition.
- 5. Credit is issued to the Distributor account and a credit memo is mailed to the Distributor.

FULFILLMENT ISSUES

Any quality issues (missing parts, wrong parts, handing, finish, etc) should be submitted electronically to: BAS-rgacreditgrp.us@dormakaba.com or your Local Stanley Representative.

Please reference your original Purchase Order (PO) Number, Factory Order Number, Distributor Account, Contact Information (E-mail/Fax), and include a detailed description of the issue.

1) ITEMS MISSING FROM A SHIPMENT: If you have signed your shipment short, Stanley Customer Service will promptly issue a No Charge replacement order for the missing products.

If the shipment was not signed short but after review, Stanley Customer Service determines (based on shipping weights, packing lists, etc) that the order was indeed shipped short, a No Charge replacement will be issued.

If Stanley Customer Service cannot verify a shipping error, an advance replacement order will be entered, charged, and expedited to the Distributor. The quality issue will be forwarded to the Return Authorization Credit Group for resolution.

If it is determined that the item was omitted from the order due to a Stanley order entry error, a change order will be entered and expedited for the missing products.

Please see Stanley's price book for further detail.

2) WRONG ITEMS RECEIVED (parts, handing, function, finish, etc):

Advanced replacements will be issued for any wrong items received. **Such orders will becharged based on pricing/ discounts from the original order.** The issue will be forwarded to Stanley's Return Authorization Credit Group for resolution.

Any quality issue that is determined to be either a Stanley order entry and/or manufacturing error will have an advanced replacement order entered and will be expedited. An RA will be issued to return the incorrect products. No re-stock fee will apply for Stanley order entry and/or manufacturing errors.

October 2015



ORDER FORM

BEST Access Solutions, Inc.

Attn: Precision Hardware 6161 East 75th Street Indianapolis, IN 46250

Order Form:	P.O. #	
Date		
Sold To:		
Phone Number:	Date Required:	
Placed By:	Job Name:	
Entered By:	Salesperson:	
	Shop Via:	

Quantity	Product Description	Handling	Finish	Door Size

17679-S3 5/12



RETURN ORDER REQUEST

□ <u>Return for Replacement</u> □ <u>Return for Credit</u>	
Date of Request:	
Original Order:	NATURE OF PROBLEM
Date of Request:	
Original P.O.:	Manufacturing Defect
Invoice #:	Warranty Evaluation
Customer Name:	Missing Parts
Account Number:	Wrong Matterials Received
Address:	Wrong Matterials Ordered
City:	Wrong Quantity
State:	Return Inventory
Contact Name:	□ Other:
Email:	
Phone:	Note: All returns shall be subject to Stanley's current Terms of Sale and Warranty as outlined in Stanley's price catalog.
Ship Replacement Material to Address Above	Ship Replacement Material to Address on Order

DETAILED DESCRIPTION OF DEFECT OR REASON FOR RETURN

	RETURN MATERIAL					
Line Item #	Quantity	Product Nomenclature	Product Description			

Please e-mail completed form to BAS-rgacreditgrp.us@dormakaba.com or Fax to 1-888-214-1918



Notes	





Notes



6161 East 75th Street Indianapolis, IN 46250 USA

Phone 855-365-2407

precisionhardware.com



dormakaba.com