LMCP Series Relay Panel Interiors (LMCP8, LMCP24, LMCP48)

Runs scheduled and photocell events autonomously

Easy setup via LMCT-100 handheld configuration tool

HDR relays include switch for manual override even when panel is powered off



Native BACnet communications for network control solutions

Compatible with Digital Lighting Management switches, sensors and input devices

99 control groups accessible via handheld configuration tool

PROJECT	
OCATION/TYPE	

Product Overview

Description

The LMCP series panel provides simple network-capable lighting control enabling the automation of lighting functions throughout an entire facility. The HDR relays in the panel can respond directly to inputs from Digital Lighting Management (DLM) switches, occupancy sensors, daylight sensors, and input modules.

Operation

Relays in each LMCP panel can be assigned to up to 99 automation groups in any combination. Each group can respond to unique scheduled events and light/dark photocell operations set up via an LMCT-100 handheld configuration tool. A group can also respond to schedules sent from a Segment Manager or a BACnet-enabled building automation system (BAS). Individual relays, or groups of relays, can also be controlled by DLM digital switches, occupancy sensors, LMLS series daylight sensors, and LMIO series input modules. Controls are assigned to relays using Push n' Learn directly from the user input device, or via an LMCT-100.

Networking

Multiple panels may be networked together for global control operation without the use of a Segment Manager or BAS. The LMCP panel also provides a native-BACnet integration solution via BACnet MS/TP. Relay, group, and control device status, including occupancy sensor status, are available as BACnet objects. When a WattStopper Segment Manager is used, it will automatically recognize LMCP panels and map them to the browser-based user interface so that they can be configured with minimal additional setup.

Applications

LMCP panels provide effective, code-compliant control of building exterior lighting as well as larger interior areas that are not suited for DLM distributed controls. Recommended applications include office building lobbies, corridors, loading docks, etc., as well as school gymnasiums, commons areas and hallways. LMCP panels are also ideal for retrofit scenarios where mounting control equipment near existing branch circuit breakers is beneficial and digital switch and sensor devices and load parameter configurability are required to meet complex operational sequences.

Features

- Standard single pole heavy duty relays UL and cUL listed for both lighting and plug loads
- Available in interiors sized for 8, 24, or 48 relays maximum
- LMCT-100 handheld configuration tool recommended for setup
- Runs event-based schedule routines independently (does not require BAS or Segment Manager)
- Supports astronomical, time-based, and photocell-based event types
- Two free-topology DLM Category 5e local networks for DLM sensors, switches, and LMIO series input modules
- Additional power available for low voltage switches or accessories
- Qualifies for use in ARRA-funded projects



Specifications

- Input voltage options, 120/277V 60 Hz, 120/347V, 60 Hz, 240V 50 Hz
- Class 2 connection to two independent DLM local networks:
 - 24VDC output, up to 250mA across 2 RJ45 ports per local network
- Free-topology DLM local network segments may include digital switches and sensors;
 Category 5e cable, up to 1,000 ft. total per local network
- Terminals for connection to DLM segment network (BACnet MS/TP)
- Segment network parameters:
 - WattStopper LM-MSTP wire
 - Linear topology; 4000 ft. maximum per segment
- Accessory power available:
 - -LMCP8, 800 mA @ 24VDC
 - -LMCP24, 1000 mA @ 24VDC
 - -LMCP48, 1000 mA @ 24VDC

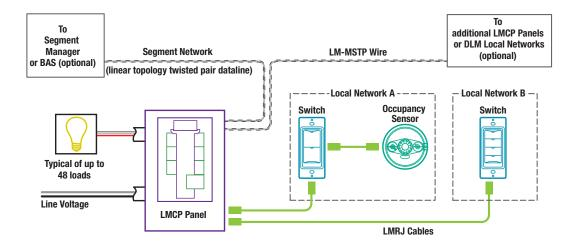
- HDR relays:
 - Coil voltage, 24 VDC, pulse ON and pulse OFF
 - Mechanically latched contacts
 - ½" K.O. mounting, LV plug-connection, individually replaceable
 - UL 20 listed for receptacle circuit control
 - Contact ratings:

30 amps ballast @ 277V 20 amps ballast @ 347V 20 amps tungsten @ 120V 30 amps resistive @ 347V 1.5 HP @ 120V

- SCCR (short circuit current rating) 14,000 amps with HDR Heavy Duty Relay
- Operating conditions: for indoor use only; 32-131°F (0-55°C); 5-95% RH, non-condensing
- UL and cUL listed
- Five year warranty

Connecting

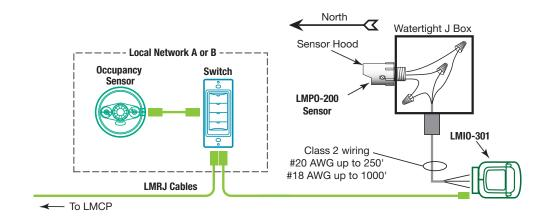
Sample DLM Panel Connection Diagram





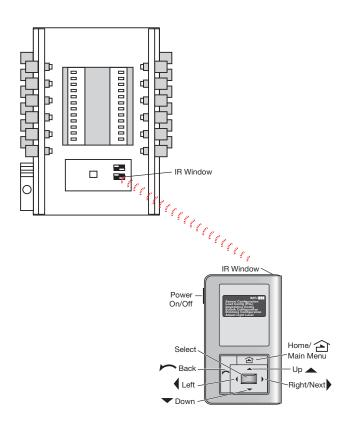
Connecting

LMIO-301 Connection and Wiring Diagram



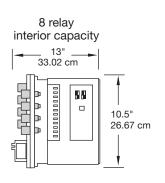
Set Up and Diagnostics

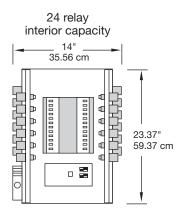
LMCP Set Up using LMCT-100 Handheld Configuration Tool

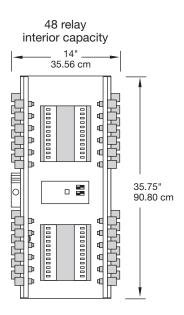




Panel Interior Dimensions







Ordering Information

	Installed Options			
Interior Capacity	Voltage Options	Relay Count	Emergency Relays	Coil Voltage
LMCP8	115/277	HDR relays	EM relay count	115
LMCP24	115/347	installed (max	(Not available in 8-relay size	240
LMCP48	240	of interior	panels; max. of 24 in 24-relay	277
		capacity)	or 48-relay size interior)	347
LMCT-100	Digital Wireless Con	figuration Tool	•	

Order enclosures for LMCP panel interiors separately.