CRAFTED to PERFECTION













INSPIRED BY THE WORLD AROUND US. CRAFTED FOR YOUR LIVING ROOM.

We've never been ones to blindly follow the latest trends. We prefer to explore, imagine, lead and set the trends ourselves. Our worldclass designers stay away from the safe confines of the status quo, seeking inspiration in the world around them. And as we begin to turn that inspiration into something beautiful and exquisite, we don't use computers or restrictive templates. Each design is hand sketched to capture every painstaking detail of our vision.

After inspiration finds its way onto paper, we build the fan out ourselves to guarantee every aspect of the fan is crafted to perfection. We guide the entire process, assuring each model lives up to our reputation of breathtaking design, highest-quality materials, innovative engineering and flawless functionality. And then, we put each fan through the most rigorous testing the industry has ever known. The result is a fan that's not just a fan, but a conversation-generating centerpiece of any room in your home.





ELEGANCE with a personal touch.

INSPIRED DESIGN

Our designers put their stamp on each fan, taking inspiration from the world's most celebrated architecture. Designs are hand sketched to give every model an organic look that our artisans bring to life.

METICULOUS DETAILS

From premium materials and ornate design to seamless transitions and hidden hardware, we fret over each and every detail to deliver your home's newest masterpiece.

CUSTOM BEAUTY

A wide variety of blade styles that are compatible with all new fans makes it easier than ever to add your very own personal touch. And with a streamlined offering of light fixtures, you'll find the perfect lighting option to complement your style and taste.

WHY CASABLANCA IS THE WORLD'S FINEST CEILING FAN.

RIGOROUS TESTING

We hold ourselves to a much higher standard than the industry does. A 20,000 repetitions shake test, a drop test that's six inches higher than regulation, UV chamber testing and random quality assurance tests that aren't required. These are just a few of the ways we stand above the competition to assure your fan will last.

THE VERY BEST MOTORS

Engineered to work flawlessly over the life of your fan, our high-end motors are ENERGY STAR® qualified and at the top of their class in air movement. All while being the industry's most quiet designs.

INNOVATIVE CONTROLS

Highly advanced yet simple to use, our allin-one control makes it extremely easy to get the most out of your Casablanca ceiling fan.



DESIGNED FOR YOU AND THE WORLD YOU LIVE IN.

Seeking excellence doesn't stop with design and engineering. We put thousands of hours into developing a fan that's more efficient, so you can feel good about your energy savings and your contribution to the environment. Casablanca motors move more cubic feet of air per minute (CFM) while using significantly less energy. Fan blades are set at the optimum pitch to deliver maximum airflow at any speed. Even at the highest setting, each fan uses about the same amount of power as a 100-watt lightbulb.

Our new fans are ENERGY STAR[®] qualified along with many that were already part of the Casablanca collection. This means they provide even greater energy efficiency. Look for the ENERGY STAR logo throughout the catalog. Specific

fan models are equipped with highly efficient compact fluorescent bulbs, and are California 24 compliant for maximum energy savings.

To simplify things, we've included this informational energy chart for every fan:



38" to 48" ceiling fans have airflow efficiencies ranging from approximately 71 to 86 cubic feet per minute per watt at high speed.

49" to 60" ceiling fans have airflow efficiencies ranging from approximately 51 to 176 cubic feet per minute per watt at high speed.

CONSERVATION TIP: Operating a fan in an unoccupied room wastes energy, so turn it off when leaving the room.

Attention to detail continues past the design and creation of our fans. Should you have any concerns with your Casablanca fan, a trained representative will be sent to your home to service it. Simply call us at 1-888-227-2178 for referral to your local Authorized Service Center. If In-Home Service is not available in your area, Casablanca offers pre-paid freight for you to send the fan to the Casablanca Factory Service Center. It will be repaired and returned to you at no charge.

Casablanca's Comprehensive Warranty, the most extensive in the industry, also includes:

LIFETIME MOTOR WARRANTY

Each fan includes a one-year warranty on finish, component parts, accessories and electronics.

With this extensive coverage, you can enjoy the beauty, quality and performance of your Casablanca products for decades to come.



QUALITY CRAFTSMANSHIP BACKED BY 120-DAY IN-HOME SERVICE

All Casablanca fan motors, even on Damp- and Wet-rated models, are guaranteed for life.

ONE-YEAR PARTS AND ELECTRONICS WARRANTY



ICON LEGEND

SPECIAL FEATURES



BLADES

CUSTOM CASABLANCA AND OTHER NEW COLLECTIONS

COMPATIBLE WITH EXCLUSIVE BLADES e

COMPATIBLE WITH •• BADGE-STYLE BLADES



LIGHTING

沠



INCLUDES UPLIGHT OR ACCENT LIGHT

TABLE OF CONTENTS

CEILING FANS

CUSTOM CASBLANCA

Introduction & Blade Choices
Holliston
Coletti
Areto
Adelaide
Capistrano
Brescia Control
Brescia Pullchain
Academy
Charthouse
Panama Control
Panama Pullchain
Panama XLP Control
Compass Point

TRADITIONAL

Fordham
Alessandria
Ainsworth 60"
Ainsworth Gallery 60"
Ainsworth 54"
Ainsworth Gallery 54"
Concentra
Concentra Gallery
Panama Gallery
Panama DC
Capistrano Gallery
Victorian
19th Century

TRANSITIONAL

Academy Gallery	
Holliston Gallery	
Whitman	
Bel Air	
Fellini	
Fellini DC	
Utopian	
Utopian Gallery	

CONTEMPORARY

Zudio 55
Aris
Riello
Stealth DC
Stealth
Bullet

Гегсега	2
Fribeca 60"6	
Fribeca 52"6	4
Malibu Star	5
Frident	6

LOW PROFILE

Durant (with Light Kit) 54"	59
Durant (w/o Light Kit) 54"7	'O
Durant 44"	71
Caledonia	72
Isotope 52"	73
Isotope 44"	74

DÉCOR SPECIFIC

Candelier	11															 77
Mission																 78

OUTDOOR

Heathridge
Caneel Bay
Heritage
Atria
Wailea
Charthouse
Compass Point
Capistrano
Utopian
Utopian Gallery90
Aris
Panama Pullchain
Panama Control

ACCESSORIES

Lighting	95-98
Controls	99-100
Lighting Compatibility Guide	101-102
Hanging System	103-104

SPECIFICATIONS

Ceiling Fan Specs	105-108
Motor Finish Reference Chart	. 109-110
Motor Finishes	111

INDEXES

Numerical and Alphabetical..... Inside Back Cover

				1	С)-13
						.14
						. 15
						. 16
						. 17
						. 18
						. 19
						20
						. 21
						22
						23
						24
						25
						29

						30
						. 31
						32
						33
						34
						35
						36
				 3	7	-38
						39
						40
						. 41
						42

														45
														46
														47
														48
·	•	•	·	·	·	·	·	·	·	·	·	·	·	49
														50
														. 51
														ΕQ
·	•	•	·	·	·	·	·	·	·	·	·	·	·	52
														55
														56
														57



CUSTOM CASABLANCA



CHOOSE YOUR BLADE INSIDE





INDOOR BLADES



OUTDOOR BLADES

Capistrano	Charthouse	Coletti	Compass Point	Holliston	Panama Control	Panama Pullchain	Panama XLP
•	•	•	•	•	•	•	•
•	•	•	•	•	•	•	•
•	•	•	•	•	•	•	•
•	•	•	•	•	•	•	•
•	•	•	•	•	•	•	•
•	•	•	•	•	•	•	•
•	•	•	•	•	•	•	•
•	•	•	•	•			
•	•	•	•	•			
•	•	•	•	•			
•	•	•	•	•	•	•	•
*		*		*			

	 Blades suitable for Indoor Use only All-Weather ABS Blades designed for use in any environment-indoors or out. For use outdoors, fan must be Damp or Wet Listed Blades 	Academy	Adelaide	Areto	Brescia	Brescia Pullchain	Capistrano	Charthouse	Coletti	Compass Point	Holliston	Panama Control	Panama Pullchain	
99013	Black Mahagany (52"-54")	*	*	*	*	*	*	*	*	*	*			
99014	Cottage White Beadboard (52°-54°)							*		*		*	*	
99015	Distressed Antique Halifax (52°-54°)	*	*	*	*	*	*	*	*	*	*			
91066	Plantation Wicker (52°-54°)	*	*	*			*	*	*	*	*			
21066	Cottage White (58°-60″)							*		*		*	*	
99018	Espresso (58°-60°)	*		*	*	*		*		*	*	*	*	
99021	Matte Snow White (52°-54')	*	*	*			*		*		*	*	*	
99022	Cocca (52°-54')	*	*		*	*	*	*	*	*	*	*	*	
99174	Hi-Gloss Snow White (52"-54")	•	•	•			•				•	•	•	
99175	Light Walnut / Whitewashed Distressed Oak (52°-54″)	•	•	•	•	•	•	•	•	•	•	•	•	
96176	Gray Washed / Light Washed (52°-54°)	•	•	•	•	•	•	•	•	•	•	•	•	
<i>L</i> 2166	Mountain Timber (52"-54")	●	•	•	•	•	•	•	•	•	•	●	●	



BUILD YOUR DREAM FAN



Any Casablanca fan can be installed indoors, but look for these icons to guickly see if the fan is also rated for outdoor use.



Each collection page shows available motor styles and finishes.



The foldout on page 11 will serve as an easy side-by-side reference to help you select the perfect blade set for your fan.



Look for our design team's lighting recommendation for each collection, or choose from all available options shown on pages 95-98.




Every fan comes with either a wall control or 4-speed pullchain, but you can choose to add the optional remote control.



HOLLISTON E C

MOTOR FINISHES



BLADES

Customize your fan with blades that reflect your style. Choose from a variety of finishes and shapes. See foldout on page 11.



CONTROLS





59534

Brushed Nickel motor

Not included (shown with): 99007 Smoked Walnut / Espresso veneer blades

The Holliston ceiling fan combines classic style with ultimate performance and convenience.

FEATURES

- Direct Drive™ motor / lifetime motor warranty
- 54"-60" blade span
- Multiple blade choices available (blades sold separately)
- •188 x 20 motor
- Light kits sold separately









A: 59533

Snow White motor shown with 99005 Matte Snow White / Cottage White blades

3: 59534

Brushed Nickel motor shown with 99007 Smoked Walnut / Espresso veneer blades

C: 59535

Antique Brass motor shown with 99006 Walnut / Burnt Walnut veneer blades



99019 (optional) New Universal Control System Four-speed remote control and receiver with full-range light dimming and CFL mode.

LIGHTING Our design team's recommended lighting option.



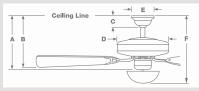
99103 Four-Light Fitter in Brushed Nickel

99041

21/4" Side Glass with Slant Shape in Cased White

For all other compatible light fixtures, see pages 95-98.

DIMENSIONS AND ENERGY INFORMATION (AT HIGH SPEED)



Dimensions A: 12.47"	Airflow 7,001 cfm
B: 10.50" C: 2.75" D: 13.94 "	Electricity Use 85 w
E: 6.49 " F: –	Airflow Efficiency 82.37 cfm/w

*Energy information based on 99004 blade set.

14



Cottage White motor

Not included (shown with): 99017 Cottage White All-Weather blades

Old World collides with New in this simple-yet elegant–design. Add class and style to both traditional and modern interiors.

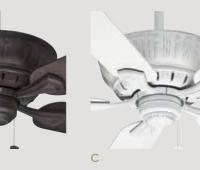
FEATURES

- Direct Drive[™] motor / lifetime motor warranty
- 54"-60" blade span
- Multiple blade choices available (blades sold separately)
- 188 x 20 motor
- Light kits sold separately



MOTOR FINISHES





A: 55054 Aged Bronze motor shown with 99011 carved wood blades

: 55055 Brushed Cocoa motor shown with 99015 Distressed Antique Halifax All-Weather blades

C: 55056

Cottage White motor shown with 99017 Cottage White All-Weather blades

99023

99062

Glass Bowl Fitter


Toffee Glass Bowl

For all other compatible light fixtures, see pages 95-98.



ARETO NEW REALES SOID Sold Separately

MOTOR FINISHES



BLADES

Customize your fan with blades that reflect your style. Choose from a variety of finishes and shapes. See foldout on page 11.



CONTROLS



BLADES

Customize your fan with blades that reflect your style. Choose from a variety of finishes and shapes. See foldout on page 11.



CONTROLS

Included 4-Speed Pullchain



LIGHTING

Our design team's recommended lighting option.



DIMENSIONS AND ENERGY INFORMATION (AT HIGH SPEED)



*Energy information based on 99004 blade set.

15 2014 Casablanca Catalog

54121 Industrial Rust motor

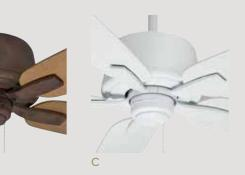
Not included (shown with):

99006 Walnut / Burnt Walnut veneer blades

For a modern look you can still make your own, the Areto can't be beat. Custom Casablanca's most contemporary fan design to date.

FEATURES

- Direct Drive[™] motor / lifetime motor warranty
- 54"-60" blade span
- Multiple blade choices available (blades sold separately)
- 172 x 20 motor
- Light kits sold separately



A: 54120

Brushed Nickel motor shown with 99007 Smoked Walnut / Espresso veneer blades

B: 54121

Industrial Rust motor shown with 99006 Walnut / Burnt Walnut veneer blades

C: 54122

Snow White motor shown with 99005 Matte Snow White / Cottage White blades

99019 (optional) New Universal Control System Four-speed remote control and receiver with full-range light dimming and CFL mode.

LIGHTING Our design team's recommended lighting option.

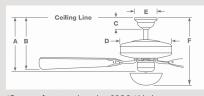


99023 Glass Bowl Fitter

99059 Cased White Glass Bowl

For all other compatible light fixtures, see pages 95-98.

DIMENSIONS AND ENERGY INFORMATION (AT HIGH SPEED)



Dimensions	Airflow
A: 13.11 "	6,200 cfm
B: 11.74 "	Electricity Use
C: 2.75"	82 w
E: 6.49"	Airflow Efficiency
F: –	75.4 cfm/w

*Energy information based on 99004 blade set.

16



Aged Bronze motor

Not included (shown with): 99015 Distressed Antique Halifax All-Weather blades

When a room beckons for something simple, this new customizable fan answers the call. Introducing the industry's simplest "design your fan" system.

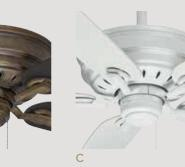
FEATURES

- Direct Drive[™] motor / lifetime motor warranty
- 54"-60" blade span
- Multiple blade choices available (blades sold separately)
- 172 x 20 motor
- Light kits sold separately

ADELAIDE IN AUGUSTA

MOTOR FINISHES





A: 54116 Antique Brass motor shown with 99002 veneer blades

: 54117 Aged Bronze motor shown with 99015 Distressed Antique Halifax All-Weather blades

C: 54118

Snow White motor shown with 99017 Cottage White All-Weather blades

BLADES

Customize your fan with blades that reflect your style. Choose from a variety of finishes and shapes. See foldout on page 11.



CONTROLS

Included 4-Speed Pullchain 99019 (optional) New Universal Control System Four-speed remote control and receiver with full-range light dimming and CFL mode

LIGHTING

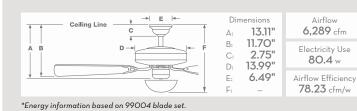
Our design team's recommended lighting option



99091 Outdoor Four-Light Fixture in Maiden Bronze

For all other compatible light fixtures, see pages 95-98.

DIMENSIONS AND ENERGY INFORMATION (AT HIGH SPEED)





CAPISTRANO[°] **ELADES** Sold Separately C

MOTOR FINISHES



BLADES

Customize your fan with blades that reflect your style. Choose from a variety of finishes and shapes. See foldout on page 11.



CONTROLS



CAPISTRANO[°] | CUSTOM CASABLANCA

54029

Brushed Nickel motor


Not included (shown with): 99007 Smoked Walnut / Espresso veneer blades

Subtle sophistication is a dominant theme in today's décor. Nothing complements this attitude like the Capistrano, with a soft, sculpted look and the nautical suggestion of seashells.

FEATURES

- Direct Drive™ motor / lifetime motor warranty
- 54"-60" blade span
- Multiple blade choices available (blades sold separately)
- Select models ETL rated for damp or humid locations
- 172 x 20 motor
- Light kits sold separately





A: 54028

Snow White motor shown with 99001 Matte Snow White / Cottage White blades



B: 54029

Brushed Nickel motor shown with 99007 Smoked Walnut / Espresso veneer blades

54030

Brushed Cocoa motor shown with 99003 Vintage Rosewood / Wine Country Distressed veneer blades



99019 (optional) New Universal Control System Four-speed remote control and receiver with full-range light dimming and CFL mode.

LIGHTING

Our design team's recommended lighting option.

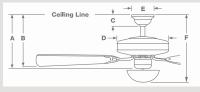


99023 Glass Bowl Fitter

99062 Toffee Glass Bowl

For all other compatible light fixtures, see pages 95-98.

DIMENSIONS AND ENERGY INFORMATION (AT HIGH SPEED)



Dimensions	Airflow
A: 13.12"	6,496 cfm
B: 11.67" C: 2.75" D: 12.50"	Electricity Use 82.5 w
E: 6.50 "	Airflow Efficiency
F: –	78.7 cfm/w

*Energy information based on 99004 blade set.



Brushed Nickel motor

Not included (shown with): 99007 Smoked Walnut / Espresso veneer blades

Traditional style meets modern functionality. The same artisan-inspired feel of the classic Brescia with innovative four-speed wall control.

FEATURES

- Direct Drive[™] motor / lifetime motor warranty • 54"-60" blade span
- Multiple blade finish choices available (blades sold separately)
- 188 x 20 motor
- Light kits sold separately

BRESCIA CONTROL SIGNAL SIGNAL

MOTOR FINISHES





A: 55019

Brushed Nickel motor shown with 99007 Smoked Walnut / Espresso veneer blades

B: 55020 Maiden Bronze motor shown with 99006 Walnut / Burnt Walnut veneer blades

BLADES

Customize your fan with blades that reflect your style. Choose from a variety of finishes and shapes. See foldout on page 11.



CONTROLS



Included New Universal Control Four-speed wall control with full-range light dimming, reversing and CFL mode.

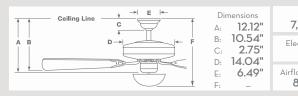
99020 (optional) New Universal Remote Four-speed remote control with full-range light dimming, reversing and CFL mode.

LIGHTING

Our design team's recommended lighting option.



DIMENSIONS AND ENERGY INFORMATION (AT HIGH SPEED)



99103 Four-Light Fitter in Brushed Nickel

99041 2¹/₄" Side Glass with Slant Shape in Cased White For all other compatible light fixtures, see pages 95-98.

Airflow 7,282 cfm Electricity Use 88 w Airflow Efficiency **83** cfm/w





MOTOR FINISHES



BLADES

Customize your fan with blades that reflect your style. Choose from a variety of finishes and shapes. See foldout on page 11.



CONTROLS



55015 Brushed Cocoa motor

Not included (shown with): 99009 Walnut / Burnt Walnut veneer blades

The Brescia fan brings warmth and beauty to any room setting. For Arts and Crafts-inspired look, select richly toned wood blades.

FEATURES

- Direct Drive™ motor / lifetime motor warranty
- 54"-60" blade span
- Multiple blade finish choices available (blades sold separately)
- •188 x 20 motor
- Light kits sold separately











A: 55015

Brushed Cocoa motor shown with 99009 Walnut / Burnt Walnut veneer blades

B: 55016

Brushed Nickel motor shown with 99007 Smoked Walnut / Espresso veneer blades

99019 (optional) New Universal **Control System** Four-speed remote control and receiver with full-range light dimming and CFL mode.

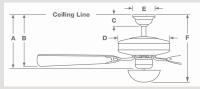
LIGHTING Our design team's recommended lighting option



99090 Outdoor Four-Light Fixture in Brushed Cocoa

For all other compatible light fixtures, see pages 95-98.

DIMENSIONS AND ENERGY INFORMATION (AT HIGH SPEED)



Dimensions A: 12.12"	Airflow 7,533 cfm
B: 10.54" C: 2.75" D: 14.04"	Electricity Use 86 w
E: 6.49 " F: –	Airflow Efficiency 87.7 cfm/w

*Energy information based on 99004 blade set.

20



Brushed Nickel motor

Not included (shown with): 99007 Smoked Walnut / Espresso veneer blades

The smart-looking Academy teaches an important lesson in design flexibility. Its transitional styling and wide selection of finish options make this ceiling fan a scholarly choice for living rooms, great rooms, bedrooms or almost any other room in the house.

FEATURES

- Direct Drive[™] motor / lifetime motor warranty
- 54"-60" blade span
- Multiple blade choices available (blades sold separately)
- 172 x 20 motor
- Light kits sold separately

ACADEMY BLADES Sold Separately

MOTOR FINISHES







- A: 54083 Snow White motor shown with 99005 Matte Snow White / Cottage White blades
- :54084 Brushed Nickel motor shown with 99007 Smoked Walnut / Espresso veneer blades
- C: 54085
- Maiden Bronze motor shown with 99006 Walnut / Burnt Walnut veneer blades

99103

99041

Cased White

see pages 95-98.

Four-Light Fitter in Brushed Nickel

2¹/₄" Side Glass with Slant Shape in

For all other compatible light fixtures,

BLADES

Customize your fan with blades that reflect your style. Choose from a variety of finishes and shapes. See foldout on page 11.



CONTROLS



99019 (optional) New Universal Control System Four-speed remote control and receiver with full-range light

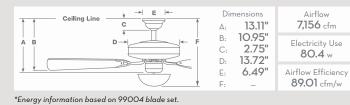
dimming and CFL mode.

LIGHTING

Our design team's recommended lighting option




DIMENSIONS AND ENERGY INFORMATION (AT HIGH SPEED)*



2

CHARTHOUSE[®] **Example** wet **BLADES Sold** Sold Separately

MOTOR FINISHES





BLADES

Customize your fan with blades that reflect your style. Choose from a variety of finishes and shapes. See foldout on page 11.



CONTROLS





55012 Cottage White motor

Not included (shown with): 99014 Cottage White Beadboard All-Weather blades

Transport yourself to a secluded beach house from any room in your home. With its delightfully simple styling, the Charthouse creates a relaxed, airy feel that will truly take you away. Choose the perfect blade and finish combination to match your style.

FEATURES

- Direct Drive™ motor / lifetime motor warranty
- 54"-60" blade span
- Multiple blade choices available (blades sold separately)
- ETL rated for wet locations
- 188 x 20 motor
- Light kits sold separately





Maiden Bronze motor shown with 99016 Plantation Wicker All-Weather blades B: 55011 Aged Bronze motor shown with

A: 55010

99018 Espresso All-Weather blades

C: 55012

Cottage White motor shown with 99014 Cottage White Beadboard All-Weather blades

LIGHTING

Our design team's recommended lighting option.

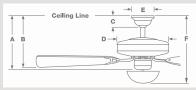


99077 Low Profile Fitter in Maiden Bronze

99084 Low Profile Glass in Toffee

For all other compatible light fixtures, see pages 95-98.

DIMENSIONS AND ENERGY INFORMATION (AT HIGH SPEED)





*Energy information based on 99004 blade set.

22



99019 (optional) New Universal

Control System Four-speed remote control and receiver with full-range light dimming and CFL mode



Antique Brass motor

Not included (shown with): 99003 Wine Country Distressed / Vintage Rosewood Distressed veneer blades

Everything you could possibly want in a fantimeless classic design, superb air movement, energy efficiency and a variety of motor finish, blade and lighting options. The Panama Control could be the only fan you ever need.

FEATURES

• Direct Drive[™] motor / lifetime motor warranty • 52"-58" blade span

C: 55029

Aged Bronze motor

shown with 99002

veneer blades

F: 55032

99052

Globe Fixture in

Brushed Cocoa

see pages 95-98.

Walnut / Burnt Walnut

Antique Brass motor

Country Distressed /

Vintage Rosewood

shown with 99003 Wine

Distressed veneer blades


For all other compatible light fixtures,

- Multiple blade finish choices available (blades sold separately)
- Select models ETL rated for damp or humid locations
- 188 x 20 motor

C

• Light kits sold separately

PANAMA CONTROL



Customize your fan with blades that reflect your style. Choose

from a variety of finishes and shapes. See foldout on page 11.

A: 55027 Snow White motor shown with 99001 Matte Snow White / Cottage White blades D: 55030 Brushed Cocoa motor shown with 99002 Walnut / Burnt Walnut veneer blades

(T) DAMP

B: 55028

Brushed Nickel motor shown with 99007 Smoked Walnut / Espresso veneer blades

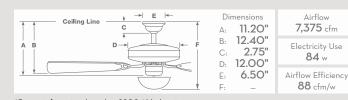
E: 55031 Cottage White motor shown with 99014 Cottage White Beadboard All-Weather blades (T) DAMP

LIGHTING

Our design team's recommended lighting option.



DIMENSIONS AND ENERGY INFORMATION (AT HIGH SPEED)*



*Energy information based on 99004 blade set.

PANAMA PULLCHAIN



BLADES

Customize your fan with blades that reflect your style. Choose from a variety of finishes and shapes. See foldout on page 11.



CONTROLS



CONTROLS

BLADES



New Universal Control Four-speed wall control with full-range light dimming, reversing and CFL mode.

99020 (optional) New Universal Remote Four-speed remote control with full-range light dimming, reversing and CFL mode.

23 2014 Casablanca Catalog

PANAMA[®] PULLCHAIN | CUSTOM CASABLANCA



55023

Aged Bronze motor

Not included (shown with): 99002 Walnut / Burnt Walnut veneer blades

All the pluses of the Panama with an added pullchain. Classic design, excellent air movement, energy efficiency and a wide variety of motor finish, blade and lighting options. No need to look any further.

FEATURES

- Direct Drive™ motor / lifetime motor warranty
- 52"-58" blade span
- Multiple blade finish choices available (blades sold separately)
- Select models ETL rated for damp or humid locations
- 188 x 20 motor
- Light kits sold separately







B: 55022 Brushed Nickel motor shown with 99007 Smoked Walnut / Espresso veneer blades

C: 55023

Aged Bronze motor shown with 99002 Walnut / Burnt Walnut veneer blades



F: 55026 Antique Brass motor shown with 99003 Wine Country Distressed / Vintage Rosewood Distressed veneer blades

99019 (optional) New Universal **Control System** Four-speed remote control and receiver with full-range light dimming and CFL mode.

A: 55021 Snow White motor shown with 99001 Matte Snow White / Cottage White blades

D: 55024 Brushed Cocoa motor shown with 99002 Walnut / Burnt Walnut veneer blades

Cottage White motor shown with 99014 Cottage White Beadboard All-Weather blades

E: 55025

LIGHTING

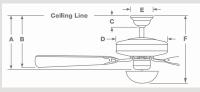
Our design team's recommended lighting option



99087 Outdoor Four-Light Fixture in Aged Bronze

For all other compatible light fixtures, see pages 95-98.

DIMENSIONS AND ENERGY INFORMATION (AT HIGH SPEED)



Dimensions A: 11.20"	Airflow 7,264 cfm
B: 12.40" C: 2.75" D: 12.00"	Electricity Use 91 w
E: 6.50 " F: –	Airflow Efficiency 80 cfm/w

*Energy information based on 99004 blade set.

www.casablancafanco.com

CUSTOM CASABLANCA | PANAMA[®] XLP CONTROL



59095

Cottage White motor

Not included (shown with): 99001 Matte Snow White / Cottage White blades


Everything you could possibly want in a fantimeless classic design, superb air movement, energy efficiency and a variety of motor finish, blade and lighting options. The Panama XLP Control could be the only fan you ever need.

FEATURES

- XLP 2000 / lifetime motor warranty • 52"-58" blade span
- Multiple blade finish choices available (blades sold separately)

B: 59096

• Light kits sold separately



A: 59095

Cottage White motor shown with 99001 Matte Snow White / Cottage White blades

- C: 59097 Snow White motor shown with 99001 Matte Snow White / Cottage White blades
- D: 59098

Walnut veneer blades

Maiden Bronze motor shown

with 99002 Walnut / Burnt

Brushed Nickel motor shown with 99007 Smoked Walnut / Espresso veneer blades

99052

Globe Fixture in

Brushed Cocoa



COMPASS POINT[®] ELAPES INTERVANCE INTER

MOTOR FINISHES



BLADES

Customize your fan with blades that reflect your style. Choose from a variety of finishes and shapes. See foldout on page 11.



CONTROLS



BLADES

Customize your fan with blades that reflect your style. Choose from a variety of finishes and shapes. See foldout on page 11.



CONTROLS



New Universal Control Four-speed wall control with full-range light dimming, reversing and CFL mode.

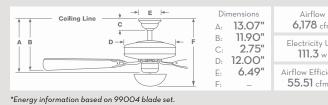
99020 (optional) New Universal Remote Four-speed remote control with full-range light dimming, reversing and CFL mode.

LIGHTING

Our design team's recommended lighting option.



DIMENSIONS AND ENERGY INFORMATION (AT HIGH SPEED)*



6,178 cfm Electricity Use



For all other compatible light fixtures, see pages 95-98.

54011

Maiden Bronze motor

Not included (shown with): 99015 Distressed Antique Halifax All-Weather blades

Amazing how something so simple can add so much to a room. One of our most distinctive designs. Built to last outside, making it a fine choice for covered porches and sunrooms. Available in two finishes with a wide range of accessory blade options.

FEATURES

- Direct Drive[™] motor / lifetime motor warranty
- 54"-60" blade span
- Multiple blade choices available (blades sold separately)
- ETL rated for damp or humid locations
- 172 x 20 motor
- Light kits sold separately











A: 54010

Cottage White motor shown with 99017 Cottage White All-Weather blades

B: 54011

Maiden Bronze motor shown with 99015 Distressed Antique Halifax All-Weather blades

99019 (optional) New Universal Control System Four-speed remote control and receiver with full-range light dimming and CFL mode.

LIGHTING

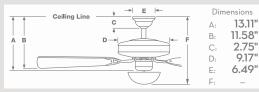
Our design team's recommended lighting option



99091 Outdoor Four-Light Fixture in Maiden Bronze

For all other compatible light fixtures, see pages 95-98.

DIMENSIONS AND ENERGY INFORMATION (AT HIGH SPEED)*



Airflov 6,590 cfm Electricity Use **83** w Airflow Efficiency **80** cfm/w

*Energy information based on 99004 blade set.



TRADITIONAL

T



Cottage White motor with Cottage White / Cottage White veneer blades

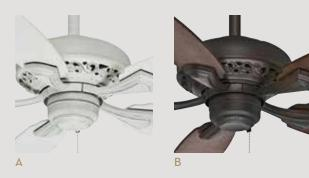
Just the right size and price. Add a touch of class to smaller rooms with this new fan that features intricate details on the housing.

FEATURES

- Direct Drive[™] motor / lifetime motor warranty
- 44" blade span
- Set of 5 blades included
- 172 x 12 motor
- Light kits sold separately



MOTOR & BLADE FINISHES



A: 53194

Cottage White motor shown with Cottage White / Cottage White veneer blades

B: 53195

Brushed Cocoa motor shown with Distressed Walnut / Dark Walnut veneer blades

CONTROLS



99019 (optional) New Universal Control System Four-speed remote control and receiver with full-range light dimming and CFL mode.

LIGHTING

Our design team's recommended



99105 Four-Light Fitter in Brushed Cocoa

99036 21⁄4" Side Glass with Bell Shape in Amber Linen

For all other compatible light fixtures, see pages 95-98.

ALESSANDRIA W M BLADES

CONTROLS

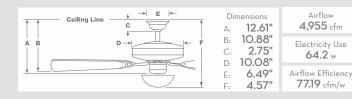



Included New Universal Control Four-speed wall control with full-range light dimming, reversing and CFL mode.





DIMENSIONS AND ENERGY INFORMATION (AT HIGH SPEED)







59057 Brushed Cocoa motor with Reclaimed Antique blades

With a rich finish and exquisite detailing that echo the medallions and paneling of neoclassical architecture, the Alessandria ceiling fan is a timeless accent for the home. The fan's carved featherwood blades and fully dimmable lighting with Scavo glass add Old World warmth, elegance and comfort to interior settings.


FEATURES

- Direct Drive[™] motor / lifetime motor warranty
- 54" blade span / 14° blade pitch
- Set of 5 exclusive carved featherwood blades included
- Integrated 75-watt uplight with five 15-watt bulbs included
- Integrated 100-watt downlight with two 50-watt T4 halogen bulbs included
- 172 x 20 motor



99020 (optional)

New Universal Remote Four-speed remote control with full-range light dimming reversing and CFL mode.





Provence Crackle motor with reversible Smoked Walnut / Espresso blades

It's all in the details. Painstakingly meticulous columns grace the motor housing to create a sophisticated, timeless look. A quality great room fan at an excellent value.

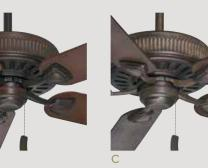
FEATURES

- Direct Drive™ motor / lifetime motor warranty
- 60" blade span
- Set of 5 blades included
- Includes low-ceiling hanging option
- 188 x 20 motor
- Light kits sold separately

AINSWORTH 60"

MOTOR & BLADE FINISHES





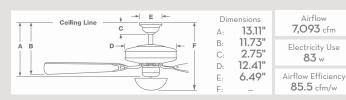
- A: 55000 Cottage White motor with Cottage White blades
- B: 55001 Brushed Cocoa motor with reversible Dark Walnut / Distressed Walnut blades
- C: 55002 Provence Crackle motor with reversible Smoked Walnut / Espresso blades

CONTROLS



99019 (optional) New Universal Control System Four-speed remote control and receiver with full-range light dimming and CFL mode.

DIMENSIONS AND ENERGY INFORMATION (AT HIGH SPEED)



LIGHTING

lighting option

Our design team's recommended

99105 Four-Light Fitter in Brushed Cocoa

99044 2¼" Side Glass with Ribbed Deco Shape in Cased White

For all other compatible light fixtures, see pages 95-98.

AINSWORTH GALLERY 60" 🕅 🗐 🕅 BLADES

MOTOR & BLADE FINISHES





CONTROLS







55006

Onyx Bengal motor with reversible Distressed Walnut / Dark Walnut blades and Toffee glass

The classic architectural style of the Ainsworth, with a simple yet tasteful bowl light fixture. The perfect complement to any room. Comes with wall-mounted control.

FEATURES

- Direct Drive™ motor / lifetime motor warranty
- 60" blade span
- Set of 5 blades included
- Includes three-light fitter with three 60-watt incandescent bulbs
- Includes low-ceiling hanging option
- 188 x 20 motor



A: 55005

Cottage White motor with Cottage White blades and Snowflake Linen glass

B: 55006

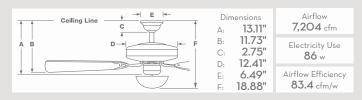
Onyx Bengal motor with reversible Distressed Walnut / Dark Walnut blades and Toffee glass

C: 55007

Basque Black motor with reversible Smoked Walnut / Espresso blades and Champagne Scavo glass

99020 (optional)

New Universal Remote Four-speed remote control with full-range light dimming, reversing and CFL mode.





Basque Black motor with reversible Smoked Walnut / Espresso blades

The simple, timeless beauty of the Ainsworth in just the size you're looking for.


FEATURES

- Direct Drive[™] motor / lifetime motor warranty
- 54" blade span
- Set of 5 blades included
- Includes low-ceiling hanging option
- 172 x 20 motor
- Light kits sold separately

AINSWORTH 54" ALL STATES Included

MOTOR & BLADE FINISHES







Cottage White blades B: 54001

Brushed Cocoa motor with reversible Dark Walnut / Distressed Walnut blades

54002 Basque Black motor with reversible Smoked Walnut / Espresso blades

CONTROLS



99019 (optional) New Universal Control System Four-speed remote control and receiver with full-range light dimming and CFL mode.

LIGHTING Our design team's recommended



99023 Glass Bowl Fitter in Brushed Cocoa

99058 Glass Bowl in Tea Stain

For all other compatible light fixtures, see pages 95-98.



MOTOR & BLADE FINISHES





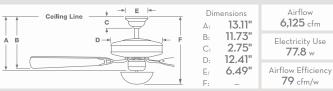


CONTROLS



New Universal Control System

DIMENSIONS AND ENERGY INFORMATION (AT HIGH SPEED)



54006

Onyx Bengal motor with reversible Distressed Walnut / Dark Walnut blades and Toffee glass

A truly distinguished look at just the right size. Complete with our ornate three-light fixtureone of Casablanca's finest.

FEATURES

- Direct Drive[™] motor / lifetime motor warranty
- 54" blade span
- Set of 5 blades included
- Includes three-light fitter with three medium-based CFL bulbs
- Includes low-ceiling hanging option
- 172 x 20 motor





A: 54005

Cottage White motor with Cottage White blades and Snowflake Linen glass

B: 54006

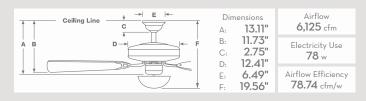
Onyx Bengal motor with reversible Distressed Walnut / Dark Walnut blades and Toffee glass

C: 54007

Basaue Black motor with reversible Smoked Walnut / Espresso blades and Champagne Scavo glass

99019 (optional)

Four-speed remote control and receiver with full-range light dimming and CFL mode.





Brushed Nickel motor with reversible Walnut / Burnt Walnut blades

Traditional meets transitional in this simple, high-functioning fan. Outstanding air movement, ENERGY STAR® rated efficiency and Casablanca durability–all at the lowest price of any of our collections.

FEATURES

- Direct Drive™ motor / lifetime motor warranty
- 54" blade span
- Set of 5 blades included
- 172 x 20 motorLight kits sold separately

MOTOR & BLADE FINISHES





B: **54020** Brushed Cocoa motor shown with reversible Dark Walnut / Distressed Walnut blades

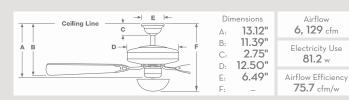
C: 54021 Brushed Nickel motor shown with reversible Walnut / Burnt Walnut blades

CONTROLS



99019 (optional) New Universal Control System Four-speed remote control and receiver with full-range light dimming and CFL mode.

DIMENSIONS AND ENERGY INFORMATION (AT HIGH SPEED)



LIGHTING

lighting option.

Our design team's recommended



21/4" Side Glass with Bell Shape in Cased White

For all other compatible light fixtures, see pages 95-98.

MOTOR & BLADE FINISHES







CONTROLS



99019 (optional) New Universal Control System Four-speed remote control and receiver with full-range light dimming and CFL mode.

35 2014 Casablanca Catalog



54024

Acadia motor with reversible Clove / Smoked Walnut blades and Tea Stain glass

The simple, chic combination of traditional and transitional design that you get from the Concentra fan, with an added bowl light fixture. And like the Concentra fan, it's one of our best values.

FEATURES

- Direct Drive™ motor / lifetime motor warranty
- 54" blade span
- Set of 5 blades included
- Includes bowl light fixutre with two medium-base CFL bulbs
- 172 x 20 motor





A: 54022

Snow White motor with Matte Snow White blades and Cased White glass

B: 54023

Brushed Nickel motor with reversible Walnut / Burnt Walnut blades and Cased White glass

C: 54024

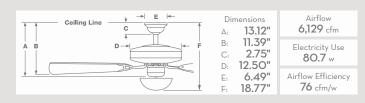
Acadia motor with reversible Clove / Smoked Walnut blades and Tea Stain glass

D: 54025

Antique Brass motor with reversible Clove / Smoked Walnut blades and Champagne Scavo glass



DIMENSIONS AND ENERGY INFORMATION (AT HIGH SPEED)



36



PANAMA GALLERY IN IN Included

55060


Maiden Bronze motor with Reclaimed Antique blades and Tea Stain glass

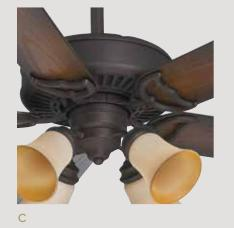
A classic, long-standing design is now an updated, modern model with five blades. Loaded with stylish, practical features, the Panama Gallery fan includes a four-light fixture perfect for the traditional look you are designing for.

FEATURES

- Direct Drive™ motor / lifetime motor warranty
- 54" blade span
- Set of 5 blades included
- Includes four-light fitter with four candelabra incandescent bulbs
- 188 x 20 motor







CONTROLS



Included

New Universal Control Four-speed wall control with full-range light dimming, reversing and CFL mode.

DIMENSIONS AND ENERGY INFORMATION (AT HIGH SPEED)



PANAMA GALLERY | TRADITIONAL





A: 55058

Architectural White motor with Architectural White blades and Cased White glass



B: 55059

Antique Pewter motor with Espresso blades and Cased White glass



C: 55060

Maiden Bronze motor with Reclaimed Antique and Tea Stain glass



reversible Walnut / Burnt Walnut

D: 55061

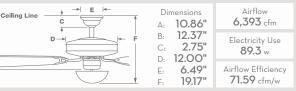
blades and Tea Stain glass

Bright Brass Walnut motor with



99020 (optional)

New Universal Remote Four-speed remote control with full-range light dimming, reversing and CFL mode.





Brushed Cocoa motor with reversible Distressed Walnut / Burnt Walnut blades

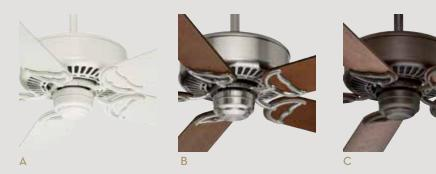
A new spin on the original five-bladed fan, the Panama DC features a larger, 54-inch span and our extremely powerful DC motor. That means it can accommodate a larger room with higher efficiency–and it's ENERGY STAR® qualified. A new, true classic.

FEATURES

- DC motor / lifetime motor warranty
- 54" blade span
- Set of 5 blades included
- Light kits sold separately

PANAMA DC WWW RC, BLADES

MOTOR & BLADE FINISHES



A: 59510 Snow White motor with Matte Snow White blades

B: 59511 Brushed Nickel motor with reversible Walnut / Burnt Walnut blades

59512

Brushed Cocoa motor with reversible Distressed Walnut / Burnt Walnut blades

CONTROLS



Included DC 6-speed Six-speed control with full-range light dimming and reversing.

LIGHTING

Our design team's recommended lighting option.



99255 CFL Low Profile Fitter in Brushed Cocoa

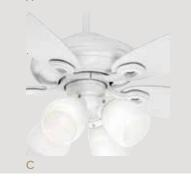
99073 Low Profile Glass in Cased White For all other compatible light fixtures, see pages 95-98.



MOTOR & BLADE FINISHES







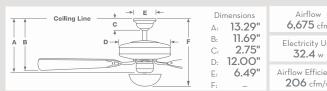
CONTROLS







DIMENSIONS AND ENERGY INFORMATION (AT HIGH SPEED)



6,675 cfm Electricity Use 32.4 w Airflow Efficiency 206 cfm/w

54032

Antique Pewter motor with reversible Smoked Walnut / Medium Chestnut blades and Cased White glass

A classic, long-standing design in an updated, modern model with five blades. Loaded with stylish, practical features, the Capistrano Gallery fan includes a four-light fixture and is known for being an excellent value.

FEATURES

- Direct Drive[™] motor / lifetime motor warranty
- 54" blade span
- Set of 5 blades included
- Includes four-light fitter with four candelabra incandescent bulbs
- 172 x 20 motor



A: 54031

Acadia motor with reversible Smoked Walnut / Dark Walnut blades and Toffee glass

B: 54032

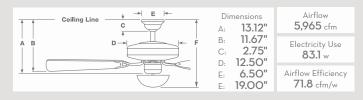
Antique Pewter motor with reversible Smoked Walnut / Medium Chestnut blades and Cased White glass

C: 54033

Snow White motor with Snow White blades and Cased White glass

99020 (optional)

New Universal Remote Four-speed remote control with full-range light dimming, reversing and CFL mode.





60129 (6373Z)

Oil-Rubbed Bronze motor

Not included (shown with): B1O3 Walnut blades

This is where it all began...the original Casablanca fan. The Victorian series marries classic turn-of-the-century appeal with contemporary innovation and convenience. The richness of the ornate design is enhanced with badge-style blade holders. Optimum performance is achieved with a 15° blade pitch.

FEATURES

- XLP-2000[™] motor / lifetime motor warranty • 54" blade span
- 4- or 5-blade configuration
- Multiple blade finish choices available (blades sold separately)

VICTORIAN[®] KLP ... BADGE sold separately

MOTOR FINISHES

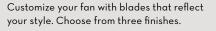


A: 61937 (6344Z) Antique Brass motor shown with BB21-WD Dark Walnut blades, K164A-4 fitter with 99038 Toffee side glass



B: 60129 (6373Z) Oil-Rubbed Bronze motor shown with B1O3 Walnut blades

BLADES





LIGHTING Our design team's recommended lighting option.



DIMENSIONS AND ENERGY INFORMATION (AT HIGH SPEED)

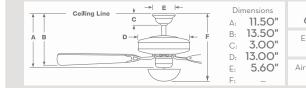
CONTROLS



W-85 (included) Inteli•Touch3® Six-speed wall control with full-range light dimming and reversing.

W-65 (optional) Inteli•Touch3® N 4 8 9,0 Six-speed remote control with LCD display screen, full-range light dimming and reversing.

Includes wall plate bracket.



19TH CENTURY[®] KLP. *C* EXCLUSIVE included

ACCESSORIES

63315 8" sleeve for 12" extension downrod

62292 14" sleeve for 18" extension downrod

63316 20" sleeve for 24" extension downrod

CONTROLS



W-85 (included) Inteli•Touch3® Six-speed wall control with full-range light dimming and reversing.

N 40 0

DIMENSIONS AND ENERGY INFORMATION (AT HIGH SPEED)





99023

99062

Glass Bowl Fitter

Toffee Glass Bowl

see pages 95-98.

For all other compatible light fixtures,

62063 (99U69Z)

Burnished Brass motor with Mahogany blades and optional exclusive KG99A-69 light fixture

In the electric era of the 1800s, fans were characterized by spiral ceiling rods and centrally placed blade holders. The 19th Century fan pays tribute to these early traditions and adds elements of classic gaslight designs. The intricate, ornate patterns recall decorative influences of cast metal parts and tin-type moldings reminiscent of the period.

FEATURES

- XLP-2000™ motor / lifetime motor warranty
- 54" blade span
- Set of 4 exclusive blades included
- Requires additional hanging support (included)
- Minimum 9' ceiling required
- Decorative canopy cover may not be used on a sloped ceiling or with a Sloped Ceiling Adapter (SCA)

63366 26" sleeve for 30" extension downrod

63317 32" sleeve for 36" extension downrod

62248 44" sleeve for 48" extension downrod 62249 56" sleeve for 60" extension downrod

62250 68" sleeve for 72" extension downrod

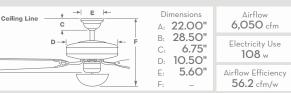
W-65 (optional)

Inteli•Touch3® Six-speed remote control with LCD display screen, full-range light dimming and reversing. Includes wall plate bracket.

LIGHTING



KG99A-69 19th Century Exclusive Four-Light CFL Fixture with Vianne Glass 56 watts Burnished Brass





TRANSITIONAL



Antique Pewter motor with reversible Espresso / Smoked Walnut blades and Cased White glass

Talk about your overachievers. The Academy Gallery takes honors for best all-around with transitional styling, a wide selection of finish options and an integrated light bowl fixture.

FEATURES

- Direct Drive[™] motor / lifetime motor warranty • 54" blade span
- Set of 5 reversible blades included
- Integrated 180-watt downlight with three 60-watt bulbs included
- 172 x 20 motor

ACADEMY GALLERY IN Included

MOTOR & BLADE FINISHES





A: 54080

Bronze Patina motor with reversible Walnut / Burnt Walnut blades and Cased White glass

B: 54081


Antique Pewter motor with reversible Espresso / Smoked Walnut blades and Cased White glass



HOLLISTON GALLERY IN CALLERY

MOTOR & BLADE FINISHES





CONTROLS

Included

New Universal Control

Four-speed wall control with

full-range light dimming,

reversing and CFL mode.



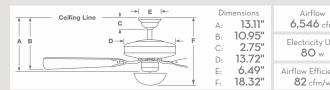
CONTROLS

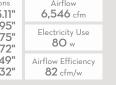
Included 4-Speed Pullchain

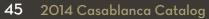
99019 (optional) New Universal Control System Four-speed remote control and receiver with full-range light

dimming and CFL mode.

DIMENSIONS AND ENERGY INFORMATION (AT HIGH SPEED)







59536

Bronze Patina motor with Burnt Walnut veneer blades and Amber Rain glass

The Holliston Gallery ceiling fan combines classical styling with the ultimate performance and convenience. This fan comes furnished with an elegant four-light fitter and universal wall control, offering a full range of lighting options.

FEATURES

- Direct Drive[™] motor / lifetime motor warranty
- 60" blade span
- Set of 5 exclusive blades included
- Includes four-light fitter with four medium-based CFL bulbs
- 188 x 20 motor







A: 59536

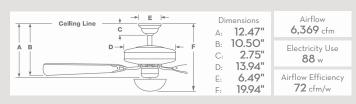
Bronze Patina motor with Burnt Walnut veneer blades and Amber Rain glass

B: 59537

Bullion Black motor with Reclaimed Antique veneer blades and Cased White glass

99020 (optional)

New Universal Remote Four-speed remote control with full-range light dimming, reversing and CFL mode.





WHITMAN[™] M M BLADES included

MOTOR & BLADE FINISHES



59060

Brushed Cocoa motor with Walnut ABS blades and Cased White glass

With its versatile design and quality craftsmanship, the Whitman ceiling fan brings year-round comfort and seamless performance to almost any room in the home. The fan incorporates carved featherwood blades reminiscent of the woodwork on fine cabinetry and a fully dimmable uplight and downlight that add gentle ambience.

FEATURES

- Direct Drive™ motor / lifetime motor warranty • 54" blade span
- Set of 5 blades included
- Integrated 75-watt incandescent uplight with five 15-watt bulbs included
- Integrated 100-watt downlight with two 50-watt T4 halogen bulbs included
- 172 x 20 motor



Brushed Nickel motor with Reclaimed Antique hand-carved wood blades and Cased White glass

- B: 59060 Brushed Cocoa motor with Walnut ABS blades and Cased White glass
- C: 59061 Bronze Patina motor with Walnut carved wood blades and Cased White glass
- D: 59062 Antique Pewter motor with Rosewood ABS blades and Cased White glass



BELAIR[®] IN CELUSIVE included

MOTOR & BLADE FINISHES







CONTROLS





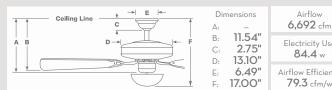
CONTROLS Included



New Universal Control Four-speed wall control with full-range light dimming,

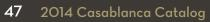
99020 (optional) New Universal Remote Four-speed remote control with full-range light dimming, reversing and CFL mode.





6,692 cfm Electricity Use Airflow Efficiency 79.3 cfm/w





59076

Brushed Nickel motor with Cherrywood blades and Cased White glass

The popular Bel Air is the essence of Casablanca beauty. The housing and halogen light form a design continuum, helping to create a compelling and sophisticated presence. Uniquely cast blade holders lend a classic yet transitional look.

FEATURES

- Direct Drive™ motor / lifetime motor warranty
- 56" blade span
- 5-blade configuration (exclusive blades sold separately)
- Integrated 100-watt downlight with one T4 halogen bulb included
- 188 x 20 motor





A: 59076

Brushed Nickel motor shown with Cherrywood blades and Cased White glass

B: 59077

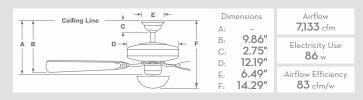
Snow White motor shown with Snow White blades and Cased White glass

C: 59078

Brushed Cocoa motor shown with Walnut blades and Cased White glass

99020 (optional)

New Universal Remote Four-speed remote control with full-range light dimming, reversing and CFL mode.





Brushed Cocoa motor with Walnut Regal-Style hand-carved wood blades

A 60-inch blade span makes this edition of the Fellini ideal for a wide variety of rooms. Hand-carved wood blades enrich the fan's character, while subtle finishing touches please the eye without overwhelming the beholder.

FEATURES

- Direct Drive™ motor / lifetime motor warranty
- 60" blade span
- Set of 5 exclusive hand-carved wood blades included
- 188 x 20 motor
- Light kits sold separately



MOTOR & BLADE FINISHES





Brushed Cocoa motor with Walnut Regal-Style

A: 55035

hand-carved wood blades

B: 55036

Provence Crackle motor with Aged Oak hand-carved wood blades

CONTROLS



New Universal Control Four-speed wall control with full-range light dimming, reversing and CFL mode.

DIMENSIONS AND ENERGY INFORMATION (AT HIGH SPEED)

99020 (optional) New Universal Remote Four-speed remote control with full-range light dimming, reversing and CFL mode.

LIGHTING

14.20"

6.49"

Our design team's recommended lighting option.

87 w

Airflow Efficiency

72.9 cfm/w

99105 Four-Light Fitter in Brushed Cocoa

DIMENSIONS AND ENERGY INFORMATION (AT HIGH SPEED)








CONTROL

Included



DC 6-speed Six-speed control with full-range light dimming and reversing.



59518

Provence Crackle motor with Distressed Walnut / Dark Walnut veneer blades

A new addition to the Fellini family, this fan boasts a powerful DC motor, a 66-inch blade span and DC 6-speed fan control. This model is ideal for a wide variety of rooms. Real wood blades enrich the fan's character, while subtle finishing touches please the eye without overwhelming the beholder.

FEATURES

- DC-165 motor / lifetime motor warranty
- 66" blade span
- Set of 5 exclusive blades included



LIGHTING


Our design team's recommended lighting option.



99104 Four-Light Fitter in Provence Crackle

99045 2¹/₄" Side Glass with Ribbed Deco Shape in Toffee

For all other compatible light fixtures, see pages 95-98.





Aged Bronze motor with Dark Walnut All-Weather Blades

The versatile Utopian fan is ideally suited for humid environments. Smooth contours and simple lines provide a clean, progressive look that enhances décor without distraction. For bathrooms, kitchens and verandas, the Utopian is the perfect choice.

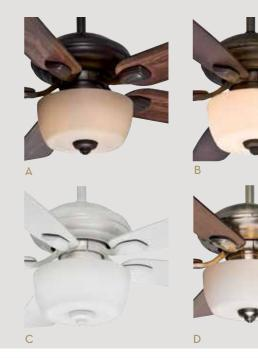
FEATURES

- Direct Drive™ motor / lifetime motor warranty
- 52" blade span
- Set of 5 blades included
- Select models ETL rated for damp or humid locations
- 172 x 20 motor
- Light kits sold separately



UTOPIAN[®] GALLERY M In BLADES

MOTOR & BLADE FINISHES



CONTROLS





MOTOR & BLADE FINISHES

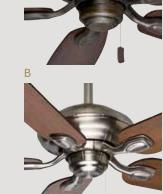




A: 54035 Brushed Cocoa motor with Antique Halifax All-Weather blades



C: 54037 Snow White motor with Matte Snow White All-Weather blades



B: 54036 Aged Bronze motor with Dark Walnut All-Weather blades



D: 54038 Brushed Nickel motor with reversible Walnut / Burnt Walnut blades

CONTROLS

LIGHTING

lighting option.

Included 4-Speed Pullchain

99019 (optional) New Universal Control System receiver with full-range light

Four-speed remote control and dimming and CFL mode.



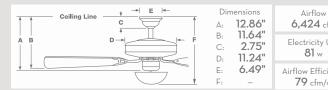


99079 Low Profile Fitter in Aged Bronze

99084 Low Profile Glass in Toffee

For all other compatible light fixtures, see pages 95-98.

DIMENSIONS AND ENERGY INFORMATION (AT HIGH SPEED)





54039

Brushed Cocoa motor with Antique Halifax All-Weather blades and Tea Stain glass

Clean, progressive design. Everything that's attractive about the Utopian fan-with a simple bowl light and four-speed wall-mount control. Ideal for humid environments.

FEATURES

- Direct Drive[™] motor / lifetime motor warranty
- 52" blade span
- Set of 5 blades included
- Select models ETL rated for damp or humid locations
- 172 x 20 motor





A: 54039

B: 54040

Brushed Cocoa motor with Antique Halifax All-Weather blades and Tea Stain glass

Aged Bronze motor with Dark Walnut All-Weather blades and Champagne Scavo glass







C: 54041

Snow White motor with Matte Snow White All-Weather blades and Cased White glass

D: 54042

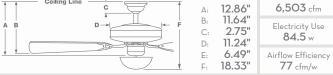
Brushed Nickel with reversible Walnut / Burnt Walnut blades and Cased White glass

Interte

99020 (optional)

New Universal Remote Four-speed remote control with full-range light dimming, reversing and CFL mode.

Airflow 12.86" 6,503 cfm





ZUDIO CEILING FAN Inspired by modern art



Brushed Nickel motor with reversible Walnut / Burnt Walnut blades and Clear Frosted glass

From its name to its edgy design, the new Zudio is simply unique. Contemporary design featuring blade holders that spin around the entire fan body.

FEATURES

- Direct Drive™ motor / lifetime motor warranty
- 56" blade span
- Set of 5 blades included
- Integrated LED light kit
- 188 x 20 motor



MOTOR & BLADE FINISHES



A: 59109

Brushed Nickel motor with reversible Walnut / Burnt Walnut blades and Clear Frosted glass

B: 59110

Snow White motor with Snow White blades and Clear Frosted glass





MOTOR & BLADE FINISHES



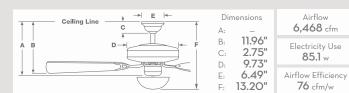
CONTROLS



New Universal Control Four-speed wall control with full-range light dimming, reversing and CFL mode.

99020 (optional) New Universal Remote Four-speed remote control with full-range light dimming, reversing and CFL mode.

DIMENSIONS AND ENERGY INFORMATION (AT HIGH SPEED)



CONTROLS





59124

Brushed Cocoa motor with Burnished Mahogany blades

Clean and simple design that appeals to the senses. Wood-tone finishes dipped in film put the exclamation point on this new, contemporary model.

FEATURES

- Direct Drive™ motor / lifetime motor warranty
- 54" blade span
- Set of 4 exclusive blades included
- 172 x 20 motor
- Light kits sold separately





A: 59123

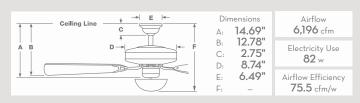
Brushed Nickel motor with Mayse blades

B: 59124

Brushed Cocoa motor with Burnished Mahogany blades

99020 (optional)

New Universal Remote Four-speed remote control with full-range light dimming, reversing and CFL mode.



Snow White motor with Snow White blades and Clear Frosted glass

Formed blades and LED lighting add something special to this new, modern fan. Simple, sophisticated and designed to elicit compliments.

FEATURES

- Direct Drive[™] motor / lifetime motor warranty
- 60" blade span
- Set of 3 exclusive blades included
- Integrated LED light kit
- 188 x 20 motor



MOTOR & BLADE FINISHES



A: 59119

Maiden Bronze motor with Walnut blades and Clear Frosted glass

B: 59121

Snow White motor with Snow White blades and Clear Frosted glass



STEALTH DC 😳 院 🕅 🖉 Exclusive

MOTOR & BLADE FINISHES



CONTROL



Included DC 6-speed

Six-speed control with full-range light dimming and reversing.

DIMENSIONS AND ENERGY INFORMATION (AT HIGH SPEED)



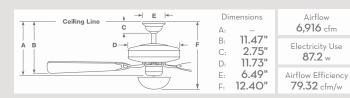
CONTROLS



New Universal Control Four-speed wall control with full-range light dimming, reversing and CFL mode.

99020 (optional) New Universal Remote Four-speed remote control with full-range light dimming, reversing and CFL mode.

DIMENSIONS AND ENERGY INFORMATION (AT HIGH SPEED)



57 2014 Casablanca Catalog





59107

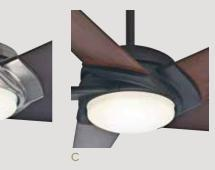
Maiden Bronze motor with Dark Walnut blades and Cased White glass

Now more than ever, the Stealth DC lives up to its name, featuring our quietest motor yet. Casablanca's new DC technology is also extremely powerful and highly efficient-four to five times more than other motors. So while the fan may be quiet, the news won't be for long.

FEATURES

- DC-165 motor / lifetime motor warranty
- 54" blade span
- Set of 5 exclusive blades included
- Integrated 100-watt downlight with one T4 halogen bulb included





A: 59105

Snow White motor with Hi-Gloss Snow White blades and Cased White glass

B: 59106

Brushed Nickel motor with Espresso blades and Cased White glass


C: 59107

Maiden Bronze motor with Dark Walnut blades and Cased White glass

ACCESSORIES STLHC-11 Snow White no-light cap

STLHC-45

Brushed Nickel no-light cap






MOTOR & BLADE FINISHES









59092

Industrial Rust motor with River Timber blades and Cased White glass

Don't let the name fool you-this impeccably finished fan is sure to get noticed. New, improved version of one of our proven, contemporary designs.

FEATURES

- 54" blade span
- Set of 5 blades included
- Integrated LED light kit
- 188 x 20 motor

CONTROLS



Included New Universal Control Four-speed wall control with full-range light dimming, reversing and CFL mode.

ACCESSORIES

STLHC-11 Snow White no-light cap STLHC-45 Brushed Nickel no-light cap





A: 59090

Brushed Nickel motor with Dark Walnut blades and Cased White glass

B: 59091

Snow White motor with Hi-Gloss Snow White blades and Cased White glass

C: 59092

Industrial Rust motor with River Timber blades and Cased White glass

D: 59093

Aged Steel motor with Grey Washed Veneer blades and Cased White glass

E: 59094

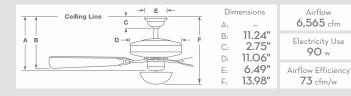
Brushed Nickel motor with Platinum blades and Cased White glass





99020 (optional)

New Universal Remote Four-speed remote control with full-range light dimming, reversing and CFL mode.



BULLET M C EXCLUSIVE

MOTOR & BLADE FINISHES



59068

Brushed Nickel motor with reversible Walnut / Burnt Walnut blades

Inspired by the world-famous train, the Bullet is all about speed. This powerful performer moves a lot of air with maximum style. For unmatched performance in spacious loft environments, get on board.

FEATURES

- Direct Drive[™] motor / lifetime motor warranty • 54" blade span
- Set of 4 exclusive blades included
- Includes 2.5" and 12" downrods
- Integrated 100-watt downlight with one R7S halogen bulb included
- Minimum 9' ceiling required when using downrod cover
- Requires additional hanging support (included)
- 172 x 20 motor



MOTOR & BLADE FINISHES





CONTROLS



New Universal Control Four-speed wall control with full-range light dimming, reversing and CFL mode.



99020 (optional)

New Universal Remote

Four-speed remote control

reversing and CFL mode.

with full-range light dimming,

A: 59068

Brushed Nickel motor with reversible Walnut / Burnt Walnut blades

B: 59069

- Brushed Cocoa motor with reversible Walnut / Burnt Walnut blades
- C: 59070
- Snow White motor with Snow White blades

DIMENSIONS AND ENERGY INFORMATION (AT HIGH SPEED)

Airflow

6,486 cfm

Electricity Use

84.5 w

Airflow Efficiency

76.7 cfm/w

20.86"

C:

D:

2.75"

8.08"

6.49"

24.03"

Included New Universal Control Four-speed wall control with

CONTROLS





61 2014 Casablanca Catalog

59064

Brushed Nickel motor with reversible Espresso / Walnut blades and Cased White glass

Tercera may mean "third," but it should be first on your list for a small or medium-sized room. With its sleek triple-blade configuration and vintage curves, this contemporary classic combines the best of old and new.

FEATURES

- Direct Drive™ motor / lifetime motor warranty
- 52" blade span
- Set of 3 exclusive blades included
- Integrated 100-watt dimmable downlight with two 50-watt T4 halogen bulbs included
- 172 x 20 motor





A: 59064

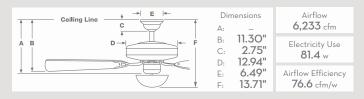
Brushed Nickel motor with reversible Espresso / Walnut blades and Cased White glass

B: 59065

Snow White motor with Snow White blades and Cased White glass

99020 (optional)

New Universal Remote Four-speed remote control with full-range light dimming, reversing and CFL mode.



CONTEMPORARY | TRIBECA 60"



59504

Brushed Nickel motor with reversible Burnt Walnut / Walnut blades

From a loft in Soho to a gallery in Frisco, this versatile fan is at home anywhere that the love of industrially influenced urban design flourishes. Sleek, minimalist design with an impressive blade span.

FEATURES

- Direct Drive[™] motor / lifetime motor warranty
- 60" blade span
- Set of 3 exclusive reversible blades included
- Includes 7" downrod
- Minimum 9' ceiling required
- 172 x 18 motor
- Light kits sold separately

TRIBECA 60"

MOTOR & BLADE FINISHES



A: 59503 Snow White motor with Snow White blades

B: 59504 Brushed Nickel motor with reversible Burnt Walnut / Walnut blades

C: 59505 Graphite motor with reversible Walnut / Graphite blades

CONTROLS



New Universal Control Four-speed wall control with reversing and CFL mode.

99020 (optional) New Universal Remote Four-speed remote control with full-range light dimming, reversing and CFL mode.

LIGHTING Our design team's recommended lighting option.



17.96" 17.30"

2.75"

7.50"

6.49"

Airflow

6,709 cfm

Electricity Use **78** w

Airflow Efficiency

86.1 cfm/w

99254 CFL Low Profile Fitter in Brushed Nickel

99073 Low Profile Glass in Cased White For all other compatible light fixtures, see pages 95-98.

TRIBECA 52"

MOTOR & BLADE FINISHES

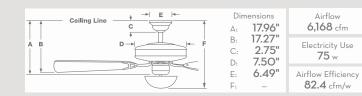


CONTROLS



New Universal Control System dimming and CFL mode.

DIMENSIONS AND ENERGY INFORMATION (AT HIGH SPEED)



DIMENSIONS AND ENERGY INFORMATION (AT HIGH SPEED)

59500

Snow White motor with Matte Snow White blades

For those who have the same great taste in urban design, but a little less room. This fan delivers the sleek, modern style of the original Tribeca with a more space-friendly 52" blade span.

FEATURES

- Direct Drive[™] motor / lifetime motor warranty
- 52" blade span
- Set of 3 exclusive reversible blades included
- Includes 7" downrod
- Minimum 9' ceiling required
- 172 x 18 motor
- Light kits sold separately





A: 59500

Snow White motor with Matte Snow White blades

B: 59501

Brushed Nickel motor with reversible Walnut / Burnt Walnut blades

99019 (optional)

Four-speed remote control and receiver with full-range light

LIGHTING

Our design team's recommended lighting option.



99050 Incandescent Globe Fixture in Snow White

For all other compatible light fixtures, see pages 95-98.



60334 (23B002)

Snow White motor

Not included (shown with): MS2 White Cloth blades

The refreshing design of the Malibu Star will captivate your imagination. A bicycle sprocket serves as the hub, and the nautical look results from the airy silk fabric blades tensioned by fiberglass fishing rods. This large fan will become the focal point of any room.

FEATURES

- XLP-2000[™] motor / lifetime motor warranty
- 84" blade span
- Set of 5 exclusive cloth blades sold separately
- Chrome hardware accents
- Minimum 9' ceiling required
- Uses 12" downrod (included)

MALIBU STAR[®] KLP. *C* EXCLUSIVE sold separately



MS2 White Cloth



CONTROLS

è



W-52 (optional) Adapt•Touch™

Three-speed remote control with full-range light dimming. Includes wall plate bracket.



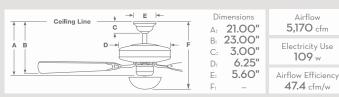
TRIDENT WWW Included

MOTOR & BLADE FINISHES





DIMENSIONS AND ENERGY INFORMATION (AT HIGH SPEED)







New Universal Control Four-speed wall control with full-range light dimming, reversing and CFL mode.



59081

Graphite motor with reversible Walnut / Graphite blades and Cased White glass

Casablanca's Trident ceiling fan epitomizes clean contemporary design and seamless performance. Its streamlined three-blade configuration, integrated halogen light and matching no-light cap have been engineered to echo the agile grace of an airplane propeller.

FEATURES

- Direct Drive™ motor / lifetime motor warranty
- 54" blade span
- Set of 3 exclusive reversible blades included
- Integrated 100-watt downlight with one T4 halogen bulb included
- Optional no-light cap included
- 172 x 20 motor





A: 59081

Graphite motor with reversible Walnut / Graphite blades and Cased White glass

B: 59082

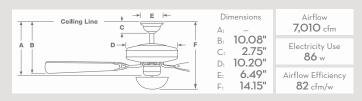
Snow White motor with reversible Maple / Snow White blades and Cased White glass

C: 59083

Brushed Nickel motor with reversible Espresso / Smoked Walnut blades and Cased White glass

99020 (optional)

New Universal Remote Four-speed remote control with full-range light dimming, reversing and CFL mode.







Brushed Nickel motor with Walnut / Burnt Walnut reversible blades and Cased White glass

Simple, clean styling that works almost anywhere. And don't be fooled by its sophisticated look–this new model comes at an excellent value.

FEATURES

- Direct Drive[™] motor / lifetime motor warranty
- 54" blade span
- Set of 5 blades included
- 4-speed pullchain
- 172 x 20 motor



MOTOR & BLADE FINISHES





A: 54101

Brushed Nickel motor with Walnut / Burnt Walnut reversible blades and Cased White glass

B: 54102

Maiden Bronze motor with Walnut / Smoked Walnut blades and Tea Stain glass

CONTROLS

Included 4-Speed Pullchain

99019 (optional)
New Universal
Control System

Four-speed remote control and receiver with full-range light dimming and CFL mode.



DURANT 54" EN DURANT 54"

LIGHTING Our design team's recommended lighting option.

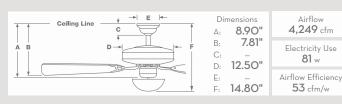


99023 Glass Bowl Fitter

99059 Cased White Glass Bowl

For all other compatible light fixtures, see pages 95-98.

DIMENSIONS AND ENERGY INFORMATION (AT HIGH SPEED)



DIMENSIONS AND ENERGY INFORMATION (AT HIGH SPEED)



54103


Snow White motor with Matte Snow White blades

Simple, clean styling that works almost anywhere. And don't be fooled by its sophisticated look–this new model comes at an excellent value.

FEATURES

- Direct Drive[™] motor / lifetime motor warranty
- 54" blade span
- Set of 5 blades included
- 172 x 20 motor
- Light kits sold separately







Maiden Bronze motor with reversible Walnut / Smoked Walnut blades and Tea Stain glass

Simple, clean styling that works almost anywhere. And don't be fooled by its sophisticated look-this new model comes at an excellent value.

FEATURES

- Direct Drive[™] motor / lifetime motor warranty
- 44" blade span
- Set of 5 blades included
- Includes three-light fitter with three medium-based CFL bulbs
- 172 x 12 motor

DURANT 44" 📼 🕅 😳 🕅 BLADES

MOTOR & BLADE FINISHES





A: 53187

Brushed Nickel motor with reversible Walnut / Burnt Walnut blades and Cased White glass

- B: 53188
- Maiden Bronze motor with reversible Walnut / Smoked Walnut blades and Tea Stain glass

CALEDONIA 📼 🕅 😳 🕅 BLADES

MOTOR & BLADE FINISHES





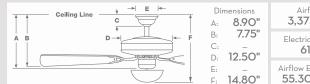
CONTROLS

Included 4-Speed Pullchain

99019 (optional) New Universal Control System Four-speed remote control and receiver with full-range light

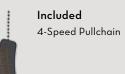
dimming and CFL mode.

DIMENSIONS AND ENERGY INFORMATION (AT HIGH SPEED)





CONTROLS



New Universal Control System



54105

Brushed Cocoa motor with reversible Distressed Walnut / Smoked Walnut blades and Toffee glass

It's all in the details. Painstakingly meticulous columns grace the motor housing to create a sophisticated, timeless look. A quality great room fan at an excellent value.

FEATURES

- Direct Drive[™] motor / lifetime motor warranty
- 54" blade span
- Set of 5 blades included
- Includes three-light fitter with three medium-based CFL bulbs
- 172 x 20 motor





A: 54105

Brushed Cocoa motor with reversible Distressed Walnut / Walnut blades and Toffee glass

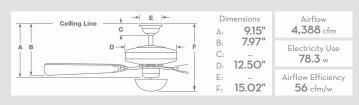
B: 54106

Burnished Creme motor with White Washed Oak blades and Cased White glass

99019 (optional)

Four-speed remote control and receiver with full-range light dimming and CFL mode.

DIMENSIONS AND ENERGY INFORMATION (AT HIGH SPEED)





Brushed Cocoa motor with Espresso blades and Cased White glass

Superior air circulation in a sleek, contemporary design. With a low profile and swept-wing blade configuration, the Isotope is ideal for flush-mount installation in interiors with lower ceilings.

FEATURES

- Direct Drive[™] motor / lifetime motor warranty
- 52" blade span
- Set of 5 exclusive blades included
- Integrated 100-watt downlight with one T4 halogen bulb included
- Not suitable for installation on a sloped ceiling
- 188 x 20 motor

ISOTOPE 52" ISOTOPE LICE

MOTOR & BLADE FINISHES





A: 59021

Snow White motor with Snow White blades and Cased White glass


B: 59022 Brushed Nickel motor with Espresso blades and Cased White glass

C: 59023 Brushed Cocoa motor with

Espresso blades and Cased White glass

MOTOR & BLADE FINISHES







CONTROLS







CONTROLS

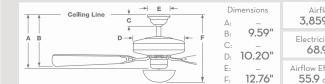
Included




New Universal Control Four-speed wall control with full-range light dimming, reversing and CFL mode.

99020 (optional) New Universal Remote Four-speed remote control with full-range light dimming, reversing and CFL mode.

DIMENSIONS AND ENERGY INFORMATION (AT HIGH SPEED)









59019

Brushed Nickel motor with Espresso blades and Cased White glass

This smaller blade version allows you to take the sleek, contemporary styling and superior functionality of the Isotope to almost any room in your home. A superior option for flush-mount installation in lower ceilings.

FEATURES

- Direct Drive™ motor / lifetime motor warranty
- 44" blade span
- Set of 5 exclusive blades included
- Integrated 100-watt downlight with one T4 halogen bulb included
- Not suitable for installation on a sloped ceiling
- 188 x 20 motor





A: 59018

Snow White motor with Snow White blades and Cased White glass

B: 59019

Brushed Nickel motor with Espresso blades and Cased White glass

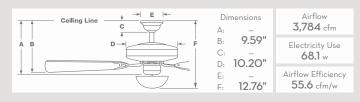
C: 59020

Brushed Cocoa motor with Espresso blades and Cased White glass

99020 (optional)

New Universal Remote Four-speed remote control with full-range light dimming, reversing and CFL mode.

DIMENSIONS AND ENERGY INFORMATION (AT HIGH SPEED)





DÉCOR SPECIFIC



66083 (C16G73L)

Oil-Rubbed Bronze fixture and motor with Candelier Dark Walnut blades

Add the warm, intimate ambience of candlelight to a spacious room with the Candelier II ceiling fan. The fixture's ingenious design features 48 candles in varying heights and colors nestled around an Oil-Rubbed Bronze ring that houses a sleek, threeblade ceiling fan. Candles are fitted with LED bulbs that effectively capture the natural flickering motion and incandescent glow of real candles.

FEATURES

- XLP-2000™ motor / lifetime motor warranty
- 48" diameter / 30" blade span
- Set of 3 exclusive Candelier Dark Walnut blades included
- Includes uplight with 48 LED flickering bulbs and 48 candles
- Includes eight 10-watt halogen downlights with bulbs
- Minimum 9' ceiling required
- Includes exclusive hanging system
- Sloped Ceiling Adapter (SCA) is not compatible

CANDELIER II[®] KER MU IV CELLUSIVE

CONTROLS

-	Included
1967	Direct•Tou
ale .	Four-speed y

ect•Touch® ur-speed wall control with full-range light dimming, reversing and CFL mode Independent uplight and downlight operation

W-75DL (optional)

Direct•Touch® Four-speed remote control with full-range light dimming, reversing and CFL mode. Independent uplight and downlight operation.

ACCESSORIES

64684 12" extension downrod

64685 18" extension downrod

64686 24" extension downrod

64688 36" extension downrod

64689 48" extension downrod 64690 60" extension downrod

64691 72" extension downrod

64692 96" extension downrod

64693 117" extension downrod



W-85 (included)

CONTROLS

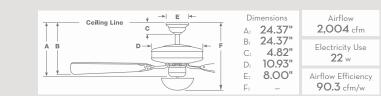


Inteli•Touch3® Six-speed wall control with full-range light dimming and reversing.

DIMENSIONS AND ENERGY INFORMATION (AT HIGH SPEED)



DIMENSIONS AND ENERGY INFORMATION (AT HIGH SPEED)



MISSION[®] | DÉCOR SPECIFIC



64831 (97052Z)

Bronze Patina motor with Teak blades

Simplicity. Craftsmanship. Elegance. The Mission fan captures the original inspiration of the Arts and Crafts movement. Share in this historic period of home decoration with a Casablanca masterpiece that reveals geometric design elements, genuine art glass and natural metal finishes.

FEATURES


- XLP-2100[™] motor / lifetime motor warranty
- 56" blade span
- Set of 5 exclusive blades included
- Integrated 120-watt incandescent downlight with two 60-watt bulbs included
- Sloped Ceiling Adapter (SCA) is not compatible without part 192220xx (see pages 103-104)
- Requires additional hanging support (included)





W-65 (optional)

Inteli•Touch3® Six-speed remote control with LCD display screen, full-range light dimming and reversing. Includes wall plate bracket.







Aged Steel motor with River Timber blades and Sepia glass

Inspired by the latest high-end furniture trends, the Heathridge's body has the appearance of turned wood and complements its solid wood blades. Simple, sophisticated and perfect for updating any room.

FEATURES

- Direct Drive[™] motor / lifetime motor warranty
- 60" blade span
- Set of 5 solid featherwood blades
- 188 x 20 motor
- Includes four-light fitter with four 40-watt incandescent bulbs

HEATHRIDGE E AMP

MOTOR & BLADE FINISHES







A: 55051 Aged Steel motor with River Timber blades and Sepia glass

B: 55052 Tahoe motor with Mountain Timber blades and Sepia glass

CANEEL BAY NEW NO LINE LADES INCLUDED

MOTOR & BLADE FINISHES




CONTROLS

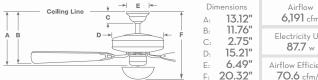


New Universal Control Four-speed wall control with full-range light dimming, reversing and CFL mode.

99020 (optional) New Universal Remote Four-speed remote control with full-range light dimming,

reversing and CFL mode.

















59114

Maiden Bronze motor with Smoked Walnut blades and Cased White glass

Damp-rated with an imaginative style. This new, practical model was inspired by modern industrial design for a look that's all its own.

FEATURES

- Direct Drive[™] motor / lifetime motor warranty
- 56" blade span
- Set of 5 reversible blades included
- 188 x 20 motor
- Integrated light kit with two 50-watt halogen bulbs









A: 59113

Aged Steel motor with White Washed Distressed Oak blades and Cased White glass

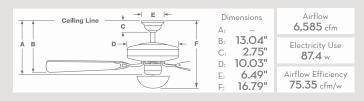
B: 59114

Maiden Bronze motor with Smoked Walnut blades and Cased White glass

99020 (optional)

New Universal Remote Four-speed remote control with full-range light dimming, reversing and CFL mode.

DIMENSIONS AND ENERGY INFORMATION (AT HIGH SPEED)





Aged Bronze motor with Adirondack outdoor carved featherwood blades in **Reclaimed Antique**

During the Industrial Revolution, innovations in manufacturing enabled artisans to create furniture from cast iron. The Heritage fan incorporates many of the design details featured in antique castings, including vertical ribbing on its motor housing, raised type on the switch cap, and a custom cobblestone texture on the fan body, cap and inset portions of the blade medallions.

FEATURES

- Direct Drive™ / lifetime motor warranty
- 60" blade span
- Set of 5 exclusive outdoor blades
- Moisture-resistant motor and enclosed housing
- Stainless steel hardware
- Minimum 8' ceiling required
- 188 x 20 motor
- Light kits sold separately

MOTOR & BLADE FINISHES



A: 59527 Aged Bronze motor with Adirondack outdoor carved featherwood blades in Reclaimed Antique

B: 59528

Brushed Cocoa motor with Adirondack outdoor carved featherwood blades in Reclaimed Antique

CONTROLS



```
99019 (optional)
New Universal
Control System
Four-speed remote control and
receiver with full-range light
dimming and CFL mode.
```

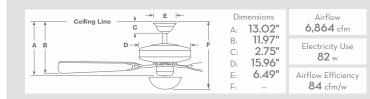
LIGHTING

Our design team's recommended lighting option.



99087 Outdoor Four-Light Fixture in Aged Bronze For all other compatible light fixtures, see pages 95-98.

DIMENSIONS AND ENERGY INFORMATION (AT HIGH SPEED)





CONTROL

10

W-81 (included)



Four-speed wall control with full-range light dimming.





No reversing function.

0



83 2014 Casablanca Catalog

64395 (C18G500F)


Aged Bronze motor with outdoor carved featherwood blades in Reclaimed Antique

Make a statement of graceful refinement on a grand scale with the damp-rated Atria ceiling fan. The faux alabaster motor housing includes an uplight and a downlight that illuminate the entire fan body with a warm, ambient glow.

FEATURES

- XTR2OO™ 30mm motor / lifetime motor warranty
- ETL rated for damp or humid locations
- 68" blade span
- Set of 5 exclusive outdoor carved featherwood blades included
- Integrated 120-watt uplight with eight 15-watt bulbs included
- Integrated 100-watt downlight with two 50-watt T4 halogen bulbs included
- Moisture-resistant motor / stainless steel hardware
- Minimum 9' ceiling required
- Requires additional hanging support (included)
- 200 x 30 motor

DIMENSIONS AND ENERGY INFORMATION (AT HIGH SPEED)







MOTOR & BLADE FINISHES



CONTROLS

Included

4-Speed Pullchain



DIMENSIONS AND ENERGY INFORMATION (AT HIGH SPEED)

99019 (optional)

Four-speed remote control and

receiver with full-range light dimming and CFL mode.

New Universal Control System LIGHTING

lighting option.

Our design team's recommended

59523 Snow White motor with Snow White All-Weather blades

59525

FEATURES

Brushed Cocoa motor with

maximum air movement)

• Light kits sold separately

damp locations

• 172 x 12 motor

Brushed Cocoa All-Weather blades

kitchens where ventilation is needed.

The ETL damp-rated Wailea fan, inspired by Casablanca's popular Capistrano fan, is perfectly

suited for small spaces. This 31-inch-wide fan is ideal

for bathrooms, laundry rooms, walk-in closets and

• Direct Drive[™] motor / lifetime motor warranty • 31" blade span / 25° blade pitch (optimized for

• Set of 6 exclusive All-Weather ABS blades included

• Moisture-resistant motor / stainless steel hardware

• Use only damp- or wet-rated light fixtures in

: 59524 Brushed Nickel motor with Dark Walnut blades

59525 Brushed Cocoa motor with Dark Walnut blades

99078 Low Profile Fitter in Brushed Cocoa

99084 Low Profile Glass in Toffee

For all other compatible light fixtures, see pages 95-98.



CHARTHOUSE WET DISCUSSION

MOTOR FINISHES





BLADES

Customize your fan with blades that reflect your style. Choose from a variety of finishes and shapes. See foldout on page 11.



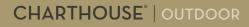
CONTROLS





Airflow **3,055** cfm 11.34" 11.93" Electricity Use 3.00" C: 63.5 w 8.50" Airflow Efficiency 5.60" 48.1 cfm/w

85 2014 Casablanca Catalog



55011

Aged Bronze motor

Not included (shown with): 99018 Espresso All-Weather blades

Transport yourself to a secluded beach house from any room in your home. With its delightfully simple styling, the Charthouse creates a relaxed, airy feel that will truly take you away. Choose the perfect blade and finish combination to match your style.

FEATURES

- Direct Drive™ motor / lifetime motor warranty
- 54"-60" blade span
- Multiple blade choices available (blades sold separately)
- ETL rated for wet locations
- 188 x 20 motor
- Light kits sold separately









A: 55010

Maiden Bronze motor shown with 99016 Plantation Wicker All-Weather blades

B: 55011

Aged Bronze motor shown with 99018 Espresso All-Weather blades

C: 55012

Cottage White motor shown with 99014 Cottage White Beadboard All-Weather blades

LIGHTING

99019 (optional) New Universal

Control System Four-speed remote control and receiver with full-range light dimming and CFL mode.

Our design team's recommended lighting option.

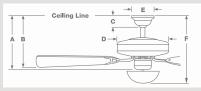


99079 Low Profile Fitter in Aged Bronze

99084 Low Profile Glass in Toffee

For all other compatible light fixtures, see pages 95-98.

DIMENSIONS AND ENERGY INFORMATION (AT HIGH SPEED)



Airflow 13.13" 7,206 cfm 11.92" Electricity Use C: **2.75**" D: **12.50**" **86** w Airflow Efficiency 83.4 cfm/w 6.49"

'Energy information based on 99004 blade set.



Cottage White motor

Not included (shown with): 99017 Cottage White All-Weather blades

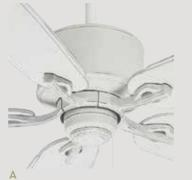
Amazing how something so simple can add so much to a room. One of our distinctive designs. Built to last outside, making it a fine choice for covered porches and sunrooms. Available in two finishes with a wide range of accessory blade options.

FEATURES

- Direct Drive[™] motor / lifetime motor warranty
- 54"-60" blade span
- Multiple blade choices available (blades sold separately)
- ETL rated for damp or humid locations
- 172 x 20 motor
- Light kits sold separately

COMPASS POINT DAMP DAMP

MOTOR FINISHES





A: 54010 Cottage White motor shown with

99017 Cottage White All-Weather blades

99091

Maiden Bronze

see pages 95-98.

Outdoor Four-Light Fixture in

For all other compatible light fixtures,

B: 54011

Maiden Bronze motor shown with 99015 Distressed Antique Halifax All-Weather blades

BLADES Customize your fan with blades that reflect your style. Choose from a variety of finishes and shapes. See foldout on page 11.



CONTROLS

Included 4-Speed Pullchain

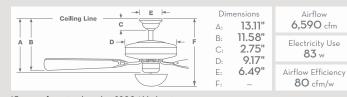


LIGHTING

Our design team's recommended lighting option.



DIMENSIONS AND ENERGY INFORMATION (AT HIGH SPEED)*





CAPISTRANO° CONTRACTOR DAMP CONSISTENT CAPISATION CONSISTENT CONSI

MOTOR FINISHES



BLADES

Customize your fan with blades that reflect your style. Choose from a variety of finishes and shapes. See foldout on page 11.



CONTROLS





'Energy information based on 99004 blade set.

CAPISTRANO[°] | OUTDOOR

54030

Brushed Cocoa motor

Not included (shown with): 99003 Vintage Rosewood / Wine Country Distressed veneer blades

Subtle sophistication is a dominant theme in today's décor. Nothing complements this attitude like the Capistrano, with a soft, sculpted look and the nautical suggestion of seashells.

FEATURES

- Direct Drive[™] motor / lifetime motor warranty
- 54"-60" blade span
- Multiple blade choices available (blades sold separately)
- Select models ETL rated for damp or humid locations
- 172 x 20 motor
- Light kits sold separately







A: 54028

Snow White motor shown with 99001 Matte Snow White / Cottage White blades

B: 54030

Brushed Cocoa motor shown with 99003 Vintage Rosewood / Wine Country Distressed veneer blades

99019 (optional) New Universal Control System Four-speed remote control and receiver with full-range light dimming and CFL mode.

LIGHTING

Our design team's recommended lighting option.

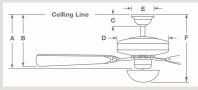


99023 Glass Bowl Fitter

99062 Toffee Glass Bowl

For all other compatible light fixtures, see pages 95-98.

DIMENSIONS AND ENERGY INFORMATION (AT HIGH SPEED)



Dir	nensions	Airflow
A:	13.12"	6,496 cfm
B: C: D:	11.67" 2.75" 12.50"	Electricity Use 82.5 w
D: E: F:	6.50" -	Airflow Efficiency 78.7 cfm/w

*Energy information based on 99004 blade set.

88



Aged Bronze motor with Dark Walnut All-Weather Blades

The versatile Utopian fan is ideally suited for humid environments. Smooth contours and simple lines provide a clean, progressive look that enhances décor without distraction. For bathrooms, kitchens and verandas, the Utopian is the perfect choice.

FEATURES

- Direct Drive[™] motor / lifetime motor warranty
- 52" blade span
- Set of 5 blades included
- Select models ETL rated for damp or humid locations
- 172 x 20 motor
- Light kits sold separately



MOTOR & BLADE FINISHES







B: 54036

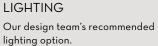
Aged Bronze motor with Dark Walnut All-Weather blades

CONTROLS

Included 4-Speed Pullchain

99019 (optional) New Universal Control System Four-speed remote control and

receiver with full-range light dimming and CFL mode.



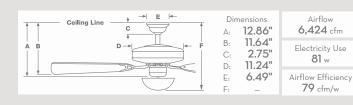


99079 Low Profile Fitter in Aged Bronze

99084 Low Profile Glass in Toffee

For all other compatible light fixtures, see pages 95-98.

DIMENSIONS AND ENERGY INFORMATION (AT HIGH SPEED)





UTOPIAN[®] GALLERY IM DAMP DE Included

MOTOR & BLADE FINISHES







CONTROLS



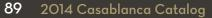


Brushed Cocoa motor with Antique Halifax All-Weather blades

C: 54037

A: 54035

Snow White motor with Matte Snow White All-Weather blades



UTOPIAN[®] GALLERY | OUTDOOR

54039

Brushed Cocoa motor with Antique Halifax All-Weather blades

Clean, progressive design. Everything that's attractive about the Utopian fan-with a simple bowl light and four-speed wall-mount control. Ideal for humid environments.

FEATURES

- Direct Drive[™] motor / lifetime motor warranty
- 52" blade span
- Set of 5 blades included
- Select models ETL rated for damp or humid locations
- 172 x 20 motor





A: 54039

Brushed Cocoa motor with Antique Halifax All-Weather blades

B: 54040

Aged Bronze motor with Dark Walnut All-Weather blades

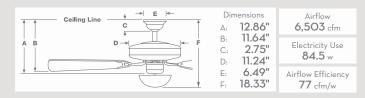
C: 54041

Snow White motor with Matte Snow White All-Weather blades

99020 (optional)

New Universal Remote Four-speed remote control with full-range light dimming, reversing and CFL mode.

DIMENSIONS AND ENERGY INFORMATION (AT HIGH SPEED)



90





Brushed Cocoa motor with Burnished Mahogany blades


Clean and simple design that appeals to the senses. Wood-tone finishes dipped in film put the exclamation point on this new, contemporary model.

FEATURES

- Direct Drive™ motor / lifetime motor warranty
- 54" blade span
- Set of 4 exclusive blades included
- 172 x 20 motor
- Light kits sold separately



MOTOR & BLADE FINISHES



A: 59123 Brushed Nickel motor with Mayse blades

B: 59124 Brushed Cocoa motor with Burnished Mahogany blades



PANAMA PULLCHAIN* Contraction of the separately

MOTOR FINISHES



*Also available in outdoor damp finishes. Panama Control 55027, 55029, 55030, 55031.

BLADES

Customize your fan with blades that reflect your style. Choose from a variety of finishes and shapes. See foldout on page 11.



CONTROLS





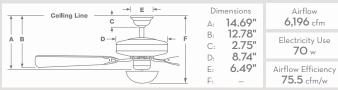
CONTROLS

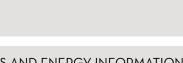


New Universal Control Four-speed wall control with full-range light dimming, reversing and CFL mode.

99020 (optional) New Universal Remote Four-speed remote control with full-range light dimming, reversing and CFL mode.







55023

Aged Bronze motor

Not included (shown with): 99002 Walnut / Burnt Walnut veneer blades

All the pluses of the Panama with an added pullchain. Classic design, excellent air movement, energy efficient and available in a wide variety of motor finish, blade and lighting options. No need to look any further.

FEATURES

- Direct Drive™ motor / lifetime motor warranty
- 52"-58" blade span
- Multiple blade finish choices available (blades sold separately)
- Select models ETL rated for damp or humid locations
- 188 x 20 motor





A: 55021

Snow White motor shown with 99001 Matte Snow White / Cottage White blades

C: 55024 Brushed Cocoa motor shown with 99002 Walnut / Burnt Walnut veneer blades

B: 55023

Aged Bronze motor shown with 99002 Walnut / Burnt Walnut veneer blades

D: 55025

Cottage White motor shown with 99014 Cottage White Beadboard All-Weather blades



99019 (optional) New Universal Control System Four-speed remote control and receiver with full-range light dimming and CFL mode.

LIGHTING

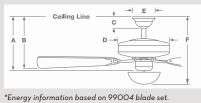
Our design team's recommended lighting option



99087 Outdoor Four-Light Fixture in Aged Bronze

For all other compatible light fixtures, see pages 95-98.

DIMENSIONS AND ENERGY INFORMATION (AT HIGH SPEED)*



Dimensions A: 11.20"	Airflow 7,264 cfm
B: 12.40" C: 2.75" D: 12.00"	Electricity Use 91 w
E: 6.50 " F: –	Airflow Efficiency 80 cfm/w

www.casablancafanco.com

92



ACCESSORIES

OUTDOOR FOUR-LIGHT FIXTURES & FITTERS









D

FOUR-LIGHT FITTER



A: 99087

Outdoor Four-Light Fixture, 56 watts, Aged Bronze with Tea Stain glass

B: 99088

Outdoor Four-Light Fixture, 56 watts, Snow White with Cased White glass

C: 99089

Outdoor Four-Light Fixture, 56 watts, Cottage White with Cased White glass

D: 99090

Outdoor Four-Light Fixture, 56 watts, Brushed Cocoa with Cased White glass

E: 99091

Outdoor Four-Light Fixture, 56 watts, Maiden Bronze with Cased White glass

SIDE GLASS















F: 99033

Four-Light Fitter, 56 watts, Maiden Bronze

ies:
Vhite
e Black
le White
e Brass
n Bronze
Bronze
d Nickel
ce Crackle
d Cocoa

For all compatible light fixtures, see pages 101-102.

LIGHTING | ACCESSORIES







A: 99035

2¼" Side Glass with Bell Shape Cased White, Set of 4

B: 99036

2¼" Side Glass with Bell Shape Amber Linen, Set of 4

C: 99037

2¼" Side Glass with Bell Shape Swirled Marble, Set of 4

D: 99038

2¹⁄⁄₄" Side Glass with Bell Shape Toffee, Set of 4

E: 99039

2¼" Side Glass with Square Shape Cased White, Set of 4

F: 99040

2¹/4" Side Glass with Square Shape Frosted Amber Speckled, Set of 4

G: 99041

2¼" Side Glass with Slant Shape Cased White, Set of 4

H: 99042

2¼" Side Glass Cased White, Set of 4

l: 99043

2¼" Side Glass Tea Stain, Set of 4

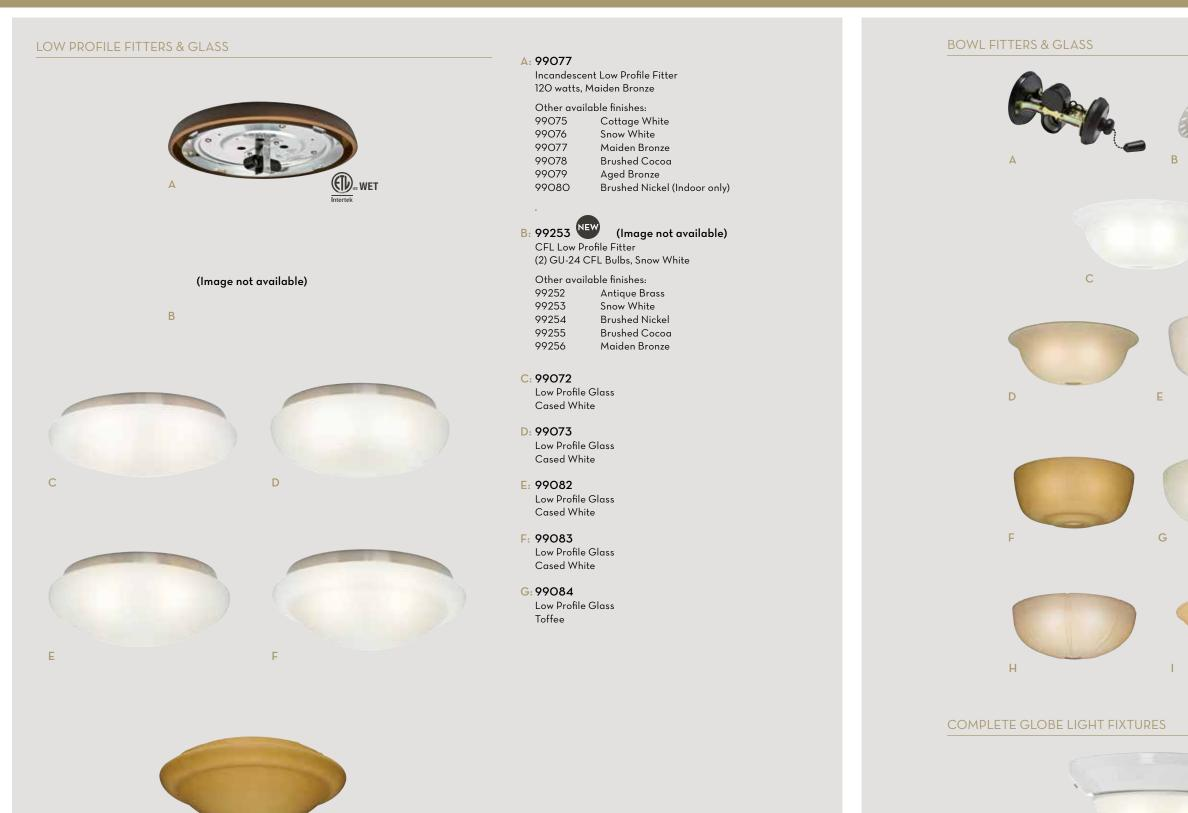
J: 99044

2¼" Side Glass with Ribbed Deco Shape Cased White, Set of 4

K: 99045

2¼" Side Glass with Ribbed Deco Shape Toffee, Set of 4

For all compatible light fixtures, see pages 101-102.



G

LIGHTING | ACCESSORIES









1

- A: 99023 Bowl Fitter, 28 watts
- B: 99183 LED Bowl Fitter
- C: 99057 Swirled Marble Glass Bowl
- D: 99058 Tea Stain Glass Bowl
- E: 99059 Cased White Glass Bowl
- F: 99060 Toffee Glass Bowl
- G: 99061 Cased White Glass Bowl
- H: 99062 Toffee Glass Bowl
- I: 99063 Tropical Leaf Glass Bowl

Bowl Caps & Finial Packs (not shown)

99128	Cottage White
99129	Aged Bronze
99130	Maiden Bronze
99131	Antique Brass
99132	Provence Crackle
99133	Industrial Rust

J: 99050

Globe Fixture with Cased White glass, 120 watts, Snow White

Other availab	ole finishes:
99050	Snow White
99051	Brushed Nickel
99052	Brushed Cocoa
99053	Maiden Bronze
99054	Aged Bronze
99055	Antique Brass

For all compatible light fixtures, see pages 101-102.

ACCESSORIES | CONTROLS

INTEGRATED CONTROLS

With simple two-wire installation and intuitive integrated controls designed exclusively for-and included with-specific fan models, Casablanca fans are easy to install and even easier to use. The integrated controls are available in wall-mounted or hand-held models and offer adjustable fan speed, direction settings and lighting levels. Select models also offer the following advanced programmable features for total environmental enhancement:

Safe-Exit[™] – provides 20 seconds of gradual light dimming, showing you safely to the door Home-Safe[™] – controls lights in an irregular sequence, making a home appear occupied Fan Minder™ – incrementally reduces fan speed to maintain comfort at night Light Minder™ – saves energy by turning lights off automatically after two hours



 \odot

B



С

A: New Universal Control

- Wall-mounted control
- Battery-powered
- Four forward and reverse fan speeds
- Full-range light dimming
- CFL auto detect
- Damp Rated
- Safe-Exit™

B: DC 6-Speed

- Hand-held remote
- Six forward and reverse fan speeds
- Full-range light dimming

C: Inteli•Touch3[®] (W-84 Dual Light, W-85 Single Light)

- Wall-mounted control
- Six forward and reverse fan speeds
- Full-range light dimming
- Safe-Exit™
- Home-Safe™
- Fan Minder™
- Light Minder™

ACCESSORY CONTROLS

Casablanca also offers a complete line of optional accessory controls, which allow homeowners to optimize the functionality of their fans based upon personal preferences.





W-41 shown









W-24W shown





A: New Universal Control System (99019)

- Hand-held remote and canopy-mount receiver
- Four forward fan speeds
- Full-range light dimming
- CFL auto detect
- Damp Rated

Compatible with all 5xxxx fans.

B: New Universal Remote (99020)

- Hand-held remote only
- Four forward and reverse fan speeds
- Full-range light dimming
- CFL auto detect
- Damp Rated

Compatible with all 5xxxx fans.

C: Inteli•Touch3[®] (W-64 Dual Light, W-65 Single Light)

- Wall-mounted control
- Six forward and reverse fan speeds
- Full-range light dimming
- Safe-Exit™
- Home-Safe™

D: Direct•Touch[®] (W-75 Dual Light, W-75 Single Light)

- Hand-held remote
- Four forward and reverse fan speeds
- Full-range light dimming
- CFL mode
- Safe-Exit™
- Home-Safe[™]
- Fan Minder™
- Light Minder[™]

E: Single (W-41) and Dual (W-81) Rotary Controls

- Wall-mounted control (almond and white)
- Four forward fan speeds
- Full-range light dimming (W-81 only-requires third wire for installation)

Compatible with 3-Speed and 4-Speed pullchain models with XTR200[™] and XLP-2000[™] motors.

F: Single (W-24W) and Dual (W-28W) Slide Controls

- Wall-mounted control (almond and white)
- Four forward fan speeds
- Full-range light dimming (W-28W only–requires third wire for installation)

Compatible with 3-Speed and 4-Speed pullchain models. Not for use on XTR2OO™ motors.

G: Adapt•Touch® (W-52)

- Hand-held remote
- (optional wall plate bracket included)
- Three forward fan speeds
- Full-range light dimming

Compatible with 3-Speed and 4-Speed pullchain models equipped with a Hang•Tru® canopy. Not recommended for use in outdoor locations.

• Compatible for Indoor Use only

▲ Compatible for Indoor or Damp Environments

* Compatible for Indoor, Damp or Wet Environments

		Model	Description	Bulbs
NOTE: Lightbulbs included with light	FOUR-LIGHT FIXTURES & FITT	TERS		
fixtures.	5. C	99087	Outdoor Four-Light Fixture, Aged Bronze with Tea Stain glass	CFL
Bold models are		99088	Outdoor Four-Light Fixture, Snow White with Cased White glass	CFL
offered on a "While	TIF	99089	Outdoor Four-Light Fixture, Cottage White with Cased White glass	CFL
upplies Last" basis.	Sec. 1	99090	Outdoor Four-Light Fixture, Brushed Cocoa with Cased White glass	CFL
		99091	Outdoor Four-Light Fixture, Maiden Bronze with Cased White glass	CFL
		99029	Four-Light Fitter, Snow White	CFL
		99030	Four-Light Fitter, Basque Black	CFL
		99031	Four-Light Fitter, Cottage White	CFL
	141	99032	Four-Light Fitter, Antique Brass	CFL
		99033	Four-Light Fitter, Maiden Bronze	CFL
		99034	Four-Light Fitter, Aged Bronze	CFL
		99103	Four-Light Fitter, Brushed Nickel	CFL
		99104	Four-Light Fitter, Provence Crackle	CFL
		99105	Four-Light Fitter, Brushed Cocoa	CFL
	LOW PROFILE FITTERS			
		99065	Low Profile Fitter, Antique Brass	Circ-line CFL
		99066	Low Profile Fitter, Snow White	Circ-line CFL
	ally	99067	Low Profile Fitter, Brushed Nickel	Circ-line CFL
	A STATE	99068	Low Profile Fitter, Brushed Cocoa	Circ-line CFL
		99069	Low Profile Fitter, Maiden Bronze	Circ-line CFL
		99252	Low Profile Fitter, Antique Brass	GU-24 base CF
		99253	Low Profile Fitter, Snow White	GU-24 base CF
	(Image not available)	99254	Low Profile Fitter, Brushed Nickel	GU-24 base CF
		99255	Low Profile Fitter, Brushed Cocoa	GU-24 base CF
		99256	Low Profile Fitter, Maiden Bronze	GU-24 base CF
		99075	Low Profile Fitter, Wet-Rated, Cottage White	Incandescent
		99076	Low Profile Fitter, Wet-Rated, Snow White	Incandescent
		99077	Low Profile Fitter, Wet-Rated, Maiden Bronze	Incandescent
		99078	Low Profile Fitter, Wet-Rated, Brushed Cocoa	Incandescent
	92	99079	Low Profile Fitter, Wet-Rated, Joshed Cocod	Incandescent
		99080	Low Profile Fitter, Brushed Nickel (Indoor only)	Incandescent
	BOWL FITTERS & GLASS	77000	Low Prome Fitter, broaned Ficker (indoor only)	meandescent
	BOWL FITTERS & GLASS	99023	Bowl Fitter	CFL
		99023	Bowl Fitter	LED
		99183	Bowl Filter Bowl Cap & Finial Pack, Cottage White	LED
		99128	Bowl Cap & Finial Pack, Cottage White Bowl Cap & Finial Pack, Aged Bronze	
		99129	Bowl Cap & Finial Pack, Agea Bronze Bowl Cap & Finial Pack, Maiden Bronze	
		99130	Bowl Cap & Finial Pack, Maiden Bronze Bowl Cap & Finial Pack, Antique Brass	
		99131		
		99132	Bowl Cap & Finial Pack, Provence Crackle	
	COMPLETE GLOBE LIGHT FIX		Bowl Cap & Finial Pack, Industrial Rust	
	COMPLETE GLODE LIGHT FI/			
		99050	Globe Fixture, Snow White with Cased White glass	Incandescent
		99051	Globe Fixture, Brushed Nickel with Cased White glass	Incandescent
	· · · · · · · · · · · · · · · · · · ·	99052	Globe Fixture, Brushed Cocoa with Cased White glass	Incandescent
		99053	Globe Fixture, Maiden Bronze with Cased White glass	Incandescent
		99054	Globe Fixture, Aged Bronze with Cased White glass	Incandescent
		99055	Globe Fixture, Antique Brass with Cased White glass	Incandescent

10th Continue	17 th Century	Academy	Adelaide	Ainsworth 54"	Ainsworth 60"	Areto	Aris	Brescia Control	Brescia Pullchain	Capistrano	Charthouse	Coletti	Compass Point	Concentra	Durant (no light)	Fellini	Fordham	Heritage	Holliston	Malibu Star	Panama Control	Panama DC	Panama Pullchain	Panama XLP Control	Tribeca 52"	Tribeca 60"	Utopian	Victorian	Wailea
		•	•	•	•	•	•	•	•	•	* *	•	•	•	•	•	•	*	•	•	• • •	•	• • •	•	•	•	•		•
		•	•	·	•	•	•	•	•	•	•	•	•	•	•	•	•	•	•	•	• • •	•	• • •	•	•	•	•	•	•
		•	•	•	•	•	•	•	•	•	•	•	•	•	•	•	•	•	•	•	• • • •	•	• • • •	•	•	•	•	•	•
		•	•	•	•	•	•	•	•	•	* * *	•	•	•	•	•	•	*	•	•	• • •	•	• • •	• • • •	•	•	•	•	•
		•	•	•	•	•	•	•	•	•	•	•	•	•	•	•	•	•	•	•	•	•	•	•	•	•	•	•	·
		•	•	•	•	•	•	•	•	•	•	•	•	•	•	•	•	•	•	•	•	•	• • •	•	•	•	•	•	•

LIGHTING COMPATIBILITY GUIDE | ACCESSORIES

HANGING SYSTEM



Just how you want it. Most fans include three-position mounting (flush, standard or angled) and can be installed with or without a light kit. Plus, we've designed all of our blades to be interchangeable, allowing you the freedom to switch things up.



Casablanca's new hands-free operation makes installation easier than ever. Our patented triangular hanger- ball system reduces torque for maximum stability and unmatched performance. An improved owner's manual puts you in control.



Our latest universal controls come loaded with new innovative features: automatic pairing, secure programming to eliminate interference, auto detect and longer range (up to 75 feet). And they're damp rated for use on covered porches.

DOWNRODS

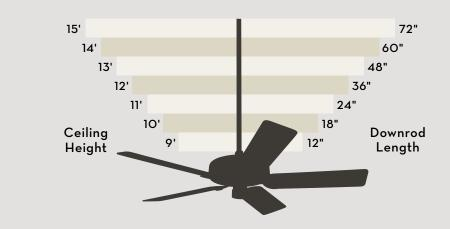
				DOWNRO	D LENGTH					
	12"	18"	24"	36"	48"	60"	72"	96"		
Acadia	99235	99236	99237	99238	99239	99240	99241			
Aged Bronze	64533	64534	64535	64537	64538	64539	99243			
Antique Brass	63009	63010	63011	63013	63014	63015	63129			
Antique Pewter	28054	28055	28056	28057	28058	28059	28060			
Architectural White	63352	63353	63354	63355	63357	63358	63359			
Bright Brass	63001	63002	63003	63005	63006	63007	63128			
Bronze Patina	28206	28207	28208	28209	28210					
Brushed Cocoa	64525	64526	64527	64529	64530	64531	99242			
Brushed Nickel	26019	26020	26021	26022	26023	26024	26025	63266		
Bullion Black	64612	64613	64614	64616	64617	64618				
Cottage White	99200	99201	99202	99203	99204	99205	99206			
Graphite	62428	62429	62430	62432	62433		62435			
Industrial Rust	99244	99245	99246	99247	99248	99249	99250			
Maiden Bronze	99207	99208	99209	99210	99211	99212	99213			
Matte Black	63025	63026	63027	63029	63030	63031	63131			
New Bronze (alternate for Oil-Rubbed Bronze)	26041	26042	26043	26044	26045	26046	26047			
Oil-Rubbed Bronze	63505	63510	63515	63525	63530	63535	63540	63350		
Oil-Rubbed Bronze (Candelier II only)	64684	64685	64686	64688	64689	64690	64691	64692		
Onyx Bengal	99221	99222	99223	99224	99225	99226	99227			
Provence Crackle	99228	99229	99230	99231	99232	99233	99234			
Snow White	63049	63050	63051	63053	63054	63055	63133	63156		
Tahoe										
Aged Steel				Use Matte Bla	ck for this finish					

Sloped Ceiling Adapter (SCA-P)

Use Model SCA-P for slopes from 32 degrees to 56 degrees. Specify finish to match fan. Use hanger pack included with fan.



Sloped Ceiling Adapter (SCA)

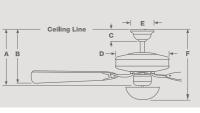


Note: For best performance and appearance, an extension downrod should be used with your Casablanca fan when installing on a high or sloped ceiling. Casablanca offers extension downrods in lengths up to 8' (96"). The chart lists the most common ceiling heights and suggested downrod lengths. For safety reasons, the fan blades must be a minimum of 7 feet above the floor. For more information, see your Casablanca dealer.

CEILING FAN SPECIFICATIONS

			Dim	ensions (in ind	ches)			
Series	Model Number (x, xx, or xxx = Finish Code)	А	В	С	D	E	F	Blade Pitch
19th Century	62063	22.00	28.50	6.75	10.50	5.60	-	14°
Academy (with 99004 blade set)	54083-54085	13.11	10.95	2.75	13.72	6.49	-	13°
Academy Gallery	54080, 54081	13.11	10.95	2.75	13.72	6.49	18.32	13°
Adelaide (with 99004 blade set)	54116-54118	13.11	11.70	2.75	13.99	6.49	-	13°
Ainsworth 54"	54000-54002	13.11	11.73	2.75	12.41	6.49	-	13°
Ainsworth 60"	55000-55002	13.11	11.73	2.75	12.41	6.49	-	13°
Ainsworth Gallery 54"	54005-54007	13.11	11.73	2.75	12.41	6.49	19.56	13°
Ainsworth Gallery 60"	55005-55007	13.11	11.73	2.75	12.41	6.49	18.88	13°
Alessandria	59057	-	11.54	2.75	13.73	6.49	17.15	14°
Areto (with 99004 blade set)	54120-54122	13.11	11.74	2.75	10.50	6.49	-	13°
Aris	59123, 59124	14.69	12.78	2.75	8.74	6.49	-	13°
Atria	64395	23.40	28.80	3.00	17.10	5.60		11°
Bel Air	59076-59078	-	9.86	2.75	12.19	6.49	14.29	14°
Brescia Control (with 99004 blade set)	55019, 55020	12.12	10.54	2.75	14.04	6.49	-	13°
Brescia Pullchain (with 99004 blade set)	55015, 55016	12.12	10.54	2.75	14.04	6.49	-	13°
Bullet	59068-59070	-	20.86	2.75	8.08	6.49	24.03	14°
Caledonia	54105, 54106	9.15	7.97	-	12.50	-	15.02	13°
Candelier II	66083	24.37	24.37	4.82	10.93	8.00	-	20°
Caneel Bay	59113, 59114	-	13.04	2.75	10.03	6.49	16.79	13°
Capistrano (with 99004 blade set)	54028-54030	13.12	11.67	2.75	12.50	6.50		13°
Capistrano Gallery	54031-54033	13.12	11.67	2.75	12.50	6.50	19.00	13°
Charthouse (with 99004 blade set)	55010-55012	13.13	11.92	2.75	12.50	6.49		13°
Coletti (with 99004 blade set)	55054-55056	13.11	11.69	2.75	13.27	6.49	-	13°
Compass Point (with 99004 blade set)	54010, 54011	13.11	11.58	2.75	9.17	6.49	-	13°
Concentra	54019-54021	13.12	11.39	2.75	12.50	6.49	-	13°
Concentra Gallery	54022-54025	13.12	11.39	2.75	12.50	6.49	18.77	13°
Durant 44"	53187, 53188	8.90	7.75	-	12.50	-	14.80	13°
Durant 54"	54101, 54102	8.90	7.81	-	12.50	-	14.80	13°
Durant 54" (no light)	54103	8.90	7.81	-	12.50	-	-	13°

		Energy Information (at High Speed)						Blade Span	
Technology and Fan Controls	Motor Size	Airflow Efficiency (cfm/watt)	Electricity Use (watts)	Airflow (cfm)	Speed (rpm)	Min. Ceiling Height (ft.)	Weight (lb.)	Short	Long
I∙T3 W-85	XLP-2000 - 28mm	56.2	108	6,050	169	9	35		54"
4 speed pullchain	172mm x 20mm	89.01	80.4	7,156	150	8	25	54"	60"
4 speed pullchain	172mm x 20mm	82	80	6,546	185	8	29		54"
4 speed pullchain	172mm x 20mm	78.23	80.4	6,289	153	8	15	54"	60"
4 speed pullchain	172mm x 20mm	79	77.8	6,125	174	8	23		54"
4 speed pullchain	188mm x 20mm	85.5	83	7,093	145	8	24		60"
4 speed pullchain	172mm x 20mm	78.74	78	6,125	174	8	28		54"
4 speed wall control	188mm x 20mm	83.4	86	7,204	146	8	29		60"
4 speed wall control	172mm x 20mm	74	84	6,195	171	8	27		54"
4 speed pullchain	172mm x 20mm	75.4	82	6,200	155	8	16	54"	60"
4 speed wall control	172mm x 20mm	75.5	82	6,196	121	8	21		54"
4-S W-81	XTR200 - 30mm	97.4	93	9,042	156	9	42		68"
4 speed wall control	188mm x 20mm	83	86	7,133	164	8	23		56"
4 speed wall control	188mm x 20mm	83	88	7,282	162	8	27	54"	60"
4 speed pullchain	188mm x 20mm	87.7	86	7,533	162	8	27	54"	60"
4 speed wall control	172mm x 20mm	76.7	84.5	6,486	171	9	22		54"
4 speed pullchain	172mm x 20mm	56	78.3	4,388	162	8	24		54"
D•T W-74DL	XLP-2000 - 28mm	90.3	22	2,004	300	9	150		30"
4 speed wall control	188mm x 20mm	75.35	87.4	6,585	177	9	29		56"
4 speed pullchain	172mm x 20mm	78.7	82.5	6,496	133	8	24	54"	60"
4 speed wall control	172mm x 20mm	71.8	83.1	5,965	187	8	31		54"
4 speed pullchain	188mm x 20mm	83.4	86	7,206	157	8	24	54"	60"
4 speed pullchain	188mm x 20mm	77.1	86	6,626	165	8	22	54"	60"
4 speed pullchain	172mm x 20mm	80	83	6,590	146	8	23	54"	60"
4 speed pullchain	172mm x 20mm	75.7	81.2	6,129	175	8	27		54"
4 speed pullchain	172mm x 20mm	76	80.7	6,129	180	8	31		54"
4 speed pullchain	172mm x 12mm	55.3	61	3,375	246	8	19		44"
4 speed pullchain	172mm x 20mm	53	81	4,249	145	8	22		54"
4 speed pullchain	172mm x 20mm	54	82	4,412	143	8	17		54"



Energy measurements taken with included or exclusive blades unless noted otherwise. † Energy measurements taken with 21" basic blades **Technology:** I+T = Inteli+Touch 4-S = Four Speed D+T = Direct+Touch DC = DC 6-speed

CEILING FAN SPECIFICATIONS (CONTINUED)

			Dim	ensions (in ind	ches)			
	Model Number (x, xx, or xxx = Finish Code)	A	В	С	D	E	F	Blade Pitch
Fellini	55035, 55036	14.96	12.50	2.75	14.20	6.49	-	13°
Fellini DC	59518	15.13	11.88	2.75	14.20	6.49	-	13°
Fordham	53194, 53195	12.61	10.88	2.75	10.08	6.49	4.57	13°
Heathridge	55051, 55052	13.12	11.76	2.75	15.21	6.49	20.32	13°
Heritage	59527, 59528	13.02	11.97	2.75	15.96	6.49	-	13°
Holliston (with 99004 blade set)	59533-59535	12.47	10.50	2.75	13.94	6.49	-	14°
Holliston Gallery	59536, 59537	12.47	10.50	2.75	13.94	6.49	19.94	14°
Isotope 44"	59018-59020	-	9.59	-	10.20	-	12.76	14°
Isotope 52"	59021-59023	-	9.59	-	10.20	-	12.76	14°
Malibu Star	60334	21.00	23.00	3.00	6.25	5.60	-	15°
Mission	64831	11.00	15.40	3.00	13.90	7.70	-	13°
Panama Control (with 99004 blade set)	55027-55032	11.20	12.40	2.75	12.00	6.50	-	13°
Panama DC	59510-59512	13.29	11.69	2.75	12.00	6.49	-	13°
Panama Gallery	55058-55061	10.86	12.37	2.75	12.00	6.49	19.17	13°
Panama Pullchain (with 99004 blade set)	55021-55026	11.20	12.40	2.75	12.00	6.50	-	13°
Panama XLP Control (with 99004 blade set)	59095-59098	13.07	11.90	2.75	12.00	6.49	-	15°
Riello	59119, 59121	-	11.47	2.75	11.73	6.49	12.40	15°
Stealth	59090-59094	-	11.24	2.75	11.06	6.49	13.98	14°
Stealth DC	59105-59107	-	11.24	2.75	11.06	6.49	13.98	14°
Tercera	59064, 59065	-	11.30	2.75	12.94	6.49	13.71	15°
Tribeca 52"	59500, 59501	17.96	17.27	2.75	7.50	6.49	-	16°
Tribeca 60"	59503-59505	17.96	17.30	2.75	7.50	6.49	-	16°
Trident	59081-59083	-	10.08	2.75	10.20	6.49	14.15	14°
Utopian	54035-54038	12.86	11.64	2.75	11.24	6.49	-	13°
Utopian Gallery	54039-54042	12.86	11.64	2.75	11.24	6.49	18.33	13°
Victorian	61937, 60129	11.50	13.50	3.00	13.00	5.60	-	15°
Wailea	59523-59525	11.34	11.93	3.00	8.50	5.60	-	25°
Whitman	59059-59062	-	11.54	2.75	13.10	6.49	17.00	14°
Zudio	59109, 59110	-	11.96	2.75	9.73	6.49	13.20	13°

Blade	Span				Energy Informatio	on (at High Speed))		
Long	Short	Weight (lb.)	Min. Ceiling Height (ft.)	Speed (rpm)	Airflow (cfm)	Electricity Use (watts)	Airflow Efficiency (cfm/watt)	Motor Size	Technology and Fan Controls
60"		29	8	130	6,351	87	72.9	188mm x 20mm	4 speed wall control
66"		19	8		8,651	34.8	248.6	165 DC	DC 6 speed
44"		15	8	254	4,955	64.2	77.19	172mm x 12mm	4 speed pullchain
60"	34"		8	145	6,191	87.7	70.6	188mm x 20mm	4 speed wall control
60"		27	8	142	6,864	82	84	188mm x 20mm	4 speed pullchain
60"	54"		8	146	7,001	85	82.37	188mm x 20mm	4 speed pullchain
60"		29	8	127	6,369	88	72	188mm x 20mm	4 speed wall control
44"		28	8	265	3,784	68.1	55.6	188mm x 20mm	4 speed wall control
52"		28	8	171	3,859	68.9	55.9	188mm x 20mm	4 speed wall control
84"		19	9	83	5,170	109	47.4	XLP-2000 - 28mm	4-S W-81
56"		36	8	153	6,162	102	60.5	XLP-2100 - 33mm	I∙T3 W-85
58"	52"	26	8	168	7,375	84	88	188mm x 20mm	4 speed wall control
54"		19	8	186	6,675	32.4	206	165 DC	DC 6 speed
54"		27	8	214	6,393	89.3	71.59	188mm x 20mm	4 speed wall control
58"	52"	26	8	145	7,264	91	80	188mm x 20mm	4 speed pullchain
58"	52"	18	8	153	6,178	111.3	55.51	XLP-2000 - 28mm	4 speed wall control
60"		18	8	180	6,916	87.2	79.32	188mm x 20mm	4 speed wall control
54"		34	8	184	6,565	90	73	188mm x 20mm	4 speed wall control
54"		31	8	177	6,142	32	190	165 DC	DC 6 speed
52"		30	8	210	6,233	81.4	76.6	172mm x 20mm	4 speed wall control
52"		23	9	183	6,168	75	82.4	172mm x 18mm	4 speed pullchain
60"		25	9	140	6,709	78	86.1	172mm x 18mm	4 speed wall control
54"		19	8	218	7,010	86	82	172mm x 20mm	4 speed wall control
52"		26	8	107	6,424	81	79	172mm x 20mm	4 speed pullchain
52"		30	8	212	6,503	84.5	77	172mm x 20mm	4 speed wall control
54"		23	8	220	6,250	122	51	XLP-2000 - 28mm	I∙T3 W-85
31"		16	8	289	3,055	63.5	48.1	172mm x 12mm	4 speed pullchain
54"		26	8	170	6,692	84.4	79.3	172mm x 20mm	4 speed wall control
56"		27	8	185	6,468	85.1	76	188mm x 20mm	4 speed wall control

Energy measurements taken with included or exclusive blades unless noted otherwise. † Energy measurements taken with 21" basic blades **Technology:** I•T = Inteli•Touch 4-S = Four Speed D•T = Direct•Touch DC = DC 6-speed

MOTOR FINISH REFERENCE CHART

Model	2014 Page #	Acadia	Aged Bronze	Aged Steel	Antique Brass	Antique Pewter	Architectural White	Basque Black	Bright Brass	Bronze Patina	Brushed Cocoa	Brushed Nicke
19th Century	42											
Academy	21											54084
Academy Gallery	45					54081				54080		
Adelaide	17		54117		54116							
Ainsworth 54"	33							54002			54001	
Ainsworth 60"	31										55001	
Ainsworth Gallery 54"	34							54007				
Ainsworth Gallery 60"	32							55007				
Alessandria	30										59057	
Areto	16											54120
Aris	56 and 91										59124	59123
Atria	84		64395 / C18G500F									
Bel Air	48										59078	59076
Brescia Control	19											55019
Brescia Pullchain	20										55015	55016
Bullet	61										59069	59068
Caledonia	72										54105	
Candelier II	77											
Caneel Bay	82			59113								
Capistrano	18 and 88										54030	54029
Capistrano Gallery	40	54031				54032						
Charthouse	22 and 86		55011									
Coletti	15		55054								55055	
Compass Point	26 and 87		33034								33033	
Concentra	35										54020	E4021
		54004			54005						54020	54021
Concentra Gallery	36	54024			54025							54023
Durant 54"	69											54101
Durant (no light) 54"	70											
Durant 44"	71											53187
Fellini	49										55035	
Fellini DC	50											
Fordham	29										53195	
Heathridge	81			55051								
Heritage	83		59527								59528	
Holliston	14				59535							59534
Holliston Gallery	46									59536		
Isotope 44"	74										59020	59019
Isotope 52"	73										59023	59022
Malibu Star	65											
Mission	78									64831 / 97052Z		
Panama Control	23		55029		55032						55030	55028
Panama DC	39										59512	59511
Panama Gallery	37-38					55059	55058		55061			
Panama Pullchain	24 and 92		55023		55026						55024	55022
Panama XLP Control	25											59098
Riello	57											
Stealth	59-60			59093								59090, 5909
Stealth DC	58											59106
Tercera	62											59064
Tribeca 52"	64											59501
Tribeca 60"	63											59504
Trident	66											59083
	51 and 89		54036								54035	59083
Utopian												
Utopian Gallery	52 and 90		54040								54039	54042
Victorian	41										50555	
Wailea	85										59525	59524
Whitman	47					59062				59061	59060	59059 59109

	Burnished Brass	Burnished Creme			Industrial Rust	Maiden Bronze	Oil-Rubbed Bronze		Provence Crackle			Model
	62063 / 99U69Z											19th Century
						54085				54083		Academy
												Academy Gallery
										54118		Adelaide
			54000									Ainsworth 54"
			55000						55002			Ainsworth 60"
			54005					54006				Ainsworth Gallery 54"
			55005					55006				Ainsworth Gallery 60"
												Alessandria
					54121					54122		Areto
												Aris
												Atria
										59077		Bel Air
						55020						Brescia Control
												Brescia Pullchain
										59070		Bullet
		54106								33010		Caledonia
		34100					66083 / C16G73L					Candelier II
						59114	SSUDD / GTUU/SL					Caneel Bay
						03114				54028		Capistrano
										54033		Capistrano Gallery
			55012			55010				34033		
			55012			55010						Charthouse
			55056			54044						Coletti
			54010			54011						Compass Point
										54019		Concentra
										54022		Concentra Gallery
						54102						Durant 54"
										54103		Durant (no light) 54"
						53188						Durant 44"
									55036			Fellini
									59518			Fellini DC
			53194									Fordham
											55052	Heathridge
												Heritage
										59533		Holliston
59537												Holliston Gallery
										59018		Isotope 44"
										59021		Isotope 52"
										60334 / 23B002		Malibu Star
												Mission
			55031							59510		Panama Control
						59096				59097		Panama DC
						55060						Panama Gallery
			55025							55027		Panama Pullchain
			59095							55021		Panama XLP Control
						59119				59121		Riello
					59092					59091		Stealth
						59107				59105		Stealth DC
										59065		Tercera
										59500		Tribeca 52"
				59505						59503		Tribeca 60"
				59081						59082		Trident
										54037		Utopian
										54041		Utopian Gallery
							60129 / 6373Z					Victorian
										59523		Wailea
												Whitman
												minunun

REFERENCE CHARTS | SPECIFICATIONS

Note: Further information on the entire line of Casablanca ceiling fans is available from your authorized dealer.

MOTOR FINISHES



Acadia

Aged Bronze



Aged Steel



Antique Brass



Bronze Patina



Antique Pewter

Brushed Cocoa



Architectural White

Brushed Nickel



Basque Black


Bullion Black



Burnished Brass




Industrial Rust




Burnished Creme

Maiden Bronze



Cottage White

Oil-Rubbed Bronze



Graphite

Onyx Bengal



Provence Crackle




Model #	Description	Page	Model #	Description	Page	
53187, 53188	Durant 44"	71	62063 (99U69Z)	19th Century	42	
53194, 53195	Fordham	29	54083-54085	Academy	21	
54000-54002	Ainsworth 54"	33	54080, 54081	Academy Gallery	45	
54005-54007	Ainsworth Gallery 54"	34	54116-54118	Adelaide	17	
54010, 54011	Compass Point	26 and 87	54000-54002	Ainsworth 54"	33	
54019-54021	Concentra	35	55000-55002	Ainsworth 60"	31	
54019-54021	Concentra Gallery	36			34	
	,		54005-54007	Ainsworth Gallery 54"		
54028-54030	Capistrano	18 and 88	55005-55007	Ainsworth Gallery 60"	32	
54031-54033	Capistrano Gallery	40	59057	Alessandria	30	
54035-54037	Utopian	51 and 89	54120-54122	Areto	16	
54039-54041	Utopian Gallery	52 and 90	59123, 59124	Aris	56 and 91	
54080, 54081	Academy Gallery	45	64395 (C18G500F)	Atria	84	
54083-54085	Academy	21	59076-59078	Bel Air	48	
54101, 54102	Durant 54" with light kit	69	55019, 55020	Brescia (Control)	19	
54103	Durant 54" w/o light kit	70	55015, 55016	Brescia (Pullchain)	20	
54105, 54106	Caledonia	72	59068-59070	Bullet	61	
54116-54118	Adelaide	17	54105, 54106	Caledonia	72	
54120-54122	Areto	16	66083 (C16G73L)	Candelier II	77	
55000-55002	Ainsworth 60"	31	59113, 59114	Caneel Bay	82	
55005-55007	Ainsworth Gallery 60"	32	54028-54030	Capistrano	18 and 88	
55010-55012	Charthouse	22 and 86	54031-54033	Capistrano Gallery	40	
55015, 55016	Brescia (Pullchain)	22 010 00	55010-55012	Charthouse	22 and 86	
	· · · ·	19				
55019, 55020	Brescia (Control)		55054-55056	Coletti	15	
55021-55026	Panama Pullchain	24 and 92	54010, 54011	Compass Point	26 and 87	
55027-55032	Panama Control	23	54019-54021	Concentra	35	
55035, 55036	Fellini 60"	49	54022-54025	Concentra Gallery	36	
55051, 55052	Heathridge	81	54101, 54102	Durant 54" with light kit	69	
55054-55056	Coletti	15	54103	Durant 54" w/o light kit	70	
55058-55061	Panama Gallery	37	53187, 53188	Durant 44"	71	
59018-59020	lsotope 44"	74	55035, 55036	Fellini 60"	49	
59021-59023	Isotope 52"	73	59518	Fellini DC	50	
59057	Alessandria	30	53194, 53195	Fordham	29	
59059-59062	Whitman	47	55051, 55052	Heathridge	81	
59064, 59065	Tercera	62	59527	Heritage	83	
59068-59070	Bullet	61	59533-59535	Holliston	14	
59076-59078	Bel Air	48	59536, 59537	Holliston Gallery	46	
59081-59083	Trident	66	59018-59020	Isotope 44"	74	
59090-59094		59			74	
	Stealth		59021-59023	Isotope 52"		
59095-59098	Panama XLP Control	25	60334 (23B002)	Malibu Star	65	
59105-59107	Stealth DC	58	64831 (97052Z)	Mission	78	
59109, 59110	Zudio	55	55021-55026	Panama Pullchain	24 and 92	
59113, 59114	Caneel Bay	82	55027-55032	Panama Control	23	
59119-59121	Riello	57	55058-55061	Panama Gallery	37	
59123, 59124	Aris	56 and 91	59095-59098	Panama XLP Control	25	
59500, 59501	Tribeca 52"	64	59510-59512	Panama DC	39	
59503-59505	Tribeca 60"	63	59119-59121	Riello	57	
59510-59512	Panama DC	39	59090-59094	Stealth	59	
59518	Fellini DC	50	59105-59107	Stealth DC	58	
59523-59525	Wailea	85	59064, 59065	Tercera	62	
59527	Heritage	83	59500, 59501	Tribeca 52"	64	
59533-59535	Holliston	14	59503-59505	Tribeca 60"	63	
59536, 59537	Holliston Gallery	46	59081-59083	Trident	66	
	,					
60334 (23B002)	Malibu Star	65	54035-54038	Utopian	51 and 89	
61937 (6344Z), 60129 (6373Z)	Victorian	41	54039-54042	Utopian Gallery	52 and 90	
62063 (99U69Z)	19th Century	42	61937 (6344Z), 60129 (6373Z)	Victorian	41	
64395 (C18G500F)	Atria	84	59523-59525	Wailea	85	
64831 (97052Z)	Mission	78	59059-59062	Whitman	47	
66083 (C16G73L)	Candelier II	77	59109, 59110	Zudio	55	



Snow White





INDEX IN ALPHABETICAL ORDER



7130 Goodlett Farms Pkwy., Suite 400 Memphis, TN 38016 1.888.227.2178 www.casablancafanco.com

> TWELVE DOLLARS PRINTED IN THE U.S.A. ©2014 CASABLANCA FAN COMPANY