

Over 50 Years supplying a HUGE range of plastic building materials NATIONWIDE!

www.cabp.co.uk

NATIONAL SALES **01634 374444**

Catalogue Edition 75 075/03/18

CONTENTS PAGE

PAGE	DESCRIPTION	PAGE	DESCRIPTION	PAGE	DESCRIPTION	PAGE	DESCRIPTION
02	CONTENTS PAGE	28	GLAZING BAR KNOW HOW	54	OGEE & BULLNOSE FASCIA—WHITE	80	SUSPENDED CEILING FRAME
03	ABOUT US	29	GLAZING BAR KNOW HOW	55	WOODGRAIN FASCIA & SOFFIT	81	SUSPENDED CEILING TILES
04	4mm SPC* CLEAR & 10mm HAZE	30	3" CORRUGATED SHEET	56	COLORMAX—FASCIA & CAPPIT	82	DOOR CANOPIES—700mm
05	10mm SPC* CLEAR BRONZE AND	31	3" ACCESSORIES + MINI PROFILE	57	COLORMAX—SOFFIT	83	DOOR CANOPIES—900mm
06	16mm SPC* HAZE AND CLEAR	32	BOX CORRUGAED PVC	58	WHITE CLADDING	84	DOOR CANOPIES PREMIER RANGE
07	16mm SPC* BRONZE AND OPAL	33	BIG 6 & MINI PROFILE CORRUGATED	59	170mm FORTEX TEXTURED CLADDING	85	RUBBER ROOFING
08	25mm SPC* CLEAR AND HEAT/OPAL	34	ONDULINE BITUMEN SHEETS	60	300mm FORTEX TEXTURED CLADDING	86	FLAT ROOF DOMES
09	25mm SPC* CLEAR/ BRONZE /OPAL	35	ONDUVILLA	61	333mm FORTEX TEXTURED CLADDING	87	FLAT ROOF DOMES WITH UPSTAND
10	35mm SPC* CLEAR/ BRONZE /OPAL	36	CA32 PLASTIC COATED STEEL	62	FASCIA & CLADDING ACCESSORIES	88	BATH & SHOWER SUITES
11	40mm SPC* CLEAR	37	CA32 STEEL TRIMS	63	TRIMS & WINDOW BOARDS	89	VALUE RANGE
12	MULTIWALL (SPC) KNOW HOW	38	GALVASTEEL	64	DRY VERGE'S	90	SILICONE
13	MULTIWALL (SPC) KNOW HOW	39	15 & 22mm SPEEDFIT	65	ARTIFICIAL GRASS	91	SILICONE & ADHESIVE
14	SPC* ROOF VENTS	40	15 & 22mm COPPER PIPE & FITTINGS	66	DECKING	92	CLEANERS
15	VALE GLAZING BARS	41	15 7 22mm BRASS COMPRESSION	67	DECKING	93	EXPANDING FOAM
16	GLEN GLAZING BARS	42	32, 40 & 50mm SOLVENT WASTE	68	SKIRTING	94	SCREWS & NAILS
17	HAWK GLAZING BARS	43	110mm SOIL PIPE & FITTINGS	69	ORAC COVING	95	CORRUGATED FIXINGS
18	AVON GLAZING BARS	44	110mm UNDERGROUND DRAINAGE	70	VINYL FLOORING	96	TOOLS
19	AVON GLAZING BARS	45	110mm UNDERGROUND DRAINAGE	71	VINYL FLOORING	97	TOOLS
20	PEAK GLAZING BARS	46	GUTTER HALF ROUND & SQUARE	72	INTERNAL WALL PANELS 10mm	98	TERMS & CONDITIONS
21	PEAK GLAZING BARS	47	GUTTER OGEE & FULL FLO	73	INTERNAL WALL PANELS 10mm	99	TERMS & CONDITIONS
22	YORK GLAZING BARS	48	DOWN PIPES	74	INTERNAL WALL PANELS 7mm	100	DELIVERY INFORMATION & MAPS
23	YORK GLAZING BARS	49	GUTTER & PIPE— CAST IRON	75	INTERNAL WALL PANELS 7mm	101	DELIVERY CHARGES
24	GLAZING BAR ACCESSORIES	50	GUTTER ACCESSORIES	76	INTERNAL WALL PANELS 5mm	102	HOW TO ORDER
25	GLAZING BAR ACCESSORIES	51	FASCIA KNOW HOW	77	INTERNAL WALL PANELS 5mm	103	ORDER FORM
26	SANCTUARY CANOPIES	52	SQUARE FASCIA & CAPPIT—WHITE	78	SOLID FLAT SHEET WHITE PVC		*SPC=Structured Polycarbonate / Multiwall Polycarbonate
27	SANCTUARY CANOPIES	53	SOFFIT BOARDS—WHITE	79	SOLID FLAT SHEET POLYCARBONATE		Polycarbonate

Building Plastics Tel 01634 374444 www.cabp.co.uk

C & A were established in 1968 by the founding couple Charles and Audrey so 2018 is a special year with our golden anniversary. To celebrate our 50th anniversary we are giving away FREE gifts throughout 2018 with all qualifying orders so keep an eye out for your FREE gifts with all order containing products over the value of £50 nett.

Back in 1968 plastics were a relatively new product for the construction industry but C & A had the vision that these were going to be important building blocks for the future. Coming from a carpentry background, it only made sense that these carpentry skills should be used in conjunction with the new emerging plastic products, and the focus was on canopies and carports. These canopies were made-to-measure, sold as either self-assembly kits or with a complete installation service provided. With a lot of hard work and determination C & A became one the largest distributors of PVC corrugated sheets in the UK! In the 80's there was a new kid in town in the form of "Multiwall Polycarbonate" C & A could see the advantages of this and within 3 weeks we had sold a full pallet which dumfounded the manufacturer who wanted to know what we had done with it all as they could not believe it was gone already. We could see a great demand for polycarbonate and made this one of our premium products these days it's used in just about everything you come across in everyday life and you probably don't realise. Over the years C&A have become one of the largest independent UK stock holders of polycarbonate sheeting and have continued to stay at the leading edge of this product range. We are often consulted by the manufacturers as to the product's feasibility in the UK market before it goes into full production and is not uncommon for C & A to take part in initial production runs to help launch new product lines to the UK.

It's never easy trying to stay at the front of the market and C & A missed the emergence of the UPVC fascia and soffit market in the early 1990's and were playing catch up for a while. Learning from this experience we are always looking for feedback and suggestions from our customers which has led to our range continuously growing over the years. Part of our continuous innovation has resulted in C & A designing our own range of glazing bars over the years, each with different attributes to suit and range of applications.

C & A today is not too dissimilar to the founding beginnings, it is still a family firm, but we now have a lot more than 2 people! Plastics are still becoming ever more important to the building industry and we take pride in keeping at the cutting edge of this industry.

We are always working hard behind the scenes and 2018 is a year that will see our product range grow even more with our NEW plumbing and Bathroom centre showroom opening at the Gillingham Branch supplying a full range bathroom suites, showers, copper and plastic plumbing fittings

Want to know more then please ensure you keep your records up to date with us, so that you can be the first to hear all about our newest developments, products and special offers!





TWINWALL POLYCARBONATE



0.8

KG/sq.m

Lightweight Insulating Low cost

GREENHOUSE PACK

Pack of 10 Sheets

SHEET SIZE: 4ft x 2ft (1220mm x 610mm) 4mm Multiwall Polycarbonate sheets are perfect for greenhouse glass replacement as a low cost alternative to glass, giving a long

Life and they are also easily be trimmed to size.

PART PRICE KB41206CL £39.99

MAX SUNLIGHT MAX VISION

4mm CLEAR BO

WIDTH		695mm (2	2′ 3 ^{1/2} ″)	1047mm (3	3′ 5 ^{1/2} ")	2100mm (6' 10 ^{1/2} ")			
LENGTH	i 🔻	PART	PRICE	PART	PRICE	PART	PRICE		
1.0M	(3′ 3″)	MB41007CL	£3.99	MB41010CL	£5.97	MB41021CL	£11.97		
1.5M	(4' 11")	MB41507CL	£6.49	MB41510CL	£9.70	MB41521CL	£19.47		
2.0M	(6' 6")	MB42007CL	£8.69	MB42010CL	£12.99	MB42021CL	£26.07		
2.5M	(8' 2")	MB42507CL	£10.79	MB42510CL	£16.13	MB42521CL	£32.37		
3.0M	(9' 10")	MB43007CL	£12.99	MB43010CL	£19.42	MB43021CL	£38.97		
3.5M	(11′ 6″)	MB43507CL	£15.29	MB43510CL	£22.86	MB43521CL	£45.87		
4.0M	(13′ 1″)	MB44007CL	£17.39	MB44010CL	£26.00	MB44021CL	£52.17		
5.0M	(16′ 5″)	MB45007CL	£22.99	MB45010CL	£34.37	MB45021CL	£68.97		
6.0M	(19' 8")	MB46007CL	£27.49	MB46010CL	£41.10	MB46021CL	£82.47		



"U" VALUE

PROTECTION

KG/sq.m

MIN SUNLIGHT MIN VISION

Offers Quality with affordability

948

Exclusive to

6.0M (19' 8")

DHAGET

These super value sheets have a high regrind content allowing them to offer dependable roofing at the lowest possible cost. Misty White in-colour to give a clean look, privacy & shade.

	יעו		10m	m HAZ	E		1
WIDTH	•	700mm (2'	3 ^{1/2} ")	1047mm (3	3' 5 ^{1/2} ")	2100mm (6	' 10 ^{1/2} ")
LENGTH	▼	PART	PRICE	PART	PRICE	PART	PRICE
1.0M ([3′ 3″)	MHE1007WH	£4.99	MHE1010WH	£7.49	MHE1021WH	£14.99
1.5M ([4' 11")	MHE1507WH	£8.43	MHE1510WH	£12.59	MHE1521WH	£25.29
2.0M ([6′ 6″)	MHE2007WH	£11.24	MHE2010WH	£16.79	MHE2021WH	£33.69
2.5M ([8′ 2″)	MHE2507WH	£14.05	MHE2510WH	£20.99	MHE2521WH	£41.99
3.0M ([9' 10")	MHE3007WH	£16.86	MHE3010WH	£25.19	MHE3021WH	£50.49
3.5M ([11′ 6″)	MHE3507WH	£19.67	MHE3510WH	£29.39	MHE3521WH	£58.99
4.0M ([13′ 1″)	MHE4007WH	£22.48	MHE4010WH	£33.59	MHE4021WH	£67.49
5.0M ([16′ 5″)	MHE5007WH	£28.10	MHE5010WH	£41.99	MHE5021WH	£83.98

MHE6010WH

£52.49

MHE6021WH

£105.99

SHEET END CLOSURE For 10mm sheets

ENGTH	COIOUR	PART	PRICE
050mm	WHITE	UE10WH	£1.42
100mm	WHITE	UE21WH	£2.84

•	COLOUR	PART	PRICE
2	BROWN	UE10BR	£1.55
ı	BROWN	UE21BR	£3.10

MHE6007WH

£34.99

SEALING BUTTONS Pack of 10

For 10mm sheets

WHITE PRICE £4.50 B10WH

BROWN PRICE £4.96

SEALING TAPES 10M roll For 10mm sheets

Aluminium Tape Ventilation Tape PRICE PART PART **TA10** £1.35 TV10

PRICE £4.93

mm **TWINWALL POLYCARBONATE** Offers Quality with affordability

PART

B10BR

C & A's extremely popular home brand sheeting is a high quality sheeting. Made from pure polycarbonate material and combined with a

PROTECTION

KG/sq.m

light weight structure to allow for roofing on a budget but have more rigidity than 4mm twinwall sheets. All the colours admit various levels of light to helping to reduce glare. These sheets are the perfect choice for low cost installations of open sided structures, canopies and gazebos.

MAX SUNLIGHT MAX VISION



MAX SHADE LOW VISION

SOME SUNLIGHT NO VISION



This Clear sheet offers no real shade and reduces light by a small amount and has subtle rib lines across the width of the sheet

This sheet's gentle bronzed tint gives a good level of shade, reducing the sun's glare for roofs exposed to direct sunlight.

Opal sheets transmit some translucent light, but not sight, so provides privacy for overlooked roofs. It also immediately reflects some of the sun's heat.

		CLE	AR			(BROI	NZE					OPAL			
WIDTH	695mm (2	' 3 ^{3/8} ")	1045mm (3	3′ 5 ^{1/8} ″)	2090mm	(6′ 10″)	695mm (2	?' 3 ^{3/8} ")	1045mm (3' 5 ^{1/8} ")	2090mm	(6' 10")	695mm (2	3 ^{3/8} ")	1045mm (3	3′ 5 ^{1/8} ″)	2090mm (6′ 10″)	
LENGTH ▼	PART	PRICE	PART	PRICE	PART	PRICE	PART	PRICE	PART	PRICE	PART	PRICE	PART	PRICE	PART	PRICE	PART	PRICE
1.0M (3'3")	MBE1007CL	£6.49	MBE1010CL	£9.70	MBE1021CL	£19.47	MBE1007BR	£6.81	MBE1010BR	£10.19	MBE1021BR	£20.44	MBE1007WH	£7.14	MBE1010WH	£10.67	MBE1021WH	£21.42
1.5M (4'11")	MBE1507CL	£10.59	MBE1510CL	£15.83	MBE1521CL	£31.77	MBE1507BR	£11.12	MBE1510BR	£16.62	MBE1521BR	£33.36	MBE1507WH	£11.65	MBE1510WH	£17.42	MBE1521WH	£34.95
2.0M (6'6")	MBE2007CL	£14.12	MBE2010CL	£21.11	MBE2021CL	£42.36	MBE2007BR	£14.83	MBE2010BR	£22.16	MBE2021BR	£44.48	MBE2007WH	£15.53	MBE2010WH	£23.22	MBE2021WH	£46.60
2.5M (8'2")	MBE2507CL	£17.79	MBE2510CL	£26.60	MBE2521CL	£53.37	MBE2507BR	£18.68	MBE2510BR	£27.93	MBE2521BR	£56.04	MBE2507WH	£19.57	MBE2510WH	£29.26	MBE2521WH	£58.71
3.0M (9'10")	MBE3007CL	£20.99	MBE3010CL	£31.38	MBE3021CL	£62.97	MBE3007BR	£22.04	MBE3010BR	£32.95	MBE3021BR	£66.12	MBE3007WH	£23.09	MBE3010WH	£34.52	MBE3021WH	£69.27
3.5M (11'6")	MBE3507CL	£24.71	MBE3510CL	£36.94	MBE3521CL	£74.13	MBE3507BR	£25.95	MBE3510BR	£38.79	MBE3521BR	£77.84	MBE3507WH	£27.18	MBE3510WH	£40.64	MBE3521WH	£81.54
4.0M (13'1")	MBE4007CL	£28.24	MBE4010CL	£42.22	MBE4021CL	£84.72	MBE4007BR	£29.65	MBE4010BR	£44.33	MBE4021BR	£88.96	MBE4007WH	£31.06	MBE4010WH	£46.44	MBE4021WH	£93.19
5.0M (16'5")	MBE5007CL	£35.49	MBE5010CL	£53.06	MBE5021CL	£106.47	MBE5007BR	£37.26	MBE5010BR	£55.71	MBE5021BR	£111.79	MBE5007WH	£39.04	MBE5010WH	£58.36	MBE5021WH	£117.12
6.0M (19'8")	MBE6007CL	£43.99	MBE6010CL	£65.77	MBE6021CL	£131.97	MBE6007BR	£46.19	MBE6010BR	£69.05	MBE6021BR	£138.57	MBE6007WH	£48.39	MBE6010WH	£72.34	MBE6021WH	£145.17

16mm HAZE

TRIPLE-WALL POLYCARBONATE



"U" VALUE PROTECTION

KG/sq.m

MIN SUNLIGHT LOW

These super value sheets have a high regrind content allowing them to offer dependable roofing at the lowest possible cost. Misty White in colour to give a clean look, privacy & shade.

NINE-WALL POLYCARBONATE

"U" VALUE

PROTECTION

KG/sq.m

MAX SUNLIGHT MAX



OUTSTANDING PERFORMANCE

PART

MFT1098CL

MFT1598CL

MFT2098CL

MFT2598CL

MFT3098CL

MFT3598CL

MFT4098CL

MFT5098CL

MFT6098CL

MFT7098CL



16mm CLEAR

WIDTH

LENGTH

1.0M (3'3")

1.5M (4' 11")

2.0M (6' 6")

2.5M (8' 2")

3.0M (9' 10")

3.5M (11'6")

4.0M (13' 1")

5.0M (16' 5")

6.0M (19' 8")

7.0M (22'10")



£14.99

£24.79

£32.99

£41.29

£49.55

£57.81

£65.99

f82.58

£99.99

£119.99

One of the best value Clear Multiwall sheets on the market.

These sheets have been manufacturer to have an increased rigidity and a high level of heat insulation These qualities make this sheet ideal for wide

span canopies and conservatories that are occasionally heated.

Being a handy 980mm wide sheet helps make for very easy and simple roof construction.

> Glazing bars and their roof timbers can be set exactly 1 metre apart—a simple bar centre measurement. Results in less to trim on the width, which means a quicker easier roof installation

> Both long edges of the sheet are sealed, because they are unlikely to need cutting.

> Easier to handle due to narrower widths.

16mm HAZE

WIDTH		700mm (2'	31/2")	1047mm (3	′ 5 ^{1/4} ")	2100mm (6	' 10 ^{1/2} ")
LENGTH	\blacksquare	PART	PRICE	PART	PRICE	PART	PRICE
1.0M (3'	3")	MHT1007WH	£8.49	MHT1010WH	£12.69	MHT1021WH	£25.47
1.5M (4'	11")	MHT1507WH	£13.99	MHT1510WH	£20.92	MHT1521WH	£41.97
2.0M (6'	6")	MHT2007WH	£18.69	MHT2010WH	£27.94	MHT2021WH	£56.07
2.5M (8'	2")	MHT2507WH	£23.35	MHT2510WH	£34.91	MHT2521WH	£70.05
3.0M (9'	10")	MHT3007WH	£27.99	MHT3010WH	£41.85	MHT3021WH	£83.97
3.5M (11	l' 6")	MHT3507WH	£32.69	MHT3510WH	£48.87	MHT3521WH	£98.07
4.0M (13	3′ 1″)	MHT4007WH	£37.36	MHT4010WH	£55.85	MHT4021WH	£112.08
5.0M (16	5′ 5″)	MHT5007WH	£46.70	MHT5010WH	£69.82	MHT5021WH	£140.10
6.0M (19	9′ 8″)	MHT6007WH	£57.99	MHT6010WH	£86.70	MHT6021WH	£173.97

+ SHEET **FITTINGS**

SHEET END CLOSURE

For 16mm sheets Used as endcaps at both ends of the sheet

COLOUR >	WHIT	Έ	BROWN					
LENGTH V	PART	PRICE	PART	PRICE				
1050mm	UT10WH	£1.69	UT10BR	£2.08				
2100mm	UT21WH	£3.32	UT21BR	£3.74				



FOR 16mm **SHEETS**

SEALING BUTTONS Pack of 10 For 16mm sheets



WHITE BROWN PART PRICE PART PRICE £4.60 B16BR £4.97 B16WH



PART PRICE PART f1.79 **TA16** TV16

Aluminium Tape

Lexan* Tough Virtually

Polycarbonate Sheet Unbreakable

16 CLEAR / BRONZE / OPAL WHITE NINE-WALL POLYCARBONATE

"U" VALUE

PRICE

£7.39

Ventilation Tape

KG/sa.m

PROTECTION

With NEW technology from one of the world's biggest brands These sheets provide increased rigidity and a level of heat insulation that was previously

considered unobtainable from a 16mm sheet.

These qualities make this sheet ideal for wide span canopies and conservatories that are occasionally heated.

OUTSTANDING

SIZE FINEST 16mm CLEAR						FINEST 16mm BRONZE				FINE	ST	16mm (WHITE					
WIDTH	695mm (2	' 3 ^{3/8} ")	1045mm (3	3′ 5 ^{1/8} ″)	2090mm	(6' 10")	695mm (2	?' 3 ^{3/8} ")	1045mm (3′ 5 ^{1/8} ″)	2090mm	(6' 10")	695mm (2'	3 ^{3/8} ")	1045mm (3	3′ 5 ^{1/8} ″)	2090mm ([6' 10")
LENGTH W	PART	PRICE	PART	PRICE	PART	PRICE	PART	PRICE	PART	PRICE	PART	PRICE	PART	PRICE	PART	PRICE	PART	PRICE
1.0M (3'3")	MFT1007CL	£10.49	MFT1010CL	£15.68	MFT1021CL	£31.47	MFT1007BR	£11.01	MFT1010BR	£16.47	MFT1021BR	£33.04	MFT1007WH	£11.54	MFT1010WH	£17.25	MFT1021WH	£34.62
1.5M (4'11")	MFT1507CL	£17.69	MFT1510CL	£26.45	MFT1521CL	£53.07	MFT1507BR	£18.57	MFT1510BR	£27.77	MFT1521BR	£55.72	MFT1507WH	£19.46	MFT1510WH	£29.09	MFT1521WH	£58.38
2.0M (6'6")	MFT2007CL	£23.59	MFT2010CL	£35.27	MFT2021CL	£70.77	MFT2007BR	£24.77	MFT2010BR	£37.03	MFT2021BR	£74.31	MFT2007WH	£25.95	MFT2010WH	£38.79	MFT2021WH	£77.85
2.5M (8'2")	MFT2507CL	£29.48	MFT2510CL	£44.07	MFT2521CL	£88.44	MFT2507BR	£30.95	MFT2510BR	£46.28	MFT2521BR	£92.86	MFT2507WH	£32.43	MFT2510WH	£48.48	MFT2521WH	£97.28
3.0M (9'10")	MFT3007CL	£35.38	MFT3010CL	£52.89	MFT3021CL	£106.14	MFT3007BR	£37.15	MFT3010BR	£55.54	MFT3021BR	£111.45	MFT3007WH	£38.92	MFT3010WH	£58.18	MFT3021WH	£116.75
3.5M (11'6")	MFT3507CL	£41.28	MFT3510CL	£61.71	MFT3521CL	£123.84	MFT3507BR	£43.34	MFT3510BR	£64.80	MFT3521BR	£130.03	MFT3507WH	£45.41	MFT3510WH	£67.88	MFT3521WH	£136.22
4.0M (13'1")	MFT4007CL	£46.99	MFT4010CL	£70.25	MFT4021CL	£140.97	MFT4007BR	£49.34	MFT4010BR	£73.76	MFT4021BR	£148.02	MFT4007WH	£51.69	MFT4010WH	£77.28	MFT4021WH	£155.07
5.0M (16'5")	MFT5007CL	£58.97	MFT5010CL	£88.16	MFT5021CL	£176.91	MFT5007BR	£61.92	MFT5010BR	£92.57	MFT5021BR	£185.76	MFT5007WH	£64.87	MFT5010WH	£96.98	MFT5021WH	£194.60
6.0M (19'8")	MFT6007CL	£72.99	MFT6010CL	£109.12	MFT6021CL	£218.97	MFT6007BR	£76.64	MFT6010BR	£114.58	MFT6021BR	£229.92	MFT6007WH	£80.29	MFT6010WH	£120.03	MFT6021WH	£240.87

NINEWALL POLYCARBONATE

"U" VALUE

PROTECTION Both sides

KG/sq.m

MAX SUNLIGHT MAX VISION

HEATGUARD OPAL **SEVENWALL POLYCARBONATE**

"U" VALUE PROTECTION

KG/sq.m

HEAT SHIFLD. PROTECTION

Exclusive to

CSA Rut



980mm (3' 2^{1/2}") WIDTH

PART PRICE LENGTH 1.0M (3' 3") MFQ1098CL £17.99 1.5M (4' 11") £29.49 MFQ1598CL 2.0M (6' 6") MFQ2098CL £39.32 2.5M (8' 2") MFQ2598CL £49.15 3.0M (9' 10") MFQ3098CL £58.98 3.5M (11' 6") MFQ3598CL £68.81 4.0M (13' 1") MFQ4098CL £78.64 5.0M (16' 5") MFQ5098CL £98.30 6.0M (19' 8") MFQ6098CL £119.99 With Insulation Values better than some 35mm sheets, this sheet is also extremely rigid allowing wider spans between glazing bars. It also has an anti-UV coating on BOTH sides of the sheet so it does not matter which way up the sheet is laid on the roof.

At a handy 980mm wide size these sheets make for very easy and simple roof construction.

- > Glazing bars and their roof timbers can be set exactly 1 metre apart—a simple bar centre méasurement.
- > Both long edges of the sheet are sealed, because they are unlikely to need cutting.
- > Less need to trim and cut to size, which means a quicker easier roof

Unbreakable

This unique sheet is ideal for south-facing conservatories.

Manufactured using a high quality dualextrusion process resulting in two layers of polycarbonate. The metalised top layer provides shade and reflect solar heat, whilst the bottom Opal tinted layer provides evenly diffused light below and reflects artificial light.

BONUS HEATGUARD OPAL



WIDTH -	700mm (2'	31/2")	1047mm (3	5' 5 ^{1/4} ")	2100mm (6	' 10 ^{1/2} ")
LENGTH V	PART	PRICE	PART	PRICE	PART	PRICE
1.0M (3' 3")	MBQ1007H0	£17.49	MBQ1010H0	£26.15	MBQ1021H0	£52.47
1.5M (4' 11")	MBQ1507H0	£26.99	MBQ1510H0	£40.35	MBQ1521H0	£80.97
2.0M (6' 6")	MBQ2007H0	£35.99	MBQ2010H0	£53.81	MBQ2021H0	£107.97
2.5M (8' 2")	MBQ2507H0	£44.99	MBQ2510H0	£67.26	MBQ2521H0	£134.97
3.0M (9' 10")	MBQ3007H0	£53.99	MBQ3010H0	£80.72	MBQ3021H0	£161.97
3.5M (11' 6")	MBQ3507H0	£62.99	MBQ3510H0	£94.17	MBQ3521H0	£188.97
4.0M (13' 1")	MBQ4007H0	£71.99	MBQ4010H0	£107.63	MBQ4021H0	£215.97
5.0M (16' 5")	MBQ5007H0	£91.49	MBQ5010H0	£136.78	MBQ5021H0	£274.47
6.0M (19' 8")	MBQ6007H0	£109.99	MBQ6010H0	£164.44	MBQ6021H0	£329.97

+ SHEET **FITTINGS**

MFQ7098CL £139.99

7.0M (22' 10")

SHEET END CLOSURE

installation.

For 25mm sheets Used as endcaps at both ends of the sheet

COLOUR >	WHI	ΓΕ	BRO	ΝN
LENGTH V	PART	PRICE	PART	PRICE
1050mm	UQ10WH	£2.37	UQ10BR	£2.59
2100mm	UQ21WH	£4.28	UQ21BR	£4.75



FOR 25mm SHEETS SEALING BUTTONS
Pack of 10

For 25mm sheets

WHITE

PART PRICE PA

B25WH £4.73 B2

PART PRICE
B25BR £4.98

BROWN

SEALING TAPES
10M roll
For 25mm sheets

PART PRICE

Aluminium Tape

Ventilation Tape

PART PRICE

TV25 £8.67

25 CLEAR / BRONZE / OPAL WHITE NINE-WALL POLYCARBONATE

1.4 "U" VALUE

3.0 KG/sq.m

CONSERVATORIES



Another great factor to our 25mm sheet is, unlike the majority of multiwall polycarbonate sheeting, it has anti-UV coating on BOTH SIDES of the sheet so it does not matter which way up the sheet is laid on the roof.

C&A are proud to introduce these 25mm sheets with

their new cutting-edge technology. With Insulation Values better than some 35mm sheets, the number of finely divided cells also adds to the sheet's rigidity

allowing wider spans between glazing bars.



SIZE	FINE	ST	25 mm	CLE	AR I	Ö	FINE	SI	25 mr	n BR(ONZE	0	FINE	SI		OPAL	WHITE	
WIDTH	695mm (2'	3 ^{3/8} ")	1045mm (3	3′ 5 ^{1/8} ″)	2090mm (6′ 10″)	695mm (2'	3 ^{3/8} ")	1045mm (3	3′ 5 ^{1/8} ″)	2090mm (6′ 10″)	695mm (2'	3 ^{3/8} ")	1045mm (3	′ 5 ^{1/8} ″)	2090mm (6' 10")	
LENGTH▼	PART	PRICE	PART	PRICE	PART	PRICE	PART	PRICE	PART	PRICE	PART	PRICE	PART	PRICE	PART	PRICE	PART	PRICE
1.0M (3'3")	MFQ1007CL	£12.99	MFQ1010CL	£19.42	MFQ1021CL	£38.97	MFQ1007BR	£13.64	MFQ1010BR	£20.39	MFQ1021BR	£40.92	MFQ1007WH	£14.29	MFQ1010WH	£21.36	MFQ1021WH	£42.87
1.5M (4'11")	MFQ1507CL	£20.99	MFQ1510CL	£31.38	MFQ1521CL	£62.97	MFQ1507BR	£22.04	MFQ1510BR	£32.95	MFQ1521BR	£66.12	MFQ1507WH	£23.09	MFQ1510WH	£34.52	MFQ1521WH	£69.27
2.0M (6'6")	MFQ2007CL	£27.99	MFQ2010CL	£41.85	MFQ2021CL	£83.97	MFQ2007BR	£29.39	MFQ2010BR	£43.94	MFQ2021BR	£88.17	MFQ2007WH	£30.79	MFQ2010WH	£46.03	MFQ2021WH	£92.37
2.5M (8'2")	MFQ2507CL	£34.99	MFQ2510CL	£52.31	MFQ2521CL	£104.97	MFQ2507BR	£36.74	MFQ2510BR	£54.93	MFQ2521BR	£110.22	MFQ2507WH	£38.49	MFQ2510WH	£57.54	MFQ2521WH	£115.47
3.0M (9'10")	MFQ3007CL	£41.99	MFQ3010CL	£62.78	MFQ3021CL	£125.97	MFQ3007BR	£44.09	MFQ3010BR	£65.91	MFQ3021BR	£132.27	MFQ3007WH	£46.19	MFQ3010WH	£69.05	MFQ3021WH	£138.57
3.5M (11'6")	MFQ3507CL	£48.98	MFQ3510CL	£73.23	MFQ3521CL	£146.94	MFQ3507BR	£51.43	MFQ3510BR	£76.89	MFQ3521BR	£154.29	MFQ3507WH	£53.88	MFQ3510WH	£80.55	MFQ3521WH	£161.63
4.0M (13'1")	MFQ4007CL	£55.98	MFQ4010CL	£83.69	MFQ4021CL	£167.94	MFQ4007BR	£58.78	MFQ4010BR	£87.87	MFQ4021BR	£176.34	MFQ4007WH	£61.58	MFQ4010WH	£92.06	MFQ4021WH	£184.73
5.0M (16'5")	MFQ5007CL	£69.97	MFQ5010CL	£104.61	MFQ5021CL	£209.91	MFQ5007BR	£73.47	MFQ5010BR	£109.84	MFQ5021BR	£220.41	MFQ5007WH	£76.97	MFQ5010WH	£115.07	MFQ5021WH	£230.90
6.0M (19'8")	MFQ6007CL	£84.99	MFQ6010CL	£127.06	MFQ6021CL	£254.97	MFQ6007BR	£89.24	MFQ6010BR	£133.41	MFQ6021BR	£267.72	MFQ6007WH	£93.49	MFQ6010WH	£139.77	MFQ6021WH	£280.47
7.0M(22'10")	MFQ7007CL	£99.49	MFQ7010CL	£148.74	MFQ7021CL	£298.47		F	OR 7M SHEET	S IN BRO	NZE AND OPA	L PLEASE (CALL 01634 374	4444 FOI	R PRICES AND	VAILABI	LITY	

35 CLEAR - BRONZE - OPAL WHITE STATES OF THE SEVEN-WALL POLYCARBONATE

Our range of 35mm sheets have excellent Insulation Values and are all manufactured to an extremely high specification. With CLEAR, BRONZE and OPAL WHITE options, we offer the best choices to suit the majority of Conservatories—part-shaded, overlooked or in full sunlight.

GREAT

3.8 KG/sq.m

1.2 "U" VALUE

UV PROTECTION

SUITABLE FOR USE WITH:

► **AVON** Glazing Bars

YORK Glazing Bars



						A-A -								_				- Bode c
SIZE	BON	US	3 35mm	n CLE	AR		BON	IUS	35mi	m BR	ONZE		BON	US	35mm (DPAL	WHITE	
WIDTH	700mm (2	' 3 ^{1/2} ")	1047mm (3	3′ 5 ^{1/2} ″)	2100mm (6	5' 10 ^{1/2} ")	700mm (2	' 3 ^{1/2} ")	1047mm (3	3′ 5 ^{1/2} ")	2100mm (6	7 10 ^{1/2} ")	700mm (2'	31/2")	1047mm (3	′ 5 ^{1/2} ")	2100mm (6	′ 10 ^{1/2} ")
LENGTH 🔻	PART	PRICE	PART	PRICE	PART	PRICE	PART	PRICE	PART	PRICE	PART	PRICE	PART	PRICE	PART	PRICE	PART	PRICE
1.0M (3'3")	MBK1007CL	£19.99	MBK1010CL	£29.89	MBK1021CL	£59.97	MBK1007BR	£20.99	MBK1010BR	£31.38	MBK1021BR	£62.97	MBK1007WH	£21.99	MBK1010WH	£32.87	MBK1021WH	£65.97
1.5M	MBK1507CL	£29.99	MBK1510CL	£44.84	MBK1521CL	£89.97	MBK1507BR	£31.49	MBK1510BR	£47.08	MBK1521BR	£94.47	MBK1507WH	£32.99	MBK1510WH	£49.32	MBK1521WH	£98.97
2.0M (6'6")	MBK2007CL	£39.99	MBK2010CL	£59.79	MBK2021CL	£119.97	MBK2007BR	£41.99	MBK2010BR	£62.77	MBK2021BR	£125.97	MBK2007WH	£43.99	MBK2010WH	£65.76	MBK2021WH	£131.97
2.5M (8'2")	MBK2507CL	£49.99	MBK2510CL	£74.74	MBK2521CL	£149.97	MBK2507BR	£52.49	MBK2510BR	£78.47	MBK2521BR	£157.47	MBK2507WH	£54.99	MBK2510WH	£82.21	MBK2521WH	£164.97
3.0M	MBK3007CL	£59.99	MBK3010CL	£89.69	MBK3021CL	£179.97	MBK3007BR	£62.99	MBK3010BR	£94.17	MBK3021BR	£188.97	MBK3007WH	£65.99	MBK3010WH	£98.65	MBK3021WH	£197.97
3.5M	MBK3507CL	£69.99	MBK3510CL	£104.64	MBK3521CL	£209.97	MBK3507BR	£73.49	MBK3510BR	£109.87	MBK3521BR	£220.47	MBK3507WH	£76.99	MBK3510WH	£115.10	MBK3521WH	£230.97
4.0M	MBK4007CL	£79.99	MBK4010CL	£119.59	MBK4021CL	£239.97	MBK4007BR	£83.99	MBK4010BR	£125.56	MBK4021BR	£251.97	MBK4007WH	£87.99	MBK4010WH	£131.54	MBK4021WH	£263.97
5.0M	MBK5007CL	£99.99	MBK5010CL	£149.49	MBK5021CL	£299.97	MBK5007BR	£104.99	MBK5010BR	£156.96	MBK5021BR	£314.97	MBK5007WH	£109.99	MBK5010WH	£164.43	MBK5021WH	£329.97
6.0M	MBK6007CL	£119.99	MBK6010CL	£179.39	MBK6021CL	£359.97	MBK6007BR	£125.99	MBK6010BR	£188.35	MBK6021BR	£377.97	MBK6007WH	£131.99	MBK6010WH	£197.32	MBK6021WH	£395.97



SHEET END CLOSURE FOR 35mm SHEETS								
COLOUR >	WHI	TE	BRO	WN				
LENGTH 🕎	PART	PRICE	PART	PRICE				
1.2M	UK12WH	£3.12	UK12BR	£3.50				
2.1M	UK21WH	£5.46	UK21BR	£5.99	7			

SEALING BUTTONS Pack of 10 for 35mm					
WH	IITE	BRO	OWN		
PART	PRICE	PART PRICE			
B35WH	£5.30	B35BR	£5.50		

EALI Om Ro	Fo			
Alum	Venti	lation		
PART	PRICE	PART	PRICE	
TA40	£2.25	TV40	£9.48	

40^{mm}CLEAR

1.1 4.3 KG/sq.m

UV

SOME SUNLIGHT MIN VISION

NINE WALL POLYCARBONATE

SUITABLE FOR USE WITH:

► AVON Frame Supported System

► YORK Self-Supporting System

FINES	CLEAR	₹ 🙋
WIDTH	1200mm (3' 1	11/4")
LENGTH V	PART	PRICE
1.0M (3' 3")	MFN1012CL	£36.99
1.5M (4' 11")	MFN1512CL	£59.99
2.0M (6' 6")	MFN2012CL	£79.99
2.5M (8' 2")	MFN2512CL	£99.99
3.0M (9' 10")	MFN3012CL	£119.98
3.5M (11' 6")	MFN3512CL	£139.97
4.0M (13' 1")	MFN4012CL	£159.97
5.0M (16' 5")	MFN5012CL	£199.97
6.0M (19' 8")	MFN6012CL	£239.96
7.0M (22'10")	MFN7012CL	£284.99

THE

SOUND PROOFING

The multi-celled, braced construction of 40mm 'X' Form Sheets, not only gives the highest insulation, but also acts as an efficient barrier to intrusive exterior airborne noise, making it the ideal sheet to roof conservatories sited near Airports, Motorways and Industrial Sites.

The advanced cell structure of these 40mm polycarbonate sheets provides increased sheet rigidity and the highest Insulation Value of all our Multiwall Polycarbonate range.

THE RESULT — 40mm sheets are capable of spanning far wider distances between Glazing Bars, reducing both material costs and construction time. They also have the best sheet properties to help reduce Winter Fuel Costs, due to its superior insulation properties.

+ SHEET FITTINGS FOR 40mm SHEETS

SHEET END CLOSURE FOR 40mm SHE						
COLOUR >	WHI	TE	BROWN			
LENGTH V	PART	PRICE	PART	PRICE		
1.2M	UN12WH	£3.65	UN12BR	£4.10		
2.1M	UN21WH	£6.40	UN21BR	£7.20		

CHEET END CLOCUDE

		NG BU	UTTON IOmm	SEALI 10m Ro	NG TA		Fo	
Ì	WH	IITE	BROWN		Aluminium		Ventilation	
i	PART	PRICE	PART	PRICE	PART	PRICE	PART	PRICE
Ì	B40WH	£5.70	B40BR	£5.90	TA40	£2.25	TV40	£9.48

Only UK STOCKIST

MULTIWALL POLYCARBONATE INFORMATION & KNOW-HOW

This information is a broad overview for a working knowledge on Multiwall sheeting, Each sheet will be slightly different due to its structure and resin composition and individual data sheets should be consulted if any doubt of the product's suitability for use.

Multiwall Polycarbonate sheeting is a versatile, easy to cut, lightweight, high-impact resistant, insulating and fire resistant product (most have an AA Fire Rating to BSI Standard 476 or its equivalent in the country of origin). Ideal for roofing or vertical wall cladding applications, and used in many other applications such as set design.

SHEET SPECIFICATIONS



INSULATION—The U Value is the measure of heat transfer through the sheet. The lower the number, the less heat is transferred—better insulation and lower fuel bills!



UV PROTECTION —The outer face of the sheet has a special coating to prevent degradation by natural UV sunlight. UV stabilised increases a product's life span.



WEIGHT—Shown per 1M²

As the weight of the sheet increases, generally the level of insulation will also increase.



SUNLIGHT AND VISION — A summary of the sheet's amount of sunlight penetration and the amount of vision it allows through the sheet.



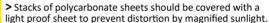
HEAT SHIELDING — Sheets with this symbol have a special coating designed to reduce heat, providing a cooler space below the sheet.



LIGHT TRANSMISSION —Manufacturer's measure the light that passes through their sheets. However, they use different tests in different laboratories and so real world comparison between them is difficult. This symbol is our own indicator as to the shading we feel they provide. Official figures can be obtained from the individual product data sheets.

Sheet Storage

> Polycarbonate sheets stored outside in the open must have sheet ends taped up to prevent insects, debris or moisture invading the cells.





Handling Sheets

- > Polycarbonate sheets have temporary plastic cover films on their surface each side to protect them from marks or scratches.
- > Plastic cover films also indicate which face is the upper side with the UV protection—this will normally be the film printed with writing.
- > As it is almost impossible to otherwise tell the two sides apart, **DO NOT REMOVE** the cover film until the sheet is being laid on the roof.



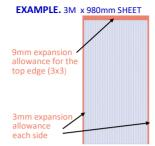
Cutting Sheets

- > Polycarbonate sheets can be easily trimmed using a fine bladed/ toothed handsaw. Power saws should be used with caution and are generally not recommended unless experienced in working with plastics.
- > When cutting, support both sides of the cut and saw at a shallow angle with light pressure.
- > For long cuts, overlay the approximate cut line with masking tape so an accurate line can be marked.
- > Sheet debris from cutting can be removed from the cells with compressed air or a quality vacuum cleaner.



Sheet Expansion

- > Polycarbonate roof sheets must be fitted with a gap that allows them to expand with temperature changes.
- > AT THE TOP—Allow a 3mm gap for each metre of the sheets length (this will be covered by a wall flashing).
- > AT THE SIDES—Allow a 3mm gap between the sheet edge and the centre ribs of the Glazing Bar on both sides (An average bar centre spacing is 20mm wider than the sheet itself. However a 980mm wide sheet allows bars to be set at 1M centres).



Typical Sheet Usage

THICKNESS NORMAL AREA OF USE

4mmBasic Horticulture6mmHeavy Duty Horticulture10mmPremium Horticulture

Basic Open Structures

16mm Open Structures

Basic Enclosed Structures

25mm Enclosed Structures

35mm Heavy Duty Enclosed Structures

40mm Prestigious Structures





Online Resources

www.cabp.co.uk

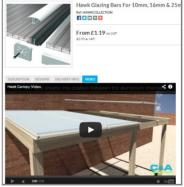
Getting better information has become easier due to the Internet, so why not have a look at the great features and additional information our website has to offer using your PC, Tablet or Smart Phone, with just a few simple clicks!

- > DATA SHEETS—There is a wealth of additional information about our products, including Multiwall Polycarbonate sheeting, that can be found online on our website. Our data sheets can be found under a product's *Specification* tab shown on each product's page. This will provide any further product details that we often have direct from the manufacturers themselves.
- > COMPONENT CALCULATORS—You have decided that you want to build a polycarbonate roof, whether it is an open lean-to, or an enclosed structure such as a conservatory. You have not built one before so you are a little unsure of what the components are and where they go. Don't worry, we have been helping people get it right for a long time!

We have created some easy-to-use online calculators to ensure that you get all the components you need for your roof.

Simply visit the link to the webpage www.cabp.co.uk/Calculators.htm

> PRODUCT VIDEOS—In addition to the product information we have written online, we also have devised a collection of helpful videos that explain our products or how we recommend using them, to guide you in your building projects. They can be found under an individual product's information, under the *Video* tab.



+ WE ARE HERE TO HELP!

Simply call us on 01634 374444 and we will try to help there and then on the phone. It's not always easy, as a picture says a thousand words, so we may ask for further information, but most queries can be resolved in a single phone call.



Update Reset Print Add To Cart Form http://

ROOF VENTILATION

FOR POLYCARBONATE ROOFS

Without roof ventilation many conservatories, especially south-facing, can build up such high levels of solar heat that they can become uninhabitable. It is recommended that roofs in direct sunlight have a roof vent for every 6M² of roof area, and shaded roofs have a roof vent for every 12M² of roof area.

BOOST 300 MODEL BOOST 300 MODEL BOOST 300 MODEL BOOST 300 Includes Directional fan button & Boost button to turn on without sunlight using an in-built rechargeable battery. INSTALLATION KIT Includes Hole saw & Arbour

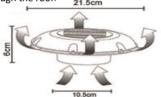
Saw to cut a neat circular hole

in the roof sheet & Clear

SVKIT

£25.00

Ideal for conservatories: These fans work efficiently as they can be permanently switched on. This means that when the sun shines the fan will automatically extract hot air without the concern that a room will overheat (which could cause damage or worry that a window may have been left open accidently). In full sunlight these vents will disperse 25M³ of hot air per hour through the roof.





UPVC ROOF VENT WINDOWS

Stixall.

White UPVC Frames With Chrome Worm Screw W. 550mm x L. 750mm (1' 9^{1/2}" x 2' 5^{1/2}")

1	DESCRIPTION	PART	PRICE
ı	FOR 16mm SHEETS	VP16WH	£155.50
ŀ	FOR 25mm SHEETS	VP25WH	£159.50
•	OPTIONAL LONG HANDLE	VLH	£49.15

These complete kits are designed for retrofitting existing roofs or new installations.

A rectangular hole is cut out of the sheet, using the window frame as a template. Pre-welded Roof Vent Windows come ready to install.

Simply cut out the polycarbonate, using the templates supplied with the vent. The section of sheet that has been removed is used to glaze the window, ensuring a perfect match on the sheet every time.

Then using the sealant and gaskets supplied, fit to your existing roof sheet.



4/LEGLAZING BAR THE SIMPLE SOLUTION FOR ALL FLAT SHEET ROOFING

- ► C s own design
- ► One-Size-Fits-All design
- **▶** Use with ALL flat sheet glazing roofing materials

GLAZING

END CAP

In WHITE or BROWN

PVC TOP CAP

The **VALE** Glazing Bar is a simple vet hugely popular product allowing users to join ANY glazing sheet material of ANY thickness, with a strong Aluminium Core and plastic capping. Initially designed for joining Glass panels on lean-to roofs, this bar has also proven very popular with the use of polycarbonate sheeting.

VALE GLAZING BARS


COMPRISING:

1x PVC Cover Cap, 1x Aluminium Core, 2x Primary Top Seals and 1x Base Seal

COLOUR	WHI	TE	BROWN		
LENGTH	PART	PRICE	PART	PRICE	
2.0M (6' 6")	VB20WH	£12.49	VB20BR	£14.36	
3.0M (9' 10")	VB30WH	£18.32	VB30BR	£20.99	
4.0M (13' 1")	VB40WH	£24.57	VB40BR	£28.39	
6.0M (19' 8")	VB60WH	£38.32	VB60BR	£43.95	
BAR END CAP	VECWH	£1.39	VECBR	£1.55	

BARREL VAULTED ROOFS

The VALE bar is ideal for use in Barrel Vaulted roofs where the structural frame is shaped to a curve. This is because the bar can be pulled to the correct curvature using the fixing screws to a minimum 3 metre radius curve



BAR FIXINGS

Pack of 25 0-10mm SHEETS 10-25mm SHEETS Stainless Steel Stainless Steel Screws (1^{1/2}" x 8) Screws (2" x 8)

PART	PRICE	PART	PRICE
SR15	£1.04	SR2	£1.30

USE WITH ANY THICKNESS

The VALE Bar can accept any thickness sheet - all that is needed is a long enough screw! The draw back to this is care needs to be taken to ensure that the VALE Bar is not over-tightened which may cause damage to the glazing sheets. Once secured the PVC Cover Cap clips on ensuring that water can not enter the fixing channel or leak through the roof.

FIXING VALE BARS DOWN

Frames should be flat and stable, made of timber or metal and be at least 45mm. wide. The Aluminium Core is screwed on top of the Base Seal every 400mm. At the lower (gutter) end of the roof, bars can overhang the Support Beam by 50mm.

RUBBER SEALS/ GASKETS

BASE SEAL

PRIMARY

ALUMINIUM

CORF

The **VALE** Bar is C&A's only Frame Supported Bar which uses rubber Gaskets. The bar consists of a Base Seal which is glued to the supporting beam/ timber. then the screwed down Aluminium Core which houses a further two Primary Seals.

SUPPORT BEAM/

TIMBER

ROOF EDGES/ END BARS

Due to the VALE Bar's ability to accept any thickness sheet, we do not supply an End Bar Infill as with our other Glazing Bar Systems. Instead, a packing piece (normally made of timber) is required on the open side of the end bar the same thickness as the glazing material to ensure the end bar is stable and rigid (Fig 1). If polycarbonate is being used the sheet can span across the entire bar, which can be fastened through the sheet itself (Fig 2).



Figure 1. End Bar when using glass sheet



Figure 2. End Bar when using polycarbonate sheet



- ► CSA's own design
 - Frame Supported
 - For 10mm Polycarbonate sheets

Our Budget Frame Supported Glazing Bar System for Multiwall Polycarbonate sheets, the GLEN Bar is specially designed to be a LOW COST choice.

Manufactured entirely of UPVC, the *GLEN* bar has an oversized end cap and includes drainage channels and a separate fixing cavity that other competitors' systems fail to provide.

Easy to assemble and install, this system push fits together and is simply secured to supporting timbers with screws.

GLEN Bars are 58mm wide providing greater sheet cutting tolerance.

SHEET ACCESSORIES							
Sheet End Closure	LENGTH	PART	PRICE				
10mm White	1.05M	UE10WH	£1.42				
	2.1M	UE21WH	£2.84				
Sealing Tapes							
Aluminium	10M	TA10	£1.35				
Vent	10M	TV10	£4.93				

GLEN GLAZING BARS END BAR INFILL 10m

OLLIV OLA	AZIINO L	MINO	LIND DA	Λ	IIVFILL	10mm
COLOUR	WHI	TE	COLOUR		W	HITE
LENGTH 🔻	PART	PRICE	LENGTH		PART	PRICE
2.0M (6' 6")	GB20WH	£6.65	2.0M (6' 6")		EE20WH	£2.10
2.5M (8' 2")	GB25WH	£8.32	2.5M (8' 2")		EE25WH	£2.63
3.0M (9' 10")	GB30WH	£9.97	3.0M (9' 10")		EE30WH	£3.15
3.5M (11' 6")	GB35WH	£11.65	3.5M (11' 6")		EE35WH	£3.68
4.0M (13' 1")	GB40WH	£13.32	4.0M (13' 1")		EE40WH	£4.20
6.0M (19' 8")	GB60WH	£19.95	6.0M (19' 8")		EE60WH	£6.30

GLEN BAR ENDCAP

includes fixings		
	WHI	TE
	PART	PRICE
	GAECWH	£1.32

	SEALING BUTT	ONS P	ack of 10
	FOR 10mm SHEETS	WI	HITE
	PART	PRICE	
		B10WH	£4.50

EAVES FILLER	PART	PRICE
1M foam strips 10Pk		£7.90

AD FIVINICS	PART	PRICE
AR FIXINGS Round Head Screws	SR1	£0.94

Hawk GLAZING BAR

- ► C A's own design
- ► Frame Supported
- ► For 10mm, 16mm, 25mm **Polycarbonate sheets**

The Glazing Bar aimed for the Trade, the HAWK Bar's design is simple yet strong with an Aluminium Base section.

The HAWK Bar is easy to install and visually unobtrusive with a slim 48mm wide base section and low profile PVC top cap.

C&A's well proven design of drainage channels and sealed centre sections for leak-proof fixings within the Aluminium Core are great features of the HAWK Bar.

+ ROOF ACCESSORIES

- > Sealing Buttons
- > Sealing Tapes
- > Sheet Enclosures
- > Wall Flashing

SEE PAGES

24-25

HAWK BAR (TOP CAP)	POLLYCARBONATE SHEET	
	SHEET END CLOSURE BAR END CAP	THE TRADE BAR
HAWK BAR	Hawk BAR EN Includes fixing	PART PRICE HECWH £1.09
(BASE)	BAR FIXINGS	PART PRICE
	Pack of 25 1 11411 Counter-sunk Screw	SC12 £0.97

Hawk GLAZING BARS	LENGTH		PART	PRICE
AVAILABLE IN WHITE ONLY	2.0M	(6′ 6″)	HB20WH	£7.99
	3.0M	(9′ 10″)	HB30WH	£11.99
The base section should be fixed every 400mm along its length.	4.0M	(13′ 1″)	HB40WH	£15.99
	6.0M	(19′ 8″)	HB60WH	£24.99

ICE	HawK END
.99	BAR INFILLS
99	Universal trim fits into the gap in the
.99	End Bar's outer edge
1.99	


PRIC	PART	LENGTH	
£4.9	HBE20WH	(6′ 6″)	2.0M
£7.4	HBE30WH	(9′ 10″)	3.0M
£9.9	HBE40WH	(13′ 1″)	4.0M
£14.8	HBE60WH	(19′ 8″)	6.0M



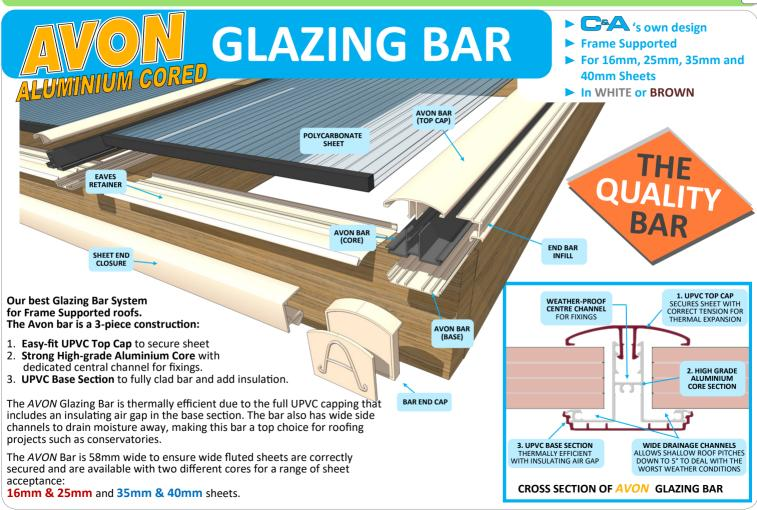
Hawk MUNTING BAR

FOR 16mm SHEETS ONLY Joining piece to connect 16mm sheets together along their LENGTH.

LENGTH		PART	PRICE
2.1M	(6' 10 ^{1/2} ")	HMT21WH	£9.99



F TRIM	SHEET	SIZE >	10n	ım	16n	nm	25m	ım
To frame/	LENGT	н ▼	PART	PRICE	PART	PRICE	PART	PRICE
seal roof edges	2.0M	(6′ 6″)	FE20WH	£4.76	FT20WH	£4.89	FQ20WH	£4.99
	3.0M	(9′ 10″)	FE30WH	£7.14	FT30WH	£7.33	FQ30WH	£7.48
	4.0M	(13′ 1″)	FE40WH	£9.49	FT40WH	£9.76	FQ40WH	£9.98
	6.0M	(19′ 8″)	FE60WH	£14.76	FT60WH	£14.87	FQ60WH	£14.99



AVON GLAZING BARS

FOR 16mm & 25mm SHEETS 58mm Wide



COLOUR ▶	WHITE		BRO	WN
LENGTH V	PART	PRICE	PART	PRICE
2.0M (6' 6")	ATQ20WH	£12.49	ATQ20BR	£13.74
2.5M (8' 2")	ATQ25WH	£15.69	ATQ25BR	£17.26
3.0M (9' 10")	ATQ30WH	£18.99	ATQ30BR	£20.89
3.5M (11'6")	ATQ35WH	£21.99	ATQ35BR	£24.19
4.0M (13' 1")	ATQ40WH	£24.99	ATQ40BR	£27.49
6.0M (19' 8")	ATQ60WH	£37.49	ATQ60BR	£41.24

AVON BAR END CAPS FOR 16mm & 25mm SHEETS Includes fixings								
WHITE BROWN								
	PART	PRICE	PART	PRICE				
5	GAECWH	£1.32	GAECBR	£1.45				
BAR FIXINGS FOR 16mm & 25mm SHEETS								
1 1/4" Round-headed Screws Pack of 25			PART SR12	PRICE £0.97				







AVON
EAVES RETAINER
Screw to the front beam with

Screw to the front beam with 32mm stainless steel screws, to lock Sheet End Closures in place and seal the gap between the front beam & the sheet.

	CC	OLOUR ►	WHI	TE	BRO	WN	
	LENGT	н ▼	PART	PRICE	PART	PRICE	
0	0.98M	(3′ 3″)	AER98WH	£2.70	AER98BR	£2.98	
า	2.1M	(6′ 10″)	AER21WH	£5.82	AER21BR	£6.45	
							ı



ROOF ACCESSORIES

- > Sealing Buttons
- > Sealing Tapes
- > Sheet Enclosures
- > End Bar Infills
- > Wall Flashing

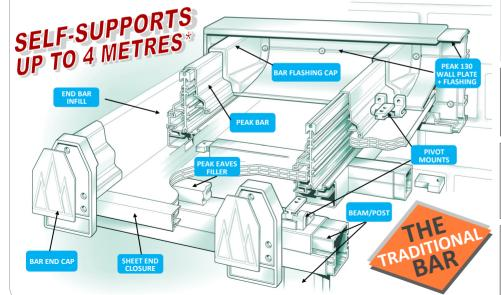
SEE PAGES

PELL 100 GLAZING BAR

- ► C 's proven own design
- ► Self Supporting up to 4M*
- ► For 16mm and 25mm Polycarbonate sheets

The *PEAK 100* Self-Supporting Glazing Bar System is capable of spanning an impressive 4 metres and is also one of C&A's most complete designs with full UPVC capping, plus additional trims, flashing and structural components.

PEAK 100 Bars have a load-bearing high quality Aluminium Core, allowing the length of mono-pitch roofs to extend up to approximately 4 metres (*see spanning table on Page 29 for details). Other Aluminium components of this system, such as the Wall Plate and Beams/ Posts, also aid to its strength and durability and are concealed behind UPVC capping, which not only improves thermal insulation but that also make this roofing system visually attractive. Using the PEAK 130 Wall Plate, the bars are connected to the host building with Pivot Mounts, whilst fixed at the other end to the PEAK 60 Beam /Post.



PEAK 100 GLAZING BARS					
COLOUR	WHITE				
LENGTH V	PART	PRICE			
2.0M (6' 6")	P120WH	£31.49			
2.5M (8' 2")	P125WH	£38.49			
3.0M (9' 10")	P130WH	£46.49			
3.5M (11' 6")	P135WH	£53.49			
4.0M (13' 1")	P140WH	£60.99			
6M BARS ARE NOT SELF-SUPPORTING					
6.0M (19' 8")	P160WH	£91.99			



PEAK 100	
BAR FLASHING	
CAPS	
ncludes fixings	

0	WHI	TE
1	PART	PRICE
	PFCWH	£3.35

PEAK 100
BAR END CAPS Includes fixings



PEAK 130 WALL PLATE

SIZE: 130mm HIGH x 25mm THICK when fitted

Each plate comprises: An Aluminium Core, Core Plastic covers, UPVC Sheet Flashings and a UPVC Bottom Seal Trim.

COLOUR	WHITE	
LENGTH	PART	PRICE
2.0M (6′ 6″)	PW20WH	£33.33
3.0M (9' 10")	PW30WH	£49.99
4.0M (13' 1")	PW40WH	£66.66
END COVERS Pack of x2	PWEWH	£2.30

WALL PLATE FIXINGS

STAINLESS STEEL FIXINGS

DESCRIPTION	PART	PRICE
4 Drills + 10x 50mm Screws + Wall plugs	PWFK	£5.43
Pack of 10 Screws + Wall plugs	PWF	£2.26

WALL FLASHING FIXINGS

DECORATIVE COLOUR MATCHING SCREWS

18mm Plastic Headed Stainless Steel Screws PACK OF 10 SP18WH £2.87



PEAK 60 SUPPORT BEAM/ POST

ALUMINIUM WITH UPVC CAPPING

Used as horizontal Support Beams or as vertical Support Posts/ pillars.

COLOUR	WHITE		
LENGTH V	PART	PRICE	
2.5M (8' 2")	PB25WH	£32.49	
3.0M (9' 10")	PB30WH	£37.49	
4.0M (13' 1")	PB40WH	£51.66	
BEAM END COVERS	PBEWH	£1.89	

BEAM CONNECTORS

Aluminium joining parts.

DESCRIPTION	PART	PRICE
POST TO BEAM CONNECTOR	PBEC	£3.33
STRAIGHT CONNECTOR	PBESC	£4.58





PEAK 1	100
EAVES	FILLER

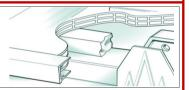
1M foam strips 10 pack

Pack of x2

PART PRICE

PEF **£7.49**

Fills any gaps between the underside of the polycarbonate sheets and the roof Frame, reducing draughts & bowing on sheets.



END BAR INFILLS

To fill the gap in the end glazing bar.

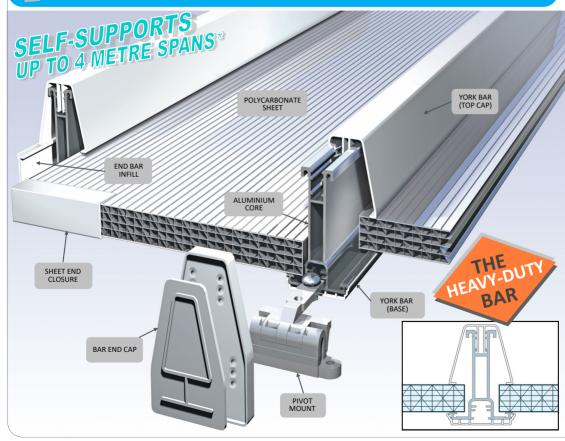
SHEET SIZE	FOR 16mm SHEETS		FOR 25mm SHEETS	
COLOUR ▶	WHI	TE	WHI	TE
LENGTH V	PART	PRICE	PART	PRICE
2.0M (6′ 6″)	ET20WH	£3.15	EQ20WH	£4.20
2.5M (8′ 2″)	ET25WH	£3.94	EQ25WH	£5.25
3.0M (9' 10")	ET30WH	£4.73	EQ30WH	£6.30
3.5M (11' 6")	ET35WH	£5.51	EQ35WH	£7.35
4.0M (13′ 1″)	ET40WH	£6.30	EQ40WH	£8.40
6.0M (19' 8")	ET60WH	£9.45	EQ60WH	£12.60

MORE ROOF ACCESSORIES

SEE PAGES 24-25

- > Sealing Buttons
- > Sealing Tapes
- > Sheet Enclosures

MORK GLAZING BAR



- ► C s own proven design
- ► Self Supporting up to 4M*
- ► For 16/25/35/40mm Polycarbonate sheets

Designed to satisfy a recent demand for thicker polycarbonate roof sheets that have the highest insulation standards.

These Self Supporting bars are strong enough to hold their own weight without any timbers underneath each bar, using the Pivot Mounts to attach the Glazing Bars to a Wall Plate fitted on to the host wall, and fix the other (gutter) end to the front beam.

YORK Glazing Bars are available up to 6M in length for better optimisation when cutting to size, these are not self supporting.

The YORK system has been designed to cater for a wide variety of demands, from small span roofs where a lighter aluminium can be used to reduce cost, to large heavy duty aluminium for larger spans and thicker sheets.

> The System 7

Suitable for roofs with spans of up to 3M with 70mm high Aluminium Core.

> The System 8

Suitable for roofs with spans of up to 4M with 84mm high Aluminium Core.

*See spanning tables on Page 29.

YORKGLAZING BARS

SYSTEM 7

FOR 16mm, 25mm & 40mm SHEETS




	SIZE	F	OR 16mr	m SHEETS		FOR 25mm & 40mm SHEETS					
COLOUR		WHITE		BROWN		WHI	TE	BROWN			
LENGTI	н ▼	PART	PRICE	PART	PRICE	PART	PRICE	PART	PRICE		
2.0M	(6′ 6″)	Y7L20WH	£23.99	Y7L20BR	£26.39	Y7S20WH	£23.49	Y7S20BR	£25.84	ĺ	
2.5M	(8′ 2″)	Y7L25WH	£29.99	Y7L25BR	£32.99	Y7S25WH	£29.49	Y7S25BR	£32.44		
3.0M	(9' 10")	Y7L30WH	£35.49	Y7L30BR	£39.04	Y7S30WH	£34.99	Y7S30BR	£38.49	ĺ	

YORK GLAZING BARS

SYSTEM 8

FOR 25mm, 35mm & 40mm SHEETS

For refurbishing or spares, plastic capping is available separately, Please contact us for information.



	SIZE	FOR 2	5mm & 3	EETS	FOR 40mm SHEETS					
COLOUR 🕨		WHI	WHITE		WN	WHI	TE	BROWN		
LENGT	н ▼	PART	PRICE	PART	PRICE	PART	PRICE	PART	PRICE	
2.0M	(6' 6")	Y8L20WH	£25.99	Y8L20BR	£26.57	Y8S20WH	£25.49	Y8S20BR	£28.04	
2.5M	(8′ 2″)	Y8L25WH	£32.49	Y8L25BR	£32.99	Y8S25WH	£31.99	Y8S25BR	£35.19	
3.0M	(9′ 10″)	Y8L30WH	£38.99	Y8L30BR	£40.33	Y8S30WH	£38.49	Y8S30BR	£42.34	
3.5M	(11′ 6″)	Y8L35WH	£45.49	Y8L35BR	£46.74	Y8S35WH	£44.99	Y8S35BR	£49.49	
4.0M	(13′ 1″)	Y8L40WH	£51.99	Y8L40BR	£54.08	Y8S40WH	£50.99	Y8S40BR	£56.09	
		▼	*6M BAF	RS ARE NOT	SELF-SUF	PPORTING*	▼			
6.0M	(19' 8")	Y8L60WH	£77.99	Y8L60BR	£85.79	Y8S60WH	£76.49	Y8S60BR	£84.14	

YORK

PIVOT MOUNTS/BAR FIXINGS

Used to fix the glazing bars into place at the top & bottom of bar SOLD IN PACKS OF 2

Includes fixings

1 to attach to a Wall Plate and 1 to
the Front Beam.

WHIT	ΓΕ	BROWN				
PART	PRICE	PART	PRICE			
YM2WH	£4.57	YM2BR	£4.91			



YORK GLAZING BAR END CAP

Includes fixings.

Large front face endcap to fit all York Glazing bars (16/25/35/40mm)

WH	ITE	BROWN					
PART	PRICE	PART	PRICE				
YECWH	£1.58	YECBR	£1.74				



+ ROOF ACCESSORIES SEE PAGES 24-25

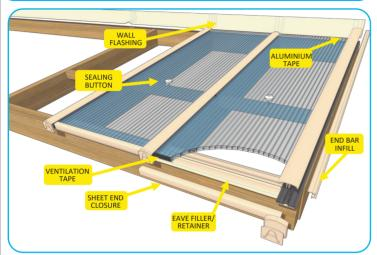
- > Eaves Filler
- > Sealing Buttons
- > Sealing Tapes
- > Sheet Enclosures
 - > End Bar Infills
 - > Wall Flashing

GLAZING BAR SYSTEMS

End.

ROOF ACCESSORIES

FOR POLYCARBONATE ROOFS



SEALING	COLOUR		WHITE		BROWN	
BUTTONS	FOR SHEET SIZE	\blacksquare	PART	PRICE	PART	PRICE
Pack of 10	6mm		B6WH	£4.25	-	-
For use on	10mm		B10WH	£4.50	B10BR	£4.96
Polycarbonate, to secure sheets into	16mm 25mm		B16WH	£4.60	B16BR	£4.97
place. Whilst allowing for sheet expansion.			B25WH	£4.73	B25BR	£4.98
	35mm		B35WH	£5.30	B35BR	£5.50
	40mm		B40WH	£5.70	B40BR	£5.90

SEALING TAPES 10M ROLL

Seals over the ends of polycar Use Ve the lov Alumin Tape o the tor

rbonate sheets.	TYPE OF TAPE
entilation Tape on ver end and	FOR SHEET SIZ
nium n A	4mm/6mm/10
	16mm
	25mm
	35mm/40mm

	TYPE OF TAPE	ALUM	INIUM	VENTILATION			
	FOR SHEET SIZE	PART	PRICE	PART	PRICE		
	4mm/6mm/10mm	TA10	£1.35	TV10	£4.93		
À	16mm	TA16	£1.79	TV16	£7.39		
1	25mm	TA25	£1.97	TV25	£8.67		

TA40

SHEET END CLOSURE

U-section trim that push-fits over the ends of sheets (and tapes) between glazing bars. Available in white or



TV40

£9.48

£2.25

SHEET THICKNESS ▼	COLOUR -	WHI	ITE	BRC	WN
SHEET THICKNESS V	LENGTH ▼	PART	PRICE	PART	PRICE
6mm	1.05M	U610WH	£1.39	U610BR	£1.45
	2.1M	U621WH	£2.78	U621BR	£2.99
10mm	1.05M	UE10WH	£1.42	UE10BR	£1.55
	2.1M	UE21WH	£2.84	UE21BR	£3.10
16mm	1.05M	UT10WH	£1.69	UT10R	£2.08
	2.1M	UT21WH	£3.32	UT21BR	£3.74
25mm	1.05M	UQ10WH	£2.37	UQ10BR	£2.59
	2.1M	UQ21WH	£4.28	UQ21BR	£4.75
35mm	0.98M	UK98WH	£2.58	UK98BR	£2.84
	1.2M	UK12WH	£3.12	UK12BR	£3.43
	2.1M	UK21WH	£5.46	UK21BR	£5.99
40mm	1.2M	UN12WH	£3.65	UN12BR	£3.99
	2.1M	UN21WH	£6.40	UN21BR	£7.20

END BAR INFILL COMPATIBLE WITH GLEN, AVON, YORK & PEAK 100 BARS (SEE BELOW FOR Hawk BARS)

Push fits into the gap in the End Bar's outer edge where there is no sheet to finish the roof end.

SHEE	T SIZE 6mm/10mm SHEETS			:	16mm SHEETS			25mm SHEETS			35mm SHEETS			40mm SHEETS							
COLO	UR 🕨	WHI	ITE	BRO	WN	WHI	TE	BRO	WN	WHI	TE	BRO	WN	WH	ITE	BRO	WN	WH	ITE	BRO	WN
LENG [*]	гн ▼	PART	PRICE	PART	PRICE	PART	PRICE	PART	PRICE	PART	PRICE	PART	PRICE	PART	PRICE	PART	PRICE	PART	PRICE	PART	PRICE
2.0M	(6′ 6″)	EE20WH	£2.10	EE20BR	£2.20	ET20WH	£3.15	ET20BR	£3.47	EQ20WH	£4.20	EQ20BR	£4.62	EK20WH	£5.25	EK20BR	£5.78	EN20WH	£6.30	EN20BR	£6.93
2.5M	(8′ 2″)	EE25WH	£2.63	EE25BR	£2.75	ET25WH	£3.94	ET25BR	£4.34	EQ25WH	£5.25	EQ25BR	£5.78	EK25WH	£6.56	EK25BR	£7.22	EN25WH	£7.88	EN25BR	£8.66
3.0M	(9′ 10″)	EE30WH	£3.15	EE30BR	£3.30	ET30WH	£4.73	ET30BR	£5.20	EQ30WH	£6.30	EQ30BR	£6.93	EK30WH	£7.88	EK30BR	£8.66	EN30WH	£9.45	EN30BR	£10.40
3.5M	(11′ 6″)	EE35WH	£3.68	EE35BR	£3.85	ET35WH	£5.51	ET35BR	£6.07	EQ35WH	£7.35	EQ35BR	£8.09	EK35WH	£9.19	EK35BR	£10.11	EN35WH	£11.03	EN35BR	£12.13
4.0M	(13′ 1″)	EE40WH	£4.20	EE40BR	£4.40	ET40WH	£6.30	ET40BR	£6.93	EQ40WH	£8.40	EQ40BR	£9.24	EK40WH	£10.50	EK40BR	£11.55	EN40WH	£12.60	EN40BR	£13.86
6.0M	(19′ 8″)	EE60WH	£6.30	EE60BR	£6.60	ET60WH	£9.45	ET60BR	£10.40	EQ60WH	£12.60	EQ60BR	£13.86	EK60WH	£15.75	EK60BR	£17.33	EN60WH	£18.90	EN60BR	£20.79

END BAR	WHITE ONLY							
INFILL	LENGT	тн	PART	PRICE				
COMPATIBLE WITH HawK BARS Only	2.0M	(6′ 6″)	HBE20WH	£4.96				
,	3.0M	(9′ 10″)	HBE30WH	£7.44				
FOR 10mm/16mm/25mm	4.0M	(13′ 1″)	HBE40WH	£9.92				
	6.0M	(19' 8")	HBE60WH	£14.88				

EAVES RETAINER

FOR AVON BARS Only

Screw to the front beam to lock Sheet End Closures in place and seal the gap between the front beam & the sheet.

COLOUR		WHIT	ΓE	BROWN		
LENGTH	\blacksquare	PART	PRICE	PART PRICE		
0.98M (3′ 3″)		AER98WH	£2.70	AER98BR	£2.98	
2.1M (6' 10")	AER21WH	£5.82	AER21BR	£6.45		

PVC WALL FLASHING

For GLEN, AVON, Hawk Bars.
Upvc section to seal the roof to the host wall & can be trimmed to fit around glazing bars. Seal with Silicone mastic.

COLOUR			WHI	ΓE	BROWN		
LENGTH		\blacksquare	PART	PRICE	PART	PRICE	
2.0M	(6′ 6″)		PF20WH	£5.00	PF20BR	£5.50	
3.0M	(9′ 10″)		PF30WH	£7.50	PF30BR	£8.25	
4.0M	(13′ 1″)		PF40WH	£10.00	PF40BR	£11.00	

30mm PLASTIC HEADED SCREWS + WALL PLUGS PACK OF 10	WHIT	ΓE	BROWN		
	PART	PRICE	PART	PRICE	
Use to screw the PVC Wall Flashing to wall.	SPP30WH	£3.65	SPP30BR	£3.85	
SILICONE MASTIC	WHITE		BROV	۷N	
Use to seal the PVC Wall Flashing to wall.	PART	PRICE	PART	PRICE	

SMWH

£3.365

£3.65

SMBR

STANDARD EAVES FILLERS

For GLEN, AVON, Hawk Bars L 1000mm x W 20mm x D 12mm



PEAK EAVES FILLERS

For PEAK 100 & also YORK Bars L 1000mm x W 32mm x D 23mm



SANCTUARY CANOP SYSTEM


- Verandas
- **Carports**
- Walkways
- **Smoking shelters**
- And more!

- Strong All-Aluminium framework construction.
- Plain Aluminium is used for painting on site.
- Gloss white is pre painted ready to install.
- Durable 16mm HAZE Polycarbonate sheets giving weather protection and shade.
- ✓ Hidden integral gutter within front beam and support posts that:
 - Minimise the space required for the structure.
 - Cut costs no need for additional guttering.
 - Reduce risk of damage no pipes to knock.
- Cavities in the bar, to allow for electrics to be concealed inside.
- Simple fixing system for speed and ease of installation.
- ✓ Kits come complete with Bolts, Screws, Rivets, Drill bits, Sealants, Installation guide and Rivet gun.

Additional Cost options:

Alternative frame and sheet colours available to order. Call 01634 374444

Frame: PLAIN ALUMINIUM Roof Sheets: 16mm HAZE							
ROOF WIDTH		3.20	3.20M		4.25M		M
PROJECT	ION 🔻	PART	PRICE	PART	PRICE	PART	PRICE
2.0M	(6′ 6″)	SC2032PA	£362.90	SC2042PA	£469.15	SC2053PA	£554.16
2.5M	(8′ 2″)	SC2532PA	£394.15	SC2542PA	£517.15	SC2553PA	£614.15
3.0M	(9′ 10″)	SC3032PA	£441.65	SC3042PA	£569.99	SC3053PA	£679.99
3.5M	(11′ 6″)	SC3532PA	£479.16	SC3542PA	£624.99	SC3553PA	£737.49
4.0M	(13′ 1″)	SC4032PA	£524.99	SC4042PA	£676.65	SC4053PA	£799.99











Frame: GLOSS WHITE Roof Sheets: 16mm HAZE							
ROOF WIE	тн ▶	3.20	М	4.25M		5.30M	
PROJECTIO	ON W	PART	PRICE	PART	PRICE	PART	PRICE
2.0M	(6′ 6″)	SC2032WH	£441.66	SC2042WH	£566.66	SC2053WH	£665.82
2.5M	(8′ 2″)	SC2532WH	£485.82	SC2542WH	£621.24	SC2553WH	£734.99
3.0M	(9′ 10″)	SC3032WH	£529.16	SC3042WH	£683.33	SC3053WH	£816.65
3.5M	(11′ 6″)	SC3532WH	£574.16	SC3542WH	£741.66	SC3553WH	£874.99
4.0M	(13′ 1″)	SC4032WH	£616.66	SC4042WH	£791.66	SC4053WH	£944.99





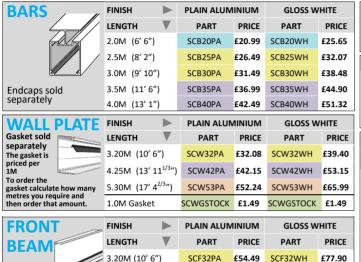




SANCTUARY COMPONENTS

- ► Make customised configurations
- **▶** Buy spare/ replacement parts
- ► Gloss White or Plain Aluminium You can leave it plain or paint it yourself

The Sanctuary System can be configured to suit your needs. This can include changing the glazing sheet options, extending to make larger widths, fixing back to back to make double pitched roofs (tie bars/wire may be required), pitching towards each other into a valley formation, or even used vertically in a fencing application.



SUPPORT POSTS		PLAIN A	LUMINIUM	GLOSS WHITE	
2.5M LONG	κ	PART	PRICE	PART	PRICE
			£21.49	SCP25WH	£30.24

GLASS CLEAR 6mm SC	OLID POLYCARBON	ATE SHEET	Γ
Glass clear polycarbonate roof panels		PART	PRICE
are a maximum of 3M long and used with the bar gasket. This required to	3.0M x 600mm 6MM SOLID PC	SCS63006CL	£99.95
hold the sheets in place. These sheets	6mm PC BAR GASKET (1.0M)	SCG6STOCK	£2.89
give that glass like appearance.	6mm SHEET END CLOSURE	U621WH	£2.78
FIXINGS AND ACCESS	ORIES		

FIXINGS AND ACCESSORIES						
COMPONENT	PART	PRICE				
POST CONNECTOR SET	SCPECSET	£8.24				
WALLPLATE FIXINGS (10PK)	TFF8100	£6.04				
RIVETS (100PK)	TR4812	£5.99				
WHITE PAINT TOUCH UP	SCPAINT	£14.99				
HAND RIVET GUN	THRG	£4.99				
5mm ALI DRILLBIT	DHS5	£1.32				
8mm ALI DRILL BIT	DHS8	£1.32				
8mm SDS MASONARY BIT	TSDS8	£2.09				
12mm SDS MASONARY BIT	TSDS12	£2.50				
S/S ENDCAP SCREWS (50PK)	SR63	£1.69				
WHITE SCREW CAPS (25PK)	SCSWH	£0.99				
CLEAR SILICONE	SMCL	£3.65				
MULTIWALL POLYCARBONATE						



	1						
	FRONTBEAM		1 GLAZING BAR		WALLE	PLATE	
FINISH	PART	PRICE	PART	PRICE	PART	PRICE	
PLAIN ALUMINIUM	SCFEPPA	£3.84	SCBEPPA	£2.19	SCWEPPA	£2.74	
GLOSS WHITE	SCFEPWH	£5.49	SCBEPWH	£2.94	SCWEPWH	£3.49	

SCF42PA

SCF53PA

£71.99

£89.99

SCF42WH

SCF53WH

£104.49

£130.15

4.25M (13' 1111/3")

5.30M (17' 4^{2/3}")

Endcaps

FND

sold separately

PLATES

MULTIWALL POLYCARBONATE

See Pages 6 & 7 For 16mm Sheets

COMPONENT PART PRICE

16mm SHEET END CLOSURE UT21WH £3.32

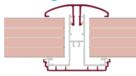
Need Advice Then CALL! 01634 374444

C&A can powder coat framework to any RAL colour for you. Please contact us for a quote. Special coating increases delivery time scales.

GLAZING BAR KNOW-HOW

Securing Frame-Supported Glazing Bars

GLEN, HAWK & AVON Glazing Bars utilise Snap-down Top Caps. The Base Section should be screwed down every 600mm along the length through the sealed Centre Channel provided for fixings. This allows any water that may ingress under the Top Cap to run down the Drainage Channels on the sides of the bars.



The *GLEN* & *HAWK* bars must have structural support under their entire length, whilst the *AVON* with stronger aluminium core can span across purlins that are no greater than 600mm (approx. 2ft) apart. This makes them ideal as a replacement to corrugated roofs as the structure should not need changing if originally built correct and in good order.

Once the Base Sections are fastened to the support structure, the sheets are placed in position, ensuring the expansion gaps are included and that a vertical rib of the sheet will be encapsulated by the bar. The Top Cap is then pushed down into the Base Section and a set of retaining hooks holds the top cap in place. This can be done with a firm hand or by gently tapping with a rubber mallet. To ensure a seal, the Top Cap must have pressure on both sides to stop it from toppling over. Therefore if there is no sheet on one side, then a Bar End Infill must be used in its place.



VALE Glazing Bars have a screw down Top Cap that is intended for the sealing (but not retaining) of glass units or solid polycarbonate. These consist of a rubber base gasket that need to be secured to the structural supports. The glazing is then placed on the Base Gasket and secured with a Retainer. The Aluminium Core Section with rubber seals is then placed along the joint and fastened through the middle into the supporting structure every 300mm with the appropriate length stainless steel screw

This should only be tightened until the gaskets are under a small amount of compression. Once fastened the PVC Top Cover can be snapped onto the Aluminium Core, providing a thermal break and seal over the fixings. These Bars can also be fastened to pre-rolled steel box section for the fabrication of barrel vaults.

Timbers for Frame Supported Glazing Bars

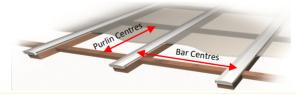
The size of the timbers will depend on many factors, including the weather conditions the roof is going to be subjected to and the quality of the timber used. **TABLE A** is a guide only. You must ensure that the support provided is suitable for your application.

TABLE A	E A LENGTH OF BAR ▼ SIZE OF		SIZE OF TIMB	ER SUPPORT ▼
Timber rafter size			WIDTH	DEPTH
guide (when at 1M	2.0M (6' 6")		50mm (2")	100mm (4")
centres)	3.0M (9' 10")		50mm (2")	125mm (5")
	4.0M (13' 1")		50mm (2")	150mm (6")
	5.0M (16' 4")		50mm (2")	200mm (8")

Sheet Width & Glazing Bar Spacing

The Polycarbonate sheet widths available (up to 2.1M) are much wider than they can span unsupported, but are available for better sheet optimisation when cutting. The distance between the timber supports for the sheets will depend on the sheet thickness, sheet structure, and the sheet's typical environment (this information can be found in the manufacturer's data sheets). TABLE B is a guide only for normal operating environments.

TABLE B	SHEET THICKNESS►	6mm	10mm	16mm	25mm+
Sheet spanning	MAX SPAN	OIIIII	10111111	10111111	231111117
guide for Frame	Without Purlins	600mm	700mm	1000mm	1200mm
	Purlins at 600mm	1000mm	1000mm	1500mm	1500mm



Cutting Bars & Securing Capping/ Beading

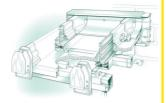
It is recommend to use hand tools when cutting our Glazing bars. The Aluminium and PVC sections can both be cut with a fine tooth hacksaw.

When installing secure the PVC glazing caps/ beads by hand wherever possible. A rubber mallet can be used, but should be used with caution as to not cause damage.

Self Supporting Bars

PEAK 100 Bars for 16mm &, 25mm polycarbonate sheets on spans of up to 4M.

Designed for mono-pitch roofs with spans up to 4M, this very well proven Glazing Bar system has PVC capping on both the inside and outside for an attractive appearance and thermal insulation. An Aluminium reinforced Wall Plate is used to secure the roof to the host building, whilst a PVC clad Aluminium *PEAK 60* Beam with optional posts support the roof at the lower end. All fixings are Stainless Steel and where these are exposed to view, the fixings have colour matched plastic heads.



YORK Bars for 16, 25, 35 & 40mm polycarbonate sheets on spans of up to 4M.



Designed for mono-pitched roofs, **YORK** Glazing Bars are available in two grades – The System 7 bar will carry 16, 25 and 40mm polycarbonate roof sheets up to spans of 3 metres, whilst the heavier gauge System 8 bar will carry 25, 35 and 40mm polycarbonate roof sheets up to spans of 4 metres. Designed to be quick to install with fewer components needed for each bar.

SANCTUARY Bars for 16mm polycarbonate sheets on spans up to 4M.

All-Aluminium construction, these bars are designed to be used with the dedicated Wall Plate and Front Beam of the system. These are then all riveted together to create a substantial framework.



TABLE C Bar spanning	PROJECTION ▼	MAXIMUM BAR SPACING				
		YORK 7	YORK 8	PEAK 100	Sanctuary	
guide for Self	2.0M	1200mm	1200mm	1200mm	1200mm	
Supporting Bars	2.5M	1100mm	1100mm	1100mm	1200mm	
	3.0M	1000mm	1000mm	1000mm	1100mm	
	3.5M	N/A	900mm	900mm	1050mm	
	4.0M	N/A	700mm	700mm	1050mm	

Bar Drainage Channels

C&A bar systems specifically for polycarbonate sheets have a sheet retention system that secures the roof sheets and prevents the ingress of water without restricting the essential thermal expansion. Apart from the VALE Bar, all our Glazing Bars do not need rubber seals/ gaskets, which can weather over time and restrict sheet expansion. In extreme weather conditions strong winds may force small amounts of rainwater into the joint between the sheet and the bar's Top Cap which is why these bars have drainage channels immediately behind the joint leading down to the gutter.



Pivot fixings for Self Supporting Bars

Because of the Drainage system designed in all of C&A's Glazing Bars, the **PEAK** and **YORK** Bars have dedicated Pivot Mounting systems to secure the bars without compromising the drainage.



The head of the Pivot Mount is slid up the bar and secured from underneath, ensuring the channels are unaffected. The base is fastened to the Wall Plate or front beam, through the designated holes, and the two parts are linked together with a stainless steel pin.



By being assembled round the pivoting action of the pin, the bars can be set at any angle up to 45°. It should be noted that low pitch roofs can suffer from standing water and the water blow back, increasing the chance of water penetration. It is recommended that roofs should try to be set with a minimum 15° pitch wherever possible to minimise this.

Stainless Steel Fixings

When fixing to Aluminium it is important that the correct type of fixing is chosen. Stainless Steel has high strength and is very resistant to corrosion making it an ideal choice for any screws, nuts, bolts or pins - C&A mostly supply these.



Untreated Steel will rust and weaken over time and although Zinc-plated Steel has a protective coating to help protect it from rusting, it unfortunately also reacts with Aluminium, causing weakness. Aluminium fixings do not suffer corrosion or reaction, but are not as strong as Stainless Steel.

CORRUGATED SHEETS

CLEAR 3" CEMENT PROFILE PVC

3" profile sheeting is commonly used for a wide variety of roles in modern DIY. Uses include carports, greenhouses, chicken coops & garden covering - the list can go on.

Available in 2 thicknesses **0.8mm** Economy Grade and **1.3mm** Thickness Trade Grade. The thicker Trade Grade has increased strength and durability. This should allow the trade grade sheets to out live their thinner economy counterparts. All corrugated sheets are available from stock with a full range of accessories.

3" CEMENT PROFILE GRP FIBRE GLASS

Fibreglass roof sheets have great strength and durability. They are commonly used as roof lights in agricultural and commercial buildings. Class 3, 1.83kg Grade is designed for domestic or light commercial use. These sheets admit light but not sight and are easily trimmed to size with a fine-toothed saw. Higher grade sheeting is available for use on industrial or commercial areas.

N.B. Class 1 & Class 0 sheets can be supplied to order.



WIDTH: 749mm (2' 41/2")

£44.64

CLASS 3 (1.83Kg/M²)

	WIDITI. 745IIIII (2 4/2)
	COVER WIDTH: 651mm (2' 11/2")
749 -	-
651	→ _
\sim	
	749

WIDTH: 749mm (2' 41/4")

	ECONOMY GRADE 0.8mm Thick		TRADE GI 1.3mm T	
LENGTH	PART	PRICE	PART	PRICE
1.82M (6ft)	R56CL	£6.52	R106CL	£10.26
2.13M (7ft)	R57CL	£7.62	R107CL	£11.97
2.44M (8ft)	R58CL	£8.69	R108CL	£13.68
2.74M (9ft)	R59CL	£9.78	R109CL	£15.39
3.04M (10ft)	R510CL	£10.88	R1010CL	£17.10
3.64M (12ft)	R512CL	£13.99	R1012CL	£21.99

COVER WIDTH : 651mm (2' 1½") 749 651 816 67							
LEI	LENGTH PART PRICE						
1.82	(6ft)	RF336	£26.78				
2 11	(Qf+)	DE336	£25 71				

RF3310

(10ft)

3.04

CLEAR 3" IRON PROFILE POLYCARBONATE

One of the first stockists in the UK
Manufactured using Polycarbonate Resin giving an
extremely tough durable corrugated sheet. The
ideal choice for residential, commercial, industrial
and agricultural projects.

ADVANTAGES OVER PVC:

- Vastly stronger than standard PVC sheets
- UV Coated, Blocking up to 99% of harmful UV
- Withstands higher temperatures up to 130°C (PVC: 60°C)
- Improved lifespan compared to PVC sheets
- Easier to install than standard PVC sheets
- Wider cover width
- Profile matched to our Galvanised sheets see page 38 for more information



	SUPER GRADE 1.0mm Thick	
LENGTH	PART	PRICE
1.82M (6ft)	RG106CL	£14.09
2.44M (8ft)	RG108CL	£18.79
3.04M (10ft)	RG1010CL	£23.49

ACCESSORIES & KNOW HOW

Know How		Recommended Purlin Centres		
Profile	Fixing Centre	Economy	Trade/Super Grade	Cover Width
3" Profile	180mm	610mm	914mm	651mm

How to Cut Sheets:

Sheets should overhang the roof by 60mm to allow water run-off. When cutting, use an angle grinder with a metal slitting blade or a fine tooth saw at a shallow angle applying light pressure. A good tip when cutting, is to sandwich the sheet between other sheets with the part to be cut off protruding.

Pre-drill sheets before fixing. Holes for fixings must be drilled typically 4mm larger than the fixing diameter to allow for expansion. Drill sheets singularly with a masonry bit on a low speed and use light pressure. Support the sheet securely under each hole position when drilling. There should be at least 5 fixings across the width of each sheet which are to be fixed into the purlins and rafters.

How many fixing do I need?

Step 1 Divide the overall roof width by fixing centre (eg 4860mm / 180mm = 27)

Step 2 Divide the roof length by the Purlin centres and add 1 (eg 2440mm / 610mm = 4 + 1 = 5)

Step 3 Multiply these two numbers together $(27 \times 5 = 135)$: Approx. number of fixings needed.

The actual amount may vary depending on overlaps and purlin centres

TYPE	PART	PRICE	PACKS OF 10
Zinc Plated Steel	RFS	£0.99	
Stainless Steel	RFX	£1.49	Inc spacers

Do I Need Foam Fillers? Fillers should be used under the sheets at all support positions to prevent roof 'chatter' and to support the sheets when fixed.

3" Profile Foam Eaves Filler

	Pack of 10			
PROFILE	LENGTH	PART	PRICE	
3" CEMENT	As sheet width	REF3	£4.95	
3" IRON	As sheet width	RGEF3	£4.95	

RIDGES & FLASHINGS

Clear 3" Profile PVC Ridge

PROFILE	LENGTH	PART	PRICE
3"	660mm(2' 2")	RR3CL	£7.99

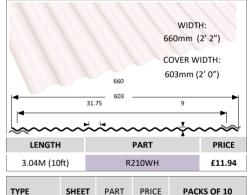
Clear Profile PVC Wall Flashing

PROFILE	LENGTH	PART	PRICE
3" CEMENT	660mm (2' 2")	RWF3CL	£4.49
3" IRON	660mm (2' 2")	RWFG3CL	£4.49
1¼" MINI	660mm (2' 2")	RWFMCL	£4.49

And the state of t	Lap Sea	ling	
PART	PART LENGTH		PRICE
Lap Tape	10M	RLT	£1.99
Clear Silicone	Up To 11M Bead	SMCL	£3.65

WHITE 1¼" PROFILE PVC

Solid White PVC sheets are most commonly used as a wall liner. PVC is water-resistant and very easy to keep clean.



ТҮРЕ	SHEET	PART	PRICE	PACKS OF 10
Plated Steel	1¼"	RFM	£0.33	

Mini Profile Foam Filler Pack of 10 PROFILE LENGTH PART PRICE 1¼" As sheet width REFM £3.85

BOX PROFILE PVC PLASTIC SHEETS

SUPERBOX 70/18 GRECCA PROFILE SOLID COLOUR PVC CORRUGATED

1.1mm thick sheets are lightweight and surprisingly strong. Ideal for use in many areas.

Roofing

Garden Pavilions

Carports

Sheds

Chicken runs

Bin sheds



Each sheet provides a full metre width of coverage. resulting in less sheets to handle and fix and a faster project completion time.

N.B. These sheets are not suitable for over-roofing substrates, such as plywood or chipboard. Dark colours are not suitable for use in locations where temperatures over 40°C can occur.



ACCESSORIES

Clear PVC Wall **Flashing**



PROFILE	LENGTH	PART	PRICE
вох	660mm (2' 6")	RWFBCL	£4.49

Eaves Filler Pack of 10

PROFILE	LENGTH	PART	PRICE
BOX	1050mm (3′ 5″)	REFB	£4.99

SHEET FIXING

TYPE	PART	PRICE	PACKS OF 10
Plated Steel	RFS	£0.99	
Stainless Steel	RFX	£1.49	Inc spacers

Water	Suificon Silicon	ap Sea	ling
PART	LENGTH	PART	PRICE
Lap Tape	10M	RLT	£1.99
Clear Silicone	Up To 11M Bead	SMCL	£3.65
4 Alternative fixings available See Page 94			

LIGHTING SHEETS

Clear sheets Translucent allow light sheets allow and have no light but restriction restrict sight. on sight.

	NATURAL TRANSLUCENT BLUE		GLASS-	CLEAR
LENGTH	PART	PRICE	PART	PRICE
1.82M (6ft)	RB6NT	£16.97	RB6CL	£16.67
2.44M (8ft)	RB8NT	£22.62	RB8CL	£22.32
3.04M (10ft)	RB10NT	£28.27	RB10CL	£27.97


BIG 6 CORRUGATED SHEETS

This traditional high top corrugated sheet can be used for a wide variety of projects from:

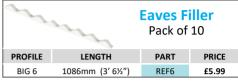
- Porches
- Carports
- Roof lights
- Greenhouses
- Cloches and cold frames
 - Side cladding
 - Sheds
 - Walkways

With its glass clear clarity this sheeting can provide up to 3 times more natural light than vertical glazing, creating a bright environment below. This sheeting is strong but light-weight making them easy to handle and install. The size of these sheets gives a larger cover area resulting in a faster installation time.

CLEAR BIG 6 PROFILE PVC



SHEET FIXING



450 Builder Silicon		ap Sea	ling
PART	LENGTH	PART	PRICE
Lap Tape	10M	RLT	£1.99
Clear Silicone	Up To 11M Bead	SMCL	£3.65

Big 6 Fixings	SHEET PROFILE	PART	PRICE	PACKS OF 10
Galvanised	6"	RF6	£4.98	-

BIG 6 PROFILE GRP CLASS 3 1.83Kg/M²

Manufactured from Glass Reinforced Polyester resin (GRP) with unique light diffusing additives which scatter light passing through. These sheets provide effective daylight without hot spots or excessive glare. Can be used in single skin and double skin site assembled applications. Can also be used for insulating intermediate layers to provide improved insulation levels for compliance with current legislation. With excellent impact resistance and a highly durable UV resistant polyester film on the weather face which extends the durable working life of the sheet and helps to prevent the sheets from discolouring under normal conditions. Sheet life should exceed 30 years!

Big 6 Profile

Did You Know?

This type of sheeting is also available in over 900 different profiles, to match all current and most discontinued asbestos cement and metal roofing profiles. If you require a non standard profile, please contact us for a quote.

1086 1086 1086 1016 R29

Available in various weights including 1.83kg/m², 2.44kg/m² & 3.06kg/m² to order

BIG 6 PROFILE

WIDTH: 1086mm (3' 6½") COVER: 1016mm (3' 3½")

CLASS 3 1.83Kg/M²

LEN	GTH	PART	PRICE
1.82M	(6ft)	RF636	£37.48
2.44M	(8ft)	RF638	£49.76
3.04M	(10ft)	RF6310	£64.90

BITUMINOUS CORRUGATED ROOFING

ONDULINE Classic 🖦

✓ Professional grade roofing ✓ Proven durability

Follow these simple steps to design and construct a durable, long lasting roof.

Onduline is an extremely tough, lightweight, corrugated roofing and wall cladding material, manufactured utilising a base board produced from recycled cellulose fibres which is saturated with bitumen under intense pressure and heat. Onduline sheets are finished with a colour pigment and resin impregnation process which "stains" the colour into the sheet to provide excellent colour retention

properties and enhanced U.V. resistance. Onduline Classic


sheets are ideal for a wide range of applications reflecting

the materials unrivalled versatility for use on agricultural.

✓ Easy to handle








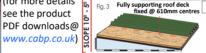


see the product














Note: At the eaves allow a 50 to 70mm sheet overhang.

STANDARD ONDULINE SHEETS

industrial. DIY and environmental projects.

2M X 950mm x 3mm (6.4Kg) Coverage width 855mm

COLOUR	PART	PRICE
BLACK	ROB2BK	£10.99
RED	ROB2RD	£13.95
GREEN	ROB2GR	£13.99
CLEAR PVC	ROB2CL	£13.29



ONDULINE RIDGES 1M Width (830mm Coverage allowing overlap)

COLOUR	PART	PRICE	
BLACK	RORBK	£7.45	
RED	RORRD	£7.75	
GREEN	RORGR	£7.95	1

ONDULINE FLASHING

BLACK APRON FLASHING 930mm

PART	PRICE
ROBWFBK	£9.99

5 TOP and 5 BOTTOM



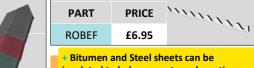
It is recommended that each **ONDULINE Nails** Onduline sheet uses 25 nails. **COLOUR CODED HEADS 73mm**

	10 PACK		10 PACK 400 BOX		
COLOUR	PART	PRICE	PART	PRICE	
BLACK	ROBNBK	£1.49	ROBNBBK	£16.99	
RED	ROBNRD	£1.49	ROBNBRD	£16.99	0
GREEN	ROBNGR	£1.49	ROBNBGR	£16.99	



COLOUR	PART	PRICE				
BLACK	ROVBK	£7.45				
RED	ROVRD	£7.75				
GREEN	ROVGR	£7.95				

ONDULINE VERGE



 Bitumen and Steel sheets can be insulated to help prevent condensation and heat loss unlike the PVC sheets.

ONDUVILLA by Onduline

The Onduvilla range has been designed at Onduline's Italian design studio with a unique three tone colour shaded finish in Red and Green, creating warm natural colours normally only associated with expensive and heavy clay roofing products. This attractive colour finish combined with the Mediterranean bold roll profile results in an exciting and exclusive roof covering that bestows an attractive aesthetic roof finish to any structure.

The practical design aspects of the Onduvilla tile strip range have not been overlooked with an innovative tile lapping system utilising a grooved lap joint to provide enhanced weathering performance. The tiles form an attractive, durable and light-weight roof covering that can either be laid on a roof decking or close boarding. The system is ideal for a wide variety of applications. A full installation PDF guide can be

downloaded from www.cabp.co.uk

ONDUVILLA TILES

Max Cover Width 1M x 300mm

PART

ROVTRK

ROVTGR

ROVTRD

ROVRRD

Onduvilla ridges are used to form a

roofs and are fixed into place using

weather seal over the ridge of pitched

1.06M X 400mm

COLOUR

BLACK

GREEN

RED

RED



Onduvilla flashings have the same profile as the tile and are used to form a weather-seal up against a host wall or building.



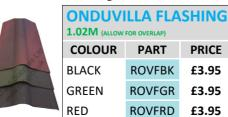
£4.95

PRICE

f3.59

£3.59

£3.59





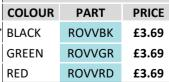
ONDULINE / ONDUVILLA NAILS COLOUR CODED HEADS 73mm

	PACK OF 10		PACK OF 10 BOX OF 400		400
COLOUR	PART	PRICE	PART	PRICE	
BLACK	ROBNBK	£1.49	ROBNBBK	£16.99	
GREEN	ROBNGR	£1.49	ROBNBGR	£16.99	
RED	ROBNRD	f1.49	ROBNBRD	f16.99	

Verge Trims are designed to provide a neat weatherproof seal at the edge of the roof. Can be used for both sides right / left.



1.00M (ALLOW FOR OVERLAP)








PRICE

£3.95

£3.95

£3.95

CA32/1000 PROFILE - 1080mm WIDE SHEET - 1M FULL COVER USED IN INDUSTRIAL ROOFING AND CLADDING







MERLIN GREY				
LE	NGTH	PART	PRICE	
2.0M	(6' 6")	R3220MG	£34.49	
2.5M	(8' 2")	R3225MG	£43.65	
3.0M	(9' 10")	R3230MG	£51.79	


GOOSEWING GREY					
LENGTH		PART	PRICE		
2.0M	(6' 6")	R3220GG	£35.70		
2.5M	(8' 2")	R3225GG	£44.69		
3.0M	(9' 10")	R3230GG	£53.65		

OLIVE GREEN					
LE	NGTH	PART	PRICE		
2.0M	(6' 6")	R32200G	£35.79		
2.5M	(8' 2")	R32250G	£44.75		
3.0M	(9′ 10″)	R32300G	£53.79		

GRP/FIBRE GLASS ROOFLIGHTS SHEETS

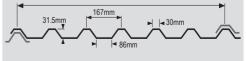
LENGTH		PART	PRICE			
	2.0M	(6' 6")	RF3220	£40.39		
	2.5M	(8' 2")	RF3225	£50.49		
	3.0M	(9' 10")	RF3230	£60.59		

+ Steel and Bitumen sheets can be insulated to help prevent condensation and heat loss, unlike corrugated PVC sheets.



GRP Translucent sheets allow light but not sight. Matching the size and profile of Colour-coat Plastisol sheets they provide daylight through the roof.

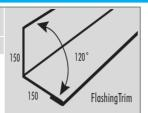
Stocked in Class 3 Fire Rating, but Class 1 and Class 0 available on quotation.



STEEL TRIMS AND ACCESSORIES

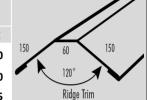
FLASHING TRIM 3M

COLOUR	PART	PRICE
MERLIN GREY	R3FMG	£20.70
GOOSEWING GREY	R3FGG	£21.10
OLIVE GREEN	R3FOG	£21.50



RI	DG	ЕΤ	RII	M	3N	1

COLOUR	PART	PRICE
MERLIN GREY	R3RMG	£21.60
GOOSEWING GREY	R3RGG	£21.90
OLIVE GREEN	R3ROG	£21 95



DRILLFIX

TAPFIX

PACKS OF 10

SIZE

38mm

50mm

75mm

PACKS OF 10						
SIZE	PART	PRICE				
20mm	FSD20	£1.98				
38mm	FSD38	£2.39				
50mm	FSD50	£2.63				
70mm	FSD70	£2.99				

tettettett

PRICE

£2.48

£2.69

£2.89



Drillfix and Tapfix screws are zinc plated to help prevent corrosion, and come with sealing washers Don't forget to buy your colour coded caps.

Easy to fasten with a nut driver (TS516)

The 20mm stitcher is used to secure trim overlaps and to the profile roofing sheeting.

NOTE—Tapfix need a predrilled hole



COLOUR CODI			
COLOUR	PART	PRICE	and the same of th
MERLIN GREY	FCCMG	£0.49	
GOOSEWING	FCCGG	£0.52	
OLIVE GREEN	FCCOG	£0.53	

	PART	PRICE	
10M ROLL	RLT	£1.99	

EAVES FILLER	PART	PRICE	
5 TOP & 5 BOTTOM	REF32	£6.69	(



90° ANGLE TRIM 3M

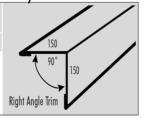
PART

FST38

FST50

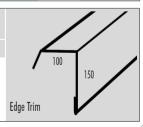
FST75

COLOUR	PART	PRICE
MERLIN GREY	R3AMG	£21.30
GOOSEWING GREY	R3AGG	£21.70
OLIVE GREEN	R3AOG	£21.89



EDGE TRIM 3M

COLOUR	PART	PRICE
MERLIN GREY	R3EMG	£20.69
GOOSEWING GREY	R3EGG	£20.95
OLIVE GREEN	R3EOG	£21.10



GALVANISED STEEL SHEETS

GALVANISED STEEL SHEETS TRADITIONAL LOW COST SHEET

Galvanised steel sheets have been around for a very long time and are a very strong and secure roofing and cladding material. These are often used by emergency repair companies to temporarily secure properties before permanent repairs are made.

The steel sheet is coated in zinc, which is more reactive to oxygen than the iron and causes a white oxidisation coating to take place. Once all the zinc has been used up in this type of reaction then the iron in the steel will react and this is when the sheets will rust. These sheets are primarily used as a temporary covering, but to increase their lifespan they should be coated / painted to provide a barrier between the steel and the oxygen, to prevent rusting.

Width: 790mm (2' 7 ⁷/₆₄ ")/ Lap: 50mm (2") / Cover: 740mm (2' 5 ⁹/₆₄ ")

LICOM POITS CARS AND MACHED

CORRUGATED FITTINGS

HOOK BOLIS, CAPS AN	D WAS	HERS
DESCRIPTION	PART	PRICE (C)
60 x 6mm J-BOLT & NUT	FJ60	£1.99
80 x 6mm J-BOLT & NUT	FJ80	£2.25
100 x 6mm J-BOLT & NUT	FJ100	£2.44
140 x 6mm J-BOLT & NUT	FJ140	£2.75
90 x 8mm SCAFFOLD-BOLT & NUT	FJS90	£3.79
150 x 8mm SCAFFOLD-BOLT & NUT	FJS150	£8.37
28mm PVC WASHER	W28	£0.96
28mm STANDARD CAP	WC28	£0.78
28mm DEEP CAP	WDC28	£0.99

GALVANISED STEEL SHEETS 3" IRON PROFILE **+ WARNING STEEL SHEETS HAVE SHARP EDGES!** LENGTH **PART PRICE** 1.82M (6') £11.99 RG6 2.43M (8') RG8 £15.98 3.04M (10') RG10 £19.98 (12') RG12 £23.97 3.64m



For clear sheets and filler please see pages 30 & 31

SCREWS WITH CAPS AND WASHERS PACK OF 10

_	DESCRIPTION	PART	PRICE		63
	ZINK PLATE	RFS	£0.99	0	
	S/S & SPACER	RFX	£1.49		

HEX HEAD SCREWS & WASHERS					
PACK OF 10		DRIL	TA	PFIX	
		CENHH	HHHHH!	- withiti	*****
These screws are zinc plated to protect	LENGTH	PART	PRICE	PART	PRICE
against corrosion.	38mm	FSD38	£2.39	FST38	£2.48
Supplied with 19mm sealing washers.	50mm	FSD50	£2.63	FST50	£2.69
Easy to fasten with nut driver .	70mm	FSD70	£2.99	N/A	N/A
	75mm	N/A	N/A	FST75	£2.89



15mm SpeedFit SINGLES **PACKS** PRODUCT SINGLE SINGLE **PACK** Qty **PACKS** 15mm 3Mtr Pipe SFP13 £3.65 SFPB13 20 f67.19 SFPB125 15mm 25Mtr Pipe Coil SFP125 f31.99 £236.36 SFSC1 £11.10 15mm Straight Connector £1.24 SFSCB1 10 15mm Equal Elbow SFEE1 £1.47 SFEEB1 10 £13.26 15mm Equal Tee SFET1 £2.12 SFETB1 5 £9.58 15mm Pipe Inserts SFSS1 £0.26 SFSSB1 50 £11.53 15mm Appliance Tee SFAT1 £6.13 SFATB1 £28.49 SEPSV1 15mm Service Valve f4.78 SFPSVR1 f22.19 22mm SpeedFit SFP23 £6.88 SFPB23 20 £132.84 22mm 3Mtr Pipe 22mm 25Mtr Pipe Coil SFP225 £65.98 SFPB225 £354.60 22mm Straight Connector SFSC2 £2.19 SFSCB2 5 £10.58 5 £10.90 22mm Equal Elbow SFEE2 £2.35 SFFFR2 22mm Equal Tee SFET2 £3.57 SFFTB2 f14.62 22mm Pipe Inserts SESS2 £0.52 SESSB2 25 f11.13 15-22mm Straight Reducer SERC f3.91 **SFRCB** f16.91

JG Speedfit is a push-fit system suitable for the plumbing of domestic hot and cold water services and central heating applications, including pressurised and combi systems.

The System is approved by the Water Regulations Advisory Scheme. Speedfit 'PEM' fittings and PEX and Polybutylene

Barrier Pipe are Kitemarked to BS7291 Parts 1, 2 and 3 Class S Licence No KM39767.

Performance specifications are well within those required for most central heating and water supply systems including:

- Mains fed and indirect cold water systems
- Vented and unvented hot water systems
- Vented central heating systems
- Sealed central heating systems provided temperatures and pressures comply with BS7291 Parts 1, 2 and 3 Class S
- Underfloor heating

Extensive tests have shown that Speedfit products will withstand temperatures and pressures well in excess of normal working conditions.

Speedfit should be installed to conform with good plumbing practice.

	operant should be instanced to sometime that Book plants in B practices						
	PRODUCT	SING	SLES				
	PRODUCT	PART No	PRICE				
	15mm Double Check Valve	SFDCS1	£9.68				
	15mm x 1/2" Straight Tap Connector	SFST1	£2.62				
	15mm x 3/4" Straight Tap Connector	SFST13	£2.86				
	22mm x 3/4"Straight Tap Connector	SFST2	£3.36				
	15mm x 1/2" Bent Tap Connector	SFBTC1	£3.24				
	15mm x 1/2" 300mm Flex Tap Connector	SFTC13	£5.13				
)	15mm x 3/4" 300mm Flex Tap Connector	SFTC133	£6.49				
	22mm x 1/2" 300mm Flex Tap Connector	SFTC23	£7.99				
	Standard Pipe Cutter	SFPC	£27.98				

COPPER PLUMBING

NEWI 15 & 22mm Copper Pipe, Fittings & Accessories

Stocked At Our Gillingham Branch National Delivery Available

Manufactured to BS EN 1254-1:1998 Copper end feed and solder ring fittings (also known by the trademarked name Yorkshire fittings) are available from stock in sizes 15mm & 22mm. These fittings are suitable for use in solder joints with copper tube to manufactured to EN1057. Our comprehensive range of high quality copper end feed and solder ring fittings are for use in hot and cold water plumbing and heating systems. All our Solder Ring Fittings are LEAD FREE pre-soldered capillary connectors for joining copper pipes. These are ideal when fitting in confined spaces and where single handed fitting is required.

RODUCT	15mi	m	22mi	m
.05001	PART No	PRICE	PART No	PRICE
Л Copper Tube	VCT31	£5.80	VCT32	£11.49
Deg Copper End Feed	VEF145	£0.25	VEF245	£0.64
leg Bend Copper Solder Ring	VSR145	£0.59	VSR245	£1.19
eg Copper End Feed	VEF190	£0.19	VEF290	£0.59
eg Bend Copper Solder Ring	VSR190	£0.46	VSR290	£1.19
pper Olive	VCO1	£0.19	VCO2	£0.24
oupler Copper End Feed	VEFCO1	£0.15	VEFCO2	£0.36
	VSRCO1	£0.35	VSRCO2	£0.79
upler Copper Solder Ring				
ual T Copper End Feed	VEFT1	£0.42	VEFT2	£0.99
al T Solder Ring	VSRT1	£0.84	VSRT2	£1.99
k Lock Pipe Clip	VPC1	£0.09	VPC2	£0.12
ddle Clip Copper	VSC1	£0.17	VSC2	£0.23
2" Tap Connector Copper End Feed	VEFTC112	£0.69	N/A	
2" Tap Connector Copper Solder Ring	VSRTC112	£1.89	N/A	
" Tap Connector Copper End Feed	VEFTC134	£1.19	VEFTC234	£1.29
4" Tap Connector Copper Solder Ring	VSRTC134	£2.99	VSRTC234	£2.69

NEW! 15 & 22mm Brass Compression Fittings

Gillingham Branch National Delivery Available

Manufactured to BS EN 1254-2:1998 Compression fittings are available from stock in sizes 15mm & 22mm.

These fittings are suitable for use when creating joints with copper tube to EN1057 and are ideal where the use of flames is not possible or permitted. Compression fittings offer a quick and convenient way to build systems or carry out emergency repairs when the

use of soldered	inints is	+	nassibla	
use of soldered	joints is	ποι	possible.	

PRODUCT	15mr	m	22mm	
PRODUCT	PART No	PRICE	PART No	PRICE
3M Copper Tube	VCT31	£5.80	VCT32	£11.49
90Deg Brass Compression Fitting	VBC190	£0.99	VBC290	£1.92
Coupler Brass Compression Fitting	VBCCO1	£0.99	VBCCO2	£1.59
End Cap Brass Compression Fitting	VBCEC1	£0.79	VBCEC2	£1.19
Equal T Brass Compression	VBCET1	£1.49	VBCET2	£2.89
1/2" Tap Connector Brass Compression	VBCTC112	£1.29	N/A	N/A
3/4" Tap Connector Brass Compression	VBCTC134	£1.69	VBCTC234	£2.99
22mm - 15mm Reducing Coupler Brass	N/A	N/A	VBCCO21	£1.79
22mm x 22mm x 15mm Reducing T	N/A	N/A	VBCRT221	£2.39
Brass Stop Cock	VBCSC1	£3.79	VBCSC2	£5.99
CU Red-Blue L B V	VBCRBV1	£3.99	VBCRBV2	£5.29
Isolating Valve Brass Compression	VBCIV1	£1.29	VBCIV2	£3.29
Tank Connector Brass Compression	VBCTC1	£1.69	VBCTC2	£2.79
Copper Olive	VCO1	£0.19	VCO2	£0.24

	PRODUCT	PART No	PRICE
1	PTFE Tape	VPTFE	£0.49
	PTFE Gas Tape	VPTFEG	£0.89
	250gram Real Solder Leaded	VSL25	£4.95
	500gram Real Solder Leaded	VSL50	£7.49
	250gram Real Solder Lead Free	VSLF25	£11.49
P	500gram Real Solder Lead Free	VSLF50	£17.99
O	200gram Steel Wool	VSW20	£2.99
	3 - 22mm Standard Copper Pipe Cutter	VPCS	£2.49
	3 - 30mm Standard Copper Pipe Cutter	VPCL	£3.99
	Auto Start Blow Torch EN417 Connection	VASBT	£19.99
1	350G Butane Gas Cartridge	VBG35	£5.99
n	399G Butane Gas Cartridge CGA600	VBG39	£14.99
	Fixed Basin Wrench	VFBW	£2.49
	Adjustable Basin Wrench	VABW	£4.29

Cant Find the item you require? CALL US more items held in stock

SOLVENT WASTE PIPE

BLACK & WHITE SOLVENT WASTE 32mm 40mm & 50mm

Stocked At Our Gillingham Branch National Delivery Available



At CsA we are always adding products to our range and in this

latest catalogue edition we are excited to bring you 32mm 40mm & 50mm Solvent waste pipe and fittings in **BLACK & WHITE**.

This easy to assemble product range that requires only the most basic of tools gives you a bond in seconds. The end result is a perfect seal and professional finish to every job.

Solvent Cement waste systems give that solid connection avoiding the problem of moving pipes and joints that can come apart resulting in unwanted floods.

All our waste products are manufactured to the following British Standards

BS 5255:1989

BS 4514:1983

BS 3943:1988

BS EN 1451:2000

and BBA approved



PRODUCT	32m	m	40mr	n	50m	m	
PRODUCT	PART No	PRICE	PART No	PRICE	PART No	PRICE	
3M Long Pipe	WGP33*	£2.99	WGP43*	£3.77	WGP53*	£5.17	
Coupler	WG3C*	£0.64	WG4C*	£0.75	WG5C*	£1.07	
90° Bend	WG3B90*	£0.64	WG4B90*	£0.75	WG5B90*	£1.07	
92.5° Bend	WG3B92*	£0.64	WG5B92*	£0.75	WG5B92*	£1.07	
135° Bend	WG3B13*	£0.64	WG4B13*	£0.75	WG5B13*	£1.07	
90° T Branch	WG3T*	£0.96	WG4T*	£0.96	WG5T*	£1.61	
135° Y Branch	WG3Y*	£0.96	WG4Y*	£1.07	WG5Y*	£1.61	
Pipe Clip / Bracket	WG3PC*	£0.42	WG4PC*	£0.49	WG5PC*	£0.64	0
Access Plug	WG3AP*	£0.64	WG4AP*	£0.75	WG5AP*	£1.07	

Replace ALL asterisks * with colour code WHITE = WH / BLACK = BK





PRODUCT	PART No	PRICE	
Solvent Cement 125ml	WGSC12	£2.49	PIC CEMENT ACMORPHISM
Solvent Cement 250ml	WGSC25	£4.49	PVC CEMENT
40-32mm Reducer	WGR43	£0.59	
50-32mm Reducer	WGR53	£0.79	
50-40mm Reducer	WGR54	£0.79	

Cant Find the item you require? CALL US more items held in stock

For a full range of tools, screws, fixings and sealants see pages 89—97

110mm

Soil pipe and fittings using Forsheda Seals to ensure ease of installation and a long life all made to British Standards





110mm Soil Pipe and Fittings are compatible with

all standard 110mm soil and underground

systems in the UK. Kalsi 110mm Soil waste system compliments our 110mm underground system and our 32mm, 40mm and 50mm solvent weld waste system. The complete system consists of extruded pipe sections and



injection moulded fittings and provides an efficient way to convey sanitary waste from all types of buildings. The components in these systems enable the construction of Soil and Waste installations complying with the requirements of BS EN 12056-2:2000, and with The Building Regulations 2002. Building Standards (Scotland) Regulations 1990.

Building Regulations (Northern Ireland) 1990

WASTE ADAPTOR ACCESSORIES							
110mm Strap On Boss	WSSOB	£3.77					
32mm Rubber Waste Adaptor	WSRA32	£2.80					
40mm Rubber Waste Adaptor	WSRA40	£2.91					
50mm Rubber Waste Adaptor	WSRA50	£3.01					
4" Clay to 110mm PVC Coupler	WU44CP	£5.93					
4" Cast Iron to 110mm PVC	WS44CIP	£5.93					



PRODUCT	PART No	PRICE	
3M Long Pipe Plain	WS30P	£12.41	
3M Long Pipe Single Socket	WS30S	£12.95	
Coupler Double Socket	WSCD	£3.77	
92.5° Bend Single Socket	WSB92S	£5.39	
92.5° Bend Double Socket	WSB92D	£5.93	d
92.5° Access Bend Double Socket	WSAB9	£16.73	١
135° Bend Single Socket	WSB13S	£5.39	
135° Bend Double Socket	WSB13D	£6.04	
0—90° Adjustable Bend	WSABD	£14.57	
92.5° Branch Double Socket	WST92D	£8.09	•
92.5° Branch Triple Socket	WST92T	£8.63	
135° Branch Double Socket	WSY13D	£8.09	
135° Branch Triple Socket	WSY13T	£8.63	
92.5° Access Branch Triple Socket	WSAT92T	£16.73	
92.5 Double T Branch	WSDT92	£43.15	
110mm Soil Pipe Bracket	WSPB	£1.61	
110mm Soil Pipe Vent Cowl	WSVC	£4.85	



Cant Find the item you require?
CALL US more items held in stock

BS 3943:1988: Specification for plastic waste traps. BS 4514:1983: Specification for unplasticised PVC soil and ventilating pipes, fittings and accessories. BS EN 1451:2000 Plastics piping systems for soil and waste discharge within the building structure – polypropylene. BS 5255:1989: Specification for thermoplastics waste pipe and fittings.

110mm UNDERGROUND

110mm Underground drainage pipe and fittings using Forsheda Seals to ensure ease of installation and all made to BS standards

110mm Underground Pipe and Fittings are compatible with all standard 110mm soil and underground systems in the UK. Kalsi 110mm Underground systems compliments our 110mm soil and our 32mm, 40mm and 50mm solvent weld waste system. The complete system consists of extruded pipe sections and injection moulded fittings and provides an efficient way to convey sanitary waste from all types of buildings.

The components in these systems enable the construction of Soil and Waste installations complying with the requirements of BS EN 12056-2:2000, and with The Building Regulations 2002. Building Standards (Scotland) Regulations 1990. Building Regulations (Northern Ireland) 1990

PRODUCT	PART No	PRICE	
3M Long Pipe Single Socket	WU30S	£7.94	
6M Long Pipe Single Socket	WU60S	£18.89	
Coupler Double Socket	WUCD	£2.15	
Slip Coupler Double Socket	WUSCD	£2.15	
15° Bend Single Socket	WUB1S	£3.23	
15° Bend Double Socket	WUB1D	£3.66	V
30° Bend Single Socket	WUB3S	£3.23	
30° Bend Double Socket	WUB3D	£3.66	
45° Bend Single Socket	WUB4S	£3.23	
45° Bend Double Socket	WUB4D	£3.66	
87.5° Bend Single Socket	WUB8S	£3.23	
87.5° Bend Double Socket	WUB8D	£3.66	







Cant Find the item you require?
CALL US more items held in stock

Manufactured to BS EN 1401-1: Plastic piping systems for 1998 (SN4) non-pressure underground drainage and sewerage. PVCu - Part 1: Specifications for pipes, fittings and system. BS4660: 1989 Specification for plasticized. PVC pipes and fittings of sizes 110mm for below ground drainage. BS5481: 1997 (1989) Specification for plasticized. PVC pipes and fittings for gravity

110mm Underground drainage pipe and fittings using Forsheda Seals to ensure ease of installation and all made to BS standards

With a selection of fittings covering most applications including drainage chamber bases, risers and drain covers. Compatible with our range of soil and solvent waste systems to give you a complete range of products. The components in these systems enable the construction of Soil and Waste installations complying with the requirements of BS EN 12056-2:2000, and with The Building



PRICE

£9.17

£10.25

£9.17

£9.17

£10.79

£9.71

£14.57

f3.77

£2.15

PART No

WUSH

WUIH

WUPERG

WUBIRG

WULT

WUIRPT

WUARE

WUAP

WUSP

Regulations 2002. Building Standards (Scotland) Regulations 1990. Building Regulations (Northern Ireland) 1990 .



PRODUCT	PART No	PRICE	
320mm Chamber Base 185mm Invert	WU32CB	£18.35	
320mm Raising Piece 140mm	WU32RP	£10.79	-
320mm Round Plastic Cover & Frame	WU32RC	£18.35	
320mm Square Plastic Cover & Frame	WU32SC	£22.67	(
470mm Chamber Base 225mm Invert	WU47CB	£34.55	
470mm Raising Piece 235mm	WU47RP	£14.57	
470mm Round Plastic Cover & Frame	WU47RC	£20.51	
470mm Square Plastic Cover & Frame	WU47SC	£35.63	
600x450 Block Paving Manhole Cover	WUMHC	£42.11	1
1ltr Soluble Lubricant	WUSL1	£8.63	
4" Clay to 110mm PVC Coupler	WU44CP	£5.93	
4" Cast Iron to 110mm PVC	WS44CIP	£5.93	



Cant Find the item you require? CALL US more items held in stock

PRODUCT

Low Trap

Access Plug

Socket Plug

Square Hopper

Integral Hopper

Plain Bottle Gully

Low Back P Trap

Back Inlet Roddable Gully

Aluminium Rodding Eye

Manufactured to BS EN 1401-1: Plastic piping systems for 1998 (SN4) non-pressure underground drainage and sewerage. PVCu - Part 1: Specifications for pipes, fittings and system. BS4660: 1989 Specification for plasticized. PVC pipes and fittings of sizes 110mm for below ground drainage. BS5481: 1997 (1989) Specification for plasticized. PVC pipes and fittings for gravity sewers.

GUTTERING

Four guttering systems available, ranging from low cost 112mm for garden buildings to high capacity for large roofs, and elegant Square and Ogee profiles for house renovations.



Width: 114mm $(4^{1}/_{2}")$

Depth: 57mm (2 1/4")

BS EN 607

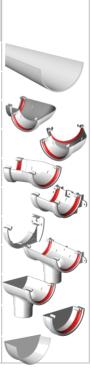
HALF ROUND

Width: 112mm (4 ³/₈") Depth: 52mm (2 ¹/₁₆")

BS EN 4576

BLACK-WHITE-BROWN-ANTHRACITE

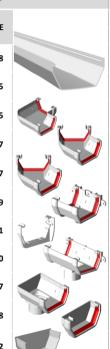
		COLO	UR/PART		
PRODUCT	BLACK	WHITE	BROWN	ANTHRACITE GREY	PRICE
Gutter 2M Long	GR20BK	GR20WH	GR20BR	GR20AG	£3.08
Gutter 4M Long	GR40BK	GR40WH	GR40BR	GR40AG	£5.45
90° Angle	GR9BK	GR9WH	GR9BR	GR9AG	£2.15
135° Angle	GR35BK	GR35WH	GR35BR	GR35AG	£2.76
150° Angle	GR50BK	GR50WH	GR50BR	N/A	£2.86
Joint Bracket	GRJBBK	GRJBWH	GRJBBR	GRJBAG	£1.53
Support Bracket	GRSBBK	GRSBWH	GRSBBR	GRSBSAG	£0.71
Running Outlet	GRROBK	GRROWH	GRROBR	GRROAG	£1.80
Stopend Outlet	GRSOBK	GRSOWH	GRSOBR	GRSOAG	£2.77
Stopend External	GRSEBK	GRSEWH	GRSEBR	GRSEAG	£1.18
Stopend Internal	GRSIBK	GRSIWH	GRSIBR	GRSIAG	£1.02



SQUARE

BLACK - WHITE - BROWN

PRODUCT	C	PRICE			
PRODUCI	BLACK	WHITE	BROWN	PRICE	
Gutter 2M Long	GS20BK	GS20WH	GS20BR	£3.08	
Gutter 4M Long	GS40BK	GS40WH	GS40BR	£5.45	
90° Angle	GS9BK	GS9WH	GS9BR	£2.15	
135° Angle	GS35BK	GS35WH	GS35BR	£2.87	
150° Angle	GS50BK	GS50WH	GS50BR	£2.97	
Joint Bracket	GSJBBK	GSJBWH	GSJBBR	£1.59	
Support Bracket	GSSBBK	GSSBWH	GSSBBR	£0.71	
Running Outlet	GSROBK	GSROWH	GSROBR	£1.80	
Stopend Outlet	GSSOBK	GSSOWH	GSSOBR	£2.77	1
Stopend External	GSSEBK	GSSEWH	GSSEBR	£1.18	
Stopend Internal	GSSIBK	GSSIWH	GSSIBR	£1.02	1



FOR DOWN PIPES SEE PAGE 48

FULL-FLO

Width: 116mm (4 9/16") Depth: 77mm (3 ¹/₁₆")

BLACK - WHITE-ANTHRACITE

BSEN 607

HIGH	CAP	ACI	TY

	COLOUR / PART				
PRODUCT	BLACK	WHITE	ANTRACITE GREY	PRICE	
Gutter 4m Long	GF40BK	GF40WH	GF40AG	£9.74	di
90° Angle	GF9BK	GF9WH	GF9AG	£3.18	
135° Angle	GF35BK	GF35WH	GF35AG	£3.34	
Gutter Joint Bracket	GFJBBK	GFJBWH	GFJBAG	£2.56	
Running Outlet	GFROBK	GFROWH	GFROAG	£3.58	
Stopend External	GFSEBK	GFSEWH	GFSEAG	£1.74	
Stopend Internal	GFSIBK	GFSIWH	GFSIAG	£1.38	
Fascia Bracket	GFSBBK	GFSBWH	GFSBAG	£1.02	



+ DOWN PIPES SEE PAGE 48

+ ACCESSORIES & FITTINGS SEE PAGE 50

OGEE

Width: 135mm (5 5/16") Depth: 77mm (3 1/16") **BSEN 607**

BLACK - WHITE - CARAMEL

HIGH CAPACITY

PRODUCT	COLOUR/ PART			PRICE
PRODUCT	BLACK	WHITE	CARAMEL	PRICE
Gutter 4m Long	GO40BK	GO40WH	GO40CM	£10.29
90° Angle	GO9BK	GO9WH	GO9CM	£3.90
135° Angle	GO35BK	GO35WH	GO35CM	£4.10
150° Angle	GO50BK	GO50WH	GO50CM	£4.26
Gutter Joint Bracket	GOJBBK	GOJBWH	GOJBCM	£2.66
Running Outlet	GOROBK	GOROWH	GOROCM	£3.80
Stopend Outlet	GOSOBK	GOSOWH	GOSOCM	£3.89
Stopend External	GOSEBK	GOSEWH	GOSECM	£1.91
Stopend Internal	GOSIBK	GOSIWH	GOSICM	£1.49
Fascia Bracket	GOSBBK	GOSBWH	GOSBCM	£1.02

GUTTER SYSTEMS

DOWN PIPE

Round and Square Down Pipes, in a range of colours, compatible with our range and other manufacturers guttering systems.



ROUND PIPE

Diameter: 68mm (2 11/16")
BSEN 12200

BLACK - WHITE - BROWN-ANTHRACITE

	PART NUMBER					
PRODUCT	BLACK	WHITE	BROWN	ANTHRACITE GREY	PRICE	
Pipe 2.7m Long	GRP27BK	GRP27WH	GRP27BR	GRP27AG	£4.07	
Pipe 4m Long	GRP40BK	GRP40WH	GRP40BR	GRP40AG	£6.13	
Pipe 5.5m Long	GRP55BK	GRP55WH	GRP55BR	GRP55AG	£9.22	
Pipe Connector	GRPCBK	GRPCWH	GRPCBR	GRPCAG	£1.02	
Pipe Bracket	GRPBBK	GRPBWH	GRPBBR	GRPBAG	£0.81	
Pipe Bend 92½°	GRPB9BK	GRPB9WH	GRPB9BR	GRPB9AG	£2.14	
Pipe Bend 112½°	GRPB2BK	GRPB2WH	GRPB2BR	GRPB2AG	£1.64	T
Shoe Outlet Spout	GRPSBK	GRPSWH	GRPSBR	GRPSAG	£1.73	
Pipe Branch 112½°	GRPYBK	GRPYWH	GRPYBR	GRPYAG	£3.86	
Shallow Offset Bend	GRPOBK	GRPOWH	GRPOBR	N/A	£2.76	
Rainwater Head	GHBK	GHWH	GHBR	GHAG	£5.55	A

SQUARE PIPE

Square Size 65mm (2 ⁹/₁₆") BSEN 12200

BLACK - WHITE - BROWN - CARAMEL

PRODUCT		PART NUMBERS			
PRODUCI	BLACK	WHITE	BROWN	CARAMEL	PRICE
Pipe 2.7m Long	GSP27BK	GSP27WH	GSP27BR	GSP27CM	£4.07
Pipe 4m Long	GSP40BK	GSP40WH	GSP40BR	GSP40CM	£6.13
Pipe 5.5m Long	GSP55BK	GSP55WH	GSP55BR	GSP55CM	£9.22
Pipe Connector	GSPCBK	GSPCWH	GSPCBR	GSPCCM	£1.02
Pipe Bracket	GSPBBK	GSPBWH	GSPBBR	GSPBCM	£0.81
Pipe Bend 92½°	GSPB9BK	GSPB9WH	GSPB9BR	GSPB9CM	£2.15
Pipe Bend 112½°	GSPB2BK	GSPB2WH	GSPB2BR	GSPB2CM	£1.64
Shoe Outlet Spout	GSPSBK	GSPSWH	GSPSBR	GSPSCM	£1.73
Pipe Branch 112½°	GSPYBK	GSPYWH	GSPYBR	GSPYCM	£3.86
Shallow Offset Bend	GSPOBK	GSPOWH	GSPOBR	N/A	£2.76
Rainwater Head	GHBK	GHWH	GHBR	GHCM	£5.55

CAST IRON EFFECT GUTTER & PIPE

CAST IRON EFFECT GUTTERING

This unique Cast Iron effect guttering system has been designed to provide you with the authentic look and feel of traditional gutters, using long-lasting uPVC. The mottled effect finish helps to maintain the look and feel of



period properties while allowing you to benefit from the low maintenance, fitter-friendly materials available today.



Whilst there is a continuing emphasis on building energy efficient homes, the external design and detailing of many new build developments remains traditional. Cast iron style guttering offers specifiers and property developers the ideal solution for a stylish traditional look giving homeowners a low maintenance long lasting system. The range also allows builders and renovators of period properties the option to update with modern

materials without losing the charm and appeal of authentic features.



The Freeflow rainwater system is co-extruded with a white interior to reduce heat absorption and expansion of gutters and



features long-life advanced red compressible seals for ease of fitting and water-tight joints to ensure a leak-free performance.

This high quality product is also available in high capacity 116mm Full-Flo, Please contact us to request a quotation and lead times.

HALF ROUND CAST EFFECT

Width: 112mm (4 ⁶/₁₆")

Depth: 52mm (2 ¹/₁₆")

PRODUCT	BLACK	PRICE	
Gutter 4M Long	GR40CE	£19.99	
90° Angle	GR9CE	£8.99	
135° Angle	GR35CE	£9.99	
Joint Bracket	GRJBCE	£5.99	۲ =
Support Bracket	GRSBCE	£1.49	
Running Outlet	GRROCE	£8.99	
Stopend Outlet	GRSOCE	£9.99	
Stopend External	GRSECE	£4.99	
Pipe 2.7m Long	GRP27CE	£19.99	
Pipe 5.5m Long	GRP55CE	£34.99	
Pipe Clip	GRPBCE	£7.80	
Pipe Clip Collar	GRPCCE	£9.99	
Pipe Bend 92½°	GRPB9CE	£10.49	
Pipe Bend 112½°	GRPB2CE	£10.99	
Shoe Outlet Spout	GRPSCE	£12.99	
Pipe Branch 112½°	GRPYCE	£16.99	

ANGLE

PIPE BEND

92.5°/112.5° —PIPE BRANCH

FIXING BRACKET

RAINWATER

GUTTER ACCESSORIES

HEDGEH & G STOPS GUTTER CLUTTER!

- Prevents gutters from blocking
- Simple, quick and easy to fit
- Durable will last for years
- Flexible to fit all shapes and bends of guttering
- Compatible with almost every type of gutter

 100mm

PRODUCT	PART	PRICE
BLACK 4M Hedgehog	GHHBK	£16.79
BROWN 4M Hedgehog	GHHBR	£16.79
WHITE 4M Hedgehog	GHHWH	£16.79
Holding Clip (Single)	GHHGC1	£0.63
Holding Clips (20 Pack)	GHHGC20	£9.40



is the colour of the brush.



GUTTER & PIPE ADAPTORS

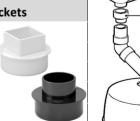
PRODUCT	BLACK	WHITE	BROWN	PRICE
SQUARE to ROUND PIPE ADAPTOR	GSRPABK	GSRPAWH	GSRPABR	£2.10
SQUARE to HALF ROUND GUTTER ADAPTOR	GSRABK	GSRAWH	GSRABR	£5.25
OGEE to SQUARE GUTTER ADAPTOR	GOSABK	GOSAWH	GOSABR	£7.34
OGEE to HALF ROUND GUTTER ADAPTOR	GORABK	GORAWH	GORABR	£7.34

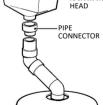


Fits inside standard 110mm Underground & Soil Sockets

PRODUCT	PART	PRICE	
68mm ROUND to 110mm CONNECTOR WHITE	WURPAWH	£3.99	
68mm SQUARE to 110mm CONNECTOR WHITE	WUSPAWH	£3.99	
68mm ROUND to 110mm CONNECTOR BLACK	WURPABK	£3.99	
68mm SQUARE to 110mm CONNECTOR BLACK	WUSPABK	£3.99	

+ 10 YEAR GUARANTEE ON GUTTERING & PIPE





GUTTER

RUNNING OUTLET

JOINT/SUPPORT

FASCIA & SOFFIT THE BASICS



CAP-OVER or FULL REPLACEMENT?

10mm Thick boards are for capping over existing timber boards

These must be in good condition and any mild damage or rot should be treated first with a very high grade wood preservative. Before capping, check the Roof Felt has a sufficient overhang to reach the top of the new UPVC board as well as the existing timber one. Over Felt Replacement sections should be fitted to cover the gap.



18mm Thick boards are for use on New builds and for full replacement on existing buildings

Timber sub-structures should first be examined for damage and rot, which should be treated with a high grade wood preservative or in severe cases cut out and new timber sections scarfed in.

Freefoam LIFETIME Guarantee

FASCIA & SOFFIT FIXINGS

FIXINGS Use colour-matching plastic headed pins and nails to fix boards into place.

CENTRES Fixing Centers vary, but should never exceed 600mm for white boards, 300mm for black boards and 400mm for other colour and wood grain boards.

For more detailed information please visit the product page and click on the specifications tab on our website www.cabp.co.uk

FURTHER INFORMATION ON FASCIA & SOFFIT

Roof Ventilation should be considered, either by using Vented Soffit boards, Vent Disks or Over Fascia Vents. See pages 52, 53 and 62.

Plastic headed pins and nails should be used to fix the boards in place fixing centers vary, but should not exceed 600mm for white boards-

we supply colour-matching heads See page 62 for all colours.

Gable end covers can be made by cutting a wide Capping board to size. Use a 400mm or 600mm board, and fix into position. See page 52



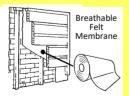
CLADDING THE BASICS



PREPARING WALLS FOR CLADDING

Cladding boards should be fixed horizontally over timber battens,

CENTRES set at a maximum of **400mm apart** upon the host wall. To protect the battens, a breathable membrane must be lightly tacked over the entire area before the cladding is fitted on top.



For more detailed information please visit the product page and click on the specifications tab on our website www.cabp.co.uk

FIXING CLADDING BOARDS

Begin at the bottom of the host wall by fixing Starter Trims with Barb Nails through the back of the trim, ensuring the cladding board is located inside the Starter Trim so the fixings will be hidden by the overlap of boards.

At the sides and corners, fix Edge Trims/ Corner Trims as required. Fix any External Corners as you progress upwards, to allow for some movement when fitting the boards into place.

Allow a 5mm gap at each end of the board as they are designed to expand and contract with

Allow a 5mm gap at each end of the board as they are designed to expand and contract with weather changes so it is important they are cut with some space allowance, which will be covered by the finishing trims.

When fitting the last board, It is likely its depth will need to be altered to fit into the available space, and depending on how much board is trimmed away it may be necessary to fix an additional batten behind to ensure it sits correctly. The last board must fit so it pushes up inside the trim's top edge and also sits correctly on the cladding board below.

WHITE CAP-OVER & REPLACEMENT FASCIA

Freefoam

10mm CAP-OVER/REVEAL LINER FASCIA BOARD

LENGTH	2.5M		5.0M		
WIDTH 🔻	PART	PRICE	PART	PRICE	t
150mm (5 7/8")	LC215WH	£4.90	LC515WH	£9.08	
175mm (6 7/8")	LC217WH	£6.36	LC517WH	£11.81	
200mm (7 7/8")	LC220WH	£8.67	LC520WH	£14.73	
225mm (9")	LC222WH	£9.25	LC522WH	£15.82	
250mm (9 7/8")	LC225WH	£10.29	LC525WH	£18.00	i
300mm (11 _{3/4} ")	LC230WH	£12.72	LC530WH	£22.37	
400mm (15 3/4")	LC240WH	£16.77	LC540WH	£30.56	ı
605mm*(23 13/16")	LC260WH	£27.77	LC560WH	£49.67	*

For covering existing timber fascia boards that are in adequate condition.




605mm Boards Are Double Lipped

18mm FULL REPLACEMENT FASCIA BOARD

LENGTH	>	2.5M		5.0M		For fully replacing fascia boards (new-builds and restoration
WIDTH	_	PART	PRICE	PART	PRICE	projects).
150mm	(5 7/8")	LF215WH	£9.27	LF515WH	£18.19	
175mm	(6 7/8")	LF217WH	£12.55	LF517WH	£22.92	
200mm	(7 7/8")	LF220WH	£14.18	LF520WH	£26.19	
225mm	(9")	LF222WH	£16.91	LF522WH	£29.47	
250mm	(9 7/8")	LF225WH	£17.46	LF525WH	£31.65	
300mm	(11 3/4")	LF230WH	£24.01	LF530WH	£44.75	10
410mm *	(16 ⁹ / ₆₄ ")	LF240WH	£30.01	LF540WH	£52.40	* 410mm Boards Are Double Lipped

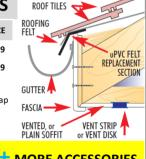
TRIMS FOR 10 & 18mm BOARDS

DESCRIPTION	PART	PRICE
Centre Joint	LCJ3WH	£1.99
90° Internal Corner	LCI93WH	£2.05
90° External Corner	LCC93WH	£2.10
135° External Corner	LCC33WH	£3.70
135° Internal Corner	LCI33WH	£3.70
600mm Double Ended Centre	LCJ6WH	£4.23
600mm Double Ended Corner	LCC96WH	£4.19
300mm Large End Cap	LCECWH	£2.49
Fascia (Apex) Finial	LCFWH	£3.87
Decorative Moulding	LCDMWH	£9.96









MORE ACCESSORIES & FIXINGS

SEE PAGE 62

+ 50 YEAR GUARANTEE ON WHITE BOARDS

the fascia board.



Large End Cap

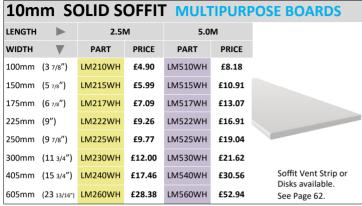
Decorative Moulding

Fascia (Apex) Finial

90°Int. Corner Corner

135°Ext.





TRIMS LENGTH		>	2.5	м	5.0M	
	DESCRIPTION	7	PART	PRICE	PART	PRICE
For 10mm	J Trim (Edge Trim)		LH2JWH	£2.94	LH5JWH	£5.34
Boards in	H Trim (Joiner strip)		LH2HWH	£3.48	LH5HWH	£6.50
White	F Trim (Corner Finishing Trir	m)	LH2FWH	£3.48	LH5FWH	£6.50
	Y Trim (External Corner)		LH2YWH	£5.41	LH5YWH	£9.77

F-Trim

FIXINGS & ACCESSORIES SFF PAGE 62

H Trim

J Trim



Y-Trim

10mm VENTED SOFFIT PROVIDES VENTILATION								
LENGTH		2.51	И	5.0	М			
WIDTH	\blacksquare	PART	PRICE	PART	PRICE			
100mm ((3 7/8")	LV210WH	£8.18	LV510WH	£14.73	IIII.		
150mm ((5 _{7/8} ")	LV215WH	£9.82	LV515WH	£18.53	Millim.		
175mm ((6 _{7/8} ")	LV217WH	£10.91	LV517WH	£20.19	IIIIIIII.		
225mm ((9")	LV222WH	£13.09	LV522WH	£24.56	Alllin		
250mm ((9 7/8")	LV225WH	£15.27	LV525WH	£27.80			
300mm ((11 3/4")	LV230WH	£16.91	LV530WH	£29.86	Insect mesh applied over the vents on the internal		
405mm ((15 3/4")	LV240WH	£20.59	LV540WH	£38.75	face		
605mm ((23 13/16")	LV260WH	£37.66	LV560WH	£68.77			
5M Roll Insect Mesh				LVM	£4.29			

10mm HOLLOW 'V' GROOVED HOLLOW SOFFIT BOARDS

LENGTH		2.5M		5.0		
WIDTH	\blacksquare	PART	PRICE	PART	PRICE	
100mm (3 7/	8")	LH210WH	£3.92	LH510WH	£6.87	-1777
300mm (11 s	s/4 ")	LH230WH	£5.78	LH530WH	£10.29	

16mm FLAT BOARD MULTIPURPOSE BOARDS

LENGTH		2.51	M	5.0	М
WIDTH	▼	PART	PRICE	PART	PRICE
150mm	(5 7/8")	LT215WH	£12.00	LT515WH	£21.28
200mm	(7 7/8")	LT220WH	£16.37	LT520WH	£29.47
250mm	(9 7/8")	LT225WH	£19.56	LT525WH	£36.57

OGEE FASCIA

Freefoom

BULLNOSE FASCIA



The **Oaee** fascia system is a traditional 's' curved style which includes the 10mm thick Cappit board and 18mm thick fascia board complete with corners and centre joints to give a neat stylish finish.

Corner Centre

The **Bullnose** fascia system is a traditional full curved style 18mm thick fascia board that can also be used for internal window sill, complete with corners, centre joints and end caps when using this product for an internal ceil.

10mm OGEE FASCIA CAPPING BOARD


LENGTH	2.51	2.5M		М
WIDTH _	PART	PRICE	PART	PRICE
150mm (5 7/8")	LE215WH	£7.63	LE515WH	£14.18
175mm (6 7/8")	LE217WH	£9.26	LE517WH	£16.37
200mm (7 7/8")	LE220WH	£10.29	LE520WH	£19.04
250mm (9 7/8")	LE225WH	£12.35	LE525WH	£23.46
300mm (11 _{3/4} ")	LE230WH	£15.27	LE530WH	£28.31

LENGTH		2.51	М	5.0M				
WIDTH	_	PART	PRICE	PART	PRICE			
150mm	(5 7/8")	LB215WH	£12.35	LB515WH	£21.28			
200mm	(7 7/8")	LB220WH	£16.37	LB520WH	£28.83			
250mm	(9 7/8")	LB225WH	£20.59	LB525WH	£36.02	B		
405mm	(15 3/4")	LB240WH	£32.74	LB540WH	£59.49			

18mm OGEE FASCIA REPLACEMENT BOARD

LENGTH >	2.51	M	5.0	м
WIDTH 7	PART	PRICE	PART	PRICE
150mm (5 7/8")	LG215WH	£13.09	LG515WH	£21.83
200mm (7 7/8")	LG220WH	£17.46	LG520WH	£29.47
250mm (9 7/8")	LG225WH	£20.73	LG525WH	£38.20

TRIMS FOR BULLNOS	SE FASO	CIA In
DESCRIPTION	PART	PRICE
300mm End Cap	LBECWH	£2.46
600mm Double-ended External Corner	LBC96WH	£3.81
600mm Double-ended Centre Joint	LBJ6WH	£3.81



TRIMS FOR OGEE BOARDS							
DESCRIPTION	PART	PRICE					
600mm Double-ended External Corner	LGC96WH	£4.36					
600mm Double-ended Centre Joint	LGJ6WH	£4.03					

Freefoam LIFETIME Guarantee

FOR PLAIN & VENTED SOFFIT BOARDS **SEE PAGE 53**

WOODGRAIN EFFECT FASCIA & SOFFIT

+ 10 YEAR GUARANTEE



Woodgrain effect boards are PVC foiled boards that come in 4 industry standard colours and available from stock. With a semi-gloss lightly textured finish these boards are made to Freefoam® high standards. Designed to cover or replace existing timber boards or for brand new installations these boards will give the look and feel of expensive real wood materials. Woodgrain products come with a

10 year manufacturers guarantee (details available online).

ROSEWOOD

IRISH OAK

LM230*

300mm (11 3/4")

Irish Oak Available To Order Call 01634 374444 For Prices

MAHOGANY MH **BLACK ASH** BA

10mm CAP-OVER FASCIA BOARD							
LENGTH	2.5M		5.0M				
WIDTH ▼	PART	PRICE	PART	PRICE			
150m (5 7/8")	LC215*	£14.73	LC515*	£28.38			
175m (6 7/8")	LC217*	£16.91	LC517*	£31.65			
200m (7 7/8")	LC220*	£20.19	LC520*	£37.11			
250m (9 7/8")	LC225*	£21.28	LC525*	£42.57			
400m (15 3/4")	LC240*	£33.29	LC540*	£64.41	40mm		

230 (3 //6 /	20225		20020		_			
400m (15 3/4")	LC240*	£33.29	LC540*	£64.41	40mm			
10mm SOLID SOFFIT MULITIPURPOSE BOARDS								
LENGTH	2.5	М	5.0M					
WIDTH ▼	PART	PRICE	PART	PRICE				
150mm (5 7/8")	LM215*	£15.82	LM515*	£28.38				
175mm (6 7/8")	LM217*	£16.91	LM517*	£31.65				
225mm (8 7/8")	LM222*	£21.28	LM522*	£39.29	STATE OF THE PARTY			

10mm HOLLOW 'V' GROOVED HOLLOW SOFFIT BOARDS							
LENGTH	>	2.51	м	5.0M			
WIDTH	\blacksquare	PART	PRICE	PART	PRICE	-15554-15544-1554	
300mm (11 3/4")	LH230*	£20.18	LH530*	£36.02		

LM530*

£27.83

£50.21

18mm FULL REPLACEMENT FASCIA BOARD								
LENGTH	•	2.51	М	5.0M				
WIDTH	\blacksquare	PART	PRICE	PART	PRICE			
150mm	(5 7/8")	LF215*	£19.10	LF515*	£34.93			
175mm	(6 7/8")	LF217*	£21.28	LF517*	£39.29			
200mm	(7 7/8")	LF220*	£23.46	LF520*	£43.66			
250mm	(9 7/8")	LF225*	£27.83	LF525*	£53.49			
400mm	(15 3/4")	LF240*	£43.12	LF540*	£85.15	40mm		

RW

SQUARE FASCIA ACCESSORIES								
ITEM	PART	PRICE						
300mm External Corner	LCC93*	£6.54						
300mm Centre Joint	LCJ3*	£6.50						
Fascia Finial	LCF*	£5.99	Corner Joint Centre Joint Finial					

TRIMS FOR 10mm BOARDS								
LENGTH		2.5	М	5.0M				
ITEM		PART	PRICE	PART	PRICE			
H Trim		LH2H*	£7.61	LH5H*	£11.83	II Trim	J Trim	
J Trim		LH2J*	£7.71	LH5J*	£12.35	H Trim	7 111111	
TOR COLOURED DIACTIC HEADED DING AND NAME SEE DAGE 63								

COLORMAX COLOUR RANGE

ANTHRACITE GREY







PALE GOLD

*PG **RAL 1013**

Replace asterisk * in the part number to specify colour

STORM GREY

*SG **RAI 7045**



10mm SQUARE CAPPIT BOARDS CAP-OVER BOARDS

LENGTH	2.5M		5.0M	
WIDTH 🔻	PART	PRICE	PART	PRICE
175mm (6 ⁷ / ₈ ")	LC217*	£12.00	LC517*	£21.28
200mm (7 7/8")	LC220*	£14.18	LC520*	£25.10
225mm (9)	LC222*	£15.27	LC522*	£26.74
410mm (15 ³ / ₄ ")	LC240*	£27.80	LC540*	£50.21

605mm (23' 5") Cappit Available to special

605mm Boards Are Double Lipped

18mm SQUARE FASCIA REPLACEMENT BOARDS

LENGTH	2.5	M	5M		
WIDTH 🔻	PART	PRICE	PART	PRICE	
150mm (5 7/8")	LF215*	£15.44	LF515*	£28.38	
175mm (6 ⁷ / ₈ ")	LF217*	£16.91	LF517*	£31.65	
225mm (9)	LF222*	£21.28	LF522*	£41.48	
250mm (9 7/8")	LF225*	£25.65	LF525*	£46.94	
410mm (15 ³ / ₄ ")	LF240*	£39.84	LF540*	£73.12	



TRIMS 300mm & 60		entre Apex oint Finial		
PRODUCT	PART	PRICE		
External Corner	LCC93*	£2.72		
Centre Joint	LCJ3*	£2.72	External Corner	90° Internal
90° Internal Corner	LCI93*	£3.27	Corner	Corner
Finial	LCF*	£5.45		
600mm Double Ended Centre	LCJ6*	£5.99	Double Ended	Double Ended
600mm Double Ended Corner	LCC96*	£5.99	Centre Joint	Corner

+ COLOURED PLASTIC HEADED PINS & NAILS SEE PAGE 62

COLORMAX COLOUR RANGE

10mm SOFFIT / MULTIPURPOSE FLAT BOARDS

LENGTH	2.5M		5.0M		
WIDTH	PART	PRICE	PART	PRICE	
150mm (5 ⁷ / ₈ ")	LM215*	£11.32	LM515*	£20.59	
200mm (7 ⁷ / ₈ ")	LM220*	£14.73	LM520*	£27.28	
250mm (9 7/8")#	LM225*	£19.56	LM525*	£35.47	# Only available in Grey
300mm (11 _{3/4} ")	LM230*	£29.86	LM530*	£46.34	
405mm (15 3/4")	LM240*	£33.29	LM540*	£59.73	

10mm HOLLOW 'V' GROOVED HOLLOW SOFFIT BOARDS

LENGTH		2.5	М	5	М
WIDTH		PART	PRICE	PART	PRICE
300mm (11	L 3/4")	LH230*	£12.00	LH530*	£21.62





Replace ALL asterisks * with letter code to specify colour

ANTHRACITE GREY	
*AG	



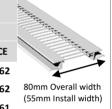
BROWN

PALE GOLD

*PG **RAL 1013**


Freefoon

VENTILATION STRIP FOR 10mm SOFFIT								
LENGTH >	2.5	М	5M					
COLOUR ▼	PART	PRICE	PART	PRICE				
BLACK	LHV2BK	£11.96	LHV5BK	£21.62				
BROWN	LHV2BR	£11.96	LHV5BR	£21.62				
ANTHRACITE GREY	LHV2AG	£16.33	LHV5AG	£31.61				



TRIMS FOR 10mm SOFFIT & CAPPIT BOARD

LENGTH		2.5	M	5	М
PRODUCT	\blacksquare	PART	PRICE	PART	PRICE
H Trim		LH2H*	£4.36	LH5H*	£7.63
J Trim		LH2J*	£3.27	LH5J*	£5.45



STORM GREY

*SG **RAL 7045** **+ COLOURED PLASTIC HEADED PINS & NAILS**

SEE PAGE 62

+ OTHER COLOURS AVAILABLE

Call for availability and cost

WHITE GLOSS CLADDING BOARDS FreeFoom



Gloss White 100mm V-Groove & 150mm Shiplap Cladding

uPVC Cladding is the best alternative to traditional wood cladding. This maintenance free product is perfect for todays busy life styles. No more rubbing down and painting. Freefoam's durable cladding products provide not only a decorative but also a protective facing on building exteriors, and act as an additional thermal insulation agent. We offer standard 'V' Groove and traditional Shiplap styles in white. The popular Fortex® textured cladding in a choice of styles,

sizes and colours can be seen on page 59. Woodgrain finished cladding is also available to special order. All cladding products come with related trims to ensure a neat and professional installation.

LIFETIME Guarantee



BREATHABLE FELT MEMBRANE 100gsm

1M wide x 20M

- * Highly Breathable
- * Easy-Trim Cutting Grid
- BBA Certificated no 10/4753
- * UV Stable (3 months exposure)
- * High Tensile and Tear Strength
- * Long Term Durability
- Multipurpose and Lightweight



PART	PRICE
LFM	£24.99

For fitting information please see page 51

V-GROOVE CLADDING

100mm cover width

2.5M			5.0M				
	PART	PRICE	PART	PRICE			
	LSV210WH	£5.45	LSV510WH	£9.77			
	IOINER & STARTER TRIM FOR V-GROOVE						

BUTT IOINT ISVIWH f0.99 3M STARTER TRIM **LSUSTWH** £5.49



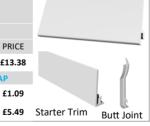
150mm cover width 2.5M PART PRICE LSS215WH

£7.20 LSS515WH £13.38 JOINER & STARTER TRIM FOR SHIPLAP **BUTT JOINT LSSJWH 3M STARTER TRIM** ISUSTWH

SHIPLAP CLADDING

5.0M

PART



Freefoam

2 Part H-Trim	2 Part Edge Trin

2 Part Corner Trim

FIXINGS BARB NAILS

Stainless Steel 30mm x 14g

PACK OF 25		вох о	X	
PART	PRICE	PART	PRICE	,
SN30	£1.02	SNB30	£5.14	

CLADDING TRIMS For V-GROOVE & SHIPLAP CLADDING

D2501 11011
3.0M Corner Trim
3.0M Edge Trim
3M H-Trim

DESCRIPTION



PRICE

PART

FOIT 170mm FEATHER EDGE

FORTEX is a range of innovative cladding products that merge the benefits of low-maintenance and long life PVC with an authentic look and feel of real timber. These abstract, Textured wood-grain effect boards are available in a choice of colours.

- ✓ UV & weather resistant
- ✓ Easy to maintain & keep clean
- √ 10 Year Guarantee

WHITE

*WH

SAND

*SD

ARGYLE

BROWN

- ✓ Attractive timber-effect finish in a range of shades to revitalize your home
- √ Help to protect your house from cracks, leaks and damp, increasing the insulation
- ✓ Reduce household energy bills & help lower CO² emissions for the environment.

FEATHER ED		FROM L.80 Sq/M			
LENGTH	2.5M		5M		
COLOUR V	PART	PRICE	PART	PRICE	
WHITE	LSF217WH	£10.29	LSF517WH	£18.53	
SAND	LSF217SD	£10.29	LSF517SD	£18.53	
ARGYLE BROWN	LSF217AB	£12.86	LSF517AB	£20.59	
COLONIAL BLUE	LSF217CB	£12.86	LSF517CB	£20.59	
MISTY GREY	LSF217MG	£12.86	LSF517MG	£20.59	Butt Joint
STORM GREY	LSF217SG	£12.86	LSF517SG	£20.59	Butt Joint
SLATE GREY	LSF217SL	£12.86	LSF517SL	£20.59	
GREY GREEN #	LSF217GG	£12.86	LSF517GG	£20.59	# GREY GREEN DUE MID APRIL 2018
TORX FIXING	Pk5	0	Box 500 inc	l T15 bit	
SCREWS (T15)	SF30	£2.49	SFB30	£16.99	Torx Screw
FEATHER EDGE BU	JTT JOINT		LSFBJ*	£2.05	TOTA SCIEW

COLONIAL

BLUE

MISTY

GRFY

*MG

STORM

GREY

SLATE

GREY







Reveal Liner

LSECR*

Typical Installation Sequence

- 1. Fix a Suitable Breather Membrane to surface.
- 2. Fix 25mm x 50mm vertical battens at 400mm spacing Start 20mm from the ground and allow 10mm gap at the top.
- 3. Fix starter trim along the base and top of area to be clad.
- Fix first part of 2 part Edge, Corner and Reveal trims as needed. Do not cut second parts of trims yet.
- Fit first cladding plank into starter trims and screw top of cladding to batten. If needed join the ends of boards with Butt joints.
- Interlock next cladding plank to the first plank and screw into batten. Repeat until area is cladded.

External

Corner Trim

7. Finally cut the second part of 2 part trim to size and clip into place.

2 Part Edge



REPLACE ASTERISK * IN THE PART NUMBER WITH THE COLOUR LETTER CODE

Reveal Liner

125mm

GRFY

*GG

GREEN

£19.56

300mm FORTEX CLADDING







TORX FIXING	pk50		Box 500	incl T15 bit	
SCREWS (T15)	SF30	£2.49	SFB30	£16.99	AND THE PERSON NAMED IN COLUMN TO PERSON NAM

REPLACE ASTERISK * IN THE PART NUMBER WITH THE COLOUR LETTER CODE

PART

LFM

PRICE

£24.99

BREATHABLE FELT MEMBRANE 100gsm 1M wide x 20M

Breathable membrane is used between the host wall and cladding to provide a barrier against water but allow the walls to breathe and help prevent cold damp spots on internal walls

- Highly Breathable
- UV Stable (3 months exposure)
- High Tensile and Tear Strength
- BBA Certificated no 10/4753
- Long Term Durability
- Easy-Trim Cutting Grid
- Multipurpose and Lightweight



\setminus	FORTEX IRIMS						
	3M TRIMS	PART	PRICE				
	25mm Vented Starter Trim	LSUSV25	£9.84				
	2 Part External Corner Trim	LSUCT*	£27.30				
ı a	2 Part Edge Trim	LSUET*	£17.46				
	Reveal Liner	LSECR*	£19.56				
	Edge Trim	LSJT*	£15.40				

COMMUNICATION AC



2 Part Edge Trim





PINS & NAILS

WHITE HEADED PINS (14 Gauge) SIZE PART PRICE QTY PP30WH £1.85 30mm f8.95 200 PPR30WH 25 PP40WH £1.89 40mm £8.99 200 PPB40WH

WHITE HEADED NAILS (10 Gauge)								
SIZE	QTY	PART	PRICE					
50mm	25	PP50WH	£2.79					
JUITIN	100	PPB50WH	£8.95					
65mm	25	PP65WH	£2.85					
03111111	100	PPB65WH	£8.99					

PRICE

£1.95

£11.95

£1.99

f11.99

£3.95

f11.95

£3.99

£11.99

COLOUR MATCHED SIZE OTY PART **PINS & NAILS** 25 PP30* 30mm COLOUR 200 PPB30* CODE ANTHRACITE GREY *=AG 25 PP40* 40mm *=BK 200 BLACK PPR40* CARAMEL *=CM 25 PP50* 50mm **DARK BROWN** *=BR 100 PPB50* PALE GOLD *=PG 25 PP65* 65mm STORM GREY 100 PPB65* **REPLACE ALL * WITH CODE**

DENTIL MOULDING

Authentic looking moulding ideal for any home, to replace existing crumbling stonework or for just giving your house a face lift. A choice of square tooth or scalloped.

DESCRIPTION	PART	PRICE	
1.2M SQUARE DENTIL	EDQWH	£28.95	
1.2M SCALLOPED DENTIL	EDSWH	£28.99	Square Dentil Moulding
External Corner	EDECWH	£12.95	
Internal Corner	EDICWH	£12.95	
End Caps (pair)	EDEMWH	£21.95	Scalloped Dentil Moulding

VENTILATION

Ventilation of the roof space is a requirement to ensure a healthy home. There are various ways to improve ventilation in the roof space. The easiest way for new installations is to use vented soffit boards, plain boards and a ventilation strip or over fascia vents. For existing installations the use of ventilation disks is the easiest method.

VENTILATION STRIP FOR 10mm BOARDS								
LENGTH		2.51	M	5.0	М			
COLOUR	7	PART	PRICE	PART	PRICE			
WHITE		LHV2WH	£13.34	LHV5WH	£24.67			
BLACK		LHV2BK	£11.83	LHV5BK	£21.58			
BROWN		LHV2BR	£11.83	LHV5BR	£21.58	_		
ANTHRACITE GREY	Υ	LHV2AG	£16.98	LHV5AG	£30.85	80mm (55mm width when fixed)		

FASCIA & SOFFIT VENTILATION

70mm VENT DISKS COLOUR PART PRICE ANTHRACITE GREY **BLACK BROWN** CARAMFI WHITE

OVER FASCIA

VFNTS

0.5M long

		SIZE	PART	PRICE
LVDWH	£	0.61		
LVDCM	£	0.61	1112	
LVDBR	£	0.61		
LVDBK	£	0.61	W.	
LVDAG	£	0.61	3/1/1/2	

10mm

25mm

SELF-ADHESIVE INSECT MESH Applied to the internal side of vented soffit boards or similar applications PART LVM



PRICE

£4.29

INSECT MESH

FOR A FULL RANGE OF SILICONES & GLUE

LOFV10 £1.29

LOFV25 £1.59

SEE PAGES 90 ONWARDS

TRIMS

WHITE TRIP	VIS.					40mm
LENGTH	_	2.5M		М	Constitution of the last of th	Architrave
DESCRIPTION	PART	PRICE	PART	PRICE		60mm Architrave
40mm Architrave	LA240WH	£1.95	LA540WH	£3.29		Architrave
60mm Architrave	LA260WH	£2.46	LA560WH	£4.01	The state of the s	90mm Architrave
90mm Architrave	LA290WH	£3.04	LA590WH	£5.24		
15mm Quadrant	LQ215WH	£1.08	LQ515WH	£1.95		Quadrant
19mm Quadrant	LQ219WH	£1.60	LQ519WH	£2.36		Cloaking
20mm Cloak	LQ220WH	£1.29	LQ520WH	£1.95		Fillet
28mm D Mould	LD228WH	£1.60	LD528WH	£2.46		5.4
28mm Rectangular	LR228WH	£1.60	LR528WH	£2.46	6000	D Mould
15x15mm Square	LST215WH	£2.05	LST515WH	£3.80		Rectangula
30mm Angle	LA230WH	£5.45	LA530WH	£8.19		
50mm Angle	LA250WH	£8.74	LA550WH	£14.72		Angle
100mm Angle	LA210WH	£19.56	LA510WH	£35.42		Hollow
80x100mm Angle	LHA210WH	£8.74	LHA510WH	£15.95		Angle

1///	ററ	DG	RΛI	Ν٦	-DII	мс
vv	\mathbf{v}	UU	IVAI			1713

LENGTH	2.51	М	5.0	M		6000
WIDTH ▼	PART	PRICE	PART	PRICE	Austrianus	
40mm Architrave	LA240*	£5.96	LA540*	£9.26	Architrave Quad	drant
60mm Architrave	LA260*	£7.10	LA560*	£11.53		
90mm Architrave	LA290*	£8.13	LA590*	£13.65	Cloaking	
19mm Quadrant	LQ219*	£5.45	LQ519*	£8.74	Fillet 'D' M	ould
20mm Cloak	LQ220*	£5.45	LQ520*	£8.74	Angle	
28mm D Mould	LD228*	£5.45	LD528*	£8.74		
30mm Angle #	LA230*	£9.47	LA530*	£17.09	# Not Available in Anthrac Chartwell Green	ite or

WINDOW BOARD

10mm WINDOW BOARD HOCKEY or "J" NOSE LENGTH ▶ 2.5M 5.0M For covering old or damaged internal windowsills. WIDTH ▼ PART PRICE PART PRICE

LJ520WH

LJ525WH

£21.83

£27.28

END CAPS FOR WINDOW BOARDS						
DESCRIPTION	PART	PRICE				
Single 380mm Double-ended End Cap (glue-on)	LJLECWH	£2.39				
Set of 2x 60mm End Caps—Left & Right (glue-on)	LIFCWH	f1.69				

Set of 2X committed caps—Left & Night (glue-on)						
GLOSS ANTHRACITE GREY TRIMS						ANTHRACITE GREY
LENGTH	2.51	2.5M 5.0M				
DESCRIPTION	PART	PRICE	PART	PRICE	popula	
40mm Architrave	LA240GAG	£5.45	LA540GAG	£9.26		
60mm Architrave	LA260GAG	£6.54	LA560GAG	£11.53	200	
90mm Architrave	LA290GAG	£7.71	LA590GAG	£13.69	CONTRACT OF THE PARTY OF THE PA	
28mm D Mould	LD228GAG	£4.62	LD528GAG	£8.74		

FOR A FULL RANGE OF SILICONES & GLUE SEE PAGES 90 ONWARDS

ROSEWOOD *=RW
GOLDEN OAK *=GO

200mm (7 7/8")

250mm (9 7/8")

LJ220WH

LJ225WH

£13.17

£16.37

ANTHRACITE *=AG

BLACK ASH

MAHOGANY *=MH

CHARTWELL *=CG

*=BA

UNIVERSAL DRY VERGE

The Ultimate universal, high speed, high quality easy install dry verge. Left and right handed units are no longer required as Easy Verge U is truly universal. The unique design is quick and easy to install on any tile type and has exceptional holding qualities. A tight secure fit is easily achieved ensuring roof tiles are held firmly in place and not vulnerable to wind dislodgement.

The unique starter unit includes a verge-end closure and a blanking cap to ensure a secure, infestation free and aesthetically pleasing finish. For use in both new build and refurbishment application. UV stable in a choice of Brown, Grey or Terracotta





GREY	PART	PRICE
Dry Verge Universal System Grey	DVUSGR	£1.79
Dry Verge Half Round Ridge Cap c/w Flatcap Grey	DVRRGR	£4.25
Dry Verge A Ridge Cap c/w Flatcap Grey	DVARGR	£4.25
Dry Verge Starter & End Cap Pack of 2 Grey	DVSEGR	£4.49
TERRACOTTA	PART	PRICE
Dry Verge Universal System Terracotta	DVUSTC	£1.79
Dry Verge Half Round Ridge Cap c/w Flatcap Terracotta	DVRRTC	£4.25
Dry Verge A Ridge Cap c/w Flatcap Terracotta	DVARTC	£4.25
Dry Verge Starter & End Cap Pack of 2 Terracotta	DVSETC	£4.49
BROWN	PART	PRICE
Dry Verge Universal System Brown	DVUSBR	£1.79
Dry Verge Half Round Ridge Cap c/w Flatcap Brown	DVRRBR	£4.25
Dry Verge A Ridge Cap c/w Flatcap Brown	DVARBR	£4.25
Dry Verge Starter & End Cap Pack of 2 Brown	DVSEBR	£4.49



Pile height 27mm

Recommended For

Dogs & Pets

Sports Surface

LIKE REAL GRASS ONLY BETTER

We'd all love an immaculately manicured lawn. But unless you've got a full time gardener, it's not going to happen. Fear not. With Artificial Grass from C & A your lawn's always perfect, no matter what the kids, pets or weather have been up to. Handy if you want to throw an impromptu garden party or just spend more time relaxing and enjoying your garden.



Available in 2M & 4M width rolls

What are the benefits of Artificial Grass?

- No more fussing, digging or mowing.
- Kids can play without creating a mud bath.
- A perfect-looking lawn every day of the year.
- It looks and feels like real grass.
- There's a 10-year warranty with Namgrass
- Perfect for dogs and other pets as it's easy to clean.
- Great if you're allergic to grass pollen.
- Your garden is always ready for entertaining or relaxing.

GREEN VISION

Lawns & Balconies

Schools & Play Areas

GREEN MEADOW

GREEN WEADOW



Pile height 29mm	
Recommended For	RATING
Lawns & Balconies	1111
Dogs & Pets	1111
Schools & Play Areas	1111
Sports Surface	

ECLIPSE 2017



GREEN ELISE



Pile height 27mm	
Recommended For	RATING
Lawns & Balconies	1111
Dogs & Pets	1111
Schools & Play Areas	1111
Sports Surface	

Green Vision - In Stock Roll Sizes				
SIZE	PART	PRICE		
4m x 2m	NGV4020	£141.31		
5m x 2m	NGV5020	£175.26		
6m x 2m	NGV6020	£210.32		

RATING

Larger sizes available and delivered direct from manufactures.

Delivery is normally 2-3 days direct to site.

STYLE	PART	PRICE Per Sq/M
GREEN VISION	NGVSQ	£18.33
GREEN MEADOW	NGMSQ	£22.49
ECLIPSE 2017	NELSQ	£24.16
GREEN ELISE	NGESQ	£24.99



COMPOSITE DECKING

Love vour garden Range brings vou Composite decking

Composite decking is perfect for gardens, patios, pool areas and holiday homes. Its recycled wood polymer construction makes Composite Wood so much more durable than timber. Whatever's thrown at it - children. bicycles, barbeques, party-goers, paddling pools or garden furniture - it can withstand it all and keep its natural beauty.

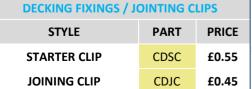
ALL Decking planks are reversible with a finish on both sides in fine rib effect or large rib effect.



Decking plank size: 146mm x 3660mm x 25mm Covering 0.53 Sq/M per plank



Starter Clip





Number of fixings required is 12 per board for both starter and joining clips



Weather and

proof

naking it ideal for marinas

and waterways, as well as

Quick Installation

quick and easy to install. And our 48 hour lead times will keep your project moving.


first step Mould and algae resistant AND splinter free, making

ever step (with or without shoes) completely safe.

FROM

£45.27 Sq/M

- Natural Wood Effect





Maintenance

sealing or staining - EVER! And our products are all colour stabilised so UV rays have little effect.





Strength High impact and better scratch







Responsibly sourced









DECKING EDGING & TRIMS

STEP & EDGE NOSING 98 x 45mm x 3660mm **PART PRICE**

CDSE* £43.99



EDGE TRIM 50mm x 40mm x 3660mm

PART

PRICE



Step & Edge Nosing (COMPOSITE FINE RIB)



Edge Trim (Aluminium Colour Matched)



25Year **Guarantee On All** Composite **Decking and** Balustrades



Splinter proof



Choice of colours



Waterproof



Resistant



Wearing



BALUSTRADES / RAILING

Railing Kit 1500 x 720mm



Railing Kit Contains:

POST MOUNT

800mm

CDPSTPM £39.99

PART

Rails 2 Qtv Baluster 9 Qtv Black Plastic Connectors 22 Otv Railing End Cover Inserts 20 Qty Railing End Cover 2 Qty Bottom Rail steel x1

PRICE





(POST'S NOT INCLUDED)

PRICE PART CDPST* £34.99



POST TOPCAP

PART	PRICE
CDDSTC*	t3 00



Antique Ash *AA



Wild Brown *WB





Salt Lake Silver *SL



Ancient Black *AB

- Made from DURABLE Extruded Polystyrene.
- All the benefits of wood such as it CUTS and JOINS just like wood.
- None of the disadvantages of wood such as SPLITTING, WARPING or WOODWORM.
- There are NO IMPERFECTIONS.
- High QUALITY and CONSISTENT finish on every length due to foil finish.

- MOISTURE RESISTANT and can be used in areas of high humidity.
- COMPETITIVELY priced when compared to the equivalent quality and finish of natural wooden products.
- Paintable
- Light weight and easy to handle
- Made in the UK



FIXING KNOW HOW:

- All surfaces should be clean and dry.
- Mitre the moulding the same way as if it were wood for a perfect cut. Cuts the same as wood, so why treat it any differently?
- Most customers are unaware that this product does not normally require gluing. But may be fixed this way.

2.20M x 55mm x 19mm Torus Architrave COLOUR PART NO PRICE WHITE IAT255WH £7.49 LIGHT OAK IAT255LO £7.99

2 20M x 55mm x 14mm Ogee Architrave

2.92M x 100mm x 14mm Ogee Skirting Board COLOUR PART NO PRICE WHITE ISO210WH £8.99 LIGHT OAK ISO210LO £9.49 2.92M x 140mm x 17mm Torus Skirting Board

COLOUR	PART NO	PRICE	
WHITE	IAO255WH	£4.99	. 55mm
LIGHT OAK	IAO255LO	£5.49	14mm

2.92M x 140mm x 17mm Torus Skirting Board				
COLOUR	PART NO	PRICE		
WHITE	IST214WH	£15.99	140m	
LIGHT OAK	IST214LO	£16.49	17mm	





C & A now stock the Orac decorative internal mouldings range. Here are a selection of cornice / covings from the

standard ridged to flexible with led lighting apertures.

Orac Decofix Hvdro 290ml



- Long-lasting seal between mouldings and the wall or ceiling
- Remove with soap solution
- Paintable after
- hardening (min. 24 hours)
- 290ml > 7 to 8m

Orac Decofix Extra 310ml

- Remove excess glue before hardening (max. 1 hour and repeat after 2-3 hours)
- Clean with acetone or synth thinner
- Can be painted after 24 hours
- 310ml > min. 80m.




Orac Mitre Box



Specialist mitre box for coving, dado, skirting up to 12.5 cm deep x 15.5cm projection.

DISCRIPTION	PART	PRICE
HYDRO	SOCHWH	£8.97
DECOFIX EXTRA	SOCX	£16.04
MITRE BOX	ТОСМВ	£29.80

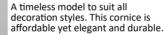
CX123-2600 Cornice



A best-seller which has been very successful for a number of years. This cornice is affordable vet elegant and durable.

2.6Mtr x 80 x 80mm			
DISCRIPTION	PART	PRICE	
CX123 CORNICE	OCX123	£14.77	

CX100-2600 Cornice







Coving for LED light strips.



C373-2000 Cornice

Designed by top designer Ulf Moritz, to be a modernist profile and made of a higher density Purotouch®, these are not only suitable for walls and ceilings but also as a skirting board.

	2.0Mtr x 50 x 80mm			
œ	DISCRIPTION	PART	PRICE	
5	C373 MULTI USE	OCL373	£40.65	

FLE)

This symbol shows that the coving is manufactured from the flexible profile that are ideal for the curved walls and contours of modern designs. Allowing for an easier to install and superior finish than available from traditional timber products.

Cornice / Coving Sample Box

- See the quality for yourself.
- 100mm length of all 5 cornices for £9.99.
- Part Code: OCSAMPLE

INTERLOCKING LUXURY VINYL FLOORING



CAMARO LOC WOOD LARGE PLANK.

Understanding that you want to spend less time installing and more time enjoying your new floor, without compromising on style and durability. This collection brings a unique textured flooring system, each of the wood and stone designs come with a micro bevel effect on all four sides for seamless joints. A strong **0.3mm Wear layer** allows this product to carry a **10 Year residential and commercial warranty** and it is **compatible with underfloor heating**, it is **Water resistant** & has an **R10 slip rating**. All These floorings are 4mm in thickness overall.

Detailing and natural beauty of wood planks, the realistic timber variations, grains and surface textures combined with reproduced tones give each plank an authentic appearance.







Other shades available please call for samples or information: 01634 374444

Specifications
1212mm (length) x 177mm (width)
9 Planks per pack | 1.94m² per pack

WOOD RANGE LARGE PLANK (9 Planks Per Pack)		
COLOUR	PART	PRICE
SMOKE LIMED OAK	CLPSLO	£42.68
EVERGREEN OAK	CLPEO	£42.68
TAN LIMED OAK	CLPTLO	£42.68



Installation Method:

Simple interlocking click system that requires no adhesive.



Designed to prevent the planks sliding or becoming damaged due to uneven subfloors, Vinyl Loc Underlay also acts as a light shockabsorber, and is ideal for use in apartments and bedrooms to reduce noise to neighbouring rooms. Suitable for use over underfloor heating and should be laid if underfloor heating is to be installed. Each pack covers 10 square meters.

DISCRIPTION	PART	PRICE
VINYL LOC UNDERLAY	CLUND	£53.95

CAMARO LOC WOOD SMALL PLANK.









Specifications 906mm (length) x 145mm (width) 15 Planks per pack 1.98m² per pack

WOOD RANGE SMALL PLANK (15 Planks Per Pack)		
COLOUR	PART	PRICE
VINTAGE TIMBER	CLPVT	£42.68
GREY MOUNTAIN ASH	CLPGMA	£42.68
WHITE LIME OAK	CLPWLO	£42.68

Other shades available please call for samples or information: 01634 374444

Specifications 603mm (length) x 298mm (width) 11 tiles per pack | 1.98m² per pack

STONE RANGE (11 Tiles Per Pack)		
COLOUR	PART	PRICE
CLASSIC YORKSTONE	CLTCY	£43.54
GREY FLAGSTONE	CLTGF	£43.54
BLACK SHADOW SLATE	CLTBSS	£43.54

CAMARO LOC STONE RANGE







GEO PONE INTERNAL INTERLOCKING Large Panel Size. 10mm thick 2400mm X 1000mm Covers(2)

2400mm X 1000mm Covers(2.4m²)

Internal panelling system available in a range of finishes, ideal for bathroom & kitchen walls.

EASY TO USE

- Perfect alternative to tiling
- Cover over any existing surface
- Simple tongue & groove system
- No training needed
- Super fast installation
 - Range of trims available

BENEFITS

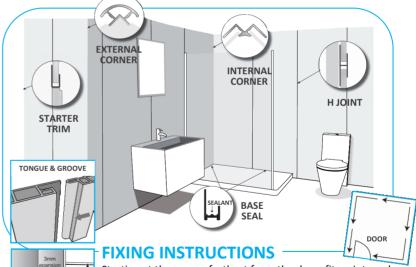
- 100% Waterproof PVC core
- No grouting to discolour/leak
- Mould-free material

- Hygienic wipe-clean surface
- Insulation for walls & ceilings Sound proofing



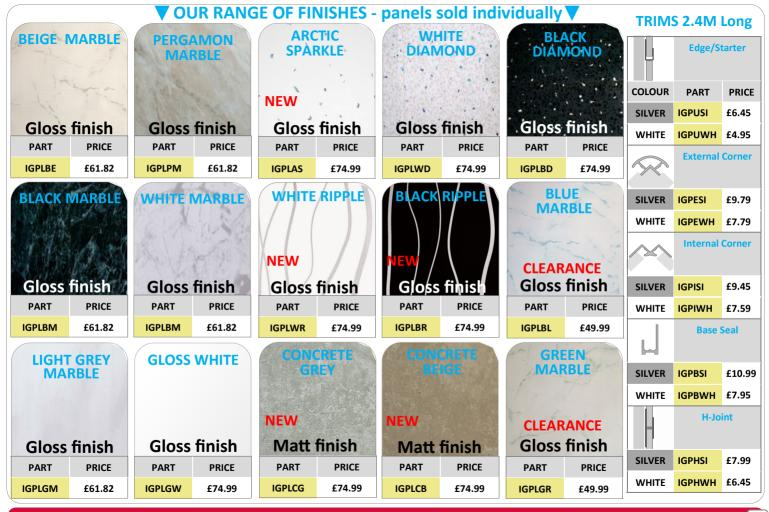








Starting at the corner furthest from the door, fit an internal corner trim & insert the first panel (after removing the small tongue or cutting it to size). Continue fitting panels away from the corner in both directions until you reach the last panel above the doorway. Insert the tongue and swing into position.



7mm MEDIUM INTERNAL DECORATIVE PVC PANELS

GEO PONE INTERNAL INTERLOCKING Medium Panels Size. 7mm thick Pack of 2 panels 2400mm X 600m (Covers (2.88m²)) Pack of 2 panels 2400mm X 600mm

Internal paneling system available in a range of Modern matt finishes, ideal for bathroom & kitchen walls.

Due to the growing popularity of the geo panel range, we are now proud to introduce a NEW range of matt finish wall panels. These panels are sold in packs of 2. Each board measures 2400mm x 600mm and

TONGUE & GROOVE

EASY TO USE

- Perfect alternative to tiling
- Cover over any existing surface
- Simple tongue & groove system 🗸
- No training needed Super fast installation Range of trims available

ENFEITS

- 100% Waterproof PVC core
- No grouting to discolour/ leak Mould-free material
- Hygienic wipe-clean surface Insulation for walls & ceilings Sound proofing





PRICE

£57.40

PRICE

£57.40

LARGE TILE EFFECT

LARGE TILE WHITE

LARGE TILE BEIGE

PART

IGPMLW

PART

IGPMLB

Sold in packs of 2 Measuring 2400mm x 600mm each panel

STARTER

TRIM

EXTERNAL

CORNER

ALUMINIUM TRIMS

For use with 7mm panels

Made from solid aluminium and available in 2 different colours, Bright silver or Plain white. These trims are made to accept the 7mm panels and are 2400mm long. Made from aluminium

2.4Mtr Aluminium **Base Seal** COLOUR PART PRICE

IGPMBSI

IGPMBWH £16.69

£24.99



SILVER

WHITE

COLOUR PART **PRICE IGPMUSI** £9.29 SILVER WHITE IGPMUWH f5.99







theres no rusting resulting in a long life span **SLATE EFFECT RANGE**

SLATE BEIGE

RETRO METAL EFFECT

BASE

SFAL

INTERNAL

CORNER

COPPER RETRO METALLIC

PAKI	PRICE
IGPMCM	£52.99

DDICE

PART **IGPMSBE**

£52.99

PRICE

SLATE E	BLACK
	- Zn (1)
PART	PRICE

LARGE TILE LIGHT GREY

PART	PRICE
IGPMLL	£57.40

SIVIALL TILE I	IGHT GREY
PART	PRICE
IGPMSL	£57.40

SMALL TILE EFFECT

SMALL TILE WHITE

SMALL THE BEIGE

PRICE

£57.40

PRICE

£57.40

PART

IGPMSW

PART

IGPMSB

SILVER	
RETRO ME	TALLIC
No tall	
PART	PRICE
IGPMSM	£52.99

IGPMSBK f52.99

Samples Available—please call for a sample of any of these panels. Please note colour may be slightly different to the printed image.

GEO pane SMALL PANELS Size 5mm thick 2700mm X 250mm (covers 2.7m²)

Interlocking internal paneling system available in a range of finishes, ideal for bathroom & kitchen walls & ceilings







EASY TO USE

- Perfect alternative to tiling
- ✓ No training needed
- ✓ Cover over any existing surface
- ✓ Super fast installation
- ✓ Simple tongue & groove system
- ✓ Range of trims available

BENEFITS

- 100% Waterproof PVC core
- Hygienic wipe-clean surface
- No grouting to discolour/ leak
- ✓ Insulation for walls & ceilings
- Mould-free material
- Sound proofing

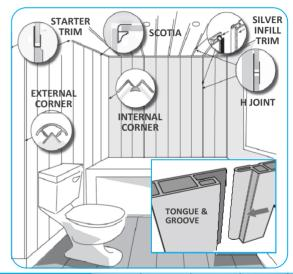
FIXING INSTRUCTIONS Fitting is easy, with no specialist tools or training required. The panels simply interlock forming a watertight finish without grouting or drying time. The best alternative to standard tiling.

GEO panel CEILING PANELS

Gloss White with Silver trim panels, available in packs of 5, ideal for cladding ceilings to give a modern and attractive clean finish. Manageable panel size for easy installation. Geo panel design interlocks sections together using a simple tongue and groove system. A range of trims is also available for a professional finish.

EACH PANEL SIZE. 5mm thick x 2700mm x 200mm

ALSO AVAILABLE IN 4000mm x 200mm pack of 5 ASK FOR INFORMATION





HUGE RANGE OF STYLES - Available in packs of 4 panels each 2700mm x 250mm (Covers 2.7Sq mtrs)



Now also Available in 4M call for information

GLOSS WHITE A clean, shiny plain white.

PART PRICE IGPSGW £37.49

WHITE

IGPSUWH





IGPSBM £37,49

MARRIF

A traditional Black marble colour.







Also available in larger 2400mm x 1000mm 10mm Thick single panels **SEE PAGE 72**

SILICONES & ADHESIVES **SEE PAGE 90 ONWARDS**



A powerful cleaning agent designed specifically for cleaning geopanels

500ml SPRAY BOTTLE



PART

IGPCS

PRICE

£4.25





f3.69

IGPSFWH

Internal	corner	
PART	PRICE	
IGPSISI	£4.99	IG

f4.49

Scotia		
PART	PRICE	
IGPSSSI	£5.49	ı

IGPSSWH £4.59



f3.79

IGPSHWH



N/A

£4.59 IGPSIWH

N/A

FLAT SOLID WHITE PVC

IDEAL FOR: Bathrooms, Food preparation areas, Clean Rooms & Easy to clean areas

WHITE PVC PANELS POPULAR HYGIENE LINER

Chemically resistant with a Class 1 Fire Rating. These 2440mm x 1220mm (8' x 4') panels are impervious to water and when installed correctly are compliant with statutory regulations for wall coverings in areas of food preparation and packaging. If the area you wish to apply the sheets to isn't smooth and flat then the 3mm should be used for it's increased rigidity.

APPROX DIMENSIONS	2mm Th	ick
Millimetres Inches	PART	PRICE
2440 x 1220 (96"x 48")	FP22412WH	£29.99
	3mm Thick	
2440 x 1220 (96"x 48")	FP32412WH	£44.50



When used in areas of food preparation, it is important that all joints are made using the appropriate trim section, which is treated at the edges with clean room silicone. FDA Approved Food Compatibility. Prevents the formation of most common germs.

PART	PRICE
SCRWH	£4.55



Coloured sheets available with matching trims. Call 01634 374444 for more information or see online for more details www.cabp.co.uk

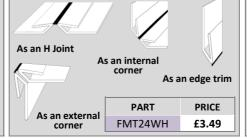
APPROX DIMENSIONS	2.5mm 1	Thick
Millimetres Inches	PART	PRICE
2500 x 1220 (98"x 48")	FP22512*	£67.99

MULTI-TRIM WHITE

2.44M (8ft)

ONE TRIM FOR ALL JOBS

The MULTI-TRIM has been specifically designed for use with the 2-3mm white PVC sheets. This clever design allows one trim to do the job of 4 others. Featuring a flexible co-extrusion this trim can accommodate any angle from 90°-270°. Having this one trim means you will never have the wrong trim on site again!



EDGE TRIM WHITE

PART	PRICE	Usable with 2 & 3mm
FTE2WH	£2.99	& 3mm
JOINTING T	RIM WH	HITE
PART	PRICE	Size 2.4M (8ft) Usable with 2
FTH2WH	£3.99	& 3mm
EXTERNAL	CORNER	
PART	PRICE	Size 2.4M (8ft)

PART	PRICE	Usable with 2 β
FTEC2WH	£4.49	& 3mm

PART	PRICE	Size 2.4M (8ft) Usable with 2
FTLC2WH	£5.99	& 3mm

		C: 2 4N
PART	PRICE	Size 2.4N Usable w
FTSC2WH	£2.99	& 3mm

HIGHLY VERSATILE SOLID CLEAR POLYCARBONATE

IDEAL FOR:

- > Greenhouses.
- > Secondary Glazing.

3050x 2050 118"x 78^{3/4}"

PRICE

£5.99

> Security Glazing.

 Solid Polycarbonate is 200 times stronger than glass and can be used in many everyday applications. Common uses include re-glazing sheds, greenhouse glazing, secondary glazing, plus 1000's of other uses around home and work.

PART

FT24WH







CLEAR SOLID POLYCARB	APPROX DI	MENSIONS	2mm T	hick	3mm 1	Thick	4mm	Thick	6mm 1	Thick
UV Protected both sides	Millimetres	Inches	PART	PRICE	PART	PRICE	PART	PRICE	PART	PRICE
This highly versatile product is totally	1220 x 610	48"x 24"	FC21206CL	£11.99	FC31206CL	£17.98	FC41206CL	£23.99	FC61206CL	£35.96
glass clear, with an impact resistance 200 times greater than that of glass.	1220 x 1220	48"x 48"	FC21212CL	£23.99	FC31212CL	£35.97	FC41212CL	£47.98	FC61212CL	£71.93
All of our sheets have a UV coating	2440 x 1220	96"x 48"	FC22412CL	£47.98	FC32412CL	£71.94	FC42412CL	£95.96	FC62412CL	£143.87
on both sides to stop UV deterioration, ensure longer life and	1000 x 750	39"x 29 ^{1/2"}	FC21007CL	£12.58	FC31007CL	£18.86	FC41007CL	£25.15	FC61007CL	£37.72
eliminate the chance of installing the	1500 x 1000	59"x 39"	FC21510CL	£25.15	FC31510CL	£37.72	FC41510CL	£50.31	FC61510CL	£75.43
wrong way around. These sheets are	2050 x 750	78 ^{3/4"} x 29 ^{1/2"}	FC22007CL	£25.21	FC32007CL	£37.80	FC42007CL	£50.37	FC62007CL	£75.49
extremely easy to cut and drill making them an ideal DIY friendly	2050 x 1500	78 ^{3/4"} x 59"	FC22015CL	£50.31	FC32015CL	£75.44	FC42015CL	£100.62	FC62015CL	£150.87

SECONDARY GLAZING STRIP 2.44M (8ft) WHITE

glazing alternative.

Easy to install, 2.4M long strips will accept 2mm or 3mm panels. The strip is in 2 sections, the inner section is pushed around the edge of the sheeting and then screwed into the frame, then the top screw cover is pushed into place to hide the fixings.



SECONDARY MAGNET GLAZING

5M (16' 4") Per Roll

Two self-adhesive strips, one part is magnetised, the other steel. Applied by sticking one part to the framework and the other to the sheeting. Once installed it will be magnetically held into position making it easy to remove for cleaning or access.

FC23020CL £100.63 FC33020CL £150.88 FC43020CL £201.25 FC63020CL £301.75

PART

MG5

PRICE

£23.90



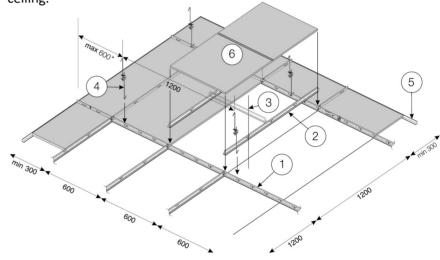
SUSPENDED CEILINGS





ITEM NO	DESCRIPTION	PART NO	PRICE
1	Main "T" 3.6M (11' 9")	CFT36	£6.84
2	Spacer "T" 1.2M (3' 11%")	CFT12	£2.28
3	Spacer "T" 0.6M (1' 11 ½")	CFT06	£1.14
4	Suspension Wire 10M	CW10	£1.99
4	Suspension Wire 100M	CW100	£16.99
5	Wall Angle 3M (9' 10")	CWF3	£5.10

Armstrong suspended ceilings are designed for maximum effect with modest cost and fast installation times. The professional steel framing interlocks for rigidity and is fully Fire Rated for areas with public access. An easy to assemble system that gives you a neat and clean finish to any ceiling.





The white-faced, galvanised, steel interlocking frame is fast and easy to install. An angle section is fitted around the walls, then the main 'T' sections rest on these and reach across the room. The spacer 'T's are then fitted to create the desired tile space.

CEILING TILES Prismatic, Fissured & Sandgrain

PRISMATIC Panels

Prismatic panels are translucent allowing light to pass through them into the space below, two versions are available in both the Oblong and Square sizes. Clear panels have a diamond pattern on the lower surface and transmit the most light, whilst the Opal panels diffuse the light to reduce shadows.



PANEL TYPE		595mm X	595mm	1195mm X 595mm		
	DESCRIPTION	COLOUR	PART NO	PRICE	PART NO	PRICE
	PRISMATIC	CLEAR	CP66CL	£4.99	CP126CL	£9.49
	PRISMATIC	OPAL	CP66WH	£5.99	CP126WH	£12.99
	FISSURED	WHITE	CF66	£3.29	CF126	£5.99
	DUNE SANDGRAIN	WHITE	CSF66	£5.49	N/A	N/A

All our ceiling tiles are designed to fit standard ceiling systems that accept 595mm x 595mm or 595mm x 1195 tiles.

For our online guides and parts list calculator please see our website www.cabp.co.uk

HAVING TROUBLE? We can help calculate the materials required

FISSURED Tiles

The non-directional FINE FISSURED surface is easy to install and effective for sound absorption. Ideal for use in circulation areas, meeting rooms, cinemas etc. Fissured face tiles meet the EEA Euro class A2-S1 Fire Rating standard. With excellent sound and heat insulation properties, they have a pale surface that reflects 75% of ambient light and are easy to cut and fit.



DUNE SANDGRAIN Tiles

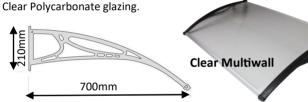
The non-directional Dune tile has a fine sand grain finish with a lipped edge so the tile sits below the framework rather than on it, to create a 3 dimensional ceiling. Ideal for use in schools and offices. Meeting the EEA Euro class A2-S1 Fire Rating standard, it has high sound and heat insulation properties with the further advantages of being highly resistant to humidity and water with a surface that reflects 85% of ambient light.



Combo Canopy

Easy-fit Door Canopies are ideal to cover doorways, balconies, walkways and waiting areas, to give just a few suggestions. Our canopies are sold as kits and are quick to install and only require a small amount of assembly.

The support brackets on each side are made from weather-proof engineering-grade plastic and each one requires only two wall fixings (supplied in kit). These canopies can be installed individually, or back -to-back and side-to-side to give cover over a larger area. We have a range of sizes available, with Grey, Off White or Black brackets, and a choice of Bronze, Opal or Clear Multiwall polycarbonate, or Solid



A	
	Bronze Multiwall
	•





	700mm Projection X 1000mm Width							
Sheet Type	Sheet Colour	Bracket Colour	PART NO	PRICE				
Multiwall	CLEAR	BLACK	DCB710TC	£29.99				

700mm Projection X 1200mm Width						
Sheet Type	Sheet Colour	Bracket Colour	PART NO	PRICE		
Multiwall	CLEAR	BLACK	DCB712TC	£34.99		
Multiwall	BRONZE	BLACK	DCB712TB	£44.99		
Multiwall	CLEAR	WHITE	DCW712TC	£39.95		
Multiwall	OPAL	WHITE	DCW712WH	£49.95		
Multiwall	CLEAR	GREY	DCG712TC	£49.99		
Solid	CLEAR	GREY	DCG712SC	£59.99		



See Page 84 for our Premier Range of Canopies and custom colour options



This handy kit contains all the bits you will need to help install your canopy.

Consists of:

- 1 x Clear Silicone
- 1 x Screw Driver
- 1 x 10mm SDS Bit
- 1 x Spanner



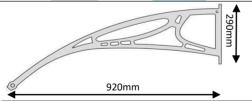
Combo Conopy

900mm Projection Easy-fit Door Canopies

The support brackets on each side are made from weather-proof engineering-grade plastic and each one requires only two wall fixings (supplied in the kit). The combo canopy can be installed individually, or back-to-back and side-to-side to give cover over a larger area. With a choice of colours, with Grey, White and Black brackets, and choice sheet colours in Bronze, Opal or Clear Multiwall polycarbonate, or Solid Glass Clear Polycarbonate.

Easy to install for both the DIY enthusiast or the trade

9201	mm Proje	ection X 1	<mark>200</mark> mm W	idth
Sheet Type	Sheet Colour	Bracket Colour	PART NO	PRICE
Multiwall	CLEAR	BLACK	DCB912TC	£64.99
Multiwall	BRONZE	BLACK	DCB912TB	£75.99
Solid	CLEAR	BLACK	DCB912SC	£98.99
Solid	CLEAR	GREY	DCG912SC	£99.99



CANOPY INSTALL KIT

This handy kit contains all the bits you will need to help install your canopy.

Consists of:

- 1 x Clear Silicone
- 1 x Screw Driver
- 1 x 10mm SDS Bit
- 1 x Spanner















MAX Series Canopy



Our MAX Series Canopies are manufactured from quality materials for strength and durability. With aluminium arms and solid polycarbonate sheets they are built to last. Easy to install by both the DIY or Trade and the option to join multiple canopies to produce a continuous run

when you need to cover long walkways or side passageways





MAX Series Canopy 900mm Projection x 1200mm Width

	Sheet	Bracket		
Sheet Type	Colour	Colour	PART NO	PRICE
Solid Polycarbonate	CLEAR	BLACK	DCMB912SC	£129.00
Solid Polycarbonate	CLEAR	SILVER	DCMS912SC	£139.00

This series is joinable along its width allowing for increased coverage and presents a lower pitch making it more suitable for use with outward opening doors.

Combo Compy Premier Range



The Premium door canopy made with solid polycarbonate clear sheet and steel arms finished on silver is a robust yet stylish canopy allowing plenty of light with its glass clear sheet and easy to install design its suitable for both the DIY and Trade

Premium Canopy
900mm Projection x 1400mm Wide

Sheet Type Bracket PART NO PRICE

Solid Clear
Polycarbonate Aluminium DCE914 £99.00

These sleek, Modern, Easy to install Door Canopies are the ideal solution for covering doorways, balconies, walkways and waiting areas. Their simple clean design makes these the perfect choice for making that instant wow impact on your home.

The brackets and frame are made from aluminium making them lightweight, strong and extremely durable. The sheets are made from Solid Polycarbonate which is UV coated and with a very high impact resistance. This provides all the benefits of glass but at a fraction of the cost. We have a range of styles available, with Silver or Black brackets, and a choice of Bronze or Clear polycarbonate, meaning there is a canopy for almost every job. Supplied in kits complete with instructions and all the Fixings.



Whiteand Grey canopies have a satin finish to the following RAL Colours

WHITE = RAL 9910 ANTHRACITE GREY = RAL 7016

We can custom finish to a RAL colour of your choice please call 01634 374444 for prices

J Series Canopies

l	900mm Projection x 1500mm Width						
	Sheet Type	Sheet Colour	Bracket Colour	PART NO	PRICE		
	Solid Polycarbonate	CLEAR	SILVER	DCJ915CL	£119.00		
	Solid Polycarbonate	BRONZE	SILVER	DCJ915BR	£139.00		
	Solid Polycarbonate	CLEAR	WHITE	DCJWH912CL	£199.95		
	Solid Polycarbonate	CLEAR	ANTHRACITE	DCJAG912CL	£199.95		





Only EPDM with 50 year history

Large sizes no or few joints

ClassicBond EPDM flat roofing system has been awarded the British Board of Agreement certificate. No. 11/4853, with an service life in excess of 35 years. The BBA carries out assessment, testing, approval and certification of products and systems for the construction industry against





ClassicBond FPDM Membranes Professional grade EPDM membranes are all BBA approved Available in 3.0M, 4.5M, 6.0M, 7.6M & 9.1M widths and up to 30M long.

Deck Adhesive is a high strength, low odour water based acrylic adhesive is specifically designed for use with ClassicBond EPDM roofing membrane and timber deck surfaces. Designed to be roller applied to flat roof surfaces.



152mm Pressure Sensitive Overlayment Strip is

used for butt jointing of membrane, seaming in metal edging, drip edges and fastening plates. This EPDM tape has a semi cured top surface with a Pressure Sensitive underside. Resists tearing, cracking and abrasion in all weather conditions.



Use our online calculator for an instant price or call 01634 374444

Quick & clean to install • Choice of 1.2mm or Premium 1.5mm thicknesses

Excellent resistance to extremes of temperature, UV & ageing

High puncture resistance - will not tear, split or crack

Standard 1.2mm membrane is nearly 10% thicker than leading competitors



As little as £15.95 Sq/M Including all trims,



Sure Edge PVC Perimeter Trim is a high quality, durable roof edge trim ready to install straight out of the box. Providing a neat, simple and fast finishing detail for the edge of any flat roof. Supplied in 2.5m lengths and finished with

internal and external corner trims, with a water

seal and

For an instant quote visit *rr.cabp.co.uk* enter your size and edging requirements for a guick list of parts and price. Save it for later and when your ready to order simply call us with your reference number and providing you order before 1pm you should receive your completed order the next day



MITHOUT UPSTAND OF KERB

Question &

Q: What is a roof dome?

A: Roof domes are basically windows in flat roofs.

Q: Where do I use a roof dome?

A: On any flat or low pitched roofs that do not exceed 15 degrees

Q: What size do I need?

A: This depends on the size of the hole you have or wish to make. See tables for guide.

mardomereflex



A range of glazing only units designed specifically for refurbishment projects where the glazing only needs to be replaced. These units are supplied with a fixing kit including weathertight washers and cover plugs. Manufactured from Marlon FSX Longlife polycarbonate, these glazing units are up to 200 times stronger than glass. The high resistance to breakage and adverse weather conditions means Mardome Reflex is very safe and reliable.

- Dome or pyramid option
- Can be mechanically fixed to existing kerbs
- Single, double and triple skin units available
- Available with standard 70mm or 100mm wide flange options to accommodate varying upstand sizes
- 20 Year Manufacturer's weather failure guarantee

Non-Stock Items Made To Order Delivered Direct

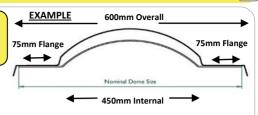


PLEASE NOTE All Domes Are Made To Order and Can Not Be Returned

For hole sizes

subtract 140mm from the Overall size quoted (example: a 600mm x 600mm dome would have internal sizes of 460mm x 460mm).





STANDARD DOME LIDS ONLY

KERB DIMENSION		SQUARE DOMES	DOUBLE GLAZED		TRIPLE GLAZED	
MIN	MAX	OVERALL SIZE	PART	PRICE	PART	PRICE
460mm	500mm	600x600mm (23½" x 23½")	DRD0606CL	£130.00	DRT0606CL	£171.00
610mm	650mm	750x750mm (29½" x 29½")	DRD0707CL	£166.00	DRT0707CL	£218.00
760mm	800mm	900X900mm (35½" x 35½")	DRD0909CL	£188.00	DRT0909CL	£245.00
910mm	950mm	1050x1050mm (41¼" x 41¼")	DRD1010CL	£219.00	DRT1010CL	£287.00
1060mm	1100mm	1200x1200mm (47¼" x 47¼")	DRD1212CL	£295.00	DRT1212CL	£400.00

KERB DIMENSION		RECTANGULAR DOMES	DOUBLE G	DOUBLE GLAZED		TRIPLE GLAZED	
MIN	MAX	OVERALL SIZE	PART	PRICE	PART	PRICE	
460mm x 760mm	500mm x 800mm	600x900mm (23½" x 35½")	DRD0609CL	£159.00	DRT0609CL	£208.00	
610mm x 760mm	650mm x 800mm	750x900mm (29½" x 35½")	DRD0709CL	£181.00	DRT0709CL	£239.00	
460mm x 1060mm	500mm x 1100mm	600X1200mm (23½" x 47½")	DRD0612CL	£210.00	DRT0612CL	£283.00	
760mm x 1060mm	800mm x 1100mm	900x1200mm (35½" x 47¼")	DRD0912CL	£294.00	DRT0912CL	£399.00	

Thermal Efficiency	U-Value (W/m² k)	Tint	Lighting Effect	Light Transmission	
Oouble Skin Polycarbonate	2.7	Clear	High Visibility	Double Skin	85%
riple Skin Polycarbonate	1.8	Clear	High Visibility	Triple Skin	78%

DOMES COMPLETE WITH UPSTANDS

mardometrade



Mardome Trade a standard specification dome. These units come complete with a host of features and benefits as standard to satisfy a range of projects and budgets.

Maximum daylight

 Side walls of the kerb are designed with a steep slope to allow a larger glazing unit to be fitted for maximum daylight area

Easy to install

- Delivered to site complete and ready to fit
- A large kerb foot radius makes for easier application of roof covering to the termination point without the need for timber fillets



Available Options:

- Electric Opening
- High Security
- Smoke Clearance
- Access Opening

AMBRICAN DE LA COMPANION DE LA

Other sizes also
 available

ADD ONS:

Vented Upgrade option for all Trade kerbs:

Simply pick the dome size you need then add this item to have your domes kerb include 2 Hit & Miss trickle vents. **Please Note:** This option can only be added at time of order

	TRICKLE VENT UPGRADE				
DESCRIPTION PART PRICE					
H	HIT AND MISS VENTS ON 2 EDGES	DTVA	£35.00		

All Domes Are Made To Order and Can Not Be Returned

NON-OPENING DOMES NON-VENTED (WITH KERB)

STRUCTRUAL ROOF OPENING	SQUARE DOMES	DOUBLE GLAZED TRIPLE GLAZED			LAZED
MAX	OVERALL SIZE	PART	PRICE	PART	PRICE
600x600mm	600x600mm (23½" x 23½")	DUD0606CL	£203.00	DUT0606CL	£263.00
750x750mm	750x750mm (29½" x 29½")	DUD0707CL	£254.00	DUT0707CL	£330.00
900x 900mm	900X900mm (35½" x 35½")	DUD0909CL	£294.00	DUT0909CL	£381.00
1050x1050mm	1050x1050mm (41¼" x 41¼")	DUD1010CL	£338.00	DUT1010CL	£435.00
1200x1200mm	1200x1200mm (47¼" x 47¼")	DUD1212CL	£428.00	DUT1212CL	£557.00
RECTANGUL	AR DOMES	DOUBLE GLAZED TRIPLE GLAZ		LAZED	
MAX	OVERALL SIZE	PART	PRICE	PART	PRICE
600x900mm	600x900mm (23½" x 35½")	DUD0609CL	£256.00	DUT0609CL	£330.00
750x900mm	750x900mm (29½" x 35½")	DUD0709CL	£284.00	DUT0709CL	£368.00
600x1200mm	600X1200mm (23½" x 47¼")	DUD0612CL	£321.00	DUT0612CL	£414.00
900x1200mm	900x1200mm (35½" x 47¼")	DUD0912CL	£417.00	DUT0912CL	£542.00

OPENING DOMES LINEAR OPENING(WITH KERB)

	- 1				
STRUCTRUAL ROOF OPENING	SQUARE DOMES	DOUBLE G	DOUBLE GLAZED TRIPLE GLAZED		LAZED
MAX	OVERALL SIZE	PART	PRICE	PART	PRICE
600x600mm	600x600mm (23½" x 23½")	DLD0606CL	£358.00	DLT0606CL	£388.00
750x750mm	750x750mm (29½" x 29½")	DLD0707CL	£431.00	DLT0707CL	£471.00
900x 900mm	900X900mm (35½" x 35½")	DLD0909CL	£496.00	DLT0909CL	£539.00
1050x1050mm	1050x1050mm (41¼" x 41¼")	DLD1010CL	£548.00	DLT1010CL	£660.00
1200x1200mm	1200x1200mm (47¼" x 47¼")	DLD1212CL	£792.00	DLT1212CL	£872.00
RECTANGUI	LAR DOMES	DOUBLE G	LAZED	TRIPLE G	LAZED
MAX	OVERALL SIZE	PART	PRICE	PART	PRICE
600x900mm	600x900mm (23½" x 35½")	DLD0609CL	£448.00	DLT0609CL	£483.00
750x900mm	750x900mm (29½" x 35½")	DLD0709CL	£479.00	DLT0709CL	£524.00
600x1200mm	600X1200mm (23½" x 47¼")	DLD0612CL	£667.00	DLT0612CL	£717.00
900x1200mm	900x1200mm (35½" x 47¼")	DLD0912CL	£772.00	DLT0912CL	£852.00

BATH AND SHOWER SUITES

OMING

Our NEW bath and shower room opening Spring 2018 at our Gillingham Branch
Featuring a comprehensive range of bathroom and shower suites for new build, refurbishment or commercial applications, including Doc M, with an extensive range of furniture and accessories



VALUE RANGE

RATH & KITCHEN SEAI ANT

High quality, acrylic based sealant that provides an effective, vet economical seal but is still easy to use.




PART

PRICE SBKSWH

£1.35

C3 Cartridge



both C3 & C4 Cartridges **PRO MASTIC GUN**

Heavy duty frame for use on C3 & C4 cartridges.

PART PRICE SMGP £10.59



ONE HOUR CAULK

Fast drying decorators filler and sealant that remains permanently flexible. Can be over painted with most types of paint.



PART PRICE **SOHCWH** £1.35

C3 Cartridge

CARTRIDGE CUTTER

A unique cartridge opening and nozzle trimming tool.

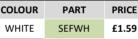


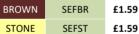




EXTERNAL FRAME SEALANT

A high quality acrylic based sealant that provides a long lasting, permanently flexible seal that can be painted over.







SUPERGLUE RANGE

CARTRIDGE ACCESSORIES

INDUSTRIAL SUPERGLUE 20grm Medium viscosity formula. For use on surfaces

where fast set is required. Bonds non porous surfaces such as most plastics, metals, glass, PVCu & rubber. Set time 5 to 15 seconds.





ROOF & GUTTER SEALANT

Quality butyl based sealant and adhesive, provides instant & permanent weatherproofing to a wide variety of roofing applications.



C3 Cartridge

MITRE FAST GLUF & **ACTIVATOR KITS**

Twin pack adhesive system of glue & aerosol activator. Can be used in various applications where its instant bonding properties will dramatically reduce assembly time.



PART

SG20

SIZE	PART	PRICE
STD	SMFK	£5.99
LRG	SMFKX	£12.99
	S	



▼ OUICK KEY ►

























SILICONES & SEALANTS

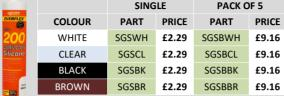
SILICONES

200 LMA SILICONE

5 for 4

For general glazing, weatherproofing & sanitary use. Can be used both inside and out and is easy to tool down.





SINGLE PACK OF 5 SX CONTRACTORS LMN SILICONE **COLOUR PART** PRICE PART PRICE Colour Range. A one component neutral cure silicone which can be used for sealing most SLMNBWH £11.00 WHITE SLMNWH £2.75 building, construction and glazing joints, Almost £2.75 SLMNBCL £11.00 CLEAR SLMNCL odourless and cures with atmospheric moisture to form a durable rubber seal. **BLACK** SLMNBK £2.75 SLMNBBK £11.00 C3 Cartridge **BROWN** SLMNBR £2.89 SLMNBBR £11.56 **Multi Saver** ANTRACITE **SLMNAG** £2.89 SLMNBAG £11.56

OAK

A High Quality low modulus non-corrosive

neutral cure silicone sealant that adheres

to virtually all substrates, both porous and

PREMIER 450 SILICONE



C3 Cartridge

4		SINGLE		PACK C	OF 5		
FLEX	COLOUR	PART	PRICE	PART	PRICE		
UNI+	WHITE	SMWH	£3.65	SMBWH	£14.60		
ders	CLEAR	SMCL	£3.65	SMBCL	£14.60		
cone	BLACK	SMBK	£3.65	SMBBK	£14.60		
	BROWN	SMBR	£3.65	SMBBR	£14.60		
200 200	BUFF	SMBF	£3.99	SMBBF	£15.96		

£2.89

SLMNOK

C3 Cartridge

Multi Saver 5 for 4

non-porous.

FOREVER WHITE SILICONE

Forever White is a superior silicone sealant that is permanently waterproof and flexible and ideal for sealing: shower bases and cubicles, wetrooms, around baths, sinks and basins. With Mould Shield anti-bacterial solution integrated into the manufacturing process, Forever White is guaranteed to stop black mould growth for 10 years.

COLOUR	PART	PRICE		
WHITE	SFWH	£5.69		
Forever White				

SLMNBOK £11.56

CLEAN ROOM SILICONE

Advanced neutral curing hygienic sealant that combines C3 Cartridge a powerful anti-bacterial compound with FDA Approved Food Compatibility. Prevents most common germs forming on its surface. Offers outstanding adhesion to most surfaces.

COLOUR	PART	PRICE
WHITE	SCRWH	£4.55



PRICE

SEALANTS

COLOUR

LEAD SEALANT
Specially formulated as
an alternative to
mortaring lead flashing
into brick, stone and
concrete. Provides a fully
waterproof joint that will
not crack or shrink.



PART

ALL WEATHER SEALANT

A universal co-polymer sealant that can be used for emergency building and roofing repairs. Usable in wet weather or damp conditions. Provides superior adhesion to most surfaces. Over paintable

with most paints and

stains.

COLOUR	PART	PRICE
WHITE	SAWWH	£3.65
CLEAR	SAWCL	£3.65
BLACK	SAWBK	£3.65



C3 Cartridge

For more detailed specifications visit www.cabp.co.uk

SEALANTS & ADHESIVES

GUN & NAIL EXTRA A high strength, gap filling adhesive providing extra bond strength and quick curing time.

Multi Saver 5 for 4



	SINGLE		PACK	Ur 5	
COLOUR	PART	PRICE	PART	PRICE	
BEIGE	SGAX	£2.89	SGABX	£11.56	
00.0-4.24					

C3 Cartridge

PINKGRIP WHITE Solvent free, white version of PinkGrip. It has all the benefits and will stick just about anything on a building site & also has a no-slump formula.

Multi Saver 5 for 4



		Silve	JLE	PACK	UF 5
	COLOUR	PART	PRICE	PART	PRICE
١	WHITE	SPGWH	£2.99	SPGBWH	£11.96
ı	C4 Cartri	dge			

CINICIE

MIGHTY STRENGTH GRIP &

GRAB ADHESIVE Instant grab adhesive that has initial bond strength double that of most other grab adhesives. For use internally or externally and even on damp or wet surfaces. This adhesive is solvent free, cures guickly and is water and weather proof. Suitable for bonding most materials but in particular for the fixing of large panels, wall boards and mirrors.

	SING	SLE	PACK OF 5		
COLOUR	PART	PRICE	PART	PRICE	
WHITE	SMSGG	£5.79	SMSBGG	£23.16	



C3 Cartridge

Multi Saver 5 for 4

DACK OF F

STIXALL The ultimate combination of building adhesive and sealant, with the most extreme power to both bond and seal virtually EVERYTHING to ANYTHING in almost all conditions, even in wet weather, on wet surfaces or even underwater.





		SING	ILE	PACK	UF 5
t	COLOUR	PART	PRICE	PART	PRICE
	CLEAR	STXCL	£7.99	STXBCL	£31.96
	WHITE	STXWH	£6.99	STXBWH	£27.96
	BROWN	STXBR	£6.99	STXBBR	£27.96

TRADERS MIGHTY STRENGTH SEAL &

FIX An all-round durable, flexible adhesive and sealant based on MS Polymer technology. Has excellent adhesion to non-porous surfaces, will bond to damp surfaces and is paintable with most paints. Is odourless, neutral and free of isocyanates.

Multi Saver 5 for 4



	SING	iLE	PACK OF 5		
COLOUR	PART PRICE		PART	PRICE	
WHITE	SMSPWH	£5.49	SMSPBWH	£21.96	
CLEAR	SMSPCL	£5.49	SMSPBCL	£21.96	
BLACK	SMSPBK	£5.49	SMSPBBK	£21.96	
BROWN	SMSPBR	£5.49	SMSPBBR	£21.96	

MUITI-PURPOSE **SEALANT/ADHESIVE** The ultimate sealant and ad-

nesive in one tube

One-stop, multi-purpose, waterproof, hybrid polymer sealant and adhesive. Sticks to almost any surface without the need for additional fixings, can be used in damp or wet conditions, can even be applied under water! Countless possibilities for use with CT1 sealant & adhesive.

 Food safe - conforms to ISE-**GA Standards**

- Anti-fungal and has excellent resistance to chemicals Bonding of Glass, Mirrors. Wood, Polystyrene, metals (Inc. lead)
- Can be over- painted Can be used in all salt-water environments so perfect for marine and boating

applications.

GREY SCT1GR f9.99 BFIGE SC1BF f9.99 OAK SCT1OK f9.99 CLEAR SCT1CL £10.99 **SILVER** SCT1SI £10.99 C3 Cartridge

PART

SCT1BR

SCT1BK

WHITE SCT1WH

PRICE

f9.99

£9.99

f9.99

COLOUR

BROWN

BLACK

MULTISOLVE The perfect tooling partner for CT1

A material remover in an easy to use handheld spray can. A cost-effective solution for a variety

- Fully compatible with CT1 sealant & adhesive • Safely removes wax, paraffin, printing ink, adhesives, sealants, grease, oil & more
 • Excellent as a pre-treatment for paints &
- adhesives Used in large number of trades from
- plumbers to stonemasons Leaves no oilv residue

300ml Spray can (Std) 500ml Spray can (Large)

SIZE	PART	PRICE
STD	SCTMSS	£6.99
LARGE	SCTMSL	£9.99

CLEANERS & LUBRICATION SPRAYS

PLASTIC, GLASS & HAND CLEANERS

PVCu SOLVENT CLEANER

This solvent based product is formulated to remove ingrained dirt from PVCu and most plastics. Also suitable to restore old windows and plastic garden furniture as good as new.

SAPC **f3.99**



1 Litre

PART PRICE PAPER GLASS WIPE

Made of extra strong. soft 2-ply paper for effective cleaning of plastic and glass around the home. onsite or at the work place.



SIZE

PRICE £4.79

LARGE 150M (30M2)

SGWXL £10.79

PART

SGWL

CREAM CLEANER

A solvent-free formulation designed to remove ingrained dirt and stains from PVCu window frames without scratching, Buffs to a deep sheen.

GLASS CLEANER

A powerful glass cleaning

agent containing a high level

a rapidly drying, smear and static free finish. May also be

used on tiling, VDUs, TV

screens and chrome.

of detergents and solvents for

SIROFLE

SOLVENT

SCC

PART PRICE

£2.69

1 Litre

PART PRICE

SEGC £2.49

WONDER WIPES

X-LARGE 280M (80M²)

Specially formulated to clean hands, tools and surfaces from wet and semi-cured paint. sealant, adhesive. bitumen, expanding foam, oil, grease and even silicone.



TUB SIZE 100 Wipes

300 Wipes

PART **PRICE** SWW

SWWGT £14.49

f6.69

SAFE NEXT TO INSULATED GLASS



SOLVENT FRFF







VALUE CLEANING KIT

The complete value kit to cover almost all standard jobs Consists of:

- 1 x 1lt Solvent Cleaner
- 1 x 1ltr Glass Cleaner
- 1 x Large Paper Tissue



PART

STCK

PRICE

£18.29

TRADERS CLEANER KIT

The complete all in one kit covers almost all cleaning jobs

Consists of:

- 1 x 1lt Solvent Cleaner
- 1 x 1ltr Cream Cleaner
- 1 x 1ltr Glass Cleaner
- 1 x Extra Large Paper Tissue



GEOPANEL CLEANER A powerful cleaning agent designed

specifically for cleaning geopanels 500ml SPRAY BOTTLE



LUBRICATION SPRAYS

POLYCARBONATE CLEANER

Designed to deal with dirt & grime on polycarbonate roofs whilst protecting the external coatings of the sheet. Diluting can produce 20 times more!

PART PRICE

1 Litre



1 Litre

MULTI-PURPOSE SPRAY

Has 100's of uses around the home, garage, workshop and in industry. Penetrates rusted parts and fastenings to assist dismantling & lubricating.





PART PRICE **SMPS** £2.99

PRICE





400ml

SS £2.99



SILICON SPRAY

Ideal for lubricating rubber seals and 'o' rings on guttering, plumbing plus 100's of uses around the home, workshop and business.

EXPANDING FOAMS

FIX & FILL (HANDHELD)

Quick setting foam which expands greatly on application and yields up to 50 times original can contents. Can be cut, sawn, plastered and sealed over. **700ml**



GUN GRADE FOAM

Quick setting foam which expands greatly on application and yields up to 50 times original can contents. Can be cut, sawn, plastered and sealed over. **700ml**



FOAM CLEANER

Removes wet and uncured foam. Attaches to the Foam Gun for precise cleaning or attach the included spray nozzle for hand-held use.



PΔRT

PRICE

FOAM GUN

700ml

Gives greater foam application in hard to reach places.

Ensure gun is cleaned after use with SFFC

PAS FOAM APPLICATOR CON	PART	PRICE
	SFFPG	£22.99

FOAM EATER

A paste designed to safely remove cured PU foam from most surfaces. Its consistency makes it suitable for both vertical and horizontal use.



For more detailed specifications visit www.cabp.co.uk

WT1

WT1 PAINT ON ROOF REPAIR, SEALING & WATERPROOFER.

COVERAGE Up to 10Sg/M

WIDTH

75mm (3")

100mm (4")

150mm (6")

225mm (9")

300mm (12")

PART PRICE

WT1 is a complete new formulated compound with a combined polymer and polyurethane union, which forms a 100% waterproof membrane and remains stable with weather fluctuations, without shrinking or cracking. It is ideal for the quick repair of flat and sloping roofs, and for tanking, with one application straight from the container. It is also used on concrete terraces, balconies and floors, and under ideal conditions, can be rendered or plastered.



PART

SFR3

SFR4

SFR6

SFR9

SFR12

PRICE

£8.49

£9.49

£13.99

f19.49

£29.49

FLASHING TAPES & PRIMER

SELF ADHESIVE FLASHING

A strong self-adhesive flashing tape comprising of an aluminium foil and a bitumen rubber adhesive. The adhesive forms a strong waterproof seal by the simply pressing the tape into place by hand.

Benefits

- Replaces need for lead flashing.
- Self-adhesive requires no separate glue.

Surface Preparation

All surfaces must be dry, sound and free from oil, grease and dust Remove all loose material by scraper or wire brush. Porous surfaces, such as concrete or brick, should be primed using FLASHING PRIMER and allowed to dry.





FLASHING PRIMER Bitumen and Flashing Primer is a thin black primer used to give a key prior to applying

give a key prior to applying bitumen paints, roof coatings and flashing.



SIZE	PART	PRICE
L LITRE	SFRP	£5.49

PLASTIC HEAD PINS & NAILS

Plastic head pins & nails are used most commonly with UPVC fascia, soffits & trim installations, but can be used with virtually any job. These fixings are made out of stainless steel and have colour matching caps on their head.

Available in two different grades:

- 14 Gauge (30mm & 40mm long pins) ideally used with nothing thicker than 10mm
- 10 Gauge (50mm & 65mm long nails) Ideally used with any of thicker products (10mm+)

WHITE HEADED PINS (14 Gauge) QTY PART SIZE **PRICE** PP30WH £1.85 25 30mm PPB30WH £8.95 200 PP40WH 25 £1.89 40mm 200 PPB40WH £8.99

WHITE HEADED NAILS (10 Gauge)					
SIZE	QTY	PART	PRICE		
50mm	25	PP50WH	£2.79		
SUITITI	100	PPB50WH	£8.95		
CEmm	25	PP65WH	£2.85		
65mm	100	PPB65WH	£8.99		

COLOU	COLOUR MATCHED			QTY	PART	PRICE
PINS	PINS & NAILS			25	PP30*	£1.95
COLOUR CODE			30mm	200	PPB30*	£11.95
			10	25	PP40*	£1.99
BLACK	*=BK		40mm	200	PPB40*	£11.99
CARAMEL	*=CM			25	PP50*	£3.95
DARK BROWN	*=BR		50mm	100	PPB50*	£11.95
STORM GREY ANTHRACITE GREY	*=SG *=AG	7 7		25	PP65*	£3.99
PALE GOLD	*=PG		65mm	100	DDDCE*	611.00
				100	PPB65*	£11.99
ANTHRACITE GREY PINS ARE NOT AVAILABLE IN 30mm & 50mm LENGTHS						

BARBED NAILS

30mm BARBED NAILS STAINLESS STEEL						
Designed to be used as a hidden	25 PA	ACK	200 BOX			
fixing with most cladding ranges &	PART	PRICE	PART	PRICE		
many other applications.	SN30	£0.89	SNB30	£4.99		

SCREWS & CAPS

PLASTIC SCREW CAPS	COLOUR	PART	PRICE
For use with No 8 screws the cap size is 13mm diameter and supplied in packs of 25	WHITE	SCSWH	£0.99
	BROWN	SCSBR	£1.99
	BLACK	SCSBK	£1.99
	CARAMEL	SCSCM	£1.99
Extra Large Caps 18mm Diameter Pack of 25	WHITE	SCLWH	£2.49

		8mm x 8g		30mm x	(8g
PLASTIC HEADED	COLOUR	PART	PRICE	PART	PRICE
SCREWS Supplied in packs of 10	WHITE	SP18WH	£2.87	SP30WH	£3.25
	BROWN	SP18BR	£2.98	SP30BR	£3.65

1	STAINLESS ST				EE	L SCF	REWS	200000	222222222
COUNTER SUNK HEAD						ROUND I	HEAD 'PAI	N'	
SCREW	PAC	K 25	вох	250		PAG	CK 25	вох	250
SIZE	PART	PRICE	PART	PRICE		PART	PRICE	PART	PRICE
¾″ x 8	SC3	£0.83	SCB3	£5.95		N/A	N/A	N/A	N/A
1" x 8	SC1	£0.94	SCB1	£7.92		SR1	£0.94	SRB1	£7.92
1¼" x 8	SC12	£0.97	SCB12	£8.50		SR12	£0.97	SRB12	£8.50
1½" x 8	SC15	£1.04	SCB15	£8.95		SR15	£1.04	SRB15	£8.95
2" x 8	SC2	£1.30	SCB2	£9.99		SR2	£1.30	SRB2	£9.99

STEEL SHEET FIXINGS

DRILLFIX PACK OF 10

SIZE	PART	PRICE
20mm	FSD20	£1.98
38mm	FSD38	£2.39
50mm	FSD50	£2.63
70mm	FSD70	£2.99

Self-drilling 5.5mm with 8mm hexagonal head & rubberized sealing washer



*Colour matching caps available

TAPFIX PACK OF 10

SIZE	PART	PRICE
38mm	FST38	£2.48
50mm	FST50	£2.69
75mm	FST75	£2.89

Self-tapping 6.5mm with 8mm hexagonal head & rubberized sealing washer. *Pre drilled holes required*



*Colour matching caps available

COLOURED CAPS FOR FIXINGS

PACK OF 10						
COLOUR	PART	PRICE				
MERLIN GREY	FCCMG	£0.49				
GOOSEWING GREY	FCCGG	£0.52				
OLIVE GREEN	FCCOG	£0.53				



For covering tops of an 8mm hex head fixing.

BIG 6 PROFILE SHEET FIXINGS

Supplied for use with Big 6 Profile corrugated sheets & also any Fibre Cement sheets.

8mm hexagonal head and sealing washer 6.5 x 130mm



ONDULINE/ONDUVILLA FIXINGS

73mm ONDULINE/ONDUVILLA NAILS 10 PACK 400 BOX COLOUR PART PART PRICE PRICE BLACK f1.49 **ROBNBBK** f16.99 ROBNBK £16.99 GREEN RORNGR f1.49 RORNBGR RFD ROBNRD f1.49 ROBNBRD f16.99



CORRUGATED SHEET FIXINGS

PACK OF 10						
TYPE	PART	PRICE				
PLATED STEEL	RFM	£0.33				
PLATED STEEL	RFS	£0.99				
STAINLESS STEEL	RFX	£1.49				
	TYPE PLATED STEEL PLATED STEEL	TYPE PART PLATED STEEL RFM PLATED STEEL RFS STAINLESS STEEL RFX				



All supplied with washers

(Please note RFX fixings include Spacers)

J BOLTS & WASHERS

	PACK OF 10 (BOLTS INCLUDE NUTS)						
	DESCRIPTION	SIZE	PART	PRICE			
	J HOOK BOLTS	60 x 6mm	FJ60	£1.99			
	J HOOK BOLTS	80 x 6mm	FJ80	£2.25			
	J HOOK BOLTS	100 x 6mm	FJ100	£2.44			
	J HOOK BOLTS	140 x 6mm	FJ140	£2.75			
	SCAFFOLD BOLTS	90 x8mm	FJS90	£3.79			
	SCAFFOLD BOLTS	150 x 8mm	FJS150	£8.37			
	PVC WASHER	28mm	W28	£0.96			
ì	STD CAP (clear)	28mm	WC28	£0.78			
	DEEP CAP (clear)	28mm	WDC28	£0.99			





TOOLS FOR ALL JOBS



LEVELING & MEASURING 600mm QUICK CLAMP

JS/WERLINE C





UNIVERSAL	CUT	PART	PRICE
For use with Timber	COARSE	TUNPRE	£8.49
planks, hardwood and MDF.		(a)	
	PREDA	KSON FOR	


FIRST FIX	CUT	PART	PRICE
For use with Rough sawn	MED	TFIPRE	£8.49
timber, garden posts & joists.			
0 \$	PEAR & JAC	FOR •	

SECOND FIX	CUT	PART	PRICE
For use with Planed wood	MED	TSEPRE	£8.49
& skirting.	PEAR & JAC	CKSON TOR	0
③ ==== 0	Silven -	- Company of the Comp	-

	PREDATOR X	CUT	PART	PRICE			
	Cuts on both strokes & can	MED	TXPRE	£9.99			
	be used with almost all wood and plastics except						
	polycabonate OSPEAR & JACKSON						
1	Statement Asserts	formitte francesium (and find the first first francesium)	Allegan Frank - For May	natural and			

SPIRIT 🥊		SIZE	PART	PRICE
LEVELS (3	450mm	TSL4	£5.49
Made to last from		600mm	TSL6	£6.99
aluminium with rubber stoppers.	18	900mm	TSL9	£8.99
rubber stoppers.	10	1200mm	TSL12	£11.99
	12	1800mm	TSL18	£17.99





PART

TH8

PRICE

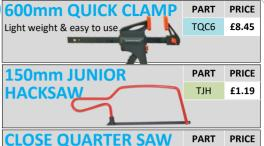
£3.99



FITTERS FRIENDS

	CLAW HAMMER	7
	8 Oz hammer with fiberglass	
	8 Oz hammer with fiberglass Shaft.	
İ		

FLAT PRY BAR	PART	PRIC
Ideal for use on fascias	TFB	£3.8
	-	





TTOH

£4.49

Designed to use new or

damaged hacksaw blades

	CHISEL SET 5 piece	PART	PRICE
l	Forged, bevel-edged chisels. Hardened,		
	tempered and sharpened.	TC5	£10.65
ļ	Polypropylene handles.		
l	Sizes 6, 13, 19, 25		
l	and 32mm. Supplied		
	with blade guards	4 - 10 11	

١	with blade guards				
	HOLE	ITEM	PART	PRICE	
ш	CUTTERS &	ARBOUR	THSA	£4.95	
П	ARBOUR	70mm CUTTER	THS70	£7.99	
ш	Ideal for use with	114mm CUTTER	THS114	£14.95	
Ī	our circular				
ł	vent disks.				

GENERAL ACCESSORIES

CHALK LINE SET 3pce

Includes Hi-Vis 16m chalk line, 115g of blue chalk in airtight container and a handy line level. For accurate line marking





RIVFT GUN

extra comfort & safety.

PVC TRIM CUTTER

degree & Cushion grip handles for

Comes with a Multi angled base 45-90

For use with 2.4



PART PRICE

PART PRICE

TPVCC £19.95

DOUBLE TAPE

CARGO LASHES 750kg rated, weather-resistant straps quick release

PRICE DESC PART SINGLE TCI 9 £4.79

4 PACK TCLS9 £17.99



3.2.4.0 & 4.8mm



THRG £4.99

PRICE

£5.99

PRICE

£3.99

PART

TR4812

SIZE PART PRICE 25mm x 35M TDT25 £4.49

Powerful bond, for internal or external use.

PACKERS

Each pack has 100 packers ranging in size from 1.2.3.5 & 6mm

PRICE PΔRT

£5.99





FOAM DOUBLE SIDED TAPE

10mm x 50M TDST50 £6.39

As used by traders, Ideal for sticking trims and an essential for window fitters.

TWP



RUBBLE SACKS

DOME HEAD RIVETS

these are tear resistant and fully reusable.

Pack of 100 4.8 x 12mm



DUCT TAPE

TGT50 £4.79 50mm x 50M

Tough, durable, with high Quality adhesive.

5/16" NUT DRIVER For use with Drill fast & Tap fix

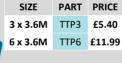
fixing range



PART

PRICE

TARPAULINS Long lasting, Water tight & tear resistant.



STRAPPING

BUILDERS TAPE

50mm x 25M TST50 f3.99

Clear & Strong, ideal for securing bundles & sheets.

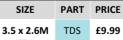
SDS **MASONRY** BITS

6mm TSDS6 £1.69 TSDS65 £1.75 6.5mm TSDS8 £2.09 Sensibly priced 8mm 210mm long. TSDS10 £2.29 10mm 12mm TSDS12 £2.50

SIZE

DUST SHEETS

100% Cotton Ideal for covering carpets furniture and all general areas of work.



MASKING TAPES



PVC Tape ideal jointing PVC and polythene sheets and membranes.

50mm x 33M TBT50 £2.89

25mm x 50M

TMT25 £1.39 50mm x 50M TMT50 £2.29

General purpose trade quality tape for masking.

TERMS AND CONDITIONS

TERMS & CONDITIONS

In these terms and conditions — "C & A Building Plastics" means, C & A Supplies Ltd and any other connected organisation that supplies the goods ordered by you and any successor to its business; "We and Us" means C & A Supplies Ltd either alone or together with you, as the context requires; "Working day" means every day of the year except weekends, and English statutory and public holidays; "You" means the person ordering goods subject to these terms and conditions.

C & A Supplies Ltd Courteney Road Gillingham Kent ME8 0EZ

Registered in England under no 3895992 VAT Registration no. GB 248096048

To contact us by telephone, please ring 01634 374444

Please see the website for

- > Trade counters opening times
- > Updated Terms and Conditions
- > Delivery Information

You can always contact us using the Contact Us Form online or emailing cs@cabp.co.uk.

Privacy - C & A Supplies Ltd are committed to protecting your privacy, we will only use your information lawfully in accordance with the data protection act 1998. The information we collect about you enables us to service your needs, but in order to do so we may pass your contact details on to a third party for delivery proposes, and by placing an order with us you are consenting to this.

Your Order—You will have an opportunity to check and correct any errors on your order up until the point at which you submit and pay for your order. All orders made by you through cabp.co.uk are subject to acceptance by us. We may choose not to accept your order for any reason and will not be liable to you or to anyone else in those circumstances. After submitting an order to us we will send you an order acknowledgement email with your order number and details of the goods that you have ordered. Please note this email is an acknowledgement and is not an acceptance of your order. Stock availability information is not available on cabp.co.uk. If you order goods which are not available from stock, we will contact you by email or by telephone to discuss how you wish to proceed. You will have the option to wait until the goods are available from stock or cancel your order in accordance with our returns policy. Unless we have notified

you that we do not accept your order or you have cancelled it in accordance with our returns policy, we accept your order 7 days after the date of order or when the goods are delivered, whichever is earlier.

Liability – We shall not be liable to you where performance of any of our obligations to you is prevented, frustrated or impeded by reason of acts of God, war and other hostilities, civil commotion. strikes, accident, lock outs, trade disputes, acts or restraints of Government, imposition or restrictions of imports or exports or any other cause not within the reasonable control of C & A Supplies Ltd. If any part of these Terms and Conditions is found to be unenforceable as a matter of law, all other parts of these Terms and Conditions shall not be affected and shall remain in force. All sizes quoted are approximate. Where C & A Supplies Ltd. agrees to provide a specifically designed plan, the Customer agrees to check the accuracy and suitability of the plan. C & A Supplies Ltd cannot advise on planning permission or building regulation issues. Asbestos may be found in some older properties. If you have any concerns about the presence of asbestos you should seek advice from a licensed asbestos company. The Customer is responsible for obtaining all necessary planning permission and local authority consents and permissions for any work to be carried out. Any plan drawn by C & A Supplies Ltd is, and remains, its property and may not be reproduced in whole or in part without its previous written consent. To the extent permitted by law, C & A Supplies Ltd accepts no liability for any loss, damage or injury arising as a consequence of the advice provided.

Law - These Terms and Conditions and any contract between us shall be governed by and construed in accordance with English law and the English Courts shall have jurisdiction over any disputes.

Prices — The prices of the product are clearly shown with and without VAT online and without VAT in our catalogue. Prices do not include delivery charges. On occasion, the prices payable in respect of goods advertised on cabp.co.uk may differ from those prices payable at the same time in C & A Supplies Ltd branches. We are under no obligation to honour any cabp.co.uk prices in the event that they differ from those in branch. Similarly, we are under no obligation to honour in-branch prices in the event that they differ from those on cabp.co.uk. Prices that are reduced for sales and promotions are only valid for the specified period and that branch offering those items. We reserve the right to adjust prices, offers, goods and specifications of goods on cabp.co.uk at our discretion at any time before (but not after) we accept your order. Although we endeavour to ensure that all pricing information on cabp.co.uk is accurate, occasionally an error may

occur and goods may be mispriced. If we discover a pricing error we will, at our discretion, either contact you or ask you whether you wish to continue with the order at the correct price or notify you that we have cancelled your order. We will not be obliged to supply goods at the incorrect price.

Discounts – May be withdrawn at any time and are subject to change and are given at C & A Supplies Ltd.'s discretion.

Product availability - C&A reserves the right to alter published prices and specifications and withdraw products and services without notice. We will not be held responsible for any costs incurred by a customer when a price, specification, product or service is withdrawn. Where a customer has placed an order based on an obsolete price, specification or service, C&A will inform the customer and wait for further instruction. If payment has already

been made for such goods or service, the customer shall be entitled to a full refund for all items that are not then required.

Property – Property of the goods shall not pass to the customer until payment is made in full. If the customer defaults in punctual payment of any sum due we shall be entitled to repossess any goods that remain our property.

Payment - The total cost of your order is the price of the goods and delivery charges as set out in our delivery information. Payment can be made by most major credit or debit cards. PayPal, bank transfer or cash. You must confirm that the credit/ debit card being used is yours, all credit/debit card holders are subject to validation checks and authorisation by the card issuer. If the issuer of your card refuses to authorise payment we will not accept your order and we will not be liable for any delay or nondelivery and we are not obliged to inform you of the reason for the refusal. We are not responsible for your card issuer or bank charging you as a result of our processing of your credit/ debit card payment in accordance with your order. PayPal payment orders will only be accepted for orders that are for delivery and are subject to PayPal's confirmation of funds. This can in some circumstances take several days. Bank transfers are manually checked and verified, and although you can have instant transfers this does not mean that we are able to instantly check and validate the payment. This process can take a few minutes or a couple of days and no agent should be sent to collect an order until after you receive your order acknowledgment. Cash will be checked to verify its legitimacy and legality, cash will not be accepted if it is not legal tender or if we have any suspicion as to its legitimacy.

CONTINUED ON PAGE 99

TERMS & CONDITIONS

CONTINUED FROM PAGE 90

Colour – Due to batch production C&A cannot guarantee a colour match between materials ordered and supplied on separate orders or products of different dimensions.

Fitness of goods - No goods are sold as fit for any particular purpose. All hints, tips and work practice advice published by C&A in its catalogue, web site and advertising are given without detailed knowledge of the customer's application and cannot be relied upon. Customers must satisfy themselves that materials ordered meet the building regulations and codes relevant to the purpose for the intended use.

Faulty Products – If the product you purchase is faulty we may offer a repair, exchange or refund as appropriate in accordance with your consumer rights. Please call us on 0845 165 165 8 or emailing cs@cabp.co.uk

Delivery - The products that C & A deliver are often large in dimension, therefore optimised routing of specialist vehicles is often undertaken to perform the deliveries. This often means that accurate dates are not available at the time of placing the order and often an estimated timeframe is given. We make 98% of all deliveries within 10 days however It is suggested that you allow up to 30 days if your project is time sensitive. For this reason, delivery time is not considered of essence of the contract unless specifically set out in writing with special delivery charges and acceptance. C & A will do all that it reasonably can to meet the date given for delivery. In the case of unforeseen circumstances beyond the reasonable control of C & A, we cannot be held responsible. In such circumstances C & A will contact the Customer and agree an alternative date. The Customer will also do all that he/she reasonably can to enable the delivery to take place on the given date. In the case of unforeseen circumstances beyond the reasonable control of the Customer they must contact C & A and agree an alternative date. The delivery service is for delivery to the sites kerb side only, C & A are not responsible for placement into gardens, and building sites etc. and the customer should ensure that suitable labour is provided for this at the time of delivery. As soon as C & A has delivered the goods, the Customer will be responsible for their safekeeping and C & A will not be responsible for any damage or fault arising from incorrect storage. If the Customer delays a delivery, C & A's responsibility for everything other than damage due to its negligence will end on the date C & A agreed to deliver the order as set out in the contract. Ownership of the goods shall remain with C & A and shall not pass to the Customer until the agreed price for them, together with all other sums due from the Customer to C & A, have been paid in full.

Damaged or missing items collected - It is the customer's responsibility when collecting goods from our premises to check

they have all the items ordered and that they are in good condition. C&A cannot accept responsibility for damage or shortages once collected goods have left our premises. Where a customer has arranged for a third party to collect goods on their behalf, the same conditions apply as it is your responsibility that your agent undertakes this.

Damaged or missing items delivered - You must contact us within 72hours with details of the damage, we may ask you to send photos to better understand which items are damaged. Notification after this time will result in claims being rejected. Deliveries by our own transport must be checked with our driver at the time of delivery and any damage must be clearly noted on the paperwork before you sign. Deliveries by carrier that have arrived damaged should not be accepted unless the carrier accepts the damage and can provide written confirmation to that effect. Signing "unchecked" or similar is agreeing to accept the delivery damaged or otherwise. C&A will not be liable for any costs or compensation for missing or incorrectly delivered items.

Returns Policy - C & A Building Plastics are proud of the products we supply and want our customers to be happy with the products they purchase. To this end we offer a 14 calendar day returns period where we will accept return of our standard products that are in resalable condition, even if it's just because you would prefer a different colour.. you can return to either branch. This is for standard products and excludes nonstandard products that are customised to your requirements; for examples domes are manufactured to your requirements from specific specification criteria and so are custom made to your requirements. The entire product that you purchased must be returned, we cannot accept a component of the product on its own. Simply contact us within 14 days and inform us in writing that you wish to return the product and then return the item with a copy of your acknowledgment / invoice that includes the products being returned within 30 days from your request to return. Upon return we will inspect the items to ensure they are in acceptable condition. Those that are damaged, dirty or otherwise deemed to be in an unsalable condition will not be accepted for refund. If the returned items are part of an order with multiple items on it and not all items are returned then the delivery charge will not be refunded as it will be associated with the items not returned. If the entire order is returned then the standard delivery charge that would be applicable to the items will be refunded. The additional value for premium service will not be refunded for example express services. It is your responsibility to return the items to us, you are responsible for their safe transit and the costs incurred in their transportation. If you are returning the product to a branch we must be notified which branch this is when you notify us in writing. If you are unable to return the items yourself, we can arrange for

the return transportation. Due to the various different products we supply and their varying degrees of difficulty in transportation we are unable to give the exact costs here for the products return. however we will estimate these costs at the time of applying for the return of the items and these do not normally exceed £100. Delivery charges are normally subsidised by the products and do not reflect the true economic costs involved in their dispatch, to this extent, the cost of return deliveries are therefore not subsidised and can be higher than those charged for dispatch. Goods can only be collected from the site at which we made delivery. We will attempt to make the collection within 30 days from the agreement. The driver is not responsible for checking the condition of the materials. Checking the returned materials takes place when received back at the depot and their condition is assessed. If your order qualified for a bulk discount then it is deemed that all the items within this order were discounted proportionally to achieve this discount, your returned item will be refunded at the value that you paid for them. For example an order of £750 with a bulk discount of 10% has a product returned of the value of £100 list price, proportionally this item was discounted by £10 to achieve the bulk discount and so the price paid for the item was in fact £90. Refunds are made in the same format as the payment was made unless otherwise specifically agreed and will be made within 14 days of receiving the returned items.

Legislation - These terms and conditions are in accordance with current business and consumer legislation and do not affect your statutory rights, you can find more from the Citizen's Advice Bureau on the following link: http://www.adviceguide.org.uk/england/consumer e.htm

Please see your order Acknowledgment for the latest Terms & Conditions

Please see the website for

- > Trade counters opening times
- > Updated Terms and Conditions > Delivery Information

https://www.cabp.co.uk/

YOUR CONSUMER RIGHTS ARE NOT AFFECTED For further information please see the following website pages. http://www.tradingstandards.gov.uk/

A larger print version is available on our website

https://www.cabp.co.uk/Terms-And-Conditions.htm
Alternatively we can email or print a
copy

MAPS & DELIVERY INFORMATION



GILLINGHAM BRANCH

Courteney Road Gillingham ME8 0EZ

Tel: 01634 37 44 44 Fax: 01634 36 66 44



LONDON BRANCH Bidder Street

Canning Town E16 4ST

Tel: 0207 474 0474 Fax: 0207 474 5055

ONLINE: www.cabp.co.uk
POST: Send to either branch

OUR DELIVERY SERVICE

The sheer size of many of the products dictates that special care with handling and transportation is required. For these. C & A deliver most products directly to the customer using our custom-built vehicles operated by our own employees. The route

planning for these vehicles is dependent on the areas from which new orders are received and is calculated on a daily basis, but we aim to visit all areas of the UK at least once every 10 working days. Please note that whilst we try to maintain a 10 day rota, there are many factors beyond our control that prevent us offering any

guarantee of any delivery dates



(Floods, Snow, Road Closures etc.) We will always try our best to make every delivery but should we ever have to abort then we will always contact you. When your order has been dispatched we will send an email and a text message. Please note this message is only to advise you that your order is on its way. We always ring the customers the day before delivery, this is normally the driver and they will provide you with an expected delivery time scale. If there are any unforeseen delays whilst on route we will contact you with an update.

SMALL ITEMS—Orders for small items will normally be sent by carrier or post as this maybe the fastest method of delivery, customers will need to sign for these deliveries. Customers with very specific build dates are advised to order at least 28 days in advance and should be prepared to store the materials on site. Urgent orders can sometimes be sent by carrier on a next day delivery service but you will need to contact us directly to ascertain the feasibility of the products you require and the cost of doing so.

DIRECT TO CUSTOMER— Some products are delivered "Direct-To-Customer" as they are shipped from the manufacturer. These deliveries are normally an AM or PM delivery time and date and we will always advise the customer of this as soon as we have the information. This is normally the day before the delivery.

SPECIAL / URGENT GOODS— It may be possible to load special or urgent deliveries onto a C & A vehicle that is scheduled to cover a different area or arrange for another driver to make the special delivery. Customers wishing to enquire about Special / Urgent delivery should contact us for availability and cost, but should bear in mind that vehicle running costs are £275 a day and our delivery schedules deal with a volume of customers all over the UK, therefore we cannot delay a vehicle that already has a full load of orders and which is ready to depart. For both C&A transportation and carrier, remote areas of the UK may incur a higher delivery cost than those listed, in which case the customer will be advised of the delivery cost before order acceptance.

STANDARD DELIVERY CHARGES

White, Grey & Dark Grey Zones

Here at C & A Building Plastics we supply a wide range of materials of all different shapes and sizes, many of which are very large and require extralarge vehicles for the transportation. We only charge one set delivery charge, regardless to the quantity or mix of materials ordered, and these delivery charges often do not cover the cost involved. We welcome customers who wish to organise their own transport to collect materials; but we understand this is not possible for everyone and so offer this delivery service.

These charges are for deliver to the site kerb side, or nearest permitted available parking position, on our standard delivery service (you need to ensure that suitable labour is available on site for the handling of the materials purchased.). Additional services are available such as two man delivery, express delivery, specific date delivery, but these are subject to availability and are by quotation only, if you are interested in these services you should call 01634 374444 for a quote.

With the wide variety of products, some materials are more difficult to transport than others; so we have colour coded the products to help represent this and charge different delivery prices accordingly. Below is our delivery charge table detailing the standard delivery prices:

DELIVERY CHARGE GRID for Standard Delivery				
	Product Colour Code:	Price:		
S	GREEN	£4.95		
М	TURQUOISE	£9.95		
M/L	YELLOW	£19.95		
L	PURPLE	£24.95		
X/L	BROWN	£39.95		

Dark Blue Zones: Due to the locations of these zones and the specific logistic issues they represent, delivery charges and timescales are by quotation only. Please call us on 01634 374444 for a personalised quote.

STANDARD DELIVERY TIMESCALES White, Grev & Dark Grev Zones

The timescales quoted here are for our standard delivery and are subject to the materials being in stock at the delivering depot at the time of the order being placed. 98% of all orders are delivered within the times scales quoted below and most are delivered within only a few days. The table below is for guidance only, and not as a guarantee.

We always notify you before delivery is due to ensure someone is available. If you require a specific date delivery you should call us on: 01634 374444 for a quote

STANDARD DELIVERY TIMESCALE			
Postcode Colour Code:	Normally Within The Following Number of Working Days		
WHITE	5		
LIGHT GREY	10		
DARK GREY	15		
DARK BLUE	BY QUOTATION		

LONDON & SURROUNDING





HOW TO ORDER











> ONLINE - Go to www.cabp.co.uk

Our Online Shop is open all day, everyday, 365 days of the year. You will find all our products listed online, plus any special offers we currently have running. With our fast and secure servers you can be confident that all of your information is securely encrypted. Our automated shopping cart calculates your bulk order discounts for you so getting quotes and placing orders are fast and easy. **ESTABLISHED**

> BY PHONE - Call 0845 165 165 8 - 01634 374444 - 0207 474 0474

Our sales team are on hand to provide advice on materials and to put together quotes and orders for you based on your requirements. With payment by card, orders will be processed immediately with a detailed Order Acknowledgement sent immediately for confirmation. For cheque payment, your order will be prepared and processed as soon as the cheque has cleared. By phone our sales team are available 7:30am - 4:40pm Mon - Fri, 8.30am - 12 noon Saturdays.

> BY POST -- C & A Building Plastics. Courteney Road Gillingham Kent ME8 0EZ or Bidder Street, London E16 4ST

Use the Order Form at the back of this catalogue should you wish to order by post. If ordering on your own stationery, please list vour requirements in the following order: PRODUCT/ PART No/ UNIT PRICE /QUANTITY/ TOTAL COST. Total the cost of your materials. subtract any bulk order discount applicable, add the delivery cost, and then add VAT. Send your order with payment in full by cheque, made out to C&A Supplies Ltd.

> BY FAX - Fax 0845 165 165 9 - 01634 366644 - 0207 474 5055

Please see the "By Post" section for details of how to list your requirements and calculate costs and discounts. Where payment is made by card, orders will be processed immediately. Where payment is made by cheque, the order will be prepared and processed as soon as payment is received.

> OVER THE SALES COUNTER—See website for branch opening times www.cabp.co.uk

Cash and card payments are accepted we do not accept cheques for trade counter orders. PLEASE NOTE: Payment over the phone for collection and cash on delivery facilities are NOT available. Ledger accounts will be considered for regular customers.

DISCOUNTS

If you are working on any form of building project then you want to save as much money as vou can. At **C&A** we recognise that money does not grow on trees and to keep costs as low as possible we have a simple discount structure that gives generous discounts based on vour order value.

Goods Value DISCOUNT **Excluding VAT** Over £1000.00

10%

example:- £1000 nett will get £100 discount

TRANSPORT & STORAGE

All plastic building materials should be kept flat during transport and storage. If stacked, materials must then be covered with a light-proof sheet to prevent direct sunlight overheating the interior of the stack, with all products flat and level without excessive weight on the bottom layers.

Invoice Address					Delivery Address	
Name					Name	
Address					Address	
			_ Post Code _			Post Code
Telephone Number					Telephone Number	
Mobile Number			(At least one nu	mber is required)	Mobile Number	(At least one number is required)
ITEM DESCRIPTION PART PRICE EACH QUANTITY LINE TOTAL			LINE TOTAL	Additional Information/ Delivery Instructions If your address does not have a house number or is hard to find then please provide us with additional information that will assist our drivers in making the delivery. If we are unable to contact you or our driver		
	S40WH	£5.29	2	£10.58	cannot locate the delivery address then we may abort the deliver	y and have to reschedule it for a later date.
					DELIVERY CHARGES	BULK ORDER DISCOUNTS
					Delivery is charged on all orders and is calculated using two pieces of	Good Value DISCOUNT
					information.	Exl VAT £1000.00 and above 10%
					1) The physical size of the item 2) The area/zone it is being delivered to	example :- £1000 nett will get £100 discount
					You are only charged for the largest item	50th Anniversary
					on your order and not separately for each item.	FREE
					For full details please see page 100	Gifts throughout 2018 to celebrate our 50th Anniversary
					Tot full details please see page 100	See Website For Details
1968 - 2018 Total Goods Value				The following credit & debit ca		
Less Bulk Order Discount Total				VISA VISA Mastercard Maestro JCB		
		(see page 100) De	elivery Total		☐ Cash ☐ Cheque	Credit Card
Anniversary Bullialing Plas	WES	Add VAT @	20% Total		Please provide a contact number if paying by credit card	

C&A Building Plastics featured products!.....



BATH & PLUMBING CENTRE

SEE PAGE 88



15 & 22mm PLUMBING

SEE PAGES 39-40

50th Anniversary FREE Gifts



FREE GIFTS
With all orders
over £50 nett

SEE WEBSITE

NATIONAL SALES 01634 37 44 44



NATIONWIDE DELIVERY SERVICE.

Delivering service & quality across the UK

