Orbus Zenit Truss Kit


OEZNKIT


- Kit includes:

- 24 x 6-way junction boxes
 2 x 24" straight truss lengths
 2 x 30" straight truss lengths
- 10 x 36" straight truss lengths
 16 x 46" straight truss lengths
- 20 x 90° curved truss lengths
- full set of quicklock connectors
- 2 x junction bases
- 1 x counter
- 1 x 24" internal shelf
- 12 x 50 watt spotlights
- 1 x OCF2 molded case
- 2 x OCT molded cases

Fits in a 20' x 20' space

Refer to related graphic template for specific information on sizes and bleeds.

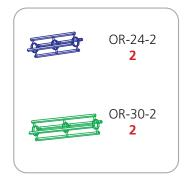


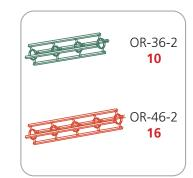


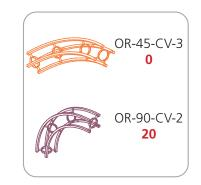
We are continually improving and modifying our product range and reserve the right to vary the specifications without prior notice. All dimensions and weights quoted are approximate and we accept no responsibility for variance. E&OE. See Graphic Templates for graphic bleed specifications.

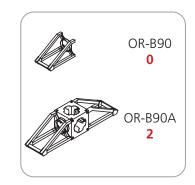
ZENIT PIECE COUNT:



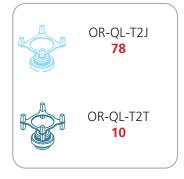




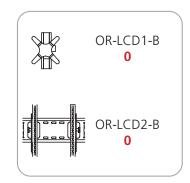


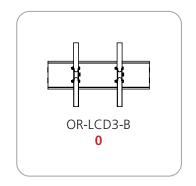




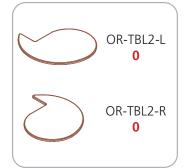


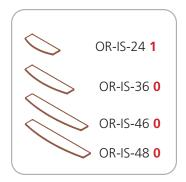


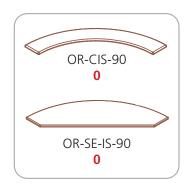


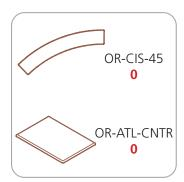




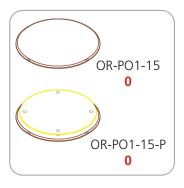


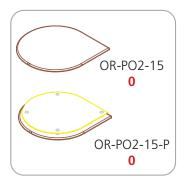


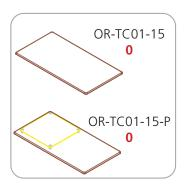


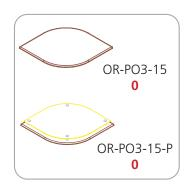


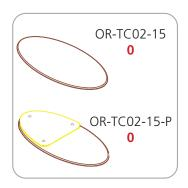
ZENIT TABLETOP ACCESSORY PIECE COUNT:

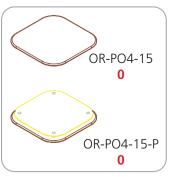


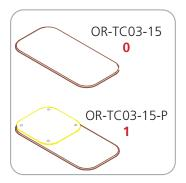


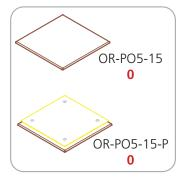


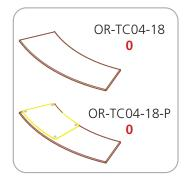












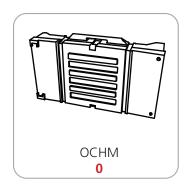
ZENIT CASE COUNT:



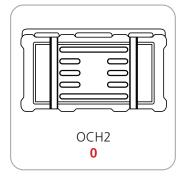




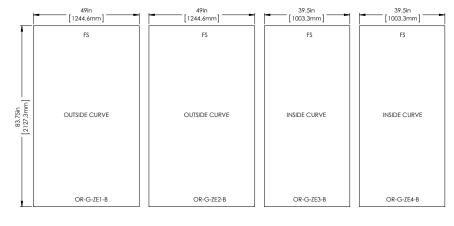


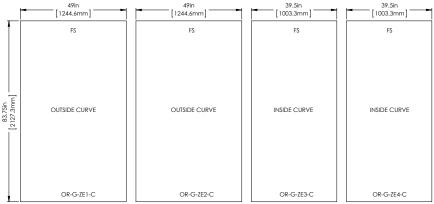






ZENIT GRAPHIC SPECS: DYE SUBLIMATION





Acceptable File formats:

Illustrator CC or below Photoshop CC or below

Art time will be charged if files need to be fixed or altered to meet guildlines. When sending files please be sure to include all support art (fonts, linked images, etc.)

Font Specifications:

Fonts must be converted to outlines.

Bleeds:

All orbital truss graphics require specifics bleeds. The sizes listed above represent the finished graphic size. Please keep all logos, type and critical information at least 1 " in from each edge of the finished graphic.

Dye Sublimation: 2" bleed around the perimeter.

Color:

36.125h 917.6mm] 30h 762mm] [1003.3mm

OR-G-ZE1-A

BS

OR-G-ZE2-A

COUNTER PANEL

OR-G-ZE1-D

1003.3mm

OR-G-ZE3-A

BS

OR-G-7F4-A

All files are printed as CMYK format. All critical Pantone colors need to be called out in the file or specified on the order as Coated or Uncoated swatches.

Resolution:

All raster files (either print files or linked files) must be at 100-120 pixels per inch at 100%

Finishing Details:

39.5in

[1003.3mm]

OR-G-ZE5-A

BS

OR-G-ZE6-A

BS

1003.3mm

OR-G-ZE7-A

BS

OR-G-7F8-A

When graphics are notched, a 7/8" square is cut in the appropriate location.

FS: Graphics mounted to front of truss system

BS: Graphics mounted to back of truss system

Dye Sublimation graphics are attached to truss with velcro.

To ensure quality, please note:

Each graphic has a specific code or number located on the graphic. The electronic print files provided must be named accordingly. Using this coding system will allow us to preflight and prepare your files for print more efficiently. If you fail to provide your graphic files in this format, additional charges may be necessary to complete your printed materials.

