

Cased/Uncased Coils For Gas And Oil Furnaces



RCFP- Series

featuring Industry Standard R-410A Refrigerant Airflow Capacity 600-1,600 CFM [283-755 L/s]



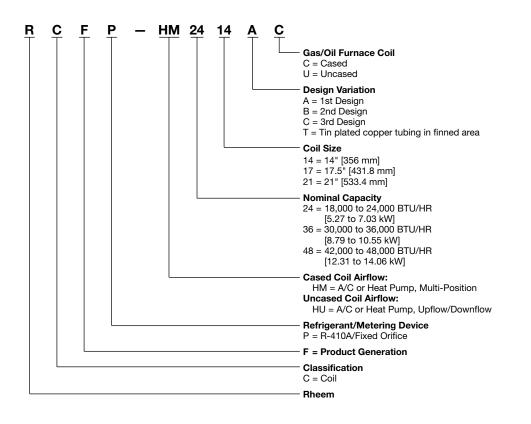
- Rheem[®] Indoor Coils are designed for use with Rheem outdoor units and are available for vertical upflow or downflow, and horizontal left or horizontal right airflow. When matched with Rheem outdoor units, the coils provide a nominal capacity range from 18,000 BTU/HR [5.24 kW] to 48,000 BTU/HR [14.06 kW].
- Constructed of aluminum fins bonded to internally grooved copper tubing.
- Tin plated copper tubing in the finned area for superior corrosion resistance in harsh environments.
- Coils are tested at the factory with an extensive refrigerant leak check.
- Coils have sweat refrigerant connections.
- Ideally suited for new installations or add on air conditioning.

- Feature two sets of ³/₄" [14.1 mm] N.P.T. Condensate drain connections for ease of connection.
- Coils are AHRI certified for system application with variety of Rheem outdoor units.
- Condensate drain pan is constructed of high grade, heat resistant, corrosion free thermal-set material.
- Compatible with Germicidal Light System (UV resistant)
- Bi-Directional airflow eliminates the need to switch any internal components from horizontal left to right.
- Unique drain pan design maximizes application flexibility and condensate removal.
- Universal Duct Flanges are included with all coil models.

TABLE OF CONTENTS

| Model Number Identification | 3 |
|-----------------------------|-----|
| Coil Specifications | 3 |
| Coil Dimensions and Weights | 4 |
| Accessories | 5-6 |

Model Number Identification



| Available Models of RCFP Coils | | | | | | |
|--------------------------------|---------------|--|--|--|--|--|
| RCFP-HM2417CC | RCFP-HU3621CU | | | | | |
| RCFP-HM3617CC | RCFP-HU4824CU | | | | | |
| RCFP-HM4821CC | RCFP-HU2417TU | | | | | |
| RCFP-HM3621CC | RCFP-HU3617TU | | | | | |
| RCFP-HM4824CC | RCFP-HU4821TU | | | | | |
| RCFP-HU2417CU | RCFP-HU3621TU | | | | | |
| RCFP-HU3617CU | RCFP-HU4824TU | | | | | |
| RCFP-HU4821CU | | | | | | |

Table 1: Coil Specifications/Airflow Pressure Drop

| Coil Model | Approx. Design Air Flow | Face Area | Fins-in. | | Static Pressure Drop Through Wet Cooling Co | | | | | | ling Coil [| il [kPa] (Inches W.C.) CFM [L/s] | | | | | | | | | | | |
|---------------|-------------------------------|-----------------|-----------------|-----------------|---|-----------------|-----------------|-----------------------------------|---------------|---------------|---------------|----------------------------------|---------------|---------------|---------------|---------------|---------------|---------------|---------------|---------------|---------------|---------------|---------------|
| RCFP | CFM [L/s] Range | Sq. Ft. [m²] | Sq. Ft. [m²] | Sq. Ft. [m²] | Sq. Ft. [m²] | Sq. Ft. [m²] | Sq. Ft. [m²] | Sq. Ft. Deep [m ²] | . Fl. Doon | 600 [285] | 700 [330] | 800 [380] | 900 [425] | 1000 [470] | 1100 [519] | 1200 [565] | 1300 [614] | 1400 [660] | 1500 [708] | 1600 [755] | 1700 [802] | 1800 [850] | 1900 [897] |
| HIGH EF | HIGH EFFICIENCY COOLING COILS | | | | | | | | | | | | | | | | | | | | | | |
| 2417 | 600/1000 [283/472] | 4.56 [0.42] | 16/2 | .15 [.039] | .19 [.049] | .23 [.059] | .30 [.076] | .38 [.096] | .45 [.113] | — | _ | _ | _ | _ | — | — | _ | | | | | | |
| 3617 | 900/1400 [424/661] | 5.70 [0.53] | 16/2 | _ | _ | .17 [.043] | .21 [.053] | .26 [.064] | .31 [.080] | .36 [.092] | .41 [.103] | _ | _ | _ | _ | _ | _ | | | | | | |
| 3621 | 900/1400 [424/661] | 5.70 [0.53] | 16/2 | _ | _ | .15 [.038] | .18 [.047] | .23 [.058] | .27 [.069] | .31 [.080] | .37 [.094] | _ | _ | _ | _ | _ | _ | | | | | | |
| 4821 | 1200/1800 [566/850] | 8.55 [0.79] | 16/2 | _ | _ | _ | _ | _ | _ | .22 [.056] | .25 [.063] | .28 [.071] | .32 [.081] | .36 [.092] | .41 [.103] | _ | _ | | | | | | |
| 4824 | 1200/1800 [566/850] | 8.55 [0.79] | 16/2 | _ | _ | _ | _ | _ | _ | .22 [.056] | .25 [.063] | .28 [.071] | .32 [.081] | .32 [.081] | .41 [.103] | _ | _ | | | | | | |

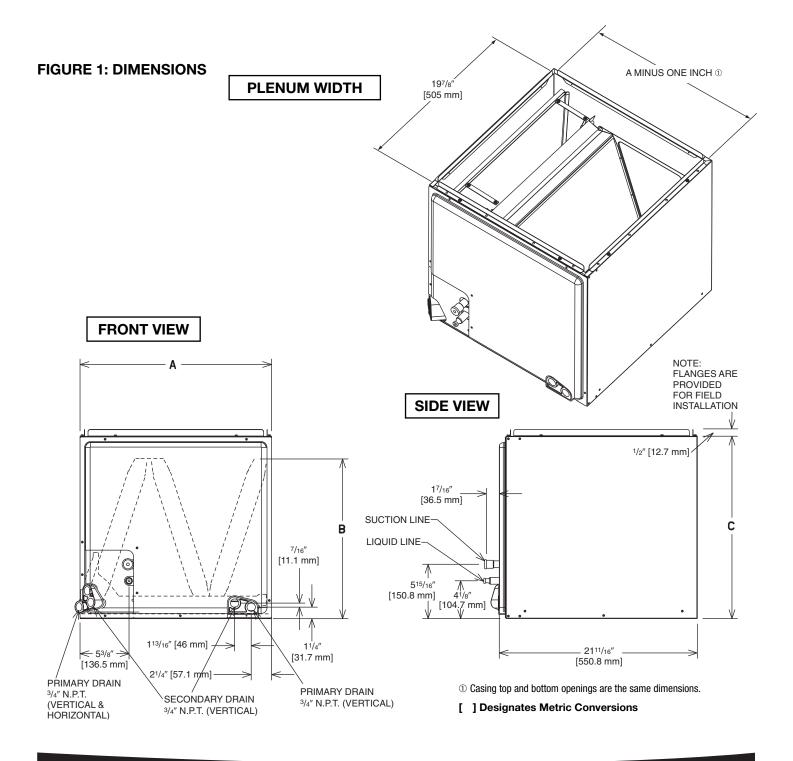
NOTE: Represents Coil-Only Airflow Ratings

[] Designates Metric Conversions



Table 2: Coil Dimensions and Weights

| Connections | | | | Cased Coil Dimensions | Weight | | | |
|---------------|------------------------|-------------------------|--------------------------|--------------------------|----------|--------------|-----------------|--|
| Coil Model | Sweat (i | n.) [mm] | (in) [mm] | | | VVC | Weight | |
| RCFP | Liquid | Suction | | В | · · | Coil Weight | Shipping Weight | |
| | I.D. | I.D. | A | D | L L | (lbs.) [Kg.] | (İbs.) [Kg.] | |
| 2417 | ³ /8 [9.53] | ³ /4 [19.05] | 171/2 [445] | 141/2 [368] | 20 [508] | 46 [21] | 51 [23] | |
| 3617 | ^{3/8} [9.53] | ³ /4 [19.05] | 171/2 [445] | 177/8 [454] | 20 [508] | 52 [24] | 57 [26] | |
| 3621 | ³ /8 [9.53] | ³ /4 [19.05] | 21 [533] | 17 ¹ /2 [445] | 20 [508] | 54 [24] | 60 [27] | |
| 4821 | ³ /8 [9.53] | 7/8 [22.23] | 21 [533] | 25 ⁷ /8 [657] | 28 [711] | 76 [34] | 83 [38] | |
| 4824 | ³ /8 [9.53] | 7/8 [22.23] | 24 ¹ /2 [622] | 25 ³ /8 [645] | 32 [812] | 89 [40] | 99 [45] | |



🚔 💥 INTEGRATED HOME COMFORT

Table 3: Coil Application

Coils can be matched to heating products as listed in table below.

| Coil Model RCFP | Furnace Width (In.) (mm) | | | | |
|--------------------|-----------------------------|-------------|--|--|--|
| nurr | Oil | Gas | | | |
| 2417 3617 | — | 14 [356] | | | |
| 2417 | 21 [533] | 171/2 [444] | | | |
| 3617 | 21 [533] | 14 [356] | | | |
| 3621 | 21 [533] | 21 [533] | | | |
| 4821 | 21 [533] | 171/2 [444] | | | |
| 4824 | 241/2 [622] | 241/2 [622] | | | |
| | 241/2 [622] | 21 [533] | | | |

*Note: Due to the proximity of the drain pan to the high temperature oil furnace drain, horizontal left application is not permitted on all oil furnaces.

• PLENUM ADAPTER ACCESSORY RXBA-AE

This plenum adapter accessory is for use with the 241/2" wide cased indoor cooling and heat pump coils. This allows a 241/2" wide cased coil to be installed on a 28" wide oil furnace. This is a field-installed accessory only.

• RXBA-AC (Upflow/Horizontal)

These plenum adapter accessories are for use when a cooling coil is matched with a gas furnace of one smaller size.

• HORIZONTAL ADAPTER KIT RXHH (See Figure 2)

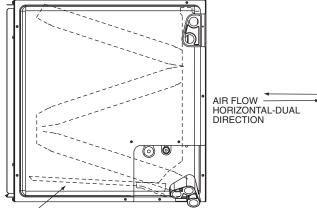
This horizontal adapter kit is used to convert a upflow or downflow coil for a horizontal application. See Table 4 to order the proper horizontal adapter kit.

*Note: The horizontal adapter kit cannot be used for RCFP-AU****BC applications. It can only be used on RCFP-AU****AC applications and for RCFP-HU****AC applications.

Table 4: Horizontal Adapter Kit Model No.

| Coil Model | Horizontal Adapter Kit Model No. |
|------------|----------------------------------|
| 2414 | RXHH-A01 |
| 2417 | RXHH-A02 |
| 3617/3621 | RXHH-A03 |
| 4821/4824 | RXHH-A04 |

FIGURE 2: HORIZONTAL ADAPTER KIT ILLUSTRATION



• INDOOR COIL CASING- RXBC (See Table 5)

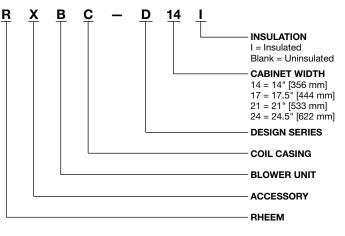


Table 5: Unit Dimensions and Weights- RXBC Indoor Coil Casings

| Model | Width | Height | Depth | Unit V | Veight | Supply Air/ Air Open | |
|------------|-------------|--------------|-----------------------------|------------------------|---------------------------|--------------------------------------|------------------------------|
| Number | (in.) [mm] | | (in.) [mm] | Weight (lbs.) [Kg.] | Ship. Wt. (Ibs.) [Kg.] | Width (in.) [mm] | Depth (in.) [mm] |
| RXBC-D14AI | 14 [356] | 233/16 [589] | | 19 [9] | 23 [10] | 13 [330] | |
| RXBC-D17AI | 171/2 [445] | 20 [508] | | 18 [8] | 23 [10] | 16 ¹ / ₂ [419] | 10011 |
| RXBC-D21AI | 21 [533] | 20 [508] | 21 ⁵ /8 [549] | 20 [9] | 26 [12] | 20 [508] | 19 ^{31/32} [508] |
| RXBC-D21BI | 21 [533] | 28 [711] | | 27 [12] | 36 [17] | 20 [508] | [000] |
| RXBC-D24AI | 241/2 [622] | 321/2 [826] | | 34 [16] | 44 [20] | 23 ¹ / ₂ [597] | |

Table 6: Uncased Coil Adapter Kit

| Uncased Coil Adapter Model Number RXBA | A Width (in.) [mm] | Uncased Coil Model RCFP |
|---|--------------------------|----------------------------|
| B14x20 | 13 ¹ /8 [333] | -HUxx14 |
| B17x20 | 165/8 [422] | -HUxx17 |
| B21x20 | 20 ¹ /8 [511] | -HUxx21 |
| B24x20 | 23 ⁵ /8 [599] | -HUxx24 |

[] Designates Metric Conversions

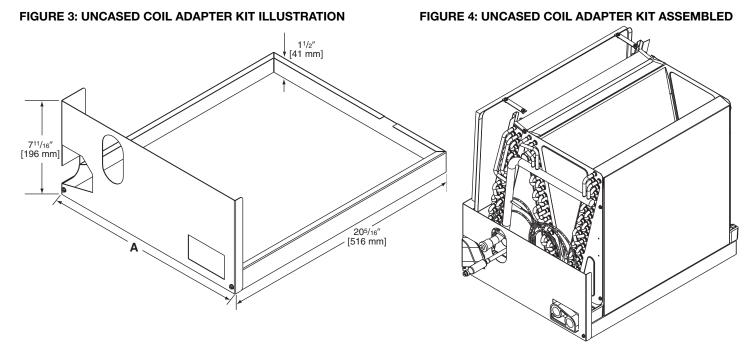
HORIZÓNTAL ADAPTER KIT (RXHH-)



Accessories (cont.)

• UNCASED COIL ADAPTER KIT RXBA- (See Figure 3 & 4)

This uncased coil adapter kit is used to adapt the coil to a furnace or ductwork. See Table 6 to order the proper adapter kit. Each kit contains a quantity of 20 adapters.



Note: Sliding the coil into the coil rail before attaching coil rack front.

[] Designates Metric Conversions





In keeping with its policy of continuous progress and product improvement, Rheem reserves the right to make changes without notice.

Rheem Heating, Cooling & Water Heating • P.O. Box 17010 Fort Smith, Arkansas 72917 • www.rheem.com Rheem Canada Ltd./Ltée • 125 Edgeware Road, Unit 1 Brampton, Ontario • L6Y 0P5