

# **SUBMITTAL COVER SHEET**

PROJECT NAME	
LOCATION	
ARCHITECT	
ENGINEER	
CONTRACTOR	
SUBMITTED BY	DATE
	UNIT SUMMARY
Quantity	
Unit Designation	
Model No.	
Total Cooling	
Sensible Cooling	
Air Ent. Evaporator	
Air Lvg. Evaporator	
Heating Input	
Heating Output	
CFM/ESP	
EER/SEER	
Electrical	
Minimum Ampacity	
MinMax. Breaker	
Net Unit Weight	
Accessory	
Catalog Form Number	
ACCESSORIES:	NOTES:

## **UPFLOW/HORIZONTAL GAS FURNACES:**

RGPN- Series 80% A.F.U.E.†

## Input Rates 50 to 150 kBTU [15 to 44 kW]

JOB NAME			MODEL NO.
CONTRACTOR			OUTDOOR UNIT MODEL NO
ENGINEER			LOCATION
SUBMITTED FOR	☐ APPROVAL	□ RECORD	ORDER NO
DATE			

#### **UNIT DATA**

#### **HEATING PERFORMANCE**

TOTAL CAPACITY INPUT* MBH [kW	/]
TOTAL CAPACITY OUTPUT* MBH [kW	/]
DESIGN TEMP. RISE °F [°C] DE	3
AFUE %	6
CALIFORNIA SEASONAL EFFICIENCY	6

#### **SUPPLY AIR BLOWER PERFORMANCE**

TOTAL AIR SUPPLY C	FM [L/s]
TOTAL RESISTANCE EXTERNAL TO UNIT	IWG
BLOWER SPEED	RPM
POWER OUTPUT REQUIREMENT	BHP
MOTOR RATING	HP [W]
POWER INPUT REQUIREMENT	kW

#### **ELECTRICAL DATA**

POWER SUPPLY	Hz
TOTAL UNIT AMPACITY	AMPS
MINIMUM WIRE SIZE	AWG
MAXIMUM OVERCURRENT DEVICE FUSES/HACR BREAKER	AMPS

#### **FEATURES FOR RGPN-**


- Innovative combustion design results in reliable, efficient operation at sound levels which provide distinct competitive advantage.
- Patented heat exchanger, constructed of aluminized steel for the maximum in corrosion resistance and thermal fatigue reliability.
- Low profile "34 inch" design is lighter and easier to handle, and leaves room for optional equipment.
- Convertible from upflow to horizontal left or right field conversion.
- Left or right side gas and electric inlet connections with quick, simple change.
- Robust and reliable direct spark ignition utilizing remote sense and an integrated board with humidifier and electronic air cleaner hookups.
- Insulated blower compartment helps to reduce jacket loss and noise.
- Pre-paint galvanized steel cabinet.
- Molded permanent filter.
- Grab-holes in doors to aid in easy door removal and replacement.

†A.F.U.E. (Annual Fuel Utilization Efficiency) calculated in accordance with Department of Energy test procedures.

### **FIELD INSTALLED ACCESSORIES:**

Plenum Adapter (RXAA-)	🗆
Fossil Fuel Kit: RXPF-F01 and F02	
External Bottom Filter Rack: RXGF-CB	
External Side Return Filter Rack: RXGF-CA	□
Return Air Cabinets: RXGR-CB	
Solid Bottom Kit: (RXGB-D14, 17, 21, 24)	
High Altitude Kit: (RXGY-F13 for 2 stage models only)	

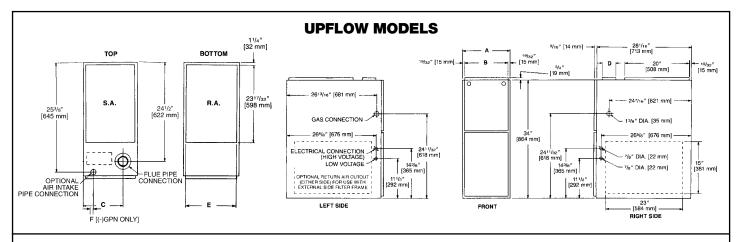




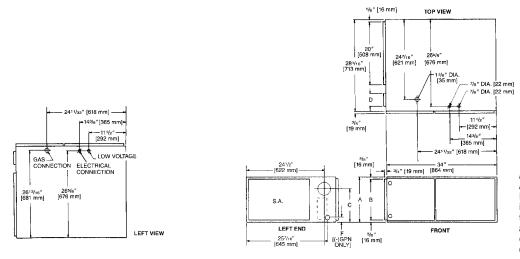






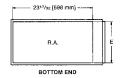


### **HORIZONTAL MODELS**



## WARNING

THIS FURNACE IS NOT APPROVED OR RECOMMENDED FOR INSTALLATION ON ITS BACK, WITH ACCESS DOORS FACING UPWARDS.



#### **ACCESSORY RETURN AIR CABINETS**

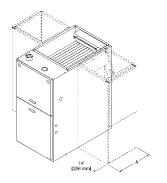
Return Air Cabinets may be installed on either side application except RXGR-C24B (side application must be on side opposite gas and electrical connections).



MODEL							REDUCED CLEARANCES (IN.) [mm]						
RGPN-	A	В	C	D	E	F	LEFT SIDE	RIGHT SIDE	BACK	TOP	FRONT	VENT	SHIP. WGTS. (LBS.) [kg]
05	14 [356]	1227/32 [326]	105/8 [270]	1	111/2 [292]	17/8 [48]	0	4 [102] ②	0	1 [25]	3 [76]	6 [152] ③	85 [38.6]
07	171/2 [445]	1611/32 [415]	123/8 [314]	1	15 [381]	21/2 [64]	0	3 [76] ②	0	1 [25]	3 [76]	6 [152] ③	105 [47.6]
10 (A)	171/2 [445]	1611/32 [415]	123/8 [314]	1	15 [381]	21/2 [64]	0	3 [76] ②	0	1 [25]	3 [76]	6 [152] ③	115 [52.2]
10 (B)	21 [533]	1927/32 [504]	141/8 [359]	1	181/2 [470]	21/2 [64]	0	0	0	1 [25]	3 [76]	6 [152] ③	120 [54.4]
12	241/2 [622]	2311/32 [593]	157/8 [403]	1	22 [559]	21/2 [64]	0	0	0	1 [25]	3 [76]	6 [152] ③	140 [63.5]
15	241/2 [622]	2311/32 [593]	15 <sup>7</sup> /8 [403]	1	22 [559]	21/2 [64]	0	0	0	1 [25]	3 [76]	6 [152] ③	150 [68]

NOTES: ① May require a 3" [76 mm] to 4" [102 mm] or 3" [76 mm] to 5" [127 mm] adapter.

 May be 0" [0 mm] with type B vent.
 May be 1" [25 mm] with type B vent.
 Furnaces must be vented in accordance with ANSI Z21.47-1993 • CAN/CGA-2.3-M93 venting table guidelines included with each furnace, and in accordance. with local codes.



THE RXGR-C24B MAY ONLY BE INSTALLED ON THE SIDE OPPOSITE THE GAS AND **ELECTRICAL CONNECTIONS.** 

RETURN AIR Cabinets	A IN. [mm]	FILTER SIZE IN. [mm]
RXGR-C14B	14 [356]	(2) 12 x 16 [305 x 406]
RXGR-C17B	171/2 [445]	(2) 12 x 16 [305 x 406]
RXGR-C21B	21 [533]	(2) 20 x 16 [508 x 406]
RXGR-C24B	241/2 [622]	(2) 24 x 16 [610 x 406]

[ ] Designates Metric Conversions

Before proceeding with installation, refer to installation instructions packaged with each model, as well as complying with all Federal, State, Provincial, and Local codes, regulations, and practices.

Rheem Sales Company, Inc. P.O. Box 17010, Fort Smith, AR 72917

"In keeping with its policy of continuous progress and product improvement, Rheem reserves the right to make changes without notice."

PRINTED IN U.S.A. 10-13 QG FORM NO. X33-1388 REV. 1