Targus

Versavu Keyboard and Case for iPad2

Introduction

Thank you for your purchase of the Versavu Keyboard and Case for iPad2. This keyboard uses Bluetooth technology which provides a seamless connection up to 33 feet (10 m) away. This keyboard is compatible with iPad2. Its compact size is ideal for portability and travel. The keyboard is fixed and not removable from the case.

Contents

- Versavu Keyboard and Case
- Mini USB Charging Cable
- User Guide

System Requirements

Hardware • iPad2

Charging the Keyboard



- 1. Connect the wireless keyboard to laptop computer USB port via the supplied USB cable.
- 2. Charging is complete when the power indicator turns green.

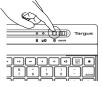
Battery Life Indicator

- Battery life indicator will blink twice every second when the power level drops below 15%.
- Keyboard will shut down when power level is below 10%.

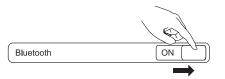
Power Saving Mode

The Versavu Keyboard will go to sleep mode after it is abandoned for 10 minutes. To optimize the keyboard battery life, we recommend that you turn it off when not in use


Establishing the Connection: iPad



- 1. Press and hold the Bluetooth button on your keyboard for 3 seconds. to turn on the Bluetooth receiver.
- 2. Switch ON the Bluetooth function of your iPad.



3. Once the Bluetooth Wireless Keyboard is listed as a found device in the Bluetooth menu on the iPad, tap on the name and you will be prompted to enter a PIN code as shown.



- 4. Enter the PIN code shown on the pop up message, followed by the enter key.
- 5. After pairing, the iPad will show the status "Connected".
- 6. Bluetooth Wireless Keyboard is now connected with your iPad.
- Note: To optimize the battery life of your iPad make sure that the iPad Cover Lock/ Unlock option in the settings menus is set to OFF. This will keep the iPad from being accidentally awoken by a key press during transit.

Using the Hot Keys

Key	Function
	Home Screen
Q	Search
	Select all
×	Cut
	Сору
	Paste
	Show and hide the Keyboard on your display
	Rewind or go to previous song, movie, or slideshow
►II	Play or pause songs, movies, or slideshows
**	Fast Forward or go to next song, movie, or slideshow
•	Mute the sound on the iPad2
۹)	Decrease the volume on the iPad2
∢»)	Increase the volume on the iPad2
	iPad will enter Photo Frame mode
	Lock your display

Technical Support

For technical questions, please visit:

US	Internet: www.targus.com/support.asp
Australia	Internet: www.targus.com/au
	Email: infoaust@targus.com
	Telephone: 1800-641-645
New Zealand	Telephone: 0800-633-222

Product Registration

Targus recommends that you register your Targus accessory shortly after purchasing it. Go to:

http://www.targus.com/registration.asp

You will need to provide your full name, email address, country of residence and product information.

Warranty

Targus warrants this product to be free from defects in materials and workmanship for one year. If your Targus accessory is found to be defective within that time, we will promptly repair or replace it. This warranty does not cover accidental damage, wear and tear, or consequential or incidental loss. Under no conditions is Targus liable for loss of, or damage to devices; nor loss of, or damage to, programs, records, or data; nor any consequential or incidental damages, even if Targus has been informed of their possibility. This warranty does not affect your statutory rights.

Regulatory Compliance

This device complies with Part 15 of the FCC Rules. Operation is subject to the following two conditions: (1) This device may not cause harmful interference, and (2) This device must accept any interference received, including interference that may cause undesired operation.

FCC Statement Tested to Comply

This equipment has been tested and found to comply with the limits of a Class B digital device, pursuant to Part 15 of the FCC Rules. These limits are designed to provide reasonable protection against harmful interference in a residential installation. This equipment generates, uses, and can radiate radio frequency energy and if not installed and used in accordance with the instructions, may cause harmful interference to radio communications. However, there is no guarantee that interference will not occur in a particular installation. If this equipment does cause harmful interference to radio or television reception, which can be determined by turning the equipment off and on, the user is encouraged to try to correct the interference by one or more of the following measures:

- Reorient or relocate the receiving antenna;
- Increase the separation between the equipment and receiver;
 Connect the equipment into an outlet on a circuit different from that to which the
- Connect the equipment into an outlet on a circl receiver is connected:
- · Consult the dealer or an experienced radio/TV technician for help.

 $Changes \, or \, modifications \, not \, authorized \, by \, the \, party \, responsible \, for \, compliance \, could \, void \, the \, user \bar{O}s \, \, authority \, to \, operate \, this \, product.$

Compliance with 21 CFR 1040.10 and 1040.11 except for deviations pursuant to Laser Notice No. 50, dated June 24, 2007

Declaration of Conformity

Hereby, Targus, declares that this device is in compliance with the essential requirements and other relevant provisions of Directive 1999/5/EC.

Battery Warning

You are cautioned that changes or modifications not expressly approved by the party responsible for compliance could void your authority to operate the equipment. CAUTION: AVOID PROLONGED USE OF THE KEYBOARD WITHOUTBREAKS. Take regular breaks and keep a good posture. Consult your physician prompty if you notice any lost of motion or pain in your wrist when using the keyboard.

RF exposure warning

The equipment complies with FCC RF exposure limits set forth for an uncontrolled environment.

The equipment must not be co-located or operating in conjunction with any other antenna or transmitter.



1 YEAR LIMITED WARRANTY: We pride ourselves on the quality of our products. For complete warranty details and a list of our worldwide offices, please visit www.targus.com. Features and specifications are subject to change without notice. Microsoft, Windows and Windows Vista are registered trademarks or trademarks of Microsoft Corporation in the United States and/or other countries. Mac is a trademark of Apple Inc., registered in the U.S. and other countries. All trademarks and registered trademarks are the property of their respective owners. ©2011 Targus Group International, Inc.



THZ084US / 410-2322-001B QD ID: B018031