Wolf Design Guide



Microwave Ovens

As true cooking instruments, Wolf microwave ovens have features that make fast meals better meals. Wolf offers both a roomy, powerful standard microwave and a convection model that can microwave, broil and cook in three convection modes. Stainless steel trim kits are available through an authorized Wolf dealer to match L and E series ovens.

KEY FEATURES

- Large-capacity interior.
- Built-in or freestanding option for design versatility.
- Sensor cooking to monitor and adjust settings.
- Warming feature for gentle heating.
- Reheat setting is perfect for leftovers.

CONVECTION MICROWAVE





MWC24 L Series Trim

MWC24 E Series Trim

STANDARD MICROWAVE



MW24

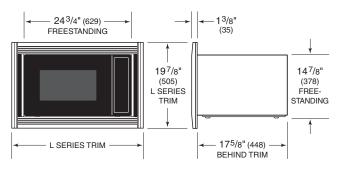
L Series Trim

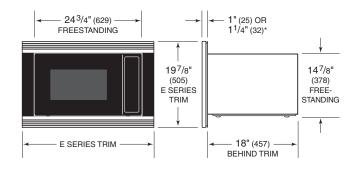


MW24 E Series Trim

Microwave Ovens

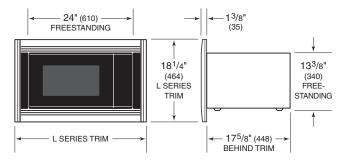
CONVECTION MICROWAVE

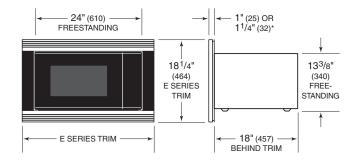




*1" (25) for professional and transitional trim and $1^{1}/4^{"}$ (32) for contemporary trim.

STANDARD MICROWAVE





*1" (25) for professional and transitional trim and $1^{1/4}$ " (32) for contemporary trim.

TRIM WIDTH		
CONVECTION	L SERIES	E SERIES
27" Trim	NA	26 ⁷ /8" (683)
30" Trim	29 ⁷ /8" (759)	29 ⁷ /8" (759)
36" Trim	35 ⁵ /8" (905)	NA
STANDARD	L SERIES	E SERIES
27" Trim	NA	26 ⁷ /8" (683)
30" Trim	29 ⁷ /8" (759)	29 ⁷ /8" (759)

SPECIFICATIONS			
INTERIOR CAPACITY Convection Standard			CU FT (L) 1.5 (42) 2.0 (57)
INTERIOR DIMENSIONS Convection Standard	W 16 ¹ /8" (410) 17 ³ /8" (441)	H 9 ⁵ /8" (244) 10 ¹ /2" (267)	D 16 ¹ /8" (410) 18 ⁵ /8" (473)

Planning Information

Wolf convection and standard microwaves can be used freestanding or built-in with optional trim kit, available through an authorized Wolf dealer. For local dealer information, visit the find a showroom section of our website, wolfappliance.com. In a freestanding application, allow 2" (51) of airflow space on the top, rear and both sides. Built-in opening dimensions accommodate air flow space.

In a built-in application, convection and standard microwaves will overlap stiles and rails. Refer to the chart below for trim overlaps.

TRIM OVERLAP		
27" E SERIES TRIM	CONVECTION	STANDARD
Top	1/4" (6)	^{9/} 16" (14)
Bottom	3/4" (19)	^{11/} 16" (17)
Sides	13/16" (21)	^{13/} 16" (21)
30" L / E SERIES TRIM	CONVECTION	STANDARD
Top	1/4" (6)	⁹ /16" (14)
Bottom	3/4" (19)	¹¹ /16" (17)
Sides	1 ³ /16" (30)	1 ³ /16" (30)
36" L SERIES TRIM	CONVECTION	STANDARD
Top	^{3/} 16" (5)	NA
Bottom	¹³ /16" (21)	NA
Sides	1 ¹ /4" (32)	NA

ELECTRICAL

Installation must comply with all applicable electrical codes.

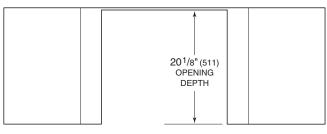
The receptacle should be located in the upper left area of the opening. Refer to the illustration for your specific installation on the following pages. The receptacle may also be located in an adjacent cabinet within reach of the power cord. An access hole must be provided through the cabinet for the power cord.

IMPORTANT NOTE: The microwave oven is equipped with a power cord with a 3-prong grounding plug. The power cord must be plugged into a mating 3-prong grounded outlet. If you only have a 2-prong outlet, have a qualified electrician install a properly grounded outlet. If you have any questions about the grounding or electrical instructions, consult a qualified electrician or service technician.

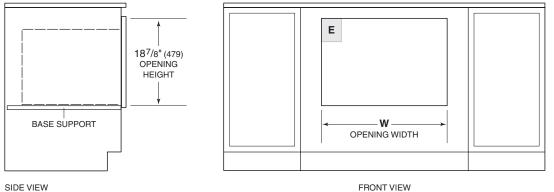
ELECTRICAL REQUIREMENTS	
Electrical Supply	grounded, 120 VAC, 60 Hz
Service	15 amp dedicated circuit
Receptacle	3-prong grounding-type
Power Cord	3' (.9 m)

Convection Microwave Oven

INSTALLATION WITH TRIM



TOP VIEW



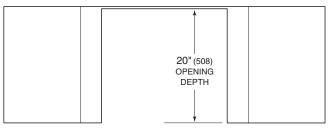
SIDE VIEW

NOTE: Dashed line represents profile of unit.

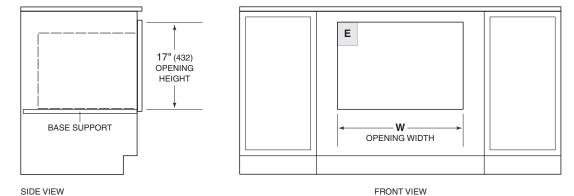
OPENING WIDTH	
MODEL	W
Microwave with 27" Trim	25 ¹ /4" (641)
Microwave with 30" Trim	27 ¹ /2" (699)
Microwave with 36" Trim	33 ³ /8" (854)

Standard Microwave Oven

INSTALLATION WITH TRIM



TOP VIEW



SIDE VIEW

NOTE: Dashed line represents profile of unit.

OPENING WIDTH	
MODEL	W
Microwave with 27" Trim	25 ¹ /4" (641)
Microwave with 30" Trim	27 ¹ /2" (699)

Wolf, Wolf & Design, Wolf Gourmet, W & Design and the color red as applied to knobs are registered trademarks and service marks of Wolf Appliance, Inc. Sub-Zero, Sub-Zero & Design, Dual Refrigeration, Constant Care, The Living Kitchen, Great American Kitchens The Fine Art of Kitchen Design, and Ingredients are registered trademarks and service marks of Sub-Zero, Inc. (collectively, the "Company Marks.") All other trademarks or registered trademarks are property of their respective owners in the United States and other countries.

WOLF APPLIANCE, INC. P.O. BOX 44848 MADISON, WI 53744 WOLFAPPLIANCE.COM 800.222,7820

WDGOMW

12/2013

City I

-475