The PowerLogic™ ION9000 is your 24/7 power quality expert, providing information, not just data.

With a comprehensive, industry-leading Power Quality Instrument (PQI) performance designation according to IEC 62586-1/-2, the PowerLogic ION9000 is third-party certified ANSI C12.20 Class 0.1 and IEC 62053-22 Class 0.1S accurate, the most accurate power meter available today. Lab-verified power quality and safety ensure reliable, precision performance that is perfect for supply- or demand-side applications. Its patented Disturbance Direction Detection also helps you pinpoint the source of power quality issues faster. Capable of sampling at 10 MHz, the ION9000T captures extremely fast voltage events that are missed by most other power meters, enabling advanced diagnostics and high-resolution event associations for fast, conclusive diagnosis and resolution to transient voltages.

Highly customizable and modular, the ION9000's field programmability can adapt to satisfy any solution, protecting your investment now and in the future. All designed to align with your comprehensive grid cybersecurity policies and backed by Schneider Electric's global services and support.

Applications

Ideal for critical power and large energy users who cannot afford to be shut down, the ION9000T has High-Speed Transient Capture (HSTC) to detect and record transient events that exceed the voltage withstand of sensitive equipment.

PB115917





METSEION92040

The market solution for

Markets that benefit from a solution that includes PowerLogic ION9000 series meters:

- Data centers
- Healthcare facilities
- Semiconductor
- Pharmaceutical & chemical
- Energy industries
- Mining, Minerals, & Metals
- Renewable energy interconnects
- Medium voltage distribution & energy automation

Benefits

- Makes understanding power quality simple which helps operations personnel avoid downtime and increase productivity and equipment life
- Makes energy and power quality data immediately actionable and relevant to operational and sustainability goals

Competitive advantages

- Modular, flexible, patented ION™ programmable technology
- Utility grade energy accuracy
- Patented Disturbance Direction Detection
- Third-party, lab-verified compliance with latest PQ standards
- Onboard pass/fail PQ characterization and assessment according to EN50160 and IEEE519
- Cybersecurity event logging, Syslog protocol, HTTPS, SFTP, and full control of each communication port
- High-speed impulsive and oscillatory transient detection

Power management solutions

Schneider Electric provides innovative power management solutions to increase your energy efficiency and cost savings. Maximize electrical network reliability and availability, and optimize electrical asset performance.

Conformity of standards

- ANSI C12.20 IEC 62052-11
- ANSI C37.90.1
 IEC 62052-31
- IEC 61000-4-15 IEC 62053-22
- IEC 61000-4-30
 IEC 62053-23
- IEC 61010-1 IEC 62053-24
- IEC 61326-1 •
- IEC 62586
- IEC 61557-12
- UL 61010-1
- IEC 61850



PowerLogic™ ION9000 series meter with RD192 display



PowerLogic™ ION9000 RD192 remote display



PowerLogic™ ION9000 front view

Main characteristics

- PQ compliance reporting and basic PQ analysis:
 - Monitors and logs parameters according to IEC 61000-4-30 Class A international PQ standards (test methods as per IEC 62586-2).
 - High resolution waveform capture: triggered manually or by event.
 Captured waveforms available directly from the meter via SFTP in a COMTRADE format, and viewable in the meter's web interface.
 - Generates onboard PQ compliance reports accessible via onboard web pages:
 - Pass/fail report for IEEE 519 for voltage and current harmonic limits.
 - ITIC (CBEMA) and SEMI curves, with alarm categorization to support further analyses.
 - NEMA Motor Derating curve.
 - Harmonic analysis:
 - THD and TDD per phase, min/max, custom alarming.
 - Individual harmonic magnitudes and angles on voltage and current, up to the 63rd harmonic.
 - Disturbance detection and capture: sag/swell on any current and voltage channel, alarm on disturbance event, and waveform capture.
 - Patented Disturbance Direction Detection: provides indication of the captured disturbance occurring upstream or downstream of the meter; timestamped results provided in the event log, with degree of certainty of disturbance direction.
- Transient detection and capture: events 20 microseconds or longer in duration on any voltage channel with alarm, event log, and waveform capture.
- PowerLogic ION9000T also provides High-Speed Transient Capture (HSTC)
 of voltage events 100 nanoseconds or longer in duration and up to 10,000 V
 in magnitude with high-speed and disturbance waveform captures, as well as
 per-event statistics on each transient.

Metering precision:

- IEC 61557-12 PMD/SD/K70/0.2 and PMD/SS/K70/0.2 3000m (Performance Measuring and Monitoring devices (PMD)).
- Class 0.1S accuracy IEC 62053-22, ANSI C12.20 Class 0.1 (active energy).
- Industry leading Class 0.5S accuracy for reactive energy (IEC 62053-24).
- Cycle-by-cycle RMS measurements updated every ½ cycle.
- Full 'multi-utility' WAGES metering support.
- Net metering.
- Anti-tamper protection seals and hardware metrology lock.

Cybersecurity:

- Security events logging with Syslog protocol support.
- HTTPS and SFTP secure protocols.
- Ability to enable or disable any communication port and any protocol per port.
- Anti-tamper protection seals and hardware metrology lock.
- User accounts with strong passwords.



PowerLogic ION9000 with panel mounting adapter



PowerLogic ION9000 front with two option modules



PowerLogic ION9000 bottom with two option modules

- Used with Schneider Electric's advanced software tools, provides detailed PQ reporting across entire network:
 - EN 50160 compliance report.
 - IEEE 519 harmonic compliance report.
 - IEC 61000-4-30 report.
 - Power quality compliance summary.
 - Energy reports for consumption analysis and cost management.
 - WAGES dashboards and reports.
 - Display of waveforms and PQ data from all connected meters.
 - Onboard web-based waveform viewer.
 - EcoStruxure Power Events Analysis, including alarm management, sequence of events, and root cause analysis.

· Data and event logging:

- Onboard data and event logging
- 2 GB of standard non-volatile memory.
- No data gaps due to network outages or server downtime.
- Min/max log for standard values.
- 100 user-definable data logs, recording up to 16 parameters at a 1/2 cycle or other user definable interval.
- Continuous logging or snapshot, triggered by setpoint and stopped after defined duration.
- Trend energy, demand and other measured parameters.
- Forecasting via web pages: average, minimum and maximum for the next four hours and next four days.
- Advanced time-of-use capability.
- Security/event log: alarm conditions, metering configuration changes, power outages, firmware download, and user login/logout with timestamp.

Alarming and control:

- 50+ definable alarms to log critical event data, trigger waveform recording, or perform control function.
- Trigger on any condition, with 1/2-cycle and 1-second response time.
- Combine alarms using Boolean logic enabling customization of alarms.
- Alarm notification via email.
- In conjunction with Schneider Electric's EcoStruxure software, alarms, software alarms, and alarm frequency are categorized and trended enabling sequence of events and root cause analyses.

Usability

- Auto-discovery using DPWS (Device Profile Web Services).
- DHCP for automatic IP address configuration.
- Full function web server enables simple web commissioning.
- Free setup wizard simplifies meter configuration.
- Front panel:
 - Easy to read color graphic display.
 - Simple and intuitive menu navigation with multiple language interface and support.
- DIN rail mounting options.
- · Remote display option.
- Pluggable connectors.
- Low Voltage Current Sensors Input option.



PowerLogic ION9000 Harmonics display

- Flexible remote communications:
 - Multiple simultaneously operating communication ports and protocols allow interfacing with other automation systems, e.g. waveforms, alarms, billing data, etc. Data can be uploaded for viewing/analysis while other systems access real-time information.
 - Supports: Modbus, ION, DNP3, DLMS/COSEM, SNMP, and IEC 61850.
 - Dual port Ethernet: 2x 10/100BASE-TX; supports IPV4 and IPV6; daisychaining capability removes need for additional switches.
 - Create redundant network loop using Rapid Spanning Tree Protocol (RSTP) and managed Ethernet switches.
 - Secure web interface with HTTPS and TLS 1.2 with support for userprovided certificates.
 - Customize TCP/IP port numbers and enable/disable individual ports.
 - RS-485 2-wire connection, up to 115,200 baud, Modbus RTU, ION and DNP3 protocols.
 - Ethernet to serial gateway with Modbus Master functionality, connecting to 31 unit loads of downstream serial Modbus devices. Also supports Modbus Mastering over TCP/IP (Ethernet) network.
 - Full function web server with factory and customizable pages to access real-time and PQ compliance data.
 - Push historical data via email.
 - Advanced network security: Up to 50 configurable user accounts.
- Time synchronization via:
 - Precision network time protocol (PTP) based on IEEE 1588 / IEC 61588.
 - GPS clock (RS-485) or IRIG-B (digital input) to ±1 millisecond.
 - Network Time Protocol (NTP/SNTP).
 - Automatic time synchronization available through Schneider Electric software server.

Adaptability

- ION™ frameworks are customizable, scalable applications with objectoriented programming that compartmentalizes functions, and increases flexibility and adaptability.
- Applications include: access and aggregate data from Modbus devices on serial port or across the network (Modbus TCP/IP), logging and/or processing data by totaling, unit conversion or other calculations, applying complex logic for alarming or control operations, data visualization via web pages.

Standard meter I/O

- 8 digital status/counter inputs with ±1 millisecond timestamp.
- 4 solid state digital outputs (Form A) for energy pulsing, interfacing with other systems or control.
- 2 Form C relay outputs for control applications.

Modular I/O options

- Optional expansion modules.
- Up to 4 modules per meter.

Option modules include:

- · Digital module:
 - 6 digital status/counter inputs.
 - 2 Form C relay outputs, 250 V AC, 8 A.
- Analog module:
- 4 analog inputs (0-20 mA, 4-20 mA; 0-30 V).
- 2 analog outputs (0-20 mA, 4-20 mA; 0-10 V) for interfacing with building management sensors and systems.

Feature guide		
	ION9000	ION9000T
General		
Use on LV, MV, and HV systems	•	•
Current accuracy: 0.1 % reading	•	•
Voltage accuracy: 0.1 % reading	•	•
Active energy accuracy: 0.1 Class	•	
Number of samples/cycle or sample frequency: 1024	•	•
High-Speed Transient Capture: 10 MHz (200 k for 50 Hz, 167 k for 60 Hz)		•
Instantaneous rms values		
Current, voltage, frequency		•
Active, reactive, apparent power: Total and per phase	-	-
Power factor: Total and per phase		_
Energy values	_	_
Active, reactive, apparent energy	-	-
Settable accumulation modes	_	_
Demand values	_	_
Current: Present and max. values Active, reactive, apparent power: Present and max. values		-
Predicted active, reactive, apparent power	_	•
Synchronization of the measurement window	•	•
Setting of calculation mode: Block, sliding		•
Power Quality measurements		
Harmonic distortion: Current and voltage		•
Individual harmonics: via front panel and web page: 63 via EcoStruxure™ software: 511	-	•
Waveform capture		•
Detection of voltage swells and sags		
Fast acquisition: 1/2 cycle data EN 50160 compliance checking		-
Customizable data outputs (using logic and math functions)	•	•
IEEE 519 compliance checking	•	•
Data recording		
Min/max of instantaneous values	•	•
Data logs		•
Event logs	■.	•
Trending/forecasting		•
SER (Sequence of event recording) Time stamping	-	-
GPS synchronization (± 1ms)	•	•
Memory: 2000 MB	•	•
Display and I/O		
Front panel display, 2 options: 96 mm & 192 mm		
Pulse output: 2	•	•
Digital or analog inputs(max): 32 digital, 16 analog	•	•
Digital or analog outputs (max, including pulse output): 4 digital, 10 relay, 8 analog	•	•
Communication		
RS-485 port(s): 2	•	•
Ethernet port(s): 2x 10/100BASE-TX, RJ45 connector, CAT5/5e/6/6a cable	_	•
Serial port protocols (Modbus, ION, DNP3, DLMS/COSEM)		•
Ethernet port protocols (Modbus, ION, DNP3, DLMS/COSEM, IEC 61850)	•	•
Ethernet gateway	•	•
Alarm notification via email		•
HTTP/HTTPS web server with waveform viewer	•	•
SNMP with custom MIB and traps for alarms		
SMTP email		
PTP and NTP time synchronization	-	•
SFTP file transfer	-	•

			ION9000	ION9000T
Electrical characteristi	CS CS			
Type of measurement		True rms to 1,024 samples per cycle	•	
•		High-speed transient detection, 10 MHz, 10 kV		
Measurement accuracy	Current & voltage	Class 0.1 as per IEC 61557-12		•
	Active Power	Class 0.1 as per IEC 61557-12		•
	Power factor	Class 0.5 as per IEC 61557-12	•	
	Frequency	Class 0.02 as per IEC 61557-12		•
	Active energy	Class 0.1S IEC 62053-22 Class 0.1 IEC 61557-12 Class 0.1 ANSI C12.20	-	-
	Reactive Energy	Class 0.5S IEC 62053-24	•	•
Display refresh rate		HMI display updated once per second; data refresh rate 1/2 cycle or 1 second	•	•
Input-voltage characteristics	Specified accuracy voltage	57 - 400 V L-N / 100 - 690 V L-L	•	
	Impedance	5 M Ω per phase		•
	Specified accuracy frequency	42 to 69 Hz (50/60 Hz nominal)	•	
	Limit range of operation - frequency	20 to 450 Hz	•	
Input-current	Rated nominal current	1 A (0.1S), 5 A (0.1S); current class 2, 10, 20 A (0.1 ANSI)	•	-
characteristics	Specified accuracy current range	Starting Current: 1 mA (no accuracy) Accurate Range: 10 mA - 20 A	•	
	Permissible overload	500 A rms for 1.0s	•	•
	Impedance	0.0003Ω per phase	•	•
	Burden	0.01 VA max at 5 A		
LV Input-current	Input voltage range	±5.5 V pk	1	-
characteristics	Minimum signal	1 mV	1	-
	Withstand	30 V pk continuous	1	-
	Input impedance	200 k $_{\Omega}$	1	-
	Safety	For use with listed Energy Monitoring current transformers	1	-
Power supply	AC	90-480 V AC ±10 % (50/60 Hz ±10 %) 90-120 V AC ±10% (400 Hz)	•	•
AC/DC	DC	110-480 V DC ±15 %		•
	Ride-through time (Values for meters with no optional accessories)	100 ms (5 cycles at 50/60 Hz) typ., 120 V AC 400 ms (20 cycles at 50/60 Hz) typ., 240 V AC 1,200 ms (60 cycles at 50/60 Hz) typ., 480 V AC	•	-
	Burden	Typical: 16.5 W / 38 VA at 480 V (50/60 Hz) Fully optioned: max. 40 W / 80 VA at 480 V (50/60 Hz).	•	
Input/outputs	Meter base Only	8 digital inputs (30 V AC/60 V DC) 4 Form A (KY) solid state digital output (30 V AC/60 V DC, 75 mA) 2 Form C relays (8 A at 250 V AC, 5 A at 24 V DC)	•	•
	Optional	Digital - 6 digital inputs (30 V AC / 60 V DC) wetted + 2 Form C relay outputs (250 V AC, 8 A)		
		Analog - 4 analog inputs (0-20 mA, 4-20 mA, 0-30 V DC) + 2 analog outputs (0-20 mA, 4-20 mA, 0-10 V DC).	•	

Version: 1.0 - 09/11/2020 PLSED310106EN

¹ The LV Input-current option replaces standard CT inputs

Mechanical characteristics			ION9000	ION9000T
Weight		DIN rail mount meter 1.5 kg IO modules 0.140 kg Touchscreen display 0.300 kg	•	•
IP degree of protection		IP 65, UL type 12: Panel mount and touchscreen display, front. IP 30: Panel mount rear, DIN rail mount, I/O modules.	•	•
Excellent quality		ISO 9001 and ISO 14000 certified manufacturing.	•	•
Dimensions	Panel mount	160 x 160 x 135.3 mm	•	•
	DIN rail mount meter	160 x 160 x 135.3 mm	•	•
	Color remote display (2 options)	197 x 175 x 27.5 mm touchscreen	•	-
	I/O modules	90.5 x 90.5 x 22 mm	•	•
	Touchscreen display(s)	192 mm and 96 mm	•	•
Environmental conditions				
Operating temperature	-25 to 70 °C		•	•
Remote Display Unit	-25 to 60 °C		•	•
Storage temperature	-40 to 85 °C		•	
Humidity rating	5 to 95 % non-cond	densing	•	•
Installation category	Ш		•	•
Operating altitude (maximum)	3,000 m above sea	ı-level	•	•
Electromagnetic compatibility				
EMC standards	IEC 62052-11, IEC	61326-1, IEC 61000-6-5		
Immunity to electrostatic discharge	IEC 61000-4-2		•	
Immunity to radiated fields	IEC 61000-4-2		•	
Immunity to fast transients	IEC 61000-4-3		•	•
Immunity to surges	IEC 61000-4-5		•	
Immunity to conducted disturbances	IEC 61000-4-6		•	•
Immunity to power frequency magnetic fields	IEC 61000-4-8		•	•
Immunity to conducted disturbances, 2-150kHz	CLC/TR 50579		•	-
Immunity to voltage dips & interruptions	IEC 61000-4-11		•	•
Immunity to ring waves	IEC 61000-4-12		•	•
Conducted and radiated emissions	EN 55011 and EN 55032 Class B, FCC part 15 Class B, ICES-003 Class B		•	
Surge withstand Capability (SWC)	IEEE/ANSI C37.90.1		•	•
Safety Construction	IEC/EN 61010-1 ed.3, CAT III, 400 V L-N / 690 V L-L, UL 61010-1 ed.3 and CSA-C22.2 No. 61010-1 ed.3, CAT III, 347 V L-N / 600 V L-L, IEC/EN 62052-31, protective class II.		•	•
Communication				
Ethernet to serial line gateway	Communicates directly with up to 31 serial devices.		•	•
Web server	Customizable pages, new page creation capabilities, HTML/XML compatible.		•	=
Serial port RS-485	2x, Baud rates of 2,400 to 115,200, pluggable screw terminal connector.		•	•
Ethernet port(s)	2x 10/100BASE-TX, RJ45 connector, CAT5/5e/6/6a cable.		•	•
Protocol	HTTPS, SFTP, SNMP, SMTP, DPWS, RSTP, PTP, NTP/SNTP, GPS, Syslog, DHCP, IPv4, IPv6.		•	•
Firmware characteristics				
High-speed data recording	Down to 1/2 cycle interval recording, stores detailed characteristics of disturbances or outages. Trigger recording by a user-defined setpoint, or from external equipment.		•	•
Harmonic distortion	Up to 63rd harmon voltage and curren	iic (511th via Schneider Electric EcoStruxure software) for all t inputs.	•	•
Sag/swell detection		ntial impact of sags and swells: magnitude and duration data suitable for erance curves per phase triggers for waveform recording.	•	-

Firmware characteristics (con		ION9000	ION9000T
Disturbance direction detection	Determine the location of a disturbance more quickly and accurately by determining the direction of the disturbance relative to the meter. Results are captured in the event log, along with a timestamp and confidence level indicating level of certainty.	•	
Detection & capture of transients	As short as 20 μs at 50 Hz (17 μs at 60 Hz)	•	-
High-speed transient capture	Detection and capture of high-speed impulsive and oscillatory transients as short as 100 ns in duration and up to 10 kV in magnitude. (PowerLogic ION9000T).	•	•
Instantaneous	High accuracy of standard speed (1s) and high-speed (1/2 cycle) measurements, including true rms per phase and total for: voltage, current, active power (kW), reactive power (kvar), apparent power (kVA), power factor, frequency, voltage and current unbalance, phase reversal.	•	•
Load profiling	Channel assignments (1600 channels via 100 recorders) configurable for any measurable parameter, including historical trend recording of energy, demand, voltage, current, power quality, or any measured parameter. Trigger recorders based on time interval, calendar schedule, alarm/event condition, or manually.	•	•
Trend curves	Historical trends and future forecasts to better manage demand, circuit loading, and other parameters. Provides average, min, max, and standard deviation every hour for last 24 hours, every day for last month, every week for last 8 weeks and every month for last 12 months.	•	•
Waveform captures	Simultaneous capture of voltage and current channels, sub-cycle disturbance captures of 180-cycles @ 1,024 samples/cycle to 7,200-cycles @ 16 sample/cycle, retriggerable.	•	•
High-speed transient waveform captures	Simultaneous capture of voltage channels, impulsive and oscillatory transient capture of up to 1-cycle @ 200 k samples per cycle (50 Hz) along with coincidence disturbance waveform capture (PowerLogic ION9000T).		•
Alarms	Threshold alarms: adjustable pickup and dropout setpoints and time delays, numerous activation levels possible for a given type of alarm, user-defined or automatic alarm threshold settings, user-defined priority levels (optional automatic alarm setting).	•	•
Advanced Time of Use (TOU)	4 seasons; 5 different day types: weekend, weekday, and holiday; up to 4 tariffs per day type.	•	-
Advanced network security	Up to 50 users with unique access rights. Perform resets, time sync, or meter configurations based on user privileges.		
Memory	2,000 MB.	•	•
Firmware update	Update via the communication ports.	•	•
Display characteristics			
96 mm pushbutton display	320 x 240 (1/4 VGA) color LCD, configurable screens, 5 buttons and 2 LED indicators (alarm and meter status).	•	•
192 mm touchscreen display	800×480 pixels, 177.8 mm (7") Color LCD, +/- 85 degree view angle, sunlight readable, dual capacitive touch, usable when wet or through Class 0 lineman gloves, impact resistant to 5 joules, IP65 rating.	-	•
Languages	English, French, Spanish, Russian, Portugese, German, Italian, Chinese.		•
Notations	IEC, IEEE.		

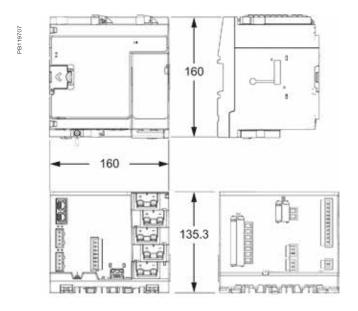
ION9000 Commercial reference numbers

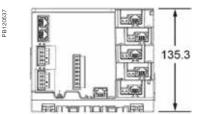
Comm ref number	Description
METSEION92030	ION9000 meter, DIN mount, no display, hardware kit
METSEION92040	ION9000 meter, DIN mount, 192 mm display, B2B adapter, hardware kit
METSEION92043	ION9000 meter, DIN mount, 192 mm display, B2B adapter, hardware kit, Measurement Canada Ready (Canada only)
METSEION92044	ION9000 meter, DIN mount, 192 mm display, B2B adapter, hardware kit, Measurement Canada Sealed (Canada only)
METSEION93030	ION9000 meter, LVCS, DIN mount, no display, hardware kit
METSEION93040	ION9000 meter, LVCS, DIN mount, 192 mm display, B2B adapter, hardware kit
METSEION95030	ION9000T meter, HSTC, DIN mount, no display, hardware kit
METSEION95040	ION9000T meter, HSTC, DIN mount, 192 mm display, B2B adapter, hardware kit
METSEPM89RD96	Remote display, color LCD, 96 x 96 mm
METSERD192	Remote display, color touchscreen, 192 x 192 mm
METSEPM89M2600	I/O module, 2 relay outputs, 6 digital inputs
METSEPM89M0024	I/O module, 2 analog outputs, 4 analog inputs
METSE9HWK	ION9000 meter hardware kit – plugs, terminal guards, spare grounding screw, DIN clips
METSE9CTHWK	ION9000 Current Input hardware kit - terminal screws, CT covers
METSERD192HWK	RD192 remote display hardware kit
METSE9B2BMA	ION9000 B2B (back to back) mounting adapter
METSE9HWKLVCS	ION9000 hardware kit for LVCS
METSE9USBK	ION9000 USB cover hardware kit
METSE7X4MAK	ION7X50 mounting adapter kit

Contact your Schneider Electric representative for complete ordering information.

Version: 1.0 - 09/11/2020 PLSED310106EN

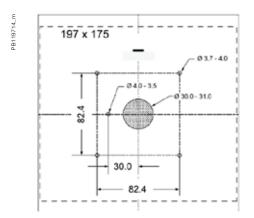
ION9000 meter dimensions



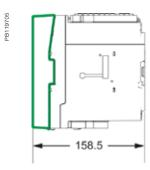


LVCS Input-current option

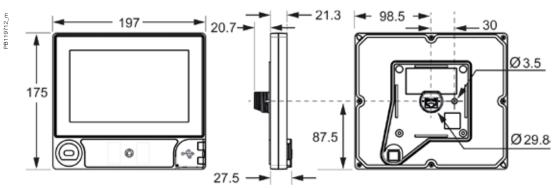
ION9000 mounting template



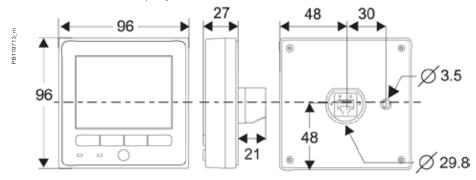
ION9000 back-to-back (B2B) dimensions



ION9000 192 mm display dimensions

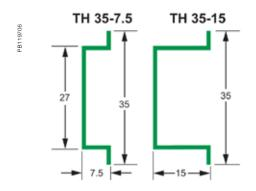


ION9000 96 mm display dimensions

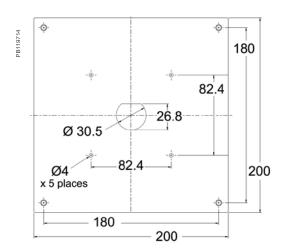


Please refer to ION9000 Series Meter Installation Sheet for accurate and complete information on the installation of this product.

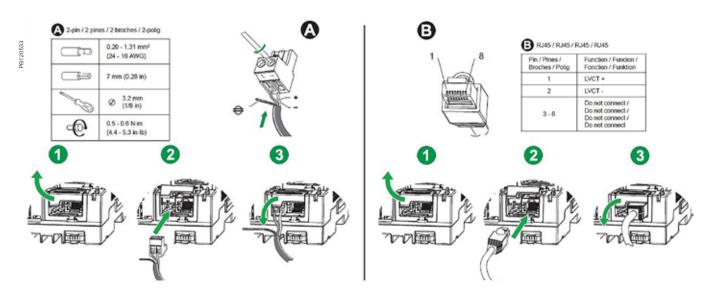
ION9000 meter DIN rail dimensions



ION7x50 mounting adapter dimensions



ION9000 LV Current Input wiring options



Schneider Electric Industries SAS 35, Rue Joseph Monier, CS 30323

F - 92506 Rueil Malmaison Cedex

RCS Nanterre 954 503 439 Capital social 896 313 776 www.schneider-electric.com

November 2020 ION9000 Series PLSED310106EN As standards, specifications and designs develop from time to time, please ask for confirmation of the information given in this document.

Design: Schneider Electric Photos: Schneider Electric

Over 75 % of Schneider Electric products have been awarded the Green Premium ecolabel.

© 2020 - Schneider Electric - All rights reserved



