

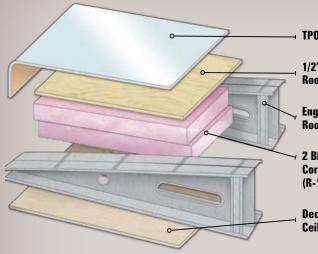




You will be impressed by the unconventional form and thoughtful function found in the bedroom. By turning the bed at a 7-degree angle, a touch of drama is added as well as extra room for a deeper closet.

We did not forget the bathroom. The large shower with sliding curved glass doors and the large lavatory make this important space very user friendly as well as beautiful. You will be pleased with this thoughtfully designed room.

ROOF CONSTRUCTION -R16



TPO Vinyl Roofing

1/2" Thick **Roof Decking**

Engineered Aluminum Roof Trusses

2 Blankets of Owens **Corning Insulation** (R-14)

Decorated Interior Ceiling Board



REAR LEVELING JACKS

FEATURE: Power electric stabilizer jacks standard on 2008 Domani BENEFIT: Ease of set-up and convenience of 4-corner stabilizer capabilities.

Also note the power Carefree electric awning at right, also standard on 2008 Domani.



WASTEMASTER SYSTEM

FEATURE: Integrated 25' hose and valve waste disposal system. **BENEFIT: Cleanliness and** Convenience when dumping tanks. Extremely sanitary and environmentally friendly also.

NORCO STEEL CHASIS

FEATURE: Stamped chassis with punched outriggrs. BENEFIT: Using the latest aerospace technologh we bring a chassis that is extremely durale yet lightweight. Isn't technology wonderful?



OPTIONAL HIGH PERFORMANCE WHEELS

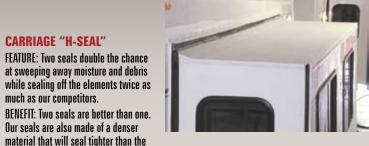
FEATURE: GOODYEAR FOTERA 285/520 performance tires. BENEFIT: Bigger tires pull better and stay cooler. They also look AWFSÖMF.



ALUMINUM ROOF TRUSSES 16" ON CENTER, WITH A 5" CAVITY AND A 3" CROWN

FEATURE: Household construction with household fiberglass insulation. BENEFIT: 16" centers and 1/2" decking allow for a walkable roof, while the insulation maximizes the AC efficiency.

BENEFIT: Lighter weight than wood trusses with no chance of wood rot. Also has efficient cooling, with no condensation buildup.





CARRIAGE "H-SEAL"

much as our competitors.

competition.



ALUMINUM STUDS WELDED ON 16" CENTERS

FEATURE: We design and build our walls to have a superior strength and durability. Every aluminum stud is welded on 16" centers.

BENEFIT: This construction technique provides improved support for interior overhead cabinets, reduces the damaging flex that may occur in walls built with studs randomly placed and minimizes the possibility of cracks in the sidewall material.

OWENS CORNING FIBERGLASS INSULATION

FEATURE: Spun fiberglass insulation is recognized as the premium insulating material in both the residential and RV industries.

BENEFIT: Fiberglass insulation traps dead air more efficiently than styrofoam insulation and breathes easier than styrofoam, increasing insulation capabilities.



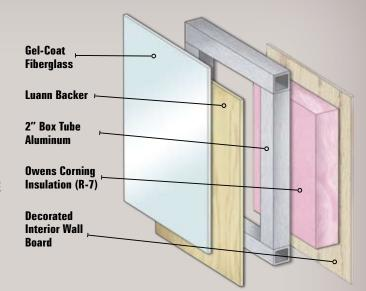


CARRIAGE EXCLUSIVE WARRANTY. THE BEST WARRANTY AVAILABLE PERIOD.

2YR/5YR WARRANTY. THIS IS THE BEST WARRANTY IN THE RV INDUSTRY.

BENEFIT: NO EXCLUSIONS FOR FULL TIMERS. UNLIKE OUR COMPETITION. WE WANT YOU TO ENJOY OUR COACHES YEAR-ROUND.





SIDEWALL CONSTRUCTION - R-8

FLOOR CONSTRUCTION -R-16

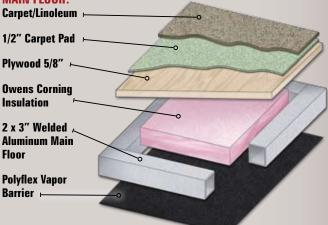


DOCKING CENTER

FEATURE: All-in-one exterior hookup station for both plumbing and entertainment connections, including standard electric dump valves.

BENEFIT: makes camp setup easier and hides ugly connections with the



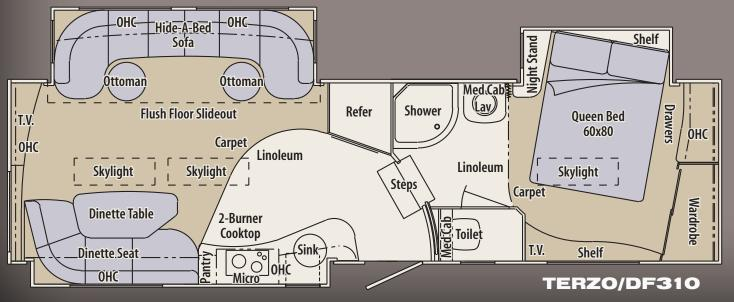


under mounted access panel.

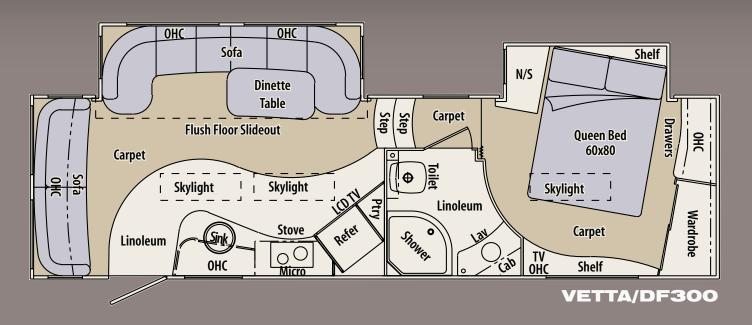




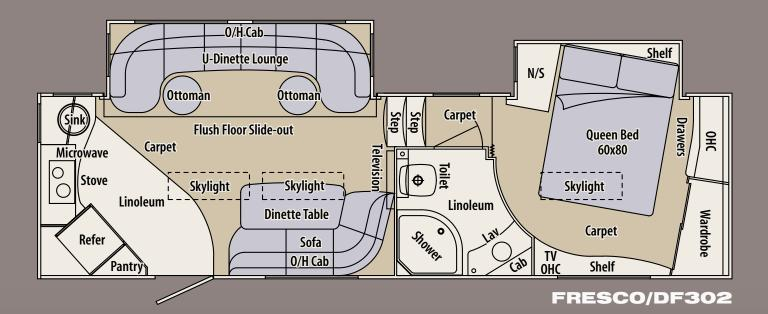
Sit back and relax. The open, casually livable layout creates the comfortable feel of a spacious great room, complete with optional Contemporary style chairs.



DOMANI	DF310
Approx Exterior Length	31' 11"
Approx Exterior Width	96"
Approx Exterior Height with AC	12' 11"
Approx Dry Axle Weight (lb)*	7,200
Approx Hitch Weight (lb)*	1,800
Approx Total Dry Weight (lb)*	9,800
Approx Average Load Capacity (lb)*	2,000
Black/Gray Holding Tank Capacity	30/62 Gal.



DOMANI	DF300
Approx Exterior Length	30' 11"
Approx Exterior Width	96"
Approx Exterior Height with AC	12' 11"
Approx Dry Axle Weight (lb)*	7,200
Approx Hitch Weight (lb)*	1,800
Approx Total Dry Weight (lb)*	9,000
Approx Average Load Capacity (lb)*	2,000
Black/Gray Holding Tank Capacity	30/62 Gal.



DOMANI	DF302
Approx Exterior Length	30' 11"
Approx Exterior Width	96"
Approx Exterior Height with AC	12' 11"
Approx Dry Axle Weight (lb)*	7,200
Approx Hitch Weight (lb)*	1,800
Approx Total Dry Weight (lb)*	9,000
Approx Average Load Capacity (lb)*	2,000
Black/Gray Holding Tank Capacity	30/62 Gal.

^{*} Above listed weights are actual units that include all slide out rooms and all popular options ordered on most coaches.

These weights are provided as a guideline only. The actual weight of each individual unit (all units are weighed as they come off the production line) is posted inside each vehicle.

^{*} Fresh water capacity includes the combined capacity of the fresh water tanks and the water heater.

CHASSIS AND RUNNING GEAR

STANDARD FEATURES

- Three unique industry leading floor plans (a Carriage Exclusive)
- NORCO engineered frame (a Carriage Exclusive)
- Power front landing jacks
- Power independent rear stabilizing jacks with dual switches
- Electric slide mechanisms with independent switches
- The ultra-dependable Carriage wedge slide room design (a Carriage Exclusive)
- Enclosed and heated underbelly
- Enclosed and heated holding tanks
- "Big Easy" step from Hickory
- In-floor ducted heat
- Independent suspension by Dexter Tor-Flex axles
- Nev-R-Lube axle spindles
- 12" x 2" drum brakes
- 16 inch Chrome wheels with high profile tires

EXTERIOR FEATURES AND FINISH

- Frameless Hehr windows (a Carriage exclusive)
- Premium front and rear automotive influenced fiberglass caps
- Gelcoat hung-glass sidewalls
- Color matching TPO roofing (a Carriage Exclusive)
- Body defining, automotive influenced decal package (a Carriage Exclusive)
- 30"x72" premium entrance door with peep-hole
- New and advanced sewer hose storage
- Dual gas struts on all compartment doors
- LED running lights, tail lights, brake lights, license plate light, step light
- Custom over-the-door porch light
- Work lights at all the exterior workstations

MECHANICAL CONVENIENCES

- Electric dump valves
- Travel-R electric awning with Uni-guard
- Centralize docking station with hot and cold water and 19ft. hose, Black water flush, City and Fresh water fill, Satellite/Cable ready with phone hook-up
- Electric powered television antenna
- Carrier low profile air conditioner with remote
- Fantastic vent fan with rain sensor in Kitchen
- 3M whole house water purifier system
- Battery disconnect
- 30 Amp service with power cord/ 55 Amp converter
- 30.000 BTU furnace
- 10 gal. Gas and electric DSI water heater
- 72 gal. Fresh, 62gal. Gray, and 30 gal. Black tanks

CABINETRY, COUNTER TOPS, PLUMBING FIXTURES AND KITCHEN APPLIANCES

- Real cherry wood veneer cabinet doors and drawers (a Carriage Exclusive)
- Gently curved cabinet frames and doors (a Carriage Exclusive)
- Quality ball bearing drawer guides
- Quality brushed nickel-plated drawer and door pulls with contemporary influence
- Upgraded euro style hidden hinges
- New Corian countertops in kitchen / bathroom (a Carriage Exclusive)
- Round and extra deep stainless steel kitchen and bath sinks with a european influence (a Carriage Exclusive)
- Premium kitchen and bathroom brushed nickel plated faucets
- Microwave

- Cutting board at the kitchen sink
- Flush mount LP range-top from Europe
- 8 cu ft Refer with black wrapped stainless doors - Norcold
- Round marble-look ABS shower pan with curved glass surround
- Skylight in shower

FURNITURE, SOFT GOODS, AND LIGHTING

- Leather slide room sofa with new pull-out sleeping arrangement includes two table tops (a Carriage Exclusive)
- Second rear leather sofa with flip down drink stand and pull out ottoman with storage (a Carriage Exclusive)
- Leather trimmed valances with daynight shades
- Wood interior window trim
- New innerspring mattress integrated into a stylishly angled bed frame (a Carriage Exclusive)
- Shaw carpeting and Congoleum linoleum throughout
- LED step light with switch over Corian step treads (a Carriage Exclusive)
- Overhead halogen ceiling lighting with dimmers
- Premium nickel plated wall sconce lighting
- Abundant overhead recessed lighting in living/bed room slides and all work stations

ENTERTAINMENT ELECTRONICS

- Samsung 26inch LCD television in living room
- New Polk Audio Isonic Complete Entertainment System including, DVD/CD player with S-video and composite outputs, AM/FM radio, Compatible with the following, iPOD and MP3 player, XM Satellite Radio, Sirius Satellite Radio, and HD radio (a Carriage Exclusive)

OPTIONAL EQUIPMENT

- 30 inch convection microwave oven with exterior vent by Sharp
- Optional full body paint in two colors, Sandstone and Silverstone
- Sky-View skylights in the living and bed room (a Carriage Exclusive)
- Two leather chairs with end table, IPO rear sofa on DF300 floor plan
- Optional Samsung 19inch LCD television with interior and exterior mounting bracket to be used in the bedroom and under the awning (a Carriage Exclusive)
- 20 in polished aluminum wheels with Goodyear low profile tires IPO 16inch (a Carriage Exclusive)
- Dirt Devil central vacuum system
- 10 cu ft Norcold refer IPO 8 cu ft
- 15.000 BTU Carrier A/C with Heat Pump
- Convenient sliding cargo tray in basement
- 50 Amp service and second A/C prep
- Generator prep
- Bedroom A/C
- Mor-Ryde rubber pin box
- Two leather chairs with end table
- IPO J-sofa on DF-302 floorplan
- Fantastic vent in bathroom

CARRIAGE INC. IS PROUD TO USE PRODUCTS FROM THESE MANUFACTURERS

















POST OFFICE BOX 246
MILLERSBURG, INDIANA 46543
(574)-642-3622
WWW.CARRIAGEINC.COM

YOUR NEAREST CARRIAGE DEALER: