

YELLOWJACKET.COM

EDITION 66

EST. 1949

HVAC/R SERVICE TOOLS







THEY DON'T MAKE THEM LIKE THEY USED TO. BUT WE STILL DO.

It all started with the need for a charging hose that you could count on. Every time. That was nearly 70 years ago. Today, YELLOW JACKET® is stronger than ever, manufacturing a complete range of HVAC tools right here in the good old U.S.A. that are as rugged, accurate, and reliable as the hard-working service techs who use them. Our comprehensive line-up of products has grown and evolved with the HVAC business over the years, and the 66th Edition of the YELLOW JACKET® full-line catalog is your one stop shop for anything and everything you could ever need. No matter what HVAC tools you're looking for, all of our tools have one thing in common: they won't let you down. That's why the very best techs ask for YELLOW JACKET® by name.

EDITION 66











Refrigerant Recovery Systems	Page 3
Refrigerant recovery machines	
Recovery machine comparison chart	
Refrigerant recovery machine accessories and parts	
Wrap around heater for refrigerant cylinder and The Trap separator	8



Vacuum Pump Systems	Page 9
BULLET™ vacuum pump	
BULLET™ replacement parts	12
SuperEvac™ vacuum pumps	13
SuperEvac™ vacuum replacement parts	14
Ammonia and belt drive pumps	15
Vacuum pump oil and exhaust filter	15
SuperEvac™ evacuation manifolds and systems	16
Vacuum gauges	17, 18
Vacuum pump adapters and heat gun	18



Vacuum and Charging Hoses	Page 19
1/4" PLUS Iſ™ charging hoses	
9" FlexFlow Adapter hoses	23
3/8" PLUS Iſ™ "B" charging hose	24
PLUS I [™] heavy duty charging hoses	
Automotive and special 1/4" charging hoses	
Hose comparison chart	27
Ammonia, fuel oil, oil pump and cylinder valve hoses	28
High pressure control hoses	29
Metal hoses	30





Hose Adapters, Valves and Parts	Page 31
Ball valves and valve tool	•
Valves, filters, adapters and couplers	32, 33
Quick couplers	34
Single valves, hose replacement parts and gasket remover pick	35
Automotive fittings and adapters	
·	



Charging Systems	Page 37
ManTooth wireless digital pressure/temperature/vacuuum gauge	
ManTooth wireless digital pressure/temperature gauge	40
Refrigeration system alalyzer	41
TITAN™ manifolds °F and °C	
Protective gauge boots	43
TITAN™ manifold replacement parts	44
BRUTE I [™] manifolds °F and °C	45
BRUTE I [™] manifold replacement parts	46
Series 41 manifold replacement parts	46
Series 41 manifolds °F and °C	
Ammonia manifold	
Heat pump manifold	49
Manifold parts kit	
Single gauge manifolds and test gauges	50

Continued



Specialized and General Use Gauges	Page 51
3-1/8" Manifold gauges °F and °C	
3-1/2" Liquid-filled manifold gauges °F and °C	
2-1/2" Manifold gauges °F and °C	
Brass manifold gauges	
Protective gauge boots	
Aammonia, mechanical and diaphragm gauges	
3 3 3 3 3 3 3 3 3 3 3 3 3 3 3 3 3 3 3 3	



Electronic Instruments	Page 57
Electronic charing scale	
ManTooth wireless digital pressure/temperature/vacuuum gauge	60
ManTooth wireless digital pressure/temperature gauge	61
Digital vacuum gauges	62-63
Refrigerant analyzer	64
Thermometers	64-65
Anemometers	65



Heating Instruments	Page 66
Superheat calculation kit, psychrometers and manometers	
Psychrometer and fuel oil test kit	67
Test lead sets and adapter cords	67
Oil pump vibration eliminator	67
Gas pressure test kit	68
Test gauges	68



Leak Monitors and Leak Detectors	Page 69
AccuProbe™ leak detectors	_
H, Detector and micro UV leak detector kits	72
System injectors	73
Fluorescent leak detection kits	73
Scanner and dye solutions	74-75
Cleaners	75
Combustible gas detector	75
Refrigerant and ammonia leak monitoring systems	76
Integrated area monitor	



System Tools	Page 77
Flaring tools	
Swaging and expanding tools	
Benders	83
Mini-split toolkit and torque wrenches	84
Service wrenches	
Reaming and deburring tools	
Cutters	86-87
Cutter parts and kits	88
Hex keys and hex key wrenches	
Retaining ring pliers	89
Refrigerant recovery pliers	90
Fan blade puller	90
Refractometer	
Pinch-off tools	90
Oil pumps and injectors	91
Fin combs and straighteners.	
Inspection mirrors	92
Safety goggles	92
Work gloves	





YELLOW JACKET®

YJ-LTE™ Refrigerant Recovery Machine

The smallest, lightest, most powerful unit in its class

Built in purge circuit eliminates the need for external equipment and makes for easy clearing at the end of the job

Superior condenser performance means the recovery tank stays cooler for a longer period of time, allowing you to recover more refrigerant without high-pressure cut-out



Don't let the small size fool you. The YJ-LTE™ Refrigerant Recovery System is packed with the features you need at a price your budget can handle. Like a built in purge circuit which eliminates the need for external equipment and makes for easy clearing at the end of the job. And superior condenser performance which means the recovery tank stays cooler for a longer period of time, allowing you to recover more refrigerant without high-pressure cut-out. And it's simple to operate, too, with a single valve, single gauge control panel.

Additional Features:

- 1/2 hp, twin cylinder, oil-less compressor for fast recovery of Class III, IV and V refrigerants including R-410A
- Superior condenser design and performance:
 - System designed for high load conditions
 - Keeps tank up to 10° cooler
 - Allows gravity flow of recovered liquid to recovery tank
- Easy-to-read and extremely durable 2-1/2" liquid-filled condenser pressure gauge
 - Virtually no flutter under any condition
 - Protects against damage from pressure pulses
- Single valve control panel
 - Simple operation
 - Position for either recovery or purge
- Single gauge shows tank pressure during recovery and recovery unit internal pressure during purge
- · Sealed compressor crankcase to minimize refrigerant loss over the life of the compressor
- Built-in purge circuit for easy clearing at the end of each job; no extra tanks or vacuum pumps required
- · Cup-style piston seals for better performance under high pressure differentials
- Quiet running compressor performance
- · Lightweight at 24 pounds
- · One-year warranty

Specifications:

Weight:

Capabilities: Vapor, liquid, push/pull Refrigerants: 12, 22, 134a, 407C, 410A,

500, 502, and other Class III,

IV and V refrigerants ½ hp, twin cylinder,

Compressor:

reciprocating, oil-less

Power Source: 115V/60 Hz (95730 and 95732) 230V/50 Hz (95733 and 95738)

8.0 (95730 and 95732)

Amps: 4.0 (95733 and 95738)

517 psi - auto reset

High Pressure Shut-Off: 40° to 122° F (4° to 50° C) Operating Temperature: Approvals: Performance tested by UL to

ARI 740-98

(95732 - CSA C22.2 No. 120)

24 Lbs.

9.0 (w) x 11.5 (h) x 13.5 (d) in. Dimensions: 22.86 (w) x 29.21 (h) x 34.29 (d) cm

Built-In High Side Pressure Gauge

- 2-1/2" Liquid-filled pressure gauge shows discharge pressure during recovery and internal pressure during purge.
- 0 40 bar; 0 600 psi helps you monitor recovery.
- · Durable and easy to read under any conditions.



Direct Drive Fan

- · No gears, fewer parts, more reliable air flow
- · No overheating and melting parts
- · Cools the condenser first to help keep the recovery tank pressure lower



Built-In PurgeCircuit



- Changeover from liquid to vapor to purge
- No external equipment required
- Simple to use move the hose and turn the selector button

Built-In Condenser

- 24 in² (5/16" tubes) with gravity drain
- Reliable operation in high ambient conditions

Built-In Circuit Breaker

· Prevents tripping of building circuit breakers

Displacement

· Largest displacement among lightweight recovery machines -11.5 cc (.7 C.I.)

Motor Speed

• Powerful 4 pole 1725 RPM CSIR motor



95732, 95733, 95738

UPC#	Description
95730	YJ-LTE Refrigerant Recovery System
95732	YJ-LTE CSA Refrigerant Recovery System
95733	YJ-LTE 230V/50-60 Hz (Euro and UK plug)
95738	YJ-LTE™ 230V/50-60 Hz (AU/NZ plug)
95560	1/4" M x F Filter Fitting

Designed and assembled in the U.S.A



YJ-LTE RECOVERY RATINGS

(UL* ARI - 740-98) Vacuum Level: 15 inHg								
Lbs./min. Kg./m			g./min.					
	Vapor	Push/Pull	Liquid	High Temp Vapor	Vapor	Push/Pull	Liquid	High Temp Vapor
R-22	0.37	9.17	6.83	0.28	0.17	4.16	3.10	0.13
R-407C	0.30	10.05	7.53	N/A	0.14	4.56	3.42	N/A
R-410A	0.35	10.91	9.27	N/A	0.16	4.95	4.20	N/A

^{*} UL and ARI tests are only one way to evaluate recovery speed, and rates are a "level field" comparison method. In other testing conditions, units can exhibit much higher rates.

RecoverXLT® REFRIGERANT RECOVERY MACHINE



- Single valve control for easy changeover from liquid to vapor to purge
- Constant Pressure Regulator (CPR) valve regulates refrigerant to the compressor. Eliminates the need for technician to throttle the suction valve
- Advanced 1/2 hp, 3425 rpm oil-less compressor with precision valves manufactured in an ISO-9001 facility
- Recovers refrigerant and shuts off when unit reaches 13" of vacuum. Unit will automatically restart if system pressure rises
- Indicator signals "recovery complete"
- Quiet running with components nested to reduce vibration and noise. Oil-less compressor is inherently quiet
- · Controls and gauges inset for protection and angled for easy access and viewing
- Senses back pressure from tank and shuts off automatically at 517 psi for safety

Fully automatic operation for fast recovery of Class III, IV and V refrigerants including R-410A, backed by the best warranty in the industry.

The CPR (Constant Pressure Regulator) valve automatically reduces the pressure of the refrigerant being recovered - regardless of which refrigerant - without slugging the compressor.



Turn the single control valve to "liquid" or "vapor" settings, and the machine will complete recovery while you work on other aspects of the job.

Convenient cord storage

- Reusable mesh particulate filter inserts into suction port for protection. Simple cleaning eliminates replacement due to clogging
- "On-the-fly" purge with simple turn of a knob to remove residual refrigerant and help prevent cross-contamination
- High efficiency fan keeps air moving across condenser for cool running even in hot weather
- High strength HDPE case for lightweight and rugged use. Rounded corners help protect from nicks and scrapes
- Single high pressure safety switch external circuit breaker
- Includes three-year compressor warranty
- Made in the USA
- Tested by UL to ARI 740-98

UPC#	Description
95760	RecoverXLT 115V/60 Hz
95762	RecoverXLT with tank overfill switch 115/60 Hz
95765	RecoverXLT 110V/50 Hz (IEC 60309 plug)

RecoverXLT2-AP™ REFRIGERANT RECOVERY MACHINE

The drive to lower global warming potential refrigerants with increased flammability has necessitated the evolution of the market leading YELLOW JACKET® RecoverXLT™ recovery machine: The new RecoverXLT2-AP™ Refrigerant Recovery Machine with twin cylinder 1/2 hp oil less compressor and gravity drain condenser. The unique "ambient pressure switch" and three meter power cord comply with the current safety requirements. The RecoverXLT2-AP is specifically designed for the new lower GWP refrigerants including R-32. R-1234yf and R1234ze as well as the most common CFC, HFC and HFO refrigerants, including R-22, R-404A, R-407, R-410A, R-448A and R-449A.

- 1/2 hp, twin cylinder, oil-less compressor for fast recovery of Class III, IV and V refrigerants including R-32, R-1234yf and R-1234ze.
- · Safe venting of case interior prior to start up.
- Low pressure switch stops recovery above ambient pressure for leaking systems to prevent pulling air into recovery cylinders.
- Low pressure bypass for recovery of leak-free systems.



UPC#	Description
95764	RecoverXLT2-AP Refrigerant Recovery System 230V/50-60 Hz (Euro, UK, NZ and Australian plug)*

R-12

R-22

R-134a

R-410A

R-500

R-502

6.60

7.80

5.40

N/A

6.60

6.60

283.80

238.80

253.80

N/A

262.80

207.00

N/A

N/A

N/A

N/A

N/A

RECOVERY MACHINE



Building on the performance and success of the original YELLOW JACKET RecoverX Recovery Machine, the RecoverX is a cost-effective solution for smaller systems and push/pull applications.

- Maximum air flow and cool running even in high ambient temperatures. High efficiency fan keeps air moving across condenser
- High strength HDPE case for lightweight and rugged use. Rounded corners help protect you and your customers from nicks and scrapes
- Whisper-quiet 1/6 hp oil-filled reciprocating hermetic compressor charged with polyol ester oil. Oil drain port for easy maintenance
- Controls and gauges inset for protection and angled for easy access and viewing
- · High pressure switch with automatic reset and external circuit breaker
- Made in the USA
- Tested by UL to ARI 740-95

UPC#	Description
95700	RecoverX 115V/60 Hz

RECOVERY MACHINE COMPARISON CHART

Features	Recov	erX #95700		Rec	overXLT	#95760/957	762	Rec	overXLT	2-AP #9576	4**	Recov	erXLT #9576	35
Recovery capabilities	Vapor a	and push/pu	II	Vapo	or, liquid,	push/pull		Vap	or, liquid	, push/pull		Vapor,	liquid, push/	pull
Compressor	1/6 hp	1/6 hp oil-filled hermetic		1/2 hp oil-less			1/2 hp oil-less				1/2 hp oil-less			
Weight	29.0 lbs	s. (13.15 kg)		32.6 lbs. (14.78 kg)				32.6	6 lbs. (14	.78 kg)	32.6 lbs. (14.78 kg)			
Size L x W x H inches Size L x W x H mm.		12.4 x 12.5 15 x 317			x 12.4 x x 315 x 3				3 x 12.4 x x 315 x				12.4 x 12.5 15 x 317	
Refrigerant compatibility		134a, 407C P and blend				407C, 410A MP and ble				1234ze, 22, 4 449A and m			134a, 407C, 2, HP, MP ar	
Volts/Hertz	115V/6	0 Hz		115\	//60 Hz			230	V/50-60	Hz		110V/5	0 Hz	
Tank overfill sensor	No			9576	60 No / 9	5762 Yes		No				No		
Low pressure shut-off sensor	No			Stan	dard			Star	ndard			No		
Inlet mesh filter screen	Include	d		Inclu	ided			Incl	uded			Include	d	
Inlet filter dryer	Option	al filter availa	able fo	r use	on conta	minated and	d burn-	out s	systems;	use a filter o	of adequate	size (P/N	l 95014).	
Suction and discharge pressure gauges	Standa	rd		Stan	dard			Star	ndard			Standa	rd	
Upgraded higher suction and discharge pressure gauges	No			Stan	dard			Star	ndard			Standa	rd	
Upgraded single higher pressure switch	No	No		Standard			Standard			Standard				
External circuit breaker	Standa	Standard		Standard			Standard			Standard				
Plug	U.S.		U.S.			Euro, UK, AU and NZ				IEC 60309				
Warranty	1 year	1 year parts and labor		1 year parts and labor; 3 years compressor			1 year			1 year parts and labor; 3 years compressor				
Certified to ARI standard	ARI 740	ARI 740-95		ARI 740-98			ARI 740-98				ARI 740-95			
Testing agency	UL			UL				UL				UL		
CUL listed	Yes			Yes				Yes				No		
CE marked	No			No				Yes				Yes		
Applicable ARI standard	740-95				740-98				740-98			740-95		
Recovery rating in lbs./min.	Vapor	Push/Pull	Liqui	d	Vapor	Push/Pull	Liqui	id	Vapor	Push/Pull	Liquid	Vapor	Push/Pull	Liquid
R-12	0.24	10.43	N/A	١	0.33	13.49	1.98	8	0.22	8.99	1.32	0.22	8.99	1.32
R-22	0.29	8.77	N/A	١	0.33	13.49	1.98	8	0.22	8.99	1.32	0.22	8.99	1.32
R-134a	0.20	9.33	N/A	\	0.33	13.49	1.98	8	0.22	8.99	1.32	0.22	8.99	1.32
R-410A	N/A	N/A	N/A	١	0.48	12.21	1.68	8	0.32	8.14	1.12	N/A	N/A	N/A
R-500	0.24	9.66	N/A	\	0.33	13.49	1.98	8	0.22	8.99	1.32	0.22	8.99	1.32
R-502	0.24	7.61	N/A	١	0.59	13.58	2.6	5	0.39	9.05	1.77	0.39	9.05	1.77
Recovery rating in kg./hr.*	Vapor	Push/Pull	Liqui	d	Vapor	Push/Pull	Liqu	id	Vapor	Push/Pull	Liquid	Vapor	Push/Pull	Liquid

9.00

9.00

9.00

13.20

16.20

367.20

367.20

367.20

332.40

367.20

369.70

54.00

54.00

54.00

45.60

54.00

72.00

6.00

6.00

6.00

8.80

10.80

244.80

244.80

244.80

221.60

244.80

246.40

36.00

36.00

36.00

30.40

36.00

48.00

6.00

6.00

6.00

N/A

6.00

10.80

244.80

244.80

244.80

N/A

244.80

246.40

36.00

36.00

36.00

N/A

36.00

48.00

^{*}ARI tests are only one way to evaluate recovery speed. In other testing conditions the units can exhibit much higher performance rates. ARI rates are a "level field" comparison method.
**Rates do not include 95764. Calculated recovery ratings for this product can be found at www.yellowjacket.com

PARTS FOR R 50A, R 60A, R 70A, R 100



Mesh particulate filter for YELLOW JACKET recovery machines remove particles to protect units. Easy to clean and reuse or replace.

UPC#	Description
95134	Screens R 70a Series (4 pak)
95136	Screens R 80a, R 100 Series (4 pak)
95139	Screens R 60 and R 60a Series (4 pak)
95141	Screens RST (4 pak)
95342	Replacement brass bulkhead fitting for R 60a and R 70a
95343	Replacement "O" ring for R 60a and R 70a (3 pak)
95538	R 60 solid state TOS board

WRAP-AROUND HEATER FOR REFRIGERANT CYLINDER

- Fits 30, 50 and 125 lb. cylinders
- Thermostat controlled with maximum 130°F (54°C) and minimum 120°F (48.8°C) (surface temperature of tank)
- Cycles on/off to maintain surface temperature
- 200 watt, 115V or 230V-
- 20" velcro straps and 6' cord

UPC#	Description
68848	Wrap-around cylinder heater 115V
68849	Wrap-around cylinder heater 230V

SIGHT GLASS



Use with YELLOW JACKET RecoverX and RecoverXLT machines. Indicates when all liquid has been recovered so you can switch immediately to vapor cycle and speed up the recovery process. 1/4" flare x 1/4" female flare.

UPC#	Description
41145	Sight glass with 1/4" connections

THE TRAP SEPARATOR

High porosity filter effectively traps sealant, dye and lubricant so only pure refrigerant exits to your recovery equipment. Filter replacement is easy in less than five minutes.



UPC#	Description
38087	The Trap Separator – 1/4" flare fittings
38081	Replacement filter pak

PARTS FOR RECOVERX AND RECOVERXLT

UPC#	Description
95156	Circuit breaker (12 AMP)
95190	Capacitor (115V Machine)
95187	Relay (115V Machine)
95188	Shorting cap for umbilical cord
95210	Large cord strain relief bushing
95215	Power cord (U.S.)
95216	Rocker switch
95218	Oil-less compressor 115V/60 Hz
95248	Umbilical cord overfill sensor
95294	Fan clip
95325	High pressure switch
95338	Low pressure switch
95449	Compressor bracket grommet (5 pak)
95451	High pressure gauge
95452	Low pressure gauge
95453	Manifold assembly
95528	CPR valve
95455	Fan blade
95457	Replacement filter screen
95477	TOS LED strip assembly
95527	Solid state TOS board
95538	R 60 solid state TOS board

COMPRESSOR SERVICE PARTS FOR OIL-LESS MODELS

UPC#	Description
95121	Compressor kit for oil-less units
95122	Eccentric and bearing assembly for R 60/R 60a, R 70a, XLT
95124	Compressor service kit for R 100
95125	Eccentric and bearing assembly for R 100
95126	Compressor overhaul kit for R 100
95230	Head and valve plate assembly for oil-less machines
95269	Connecting rod for R 100 0.600 stroke
95287	Connecting rod for R 60a, R 70a and XLT 0.750 stroke



REFRIGERANT RECOVERY CYLINDERS FOR R-410A

These gray and yellow 30 and 50 lb. cylinders feature "Y" valve for liquid/vapor, 400 psi rating and 3/4" plug for a float switch.

UPC#	Description
95002	30 lb. 400 psi cylinder DOT 400
95007	50 lb. 400 psi cylinder DOT 400
95012	30 lb. 400 psi cylinder DOT 400 with float switch
95013	50 lb. 400 psi cylinder DOT 400 with float switch

RECOVERY BURNOUT FILTER FOR DIRTY SYSTEMS

UPC#	Description
95014	Recovery filter

High capacity in-line filter drier removes moisture and oil breakdown products, as well as acid from burnt out systems. Attaches directly to refrigerant recovery system with a 1/4" female and a 1/4" male connection. UL and CSA listed.







YELLOW JACKET®

BULLET® Vacuum Pump

A two-stage rotary vane oil-sealed pump that pulls down to 25 microns or better



The BULLET® pulls down to 25 microns or better, protecting from contaminants and non-condensable gasses in the HVAC system, which can damage components, reduce efficiency and cause system failure.

- Wide mouth oil reservoir port for easier, cleaner filling. Doubles as pump exhaust; threaded to attach garden hose for exhausting to remote location
- Large oil sight glass for easy monitoring of oil level
- Large brass oil drain for easy access to fast oil changes
- Internal intake check valve to help prevent oil backup into the system during a power failure
- Heavy-duty rotors and bearings

- Intake filter screen keeps damaging particles from entering the pump
- Heavy-duty steel handle for well-balanced carrying
- Tethered port caps stay with the pump
- Stable base; wide-stance metal with rubber overlay
- Two year warranty
- Made in the USA




Domestic	Model 93603	Model 93605	Model 93600	
Free air displacement	3.0 cfm	5.0 cfm	7.0 cfm	
Number of stages	2-stage rotary vane	2-stage rotary vane	2-stage rotary vane	
Field blankoff	25 microns	25 microns	25 microns	
Intake	1/4" x 3/8" x 3/8"	1/4" x 3/8" x 3/8"	1/4" x 3/8" x 3/8"	
Motor	1/2 hp - 1725 rpm	1/2 hp - 1725 rpm	1/2 hp - 1725 rpm	
Thermal overload protection	Yes	Yes	Yes	
Voltage (single phase)	115V/60 Hz	115V/60 Hz	115V/60 Hz	
Power cord	6' - motor mounted switch - U.S. plug	6' - motor mounted switch - U.S. plug	6' - motor mounted switch - U.S. plug	
Oil capacity	33.5 oz. (0.991 L)	30 oz. (0.9 L)	28 oz. (0.828 L)	
Dimensions	16.25" L x 6.25" W x 8.25" H (41.3 cm x 15.9 cm x 21 cm)	16.25" L x 6.25" W x 8.25" H (41.3 cm x 15.9 cm x 21 cm)	16.25" L x 6.25" W x 8.25" H (41.3 cm x 15.9 cm x 21 cm)	
Net weight	29.1 lbs. (13.2 kg)	30.0 lbs. (13.6 kg)	31.6 lbs. (14.3 kg)	
Export	EU/UK 93613; AU/NZ 93623	EU/UK 93615; AU/NZ 93625	EU/UK 93610; AU/NZ 93620	
Detachable IEC Cord type	EU/UK AU/NZ	EU/UK AU/NZ	EU/UK AU/NZ	
Free air displacement	85/70 L/M	142/120 L/M	200/165 L/M	
Motor (€	1/2 hp - 1725 rpm/1425 rpm	1/2 hp - 1725/1425 rpm	1/2 hp - 1725/1425 rpm	
Voltage (dual phase) 115/230V / 50-60 Hz		115/230V / 50-60 Hz	15/230V / 50-60 Hz 115/230V / 50-60 Hz	
Dimensions	17" L x 6.25" W x 8.25" H (43.2 cm x 15.9 cm x 21 cm)	17" L x 6.25" W x 8.25" H (43.2 cm x 15.9 cm x 21 cm)	17" L x 6.25" W x 8.25" H (43.2 cm x 15.9 cm x 21 cm)	
Net weight 32.1 lbs (14.6 kg) 33 lbs (15 kg)		34.5 lbs (15.7 kg)		

HOW TO MEASURE AN "ADEQUATE" VACUUM

Many contractors pull the refrigerant out and think the work is done. In reality, when you get to 29 inches of vacuum (the green zone on your gauge), you are only half finished. Once the recovery machine has done its work, it's time to finish off the job with a vacuum pump.

Standard Lo-Side Gauge

Shows vacuum in inches. A $\pm 1\%$ gauge would be accurate to ± 7600 microns when calibrated at a full vacuum (which is generally not the case with this type of gauge).



Why a Vacuum Pump?

ASHRAE recommends evacuation to below 1000 microns for moisture removal and below 500 microns after replacing a compressor. Some equipment manufacturers call for evacuation to 400 microns to ensure that harmful water vapor is removed from the system.

When you have water vapor in your system, the risk of icing up capillary tubing and expansion valves becomes much higher. A high quality vacuum pump will be able to take you down to 200-500 microns. With the system almost completely free from water vapor, you are ready to put the refrigerant back in the system. A thorough approach to evacuation ensures longer equipment life and reduced risk of problems.

Use a Vacuum Gauge to Read Vacuum Down to 25 Microns

1000 microns equal only 0.039 inches of mercury, a measurement that cannot be made with a mechanical gauge, or determined by evacuation time or the sound of the pump. A popular tool that can measure vacuum at evacuation levels below 1000 microns is an electronic vacuum gauge.

The best place to measure vacuum is at the system, not at the pump. With a combination vacuum/charging valve, you can attach the electronic vacuum gauge directly to the system and isolate it from the pump, hoses and manifold for a true indication of the vacuum in the system. With a digital vacuum gauge, you can see the last evidence of moisture being removed and witness that the system has been dried out.

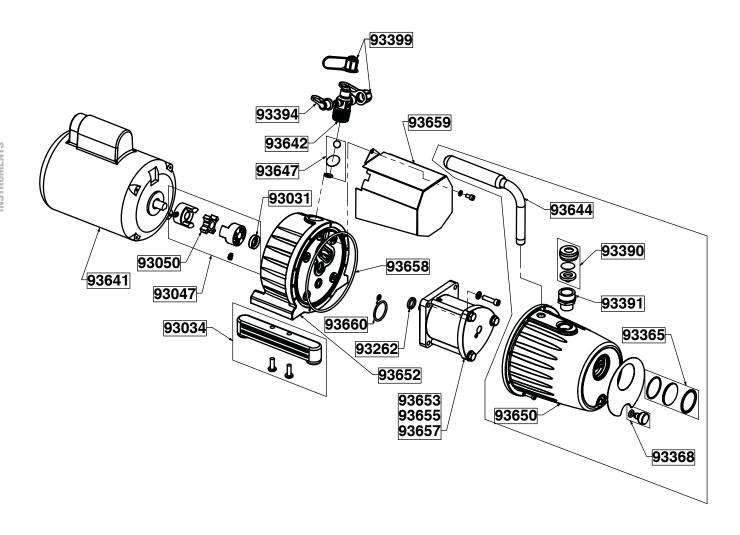
BULLET® REPLACEMENT PARTS

BULLE	T [®] replacement parts
UPC#	Description
93031	Shaft seal
93034	Universal pump leg (1)
93047	Drive coupling (including spider)
93050	Coupling spider for 93047
93115*	8' long U.S. cord
93262	Cartridge locate ring
93365	Sight glass
93368	Oil drain
93390	Oil fill cap
93391	Oil fill fitting
93394	1/4" Flare cap and strap
93399	3/8" Flare cap and strap
93513	1/2 hp motor (115-230V / 50-60 Hz)
93641	1/2 hp Motor 115V/60HZ
93642	3/8", 3/8" and 1/4" Male flare intake fitting
93644	BULLET pump handle
93647	BULLET anti-suckback assembly
95431*	8' long EU cord (detachable IEC-320)
95432*	8' long UIK cord (detachable IEC-320)

* Damaged supply cords must be replaced by special
assemblies available from the manufacturer or its distributors

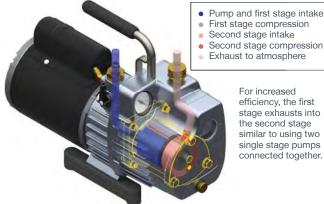
ı	Built 2	010 - 2013
	UPC#	Description
	93633	BULLET 3 cfm (85 L/M) cartridge
	93635	BULLET 5 cfm (142 L/M) cartridge
	93637	BULLET 7 cfm (200 L/M) cartridge
	93643	BULLET pump cover gasket
	93646	BULLET cartridge baffle
	93648	BULLET cartridge gaskets
	93649	BULLET pump cover assembly
	93661**	BULLET conversion kit
ı		
l	Built 2	014
	Built 2 UPC#	
	UPC#	Description
	UPC# 93653	Description BULLET 3 cfm (85 L/M) cartridge
	UPC# 93653 93655	Description BULLET 3 cfm (85 L/M) cartridge BULLET 5 cfm (142 L/M) cartridge
	UPC# 93653 93655 93657	Description BULLET 3 cfm (85 L/M) cartridge BULLET 5 cfm (142 L/M) cartridge BULLET 7 cfm (200 L/M) cartridge
	UPC# 93653 93655 93657 93658	Description BULLET 3 cfm (85 L/M) cartridge BULLET 5 cfm (142 L/M) cartridge BULLET 7 cfm (200 L/M) cartridge BULLET pump cover gasket
	93653 93655 93655 93657 93658 93659	Description BULLET 3 cfm (85 L/M) cartridge BULLET 5 cfm (142 L/M) cartridge BULLET 7 cfm (200 L/M) cartridge BULLET pump cover gasket BULLET cartridge baffle
	93653 93655 93657 93658 93659 93660	Description BULLET 3 cfm (85 L/M) cartridge BULLET 5 cfm (142 L/M) cartridge BULLET 7 cfm (200 L/M) cartridge BULLET pump cover gasket BULLET cartridge baffle BULLET cartridge gaskets

**BULLET conversion kit includes all parts required to convert 2010-2013 BULLET pumps to 2014- BULLET pumps. Includes 93658, 93659, 93660, 93650 and 93652 (2010-2013 mounting body not available).



4, 6, 8, & 11 SUPEREVAC™ VACUUM PUMPS





- First stage compression Second stage intake Second stage compression
- Exhaust to atmosphere

For increased efficiency, the first stage exhausts into the second stage similar to using two single stage pumps connected together. The SuperEvac[™] vacuum pump is a highly efficient, two-stage rotary vane oil-sealed pump field-rated at 15 microns or better.

- Isolation valve for oil changes without losing vacuum in the system
- Built-in vacuum indicator gauge
- Wide-mouth oil reservoir port for easier, cleaner filling. Doubles as pump exhaust—threaded to attach garden hose for exhausting to remote location
- Large oil sight glass for easy monitoring of oil level
- Large brass oil drain for easy access to fast oil changes
- Gas ballast valve keeps oil cleaner, longer during evacuation of wet systems
- Internal intake check valve to help prevent oil backup into the system during a power failure
- Intake filter screen keeps damaging particles from entering the pump
- Heavy duty rotors and bearings
- · Heavy duty steel handle with lift hook for wellbalanced carrying
- Tethered port caps stay with the pump
- Metal with rubber overlay base for stability
- Made in the USA

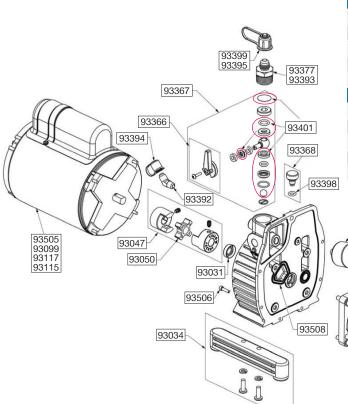
Domestic	Model 93540	Model 93560	Model 93580	Model 93590
Free air displacement	4.0 cfm	6.0 cfm	8.0 cfm	11.0 cfm
Number of stages	2-stage rotary vane	2-stage rotary vane	2-stage rotary vane	2-stage rotary vane
Field blankoff	15 microns	15 microns	15 microns	15 microns
Intake	1/4" and 3/8" Male flare	1/4" and 3/8" Male flare	1/4" and 1/2" Male flare	1/4" and 1/2" Male flare
Motor	1/2 hp - 1725 rpm			
Thermal overload protection	Yes	Yes	Yes	Yes
Voltage (single phase)	115V/60 Hz	115V/60 Hz	115V/60 Hz	115V/60 Hz
Power cord	6' - motor mounted switch			
Oil capacity	36 oz.	34 oz.	47 oz.	44 oz.
Dimensions	16" L x 6" W x 11.5" H (40.6 cm X 15.2 cm X 29.2 cm)	16" L x 6" W x 11.5" H (40.6 cm X 15.2 cm X 29.2 cm)	17.5" L x 6" W x 11.5" H (44.5 cm X 15.2 cm X 29.2 cm)	17.5" L x 6" W x 11.5" H (44.5 cm X 15.2 cm X 29.2 cm)
Net weight	30.3 lbs. (13.7 kg)	31.2 lbs. (14.2 kg)	32.5 lbs. (14.8 kg)	34.1 lbs. (15.4 kg)
Export	Model 9354x	Model 9356x	Model 9358x	Model 9359x
Free air displacement	113/95 L/M	170/142 L/M	225/190 L/M	310/260 L/M
Motor	1/2 hp - 1725/1425 rpm			
Motor voltage (dual phase)	115/230V / 50-60 Hz			
Dimensions	16.75" L x 6" W x 11.5" H (42.5 cm X 15.2 cm X 29.2 cm)	16.75" L x 6" W x 11.5" H (42.5 cm X 15.2 cm X 29.2 cm)	18.25" L x 6" W x 11.5" H (46.4 cm X 15.2 cm X 29.2 cm)	18.25" L x 6" W x 11.5" H (46.4 cm X 15.2 cm X 29.2 cm)
Net weight	33.2 lbs. (15.1 kg)	33.9 lbs. (15.4 kg)	35.5 lbs. (16.1 kg)	37.0 lbs. (16.8 kg)
Model #	93542 (95 L/M at 50 Hz)	93562 (142 L/M at 50 Hz)	93582 (190 L/M at 50 Hz)	93592 (260 L/M at 50 Hz)
US plug	(113 L/M at 60 Hz)	(170 L/M at 60 Hz)	(225 L/M at 60 Hz)	(310 L/M at 60 Hz)
Factory voltage setting	230V	230V	230V	230V
Model # Euro plug	93543 (95 L/M at 50 Hz)	93563 (142 L/M at 50 Hz)	93583 (190 L/M at 50 Hz)	93593 (260 L/M at 50 Hz)
Factory voltage setting	230V	230V	230V	230V (EU/UK plug)
Model #	93544 (95 L/M at 50 Hz)	93564 (142 L/M at 50 Hz)	93584 (190 L/M at 50 Hz)	
AU/NZ plug	(113 L/M at 60 Hz)	(170 L/M at 60 Hz)	(225 L/M at 60 Hz)	
Factory voltage setting	230V	230V	230V	
Model # UK Plug (6	93547 (95 L/M at 50 Hz)	93567 (142 L/M at 50 Hz)	93587 (190 L/M at 50 Hz)	
Factory voltage setting	230V	230V	230V	

All parts listed will not work with NH₃

SUPEREVAC™ REPLACEMENT PARTS



SUPERE	SuperEvac™ replacement parts		
UPC#	2005-present 4, 6, 8, 11 cfm		
Pump	oil cover		
93370	Handle assembly		
93390	Oil fill cap with seal		
93391	Oil fill fitting		
93365	Oil sight glass		
93368	Drain/gas ballast plug		

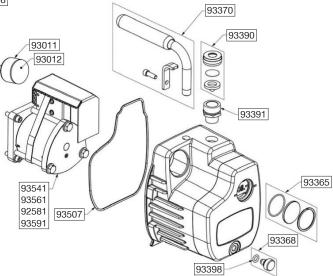


93541 93561	m cartridge 4 cfm cartridge complete 6 cfm cartridge complete
93561 93581	6 cfm cartridge complete
93581	
	8 cfm cartridge complete
93591	11 cfm cartridge complete
Mount	ing body
93031	Shaft seal
93011	0-30" Vacuum indicator
93012	Vacuum gauge lens
93368	Drain/gas ballast plug
93398	"O" ring for gas ballast/drain plug
93392	1/4" Male flare x 1/8" NPT fitting
93377	4 and 6 cfm intake fitting (3/8" Male flare x 3/4" NPT)
93393	8 and 11 cfm intake fitting (1/2" Male flare x 3/4" NPT)
93394	1/4" Flare cap
93399	4 and 6 cfm 3/8" flare cap
93395	8 and 11 cfm 1/2" flare cap
93366	Blank-off handle
93367	Complete parts for blank-off handle
93401	Blank-off rebuild kit
93508	Intake port gasket

Motor	
93513	1/2 hp motor 115-230V / 50-60 Hz
93505	1/2 hp - 115V/60 Hz* (includes parts listed below)
93099	8/32 x 7-1/4" Motor bolts (4)
93117	Rocker style switch
93115	6' Long cord

Final a	Final assembly parts		
93506	8/32 x 5/8" Socket head screws		
93507	Oil cover gasket		
93047	Drive coupling		
93050	Coupling spider		
93034	Right or left leg assembly with screws		

Replacement vanes (4 pak)			
93372	For 2.0 cfm 93420		
93374	For 4.0 cfm (113 L/M) 93440 and 93540		
93376	For 6.0 cfm (170 L/M) 93460 and 93560		
93378	For 8.0 cfm (225 L/M) 93480 and 93580		
93375	For 11.0 cfm (310 L/M) 93590		



SUPEREVAC[™] PUMP FOR AMMONIA SYSTEMS



Designed and built to the same quality specifications as other SuperEvac™ pumps. Features a pump exhaust that doubles as an oil fill port.



	Model 93530	Model 93533*
Free air displacement	8.0 cfm	190 L/M (50 Hz)
Number of stages	2-stage rotary vane	2-stage rotary vane
Field blankoff	15 microns	15 microns
Intake	1/2" Male pipe	1/2" Male pipe
Motor	1/2 hp – 1725 rpm	1/2 hp – 1425 rpm (50 Hz)
Thermal overload	Yes	Yes
Voltage	115V/60 Hz	115/230V 50 Hz*
Power cord	6' - rocker style switch	6' - rocker style switch
Oil capacity	47 oz.	47 oz.
Dimensions	17.5" L x 6.0" W x 11.5" H	18.25" L x 6.0" W x 11.5" H
Net weight	36.2 lbs. (16.4 kg)	38.8 lbs. (17.6 kg)

^{*}The 93533 is factory wired for 230V. It can also be configured for 115V. Remove the motor switch plate and make connections as shown on the motor label.

BELT DRIVE VACUUM PUMPS (0.88-17.7 cfm) by Hyvac Products

These two-stage pumps are lab rated at 0.1 micron and feature large oil capacity, vented exhaust, standard belt guards, motor capacitors and automatic overload protection. Optional exhaust filters available.



UPC#	80200	80210	80220	80230	80240
cfm - free air (L/M)	0.88 (25)	2.79 (79)	5.6 (160)	10.6 (310)	17.7 (500)
Ultimate vacuum (lab)	0.1 micron	0.1 micron	0.1 micron	0.1 micron	0.1 micron
Stages	2	2	2	2	2
Motor hp (ODP)	1/4	1/3	1/2	1	1-1/2
Voltage (single phase)	115V/60 Hz	115V/60 Hz	115V/60 Hz	115V/60 Hz	115V/60 Hz
Pump rpm	580	525	525	525	550
Oil capacity	1 quart	1-1/2 quart	2.5 quarts	3.5 quarts	4.5 quarts
Gas ballast	Standard	Standard	Standard	Standard	Standard
Intake O.D.	9/16"	7/8"	1-1/4"	1-5/16"	1-13/16"
Dimensions (L x W x H)	15" x 10" x 11"	18" x 12" x 11"	18" x 13" x 16"	18" x 16" x 19"	21" x 20" x 20"
Shipping weight	70 lbs.	110 lbs.	135 lbs.	154 lbs.	242 lbs.
Intake O.D. Dimensions (L x W x H)	9/16" 15" x 10" x 11" 70 lbs.	7/8" 18" x 12" x 11"	1-1/4" 18" x 13" x 16"	1-5/16" 18" x 16" x 19"	1-13/16" 21" x 20" x 2

For special electrical requirements, contact factory. Some 50 Hz available for export.

VACUUM PUMP OIL


YELLOW JACKET vacuum pump oil is specially refined and formulated for extremely low vapor pressure and high pump efficiency at all temperature conditions to help keep your pump running for years.

SDS sheet on website

UPC#	Description
93091	Pint of vacuum oil - 24 per case
93092	Quart of vacuum oil - 12 per case
93096	Gallon of vacuum oil - 6 per case



SUPEREVAC[™] PUMP FOR AMMONIA SYSTEMS REPLACEMENT PARTS



SuperEvac™ replacement parts

UPC# Description

Pump	Oil Cover
93351	1. Complete cover (parts listed below)
93370	2. Handle with screw
93386	3. Exhaust filter assembly
93359	4. Oil fill/intake fitting
93365	5. Oil sight glass
93358	6. Oil drain/ballast plug
Vacuu	m Cartridge
93531	7. Complete cartridge with oil cover gaske
Mount	ing Body
93355	8. Complete body (parts listed below)
93354	9. Shaft seal
93398	10. "O" ring for gas ballast/drain plug
Motor	
93513	11. 1/2 hp motor 115-230V / 50-60 Hz
93505	12. 1/2 hp - 115V/60 Hz*
93099	13. 8/32 x 7-1/4" Motor bolts (4)
93117	14. Rocker style switch
93115	15a. 8' Long cord
95431	15b. 8' Long EU cord (detachable IEC-320
95432	15c. 8' Long UK cord (detachable IEC-320
Final a	ssembly parts
93506	16. 8/32 x 5/8" Flat head screws
93507	17. Oil cover gasket
93047	18. Drive coupling
93034	19. Right or left leg assembly with screws

OIL EXHAUST FILTER

Screws onto the pump exhaust to eliminate oil mist. Use on SuperEvac™ and BULLET™ pumps. ■



UPC#	Description
93386	Exhaust filter
93387	Replacement element

SUPEREVAC™ EVACUATION MANIFOLDS



SUPEREVAC™ manifolds are engineered as system components for the SUPEREVAC pumps to help decrease vacuum time by over 50 percent and improve micron readings. Mounts with 1/2" or 3/8" Female flare quick coupler and provides easy connections for two 3/8" vacuum hoses. ■

- Flutterless[™] gauge
- · Non-restricting, full flow valves for fast vacuum
- Convenient 1/4 turn full flow
- · Extra port for electronic gauge
- Now includes step-down adapter to connect to 3/8" pump intake

3/8" Female flare coupler		
UPC#	Description	
93851	Single valve with 1/4" Schrader mount with 3/8" Female flare	
93852	Single valve with lo-side gauge mount with 3/8" Female flare	
93853	Two valves with lo-side gauge mount with 3/8" Female flare	
19011	CH-11 gasket (10 pak)	
19131	Pump step-down adapter - 1/2" Female flare to 3/8" Male flare	

1/2" Female flare coupler		
UPC#	Description	
93850	Single valve with 1/4" Schrader mount with 1/2" Female flare	
93855	Single valve with lo-side gauge mount with 1/2" Female flare	
93860	Two valves with lo-side gauge mount with 1/2" Female flare	
19015	CH-80 gasket (10-pak)	
19133	Pump step-up adapter - 3/8" Female flare to 1/2" Male flare	

Additional replacement parts			
UPC#	Description		
19030	3/8" "O" ring (10 pak)		
19096	Ball valve replacement handles (2 pak)		
40272	1/4" Male flare with Schrader for 93850		
41139	3/8" Male flare x 1/4" NPT Male fitting		
49016	Blue compound °F gauge		
77921	1/4" Flare x 1/8" NPT Male elbow		
93211	3/8" Flare cap with gasket		
93854	1/2" Flare connector		
93847	3/8" Flare connector for 93846		
93858	3/8" Flare connector for 93851-53		

SUPEREVAC™ EVACUATION SYSTEMS I, II & III



All system components are available separately, but system pricing makes I, II and III attractive buys.

All systems include a two-valve manifold and two 3/8" vacuum hoses for a fast vacuum. Vacuum valves, included with all systems, allow core removal and system isolation. This combination reduces vacuum time by over 50 percent compared to using a regular 1/4" manifold and evacuating through only one side.

System II adds 69075 electronic gauge and standard ratchet wrench to the basic System I.

System III adds a 6 or 8 cfm SuperEvac™ pump to System II.

UPC# for 1/2"	Description	UPC# for 3/8"
93865	System I: 2-valve manifold, 2 16248 48" vacuum hoses, 2 valves	93866
93875	System II: all of above plus 69075 electronic vacuum gauge and ratchet wrench	93876
93886 (8 cfm)	System III: all of above plus a SuperEvac pump	93885 (6 cfm)
	CH-11 gasket (10 pak)	19011
19015	CH-80 gasket (10 pak)	

1/4" AND 5/16" BALL VALVE 4-IN-1 VACUUM/CHARGE VALVE & CORE TOOL



This versatile tool for the lo- or hi-side of a system does four jobs:

1. Vacuum valve. Extra 1/4" side port on 18975 to attach electronic micron vacuum gauge right at system for greater accuracy. Working pressure of 800 psi.

18975

- 2. Core removal access. Lets you evacuate and charge through an unrestricted line for increased speed and higher vacuum.
- 3. Core replacement.
- 4. Recovery valve. Core removal speeds recovery process.

Made in the USA

For more details see page 32.

UPC#	Description
18971	1/4" Vacuum/charge valve without side port
18975	1/4" Vacuum/charge valve with side port
18981	5/16" Vacuum/charge valve without side port
18985	5/16" Vacuum/charge valve with side port

SUPEREVAC™ LCD VACUUM GAUGE Full range from atmosphere to 1 micron

The SuperEvac™ LCD vacuum gauge combines thermocouple sensor technology with advanced electronics for precise readings and repeatability not found with thermistor sensors or analog meters.

Thermocouple technology has long been proven in laboratory and precision industrial instrumentation for sensing the deep vacuum range. Thermocouple sensors are factory calibrated and exhibit few of the electronic variances of thermistor sensors found in many other electronic gauges. Durable molded case with storage for sensor, cable and brass connector.

	ati	

Response time: 3 seconds Calibration: Automatic Warm up: 3 seconds

Sensor cable: 5.5' (167 cm) coiled Sensor connection: 1/4" Male flare

Maximum pressure: To avoid sensor damage, do not exceed 5 psig

Operating temperature range: 32° to 120°F (0° to 49°C)

Display: 0.5" LCD with battery check

Automatic shut-off: Yes

Power: D cell battery, 70 hours continuous battery life Dimensions: 9" x 12.25" x 2.37" (230 mm x 310 mm x 60 mm)

Accuracy: ± 20% of reading

UPC#	Description
69075	SuperEvac™ LCD vacuum gauge full range complete in case
69067	Optional ball valve to add to sensor 1/8" NPT Female x 1/4" Female flare
69071	Brass connector 1/4" Female flare x 1/4" Female flare
69073	Replacement sensor for 69070, 69075
19110	Optional coupler to add to sensor 1/8" NPT Female x 1/4" Female flare
69058	Replacement cord



Thermocouple sensor features:

- No adjustments or warm-up. Stays calibrated after on/off switching and long evacuations
- Automatic battery compensation
- Automatic ambient temperature compensation
- Replacement sensor requires no calibration

LCD gauge features:

- Automatic off 20 minutes after power up and no change
- Normal handling and jarring will not affect the LCD reading
- · Case protects electronic circuitry and sensor
- Calibration standards traceable to NIST
- Precision circuitry controls sensor and translates sensor input into micron readings
- Made in the USA



DIGITAL LCD ECONOMY VACUUM GAUGE



This product is protected by one or more of U.S. Patent Number: 6,779,350; 6,832,491; 7,073,346; 7,310,965; and 7,428,822.

The digital LCD economy vacuum gauge indicates air and moisture have been removed from the system. Track down the 14 level bargraph from atmosphere to 25 microns to know that the system is clean and the vacuum pump is performing properly. Packaged complete with 9V alkaline battery and hanging hook.

- Unique thermal conductivity sensor automatically compensates for temperature with no calibration
- Simple On/Off controls
- Easy-to-clean sensor handles 450 psi positive pressure
- · Rugged contractor-grade construction with tough ABS housing and solid state circuitry for accuracy
- Automatic battery saver shuts gauge off after 20 minutes with no reading changes
- · Low battery indicator
- · Calibration standards traceable to NIST
- Patented technology
- Made in the USA

To keep the 69080 vacuum gauge accurate, it is best to avoid oil contamination. Keep the sensor vertical whenever possible and connect the gauge directly to the system, away from the pump.

UPC#	Description
69080	Digital LCD vacuum gauge with battery, hook and pouch
69081	Replacement soft-sided protective case
69079	Replacement battery door and screw
69095	Tee fitting

DIGITAL VACUUM GAUGESeven units of vacuum for confidence

This easy-to-use gauge shows that air and moisture have been removed from the system. Simple push of a button changes the display readout between 7 units of measurement. Each displays from atmosphere to 10 microns (bargraph indication above 25000 microns) of vacuum to let you know that your vacuum pump is clean and performing properly. If the sensor gets dirty, simply plug a new sensor into the gauge, run through a quick calibration process and be back on the job within minutes.



This product is protected by one or more of U.S. Patent Number: 6,779,350; 6,832,491; 7,073,346; 7,310,965; and 7,428,822.

- Unique patented thermal conductivity sensor automatically compensates for temperature
- Replaceable, cleanable, plug-in sensor (Part #69087) handles 450 psi positive pressure
- Displays seven different units of vacuum (microns, milliTorr, Torr, millimeters of mercury, millibar, kiloPascal and Pascal)
- 12" coiled sensor cord stretches to 24" for easy reach, connectivity and readability of display
- · Low battery indicator
- Automatic shut-off after 20 minutes
- Calibration standards traceable to NIST
- 32° to 122°F (0° to 50°C) operating temperature range
- 14 oz. (392 g) with battery
- Approximately 25 hours continuous battery life
- Accuracy ±20% of reading
- Made in the USA

UPC#	Description
69086	Hand-held vacuum gauge with fabric carry pouch
69087	Replacement sensor for older models without detachable cords
69088	Replacement cable for original version - not detachable
40819	Replacement cable for new version - detachable
69101	Replacement sensor and cord assembly
69091	Replacement fabric pouch

VACUUM PUMP ADAPTER

Convert a 3/8" or 1/2" vacuum pump intake into flare and Acme compatible fittings.



UPC#	Description
36018	1/2" Pump adapter with 1/4" flare and 1/2" Acme Male fittings
19015	1/2" Replacement gaskets for 36018 (10 pak)
36019	3/8" Pump adapter with 1/4" flare and 1/2" Acme Male fittings
19011	3/8" Replacement gaskets for 36019 (10 pak)

VACUUM PUMP INTAKE REDUCER ADAPTER



UPC#	Description
19030	Rubber gasket "O" ring (10 pak) for 19130 and 19133
19130	3/8" Female fl. x 1/4" Male fl. adapter
19131	1/2" Female fl. x 3/8" Male fl. adapter
19132	1/2" Female fl. x 1/4" Male fl. adapter
19133	3/8" Female fl. x 1/2" Male fl. adapter
19160	1/2" Female fl. x 1/2" Male Acme adapter
93058	Rubber gasket "O" ring for 19131, 19132 and 19160

HEAT GUN

600° and 1000°F settings. Shockproof and tough housing is durable and lightweight. Use for:

- · Coil defrosting
- Faster vacuums
- Drying out condensation in motors, clutches, etc.

Kits include gun, adapters and case.

UPC#	Description
69092	Heat gun kit 115V - UL, CSA
69093	Heat gun kit 230V - Euro plug, CE

MECHANICAL VACUUM GAUGES



Mechanical vacuum gauges for system installation. Bourdon tube type gauge. 1/8" NPT Male bottom fitting. CAUTION: Handle gauges carefully to assure full service life. See page 53 for further details.

UPC#	Description
69044	3 1/8" Vacuum gauge 0-30 inHg/760-0 Torr (mm)
69045	3 1/8" Vacuum gauge European version (1000-0 millibar/30-0 inch)





YELLOW JACKET®

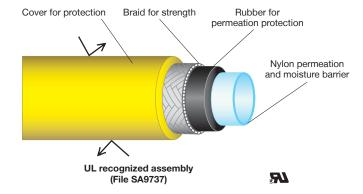
PLUS II™ Charging Hoses

Double barrier protection for CFC, HCFC and HFC refrigerants



• 1/4" PLUS II™ hoses are UL recognized assemblies (File SA9737)

- The nylon permeation barrier meets SAE requirements J2196 for CFC, HCFC and HFC refrigerants
- The moisture barrier provides improved resistance to moisture migration which contaminates expensive refrigerant
- 1/4" RYB *PLUS II*[™] hoses are rated for 4000 psi (276 bar) minimum burst and 800 psi (55 bar) maximum working pressure and an operating temperature of -20° to 180°F (-28.8° to 82.2°C)
- Minimum bend radius: 6" (152 mm)
- Made in the USA



PLUS II™ hoses with UL assemblies are available in the following configurations:

- 1/4" with 1/4" flare fittings
- 1/4" with compact ball valve end
- 1/4" with SealRight™ low loss anti-blow back fitting
- 1/4" for 5/16" flare (1/2 20 thread) service ports for R-410A
- 1/4" with FlexFlow™ valve

PLUS II [™] hose - standard 1/4" flare fittings				
Length	Yellow	Blue	Red	3 pak*
12"	21012	21212	21612	-
24"	21024	21224	21624	-
36"	21036	21236	21636	21983
48'	21048	21248	21648	21984
60"	21060	21260	21660	21985
72"	21072	21272	21672	21986
96"	21096	21296	21696	21988
10'	21110	21310	21710	-
12'	21112	21312	21712	-
25'	21125	21325	21725	-
50'	21150	21350	21750	-
75'	21175	21375	21775	-
100'	21200	21399	21799	-
Multi-length				21982 two 36", one 60" 21981 two 36", one 72"

^{* 3} pak includes a red, yellow and blue hose.

Replacement parts		
UPC#	Description	
19020	Replacement gasket (10 pak)	
19302	"Adjust-a-Valve" opener (10 pak)	

LEAK MONITORS AND DETECTORS

PLUS II™ 1/4" HOSE With compact ball valve end



- Metal handle at end of hose fits tight areas and traps all the gas
- Full flow valve
- Uses standard gasket and valve opener
- Recommended for R-410A
- de in the USA

cognized assemblies (File SA9737)	• Mad

Compact ball valve end					
Length	Yellow	Blue	Red	3 pak	Black
36"	29036	29236	29636	29983	-
48"	29048	29248	29648	29984	-
60"	29060	29260	29660	29985	29595
72"	29072	29272	29672	29986	-
96"	29096	29296	29696	29988	_
10'	29110	29310	29710	-	-
12'	29112	29312	29712	-	-
25'	29125	29325	29725	-	-
50'	29150	29350	29750	_	_
75'	29175	29375	29775	-	-
100'	29199	29399	29799	-	-

Replacement parts			
UPC#	Description		
19020	Replacement gasket (10 pak)		
19302	"Adjust-a-Valve" opener (10 pak)		

PLUS II™ 1/4" HOSE With FlexFlow[™] valve



UL recognized assemblies (File SA9737)

- Valve handle position shows when valve is opened or closed
- Metal handle and smaller ergonomic valve with zero restriction for maximum flow
- Flexible length of hose between valve and fitting makes access to tight areas easier
- Recommended for R-410A
- Made in the USA

FlexFlow [™] valve 8" from angle end					
Length	Yellow	Blue	Red	3 pak	
36"	25036	25236	25636	25983	
48"	25048	25248	25648	25984	
60"	25060	25260	25660	25985	
72"	25072	25272	25672	25986	
96"	25096	25296	25696	25988	
10'	25110	25310	25710	-	
12'	25112	25312	25712	-	
25'	25125	25325	25725	-	
50'	25150	25350	25750	-	
75'	25175	25375	25775	-	
100'	25199	25399	25799	-	

Replacement parts			
UPC#	Description		
19020	Replacement gasket (10 pak)		
19302	"Adjust-a-Valve" opener (10 pak)		

PLUS II™ 1/4" HOSE With SealRight™ low loss anti-blow back fitting



UL recognized assemblies (File SA9737)


- · Low loss anti-blow back SealRight fitting immediately traps refrigerant in the hose when disconnected, helping meet non-venting regulations and prevent finger burns
- 45° end for easy installation in tight areas
- Gaskets resist deterioration from existing CFC, HCFC and HFC refrigerants and oils
- · Available with SealRight fittings on both ends
- Made in the USA

45° SealRight fitting at one end					
Length	Yellow	Blue	Red	3 pak	
12"	22012	22212	22612	-	
24"	22024	22224	22624	-	
36"	22036	22236	22636	22983	
48"	22048	22248	22648	22984	
60"	22060	22260	22660	22985	
72"	22072	22272	22672	22986	
96"	22096	22296	22696	22988	
10'	22110	22310	22710	-	
12'	22112	22312	22712	-	
25'	22125	22325	22725	-	
50'	22150	22350	22750	-	
75'	22175	22375	22775	-	
100'	22200	22399	22799	-	

UPC#	Multi-length 3 pak
22981	Two 36" RB, one 72" Y
22982	Two 36" RB, one 60" Y

Replacement parts				
UPC# Description				
19020	1/4" and 5/16" Replacement gasket (10 pak)			
19037	SealRight "O" ring (10 pak)			
19038	19038 Plug and gasket			
19039	9 Nut and clip			
19040	SealRight repair kit with valve, gasket, plug, spring and two "O" rings			
19041	Complete kit includes 19038, 19039 and 19040			

PLUS II™ 1/4" HOSE For 5/16" flare (1/2 - 20 thread) service ports for R-410A



UL recognized assemblies (File SA9737)

- · Available with standard fittings or compact ball valve
- · Compatible with both POE and PVE oils
- Made in the USA

PLUS II™ hose with 1/4" (7/16 – 20) Female flare on manifold connection and 5/16" (1/2 – 20) Female flare angled on service end

Standard fitting

Length	Yellow	Blue	Red
36"	21403	21423	21463
60"	21405	21425	21465
72"	21406	21426	21466

For use with R-410A tanks with 1/4" fittings *Yellow *PLUS II*" hose with standard 1/4" (7/16 - 20) flare fittings

Length	3 pak
36"	21483 (21036*, 21423, 21463)
60"	21485 (21060*, 21425, 21465)
72"	21486 (21072*, 21426, 21466)

PLUS II[™] hose with 5/16" (1/2 – 20) Female flare on manifold connection and 5/16" (1/2 – 20) Female flare angled on ser<u>vice end</u>

Standard fitting

Length	Yellow	Blue	Red	3 pak
36"	21503	21523	21563	21583
60"	21505	21525	21565	21585
72"	21506	21526	21566	21586

PLUS II™ hose with compact ball valve (1/4" x 5/16")

Length	Yellow	Blue	Red
36"	29403	29423	29463
60"	29405	29425	29465
72"	29406	29426	29466

For use with R-410A tanks with 1/4" fittings Yellow *PLUS II*[™] hose with 1/4" (7/16 – 20) compact ball valve fittings

Length	3 pak
36"	29483 (29036*, 29423, 29463)
60"	29485 (29060*, 29425, 29465)
70"	20.496 (20072* 20.426 20.466)

Compact ball valve (RYB 5/16" x 5/16")

Length	Yellow	Blue	Red	3 pak
36"	29003	29203	29603	29993
60"	29005	29205	29605	29995
72"	29006	29206	29606	29996

Replacement parts

UPC#	Description
19020	1/4" and 5/16" Replacement gasket (10 pak)
19302	"Adjust-a-Valve" opener (10 pak)

9" FlexFlow™ AND LOW LOSS **ADAPTER HOSES**



UL recognized assemblies (File SA9737) (Valves SA10088) (except 25802 and 26002)

- Easy retrofit of existing PLUS II[™] hoses with ball valve capabilities
- Flexible hose between valve and fitting for handling in tight areas
- Operating temperature -20° to 180°F (-28.8° to 82.2°C)*/**
- 800 psi working pressure***
- Minimum bend radius: 8" (203 mm)
- Made in the USA

Compact ball valve assemblies Description 1/4" Yellow ball valve adapter 29201 1/4" Blue ball valve adapter 29601 1/4" Red ball valve adapter 29980 29001, 29201, 29601 (3 pak) 93843 1/4" Compact ball valve - 45° 1/4" Compact ball valve - 45° (3 pak)

FlexFlow [™] assemblies				
UPC#	Description			
25002	1/4" Yellow FlexFlow adapter			
25202	1/4" Blue FlexFlow adapter			
25602	1/4" Red FlexFlow adapter			
25980	25002, 25202, 25602 (3 pak)			
25802	1/4" Heavy duty FlexFlow adapter*			
26002	3/8" Heavy duty FlexFlow adapter*/***			
26202	Yellow standard "B" FlexFlow adapter**/***			
27002 Acme 1/2" Yellow FlexFlow adapter				
19095	Set of 2 handles and screws			

- *25802 and 26002: Operating temperature -22° to 176°F (-30° to 80°C)
- **26202: Operating temperature -20° to 200°F (-28.8° to 93.3°C)
- ***26002 and 26202: 3000 psi (207 bar) burst and 600 psi (41 bar) working pressures

Replacement parts				
UPC# Description				
19011	3/8" Replacement gasket (10 pak)			
19020	1/4" Replacement gasket (10 pak)			
19302	"Adjust-a-Valve" opener (10 pak)			



Underwriters Laboratories Inc. Registered Component Mark – applies to all standard 1/4" PLUS If^{∞} and 1/4" RYB FlexFlow¹¹ hoses on pages 21-23.



PLUS II™ 3/8" "B" CHARGING HOSE

PLUS II™ features in a larger volume hose for fast, high vacuum or charging.

- 3000 psi (207 bar) minimum burst, 600 psi (41 bar) maximum working pressure
- Operating temperature -20° to 180°F (-28.8° to 82.2°C)
- Minimum bend radius: 6" (152 mm)
- Large selection of fittings available
-

Made	in	the	USA	
------	----	-----	-----	--

Replacement parts						
UPC#	Description					
19011	3/8" Replacement gasket (10 pak)					

		Common s	elections		Other selections					
	3/8" Str. fl. x 3/8" Str. fl.				3/8" fl. x	3/8"	Str. fl. x 3/8	" 45°	3/8" Str. fl.	1/4" Str. fl.
Length	Yell	ow	Blue	Red	FlexFlow	Yellow	Blue	Red	x 3/8" 90°	x 1/4" 45°
36"	14536	B36	27836	28036	26236	18136	28236	28436	20036	20436
48"	14548	B48	27848	28048	26248	18148	28248	28448	20048	20448
60"	14560	B60	27860	28060	26260	18160	28260	28460	20060	20460
72"	14572	B72	27872	28072	26272	18172	28272	28472	20072	20472
96"	14596	B96	27896	28096	26296	18196	28296	28496	20096	20496
10'	14610	B120	27910	28110	26310	18210	28310	28510	20110	20510
12'	14612	B144	27912	28112	26312	18212	28312	28512	20112	20512
25'	14625	B300	27925	28125	26325	18225	28325	28525	20125	20525
50'	14650	B600	27950	28150	26350	18250	28350	28550	20150	20550
75'	14675	B900	27975	28175	26375	18275	28375	28575	20175	20575
100'	14699	B1200	27999	28199	26399	18299	28399	28599	20199	20599



PLUS II™ 1/4" HEAVY DUTY CHARGING HOSE

Heavy duty construction for substantially increased service life.

- Flexibility for all-weather easy handling
- Pulls 75 micron vacuum or better on 36" hose
- 4000 psi (276 bar) minimum burst, 800 psi (55 bar) maximum working pressure
- Operating temperature -22° to 176°F (- 30° to 80°C)
- Minimum bend radius: 6" (152 mm)
- Made in the USA

Replacement parts						
UPC#	Description					
19020	Replacement gasket (10 pak)					
19302	"Adjust-a-Valve" opener (10 pak)					

		Con	nmon selections		Other se	elections		
Length	HCA hos	e Str. x angle	Hose with FlexFlow [™]	Hose with ball valve	HCL hos	e Str. x 90°	HCS hose	Str. x Str.
12"	15012	HCA-12"	-	-	15212	HCL-12"	15412	HCS-12"
24"	15024	HCA-24"	-	-	15224	HCL-24"	15424	HCS-24"
36"	15036	HCA-36"	25836	29836	15236	HCL-36"	15436	HCS-36"
48"	15048	HCA-48"	25848	29848	15248	HCL-48"	15448	HCS-48"
60"	15060	HCA-60"	25860	29860	15260	HCL-60"	15460	HCS-60"
72"	15072	HCA-72"	25872	29872	15272	HCL-72"	15472	HCS-72"
96"	15096	HCA-96"	25896	29896	15296	HCL-96"	15496	HCS-96"
10'	15110	HCA-120"	25910	29910				
12'	15112	HCA-144"	25912	29912				
25'	15125	HCA-300"	25925	29925	Black only. Longer lengths available.			
50'	15150	HCA-600"	25950	29950	Please specify.			
75'	15175	HCA-900"	25975	29975				
100'	15199	HCA-1200"	25999	29999				

GAUGES

PLUS II™ 3/8" HEAVY DUTY COMBINATION CHARGING/VACUUM HOSE

Pulls a vacuum much faster than the 1/4" hose.

• Operating temperature -22° to 176°F (- 30° to 80°C)

1/4" Replacement gasket (10 pak)

3/8" Replacement gasket (10 pak)
"Adjust-a-Valve" opener (10 pak)

- 3000 psi (207 bar) minimum burst, 600 psi (41 bar) maximum working pressure
- Minimum bend radius: 8" (203 mm)
- Made in the USA

Desci

Replacement pa

UPC#

19020 19011

19302

		
arts		
iption		



	Com	mon select	tions	Other selections					
Length		Str. fl. Str. fl.	3/8" Str. fl. x FlexFlow™	3/8" fl. x 3/8" 45°	3/8" fl. x 3/8" 90°	3/8" fl. x 1/4" 45°	1/4" fl. x 1/4" 45°		
36"	15636	BC-36"	26036	19636	19836	16236 BCA-36"	20236		
48"	15648	BC-48"	26048	19648	19848	16248 BCA-48"	20248		
60"	15660	BC-60"	26060	19660	19860	16260 BCA-60"	20260		
72"	15672	BC-72"	26072	19672	19872	16272 BCA-72"	20272		
96"	15696	BC-96"	26096	19696	19896	16296 BCA-96"	20296		
10'	15710	BC-120"	26110	19710	19910		20310		
12'	15712	BC-144"	26112	19712	19912	Longer lengths	20312		
25'	15725	BC-300"	26125	19725	19925	available. Please	20325		
50'	15750	BC-600"	26150	19750	19950	specify. Longer than 8' not recommended	20350		
75'	15775	BC-900"	26175	19775	19975	for evacuation.	20375		
100'	15799	BC-1200"	26199	19799	19999	TOT CVACAATION.	20399		

PLUS II™ 1/2" AND 5/8" HEAVY DUTY COMBINATION CHARGING/VACUUM HOSE

Heavy duty construction with $PLUS II^{\text{Tw}}$ barrier technology reduces permeation and vacuum loss. Large I.D. reduces vacuum time substantially over 1/4" or 3/8" hose.

- Pull a more complete vacuum
- Faster refrigerant transfer
- Faster charging on large systems
- 3000 psi (207 bar) minimum burst, 600 psi (41 bar) maximum working pressure
- Operating temperature -22° to 176°F (-30° to 80°C)
- Other fittings available on request
- Minimum bend radius: 10" (254 mm)
- Made in the USA



Replacement parts					
UPC#	Description				
19015	1/2" and 5/8" Replacement gaskets				
19020	1/4" Replacement gasket (10 pak)				
19011	3/8" Replacement gasket (10 pak)				
19302	"Adjust-a-Valve" opener (10 pak)				

	Common selections					Other selections				
Length	"C" 1. x 1/2		"D" 5 x 5/8	/8" fl. 8" fl.	"CA" angle end		"DA" angle end		1/2" fl. x 3/8" fl.	3/8" fl. x 3/8" fl.
36"	15836	C-36"	16036	D-36"	16436	CA-36	16636	DA-36	19236	20636
48"	15848	C-48"	16048	D-48"	16448	CA-48	16648	DA-48	19248	20648
60"	15860	C-60"	16060	D-60"	16460	CA-60	16660	DA-60	19260	20660
72"	15872	C-72"	16072	D-72"	16472	CA-72	16672	DA-72	19272	20672
96"	15896	C-96"	16096	D-96"	16496	CA-96	16696	DA-96	19296	20696
10'	15910	C-120"	16110	D-120"	261 6	يم النبير ممم	II to OF mid	24000	19310	20710
12'	15912	C-144"	16112	D-144"		36" hose will pull to 25 microns and lower. Hoses longer than 8' not recommended for evacuation.			19312	20712
25'	15925	C-300"	16125	D-300"					19325	20725
50'	15950	C-600"	16150	D-600"	reco	mmenaea	ior evacua	LIOI1.	19350	20750

Black only. Longer lengths available. Specify type, length and fitting combination.

PLUS II™ 3/4" HEAVY **DUTY CHARGING HOSE**



Large 3/4" I.D. designed to save time in charging or evacuation of centrifugals and other large systems.

- Constructed for heavy duty use with most refrigerants
- 3000 psi (206 bar) minimum burst, 600 psi (41 bar) maximum working pressure
- Available with steel 3/4" Female, 3/4" Male flares, 3/4" Male pipe or hex fittings
- Operating temperature -20° to 200°F (-28.8° to 93.3°C)
- Minimum bend radius: 12" (305 mm)
- Not for use with NH3

Length	3/4" fl. x 3/4" fl. – "O" ring seal		3/4" hex x 3/4" hex copper gasket seal			
12"	18412	E-12"	20812			
24"	18424	E-24"	20824			
36"	18436	E-36"	20836			
48"	18448	E-48"	20848			
60"	18460	E-60"	20860			
72"	18472	E-72"	20872			
96"	18496	E-96"	20896			
10'	18510	E-120"	20910			
12'	18512	E-144"	20912			
25'	18525	E-300"	20925			
50'	18550	E-600"	20950			
Replace	ement pa	arts				
UPC#	Descr	iption				
19012	3/4" "O" ring					
59655	3/4" Co	opper gas	sket			

AUTOMOTIVE MANIFOLD HOSES FOR R-134A SYSTEMS



These 1/4" hoses combine PLUS II™ hose with 1/2" Acme fittings to meet SAE requirements. You get PLUS II™ double barrier protection in a hose manufactured specifically for automotive applications. Fitting threads are 1/2" Acme Female and 14 mm Male fittings.

Color	Yellow	Blue	Red	3 pak
Length	SealRight Straight x 45° Acme	1/2" fe. Acme x 14 mm Male	1/2" fe. Acme x 14 mm Male	
60"	27460	27660	27260	27102
72"	27472	27672	27272	27101
96"	27496	27696	27296	27104
10'	27510	27710	27310	27103



AUTOMOTIVE CHARGING MANIFOLD AND HOSES FOR 1234YF SYSTEMS

Charging manifold and hoses designed specifically for 1234yf. Manifold body made of lightweight forged aluminum alloy for handling ease and the durability and reliability required for repeated use. Hoses SAE J2788 approved.

Color	Yellow	Blue	Red	
Length	3/16" hose (12 mm barb x 45° QC)	3/16" hose (12 mm x 12 mm barb)		
36"	17803	17823	17863	
48"	17804	17824	17864	
60"	17805	17825	17865	
72"	17806	17826	17866	
96"	17808	17828	17868	
120"	17810	17830	17870	
144"	17812	17832	17872	
180"	17815	17835	17875	
1234vf Te	est & Charging Manifold			

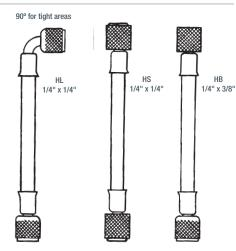
49849 TITAN 2-Valve Manifold with 72 PLUS II™ SAE RYB hoses with couplers, R/B gauges, bar/psi/kPa, R1234yf, °F

SPECIAL 1/4" PLUS II™ CHARGING HOSES

YELLOW JACKET 1/4" yellow charging hoses with special fittings include straight, 3/8" and 90° fittings. Red and blue hoses also available.

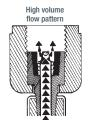
Length	1/4" fl. x 1/4" 90° fl.		1/4" fl. x 1/4" fl.		1/4" fl. x 3/8" fl.	
36"	12036 H	L36	13036	HS36	14036	HB36
48"	12048 H	L48	13048	HS48	14048	HB48
60"	12060 H	L60	13060	HS60	14060	HB60
72"	12072 H	L72	13072	HS72	14072	HB72

Longer lengths	onger renguis available. Prease specify.				
Replace	Replacement parts				
UPC#	Description/Quantity				
19010	1/4" Gasket (6 pak) and valve depressor (3 pak)				
19020	Replacement gasket (10 pak)				
19302 "Adjust-a-Valve" opener (10 pak)					



HOSE COMPARISON CHART

1/4" Flexible hoses	3/8" Flexible hoses	1/2" and 5/8" Flexible hoses
Easily connects to 1/4" Male flare access fitting on system	Evacuates and charges faster than 1/4" hose	Evacuates and charges faster than 1/4" hose
		Allows you to pull a deeper vacuum
		More efficient job of removing moisture and contaminants from the system
PLUS II [™] 1/4" Charging hose (SealRight, FlexFlow and ball valve ends)	PLUS II [™] 3/8" Charging hose	PLUS II [™] 1/2" and 5/8" Charging hose
Adjust-a-Valve™ valve core depressor easily opens all out-of-tolerance Schrader valves (SealRight hoses offer different technology)	PLUS II [™] hoses with double barrier protection	PLUS II™ hoses with double barrier protection
PLUS II [™] hoses offer double barrier protection Nylon layer for permeation, braid for strength, and outer cover		Large I.D. reduces vacuum time substantially over 1/4" or 3/8" hose
for protection Fully UL recognized assemblies		Faster refrigerant transfer and faster charging on large systems
(File SA9737)		Wide selection of fittings are available
Temp: -20° to 180°F (-28.8° to 82.2°C)	Temp: -20° to 180°F (-28.8° to 82.2°C)	Temp: -22° to 176°F (-30° to 80°C)
Burst: 4000 psi (276 bar) minimum	Burst: 3000 psi (207 bar) minimum	Burst: 3000 psi (207 bar) minimum
Working: 800 psi (55 bar) maximum	Working: 600 psi (41 bar) maximum	Working: 600 psi (41 bar) maximum
Safety factor: 5 to 1	Safety factor: 5 to 1	Safety factor: 5 to 1
Available lengths: 12 inches to 100 feet	Available lengths: 12 inches to 100 feet	Available lengths: 12 inches to 100 feet



1/4" NPT Male 1/2" Female Acme

14 mm Male

The "Adjust-a-Valve" valve core depressor easily opens out-of-tolerance Schrader valves. Simply adjust height with needle nose pliers. Designed for repeat usage; replacement is convenient.

Fittings available <i>PLUS II</i> noses			
Туре	Str.	45°	90°
1/8" Female flare			
3/16" Female flare			
1/4" Female flare			
1/4" Female SealRight™			
3/8" Female flare			
5/16" Female flare			
1/4" Male flare			
1/8" NPT Male			

Not all hose and fitting combinations are listed in this catalog. Ask for specifics

Inspect your	hoses	on a	regular	basis.
--------------	-------	------	---------	--------

Since 1964, YELLOW JACKET 1/4" charging hoses have "year of manufacture" coded or listed on the rim of the nut. Prior to 2006, a series of I's, X's, O's, A's, B's or C's indicated the year. Since mid-2006, the actual year of manufacture has been used. *If your hoses are more than five years old, we recommend that you replace them.*

6	1964	4 BBBB	1997
1	1970	3 BBB	1998
6	1971	2 BB	1999
11	1976	1 B	2000
6 XXXXXX	1977	6 CCCCCC	2001
1 X	1982	5 CCCCC	2002
6 000000	1983	4 CCCC	2003
10	1988	3 CCC	2004
6 AAAAAA	1989	2 CC	2005
1 A	1994	1 C or 2006	2006
6 BBBBBB	1995	2007	2007
5 BBBBB	1996	All after 2007 are stamped with year	ar of mfg.

Ounces of liquid held per foot of hose at 80° F									
Hose type	R-12	R-22	R-134a	R-404A	R-407C	R-410A	R-502		
1/4" <i>PLUS II</i> ™	0.36	0.33	0.33	0.29	0.31	0.29	0.33		
1/4" Heavy duty	0.34	0.31	0.32	0.27	0.30	0.28	0.32		
3/8" <i>PLUS II</i> ™	0.85	0.77	0.78	0.67	0.73	0.68	0.78		
3/8" Heavy duty	0.85	0.77	0.78	0.67	0.73	0.68	0.78		
1/2" Heavy duty	1.85	1.68	1.70	1.47	1.60	1.49	1.71		
3/4" Heavy duty	3.89	3.53	3.58	3.09	3.37	3.13	3.60		

AMMONIA CHARGING HOSE



Designed with steel quick couplers at both ends. Features include:

- Regular CH20 gaskets for 1/4" hoses (19010, 19020). CH11 gaskets for 3/8" hoses (19011)
- 1/4" and 3/8" 2500 psi (172 bar) minimum burst, 500 psi (34 bar) maximum working pressure
- 1/4" operating temperature -20° to 176°F (-28.8° to 80°C) and minimum bend radius: 6" (152 mm)
- 3/8" operating temperature -22° to 176°F (-30° to 80°C) and minimum bend radius: 8" (203 mm)
- Made in the USA

1/4"	Str	. fl. x 1/4" 45°		3/8" Str. fl. both ends				
UPC#		Part#	Lei	ngth	UPC#		Part#	
16848		NHA-48"	4	8"	19448		NBC-48"	
16872		NHA-72"	7	2"	19472		NBC-72"	
16896		NHA-96"	9	6"	19496		NBC-96"	
16910		NHA-120"	1	0'	19510		NBC-120"	
16912		NHA-144"	1	2'	19512		NBC-144"	
Steel ha	lf u	nion ammonia	a fittin	gs				
UPC#	De	escription						
16801	1/4	4" Male fl. x 1/4'	' NPT N	1ale Str.				
16802	1/4	4" Male fl. x 1/4'	NPT N	1ale 90°				
16803 3/8" Male fl. x 1/4" NPT			NPT N	1ale				
VH ₃ manifold on page 46.								

FUEL OIL ASSEMBLY HOSES

Reinforced hose designed for quick pump to nozzle connection and oil burner connections.

- · Flexible to absorb vibration and swelling while providing positive cut-off
- 4000 psi (276 bar) minimum burst and 800 psi (55 bar) maximum working pressure
- Operating temperature -20° to 180°F (-28.8° to 82.2°C)
- Minimum bend radius: 6" (152 mm)
- Made in the USA

UPC#	Length	Description
78041	12"	3/16" Female flare x 3/16" Female flare Pump to nozzle connector
78042	12"	1/4" Female flare x 1/4" Female flare Pump to nozzle connector
78112	12"	1/8" NPT Female swivel x 1/8" NPT Male Pump to nozzle connector or gauge to pump
78043	18"	3/16" Female flare x 3/16" Female flare Pump to nozzle connector
78044	18"	1/4" Female flare x 1/4" Female flare Pump to nozzle connector

Longer lengths available.

OIL PUMP VIBRATION ELIMINATOR

Reinforced rubber hose helps eliminate noise and vibration when installed in a heating system.

- 3000 psi (207 bar) minimum burst, 600 psi (41 bar) maximum working pressure
- Operating temperature -20° to 180°F (-28.8° to 82.2°C)
- Minimum bend radius: 6" (152 mm)



UPC#	Length	Description
78012	12"	3/8" Male flare x 1/4" NPT Male oil burner connector

CYLINDER VALVE HOSES With finger tight drum fitting

Designed for finger tight operation on 125 lb. and 145 lb. refrigerant cylinders. Gaskets seal without wrenches.



UPC#	Description
19020	Replacement gasket for 1/4" and 1/2" Acme hose (10 pak)
18001	Cylinder gasket (10 pak)

Use cylinder valve adapters only. See page 33.

UPC#	L.	Part#	Туре	Fittings	Burst pressure	Working pressure	Operating temp.	Min. bend radius
18612	12"	CVX-12	1/4" Heavy duty	1/4" Male flare x 3/4" NPS	4000 psi (276 bar)	800 psi (55 bar)	-22 to 176 (-30° to 80°C)	6" (152 mm)
18912	12"	CVY-12	3/8" Heavy duty	3/8" Male flare x 3/4" NPS	3000 psi (207 bar)	600 psi (41 bar)	-22 to 176 (-30° to 80°C)	8" (203 mm)
18072	72"	CVH-72	1/4" Original	1/4" Female flare x 3/4" NPS	2500 psi (172 bar)	500 psi (34 bar)	-20 to 180 (-28.8° to 82.2°C)	6" (152 mm)
18372	72"	CVB-72	3/8" Standard	3/8" Female flare x 3/4" NPS	3000 psi (207 bar)	600 psi (41 bar)	-20 to 200 (-28.8° to 93.3°C)	6" (152 mm)

HIGH PRESSURE CONTROL HOSE

For HFC, HCFC and CFC refrigerants



The YELLOW JACKET® pressure control hose is constructed of a thermoplastic polymer inner tube and cover. This new material eliminates the vibration problems that are present in copper capillary tube installations.

The higher temperature ratings of this thermoplastic to 266° F eliminate the failures caused by maximum load conditions on rubber type pressure control hoses.

Between the inner tube and the cover, the hose is reinforced with a polyester braid of high tensile strength with high modulus, giving it the ability to withstand higher pressures.

Available in any combination of 1/4" or 3/8" brass SAE flare straight or 90° angle fittings. Hex nuts are steel and finished with black zinc. Copper gaskets provide the best possible seal.

- Improved permeation characteristics. R-134a permeation tested at: 0.188 oz./ft./yr. 0.0118 lb./ft./yr 17.6 gr./m./yr.
- Results with other refrigerants will also show superior performance characteristics
- For use with most HFCs such as R-134a, R-404A, R-407A, R-407B, R-407C, R-410A and R-507, and HCFC such as R-22
- Usable oil types include polyol ester, alkylbenzene and mineral oils.

Specifications

I.D.: .156" (4.0 mm) O.D.: .325" (8.2 mm)

Working pressure: 800 psi, 55 bar, 5.5 MPa Burst pressure: 4000 psi, 276 bar, 27.6 MPa Minimum temperature: -49° F (-44° C) Maximum temperature: 266° F (130° C) Minimum bend radius: 4" (102 mm)

Length*	UPC#							
(assembly)	1/4" Str. x Str.	1/4" Str. x 90°	1/4" 90° x 90°	3/8" Str. x Str.	3/8" Str. x 90°			
12"	78612	78712	78812	78912	79112			
18"	78618	78718	78818	78918	79118			
24"	78624	78724	78824	78924	79124			
30"	78630	78730	78830	78930	79130			
36"	78636	78736	78836	78936	79136			
48"	78648	78748	78848	78948	79148			
60"	78660	78760	78860	78960	79160			
72"	78672	78772	78872	78972	79172			
96"	78696	78796						

 $\ensuremath{^{\star}}$ Special lengths are readily available.



STAINLESS STEEL HOSE SPECIFICATIONS

YELLOW JACKET stainless steel assemblies are 300 series corrugated hose and braid for applications where temperature and pressure could be a problem.

With stainless steel braid wrapping a stainless steel core, all hoses on this page prevent permeation and moisture infusion. Use with all standard refrigeration oils and refrigerants, as well as the new alternative oils and refrigerants including R-123.

Stainless steel hose specifications				
Size	Max psi working*	Flexing bend radius	Permanent bend radius	Temperature/pressure correction
1/4"	1275 (88 bar)	5.5"	1"	68°F – 1.00
3/8"	1000 (69 bar)	6.5"	1-1/4"	200°F – .86 300°F – .80
1/2," 5/8"	1000 (69 bar)	8.5"	1-1/2"	400°F – .78
3/4," 7/8"	725 (50 bar)	10"	2"	500°F – .77 800°F – .76
1," 1-1/8"	700 (48 bar)	11.5"	2-3/4"	900°F – .74
1-1/4," 1-3/8"	550 (38 bar)	13"	3-1/4"	1000°F – .70

^{*} PSI at 68°F with a 4-to-1 safety factor. Core is T-321 SS with 300 Series SS braid.

Applications: vacuum and charging, vibration isolation, movable components and permanent application. **Not for use with NH**₃.

Standard and custom length assemblies are made to order. Minimum length 12."

QUICK COUPLER ASSEMBLYFor vacuum and charging

Oversized to increase flow and speed evacuation. Pull 25 microns and better on 36" length.

- · Brass quick coupler
- Standard 45° angle at one end on 1/4" and 3/8" (90° available)
- Straight fittings only on 1/2", 5/8" and 3/4"
- Made in the USA



Length	Str. x 45° 1/4" I.D.	Str. x 45° 3/8" I.D.	Str. x Str. 1/2" I.D.	Str. x Str. 5/8" I.D.	Str. x Str. 3/4" I.D.
36"	81636	81736	81836	81936	82036
48"	81648	81748	81848	81948	82048
60"	81660	81760	81860	81960	82060

SWEAT FITTING ASSEMBLY



Female sweat fitting			ale t fitting
86136	1/4" x 36"	85136	1/4" x 36"
86236	3/8" x 36"	85236	3/8" x 36"
86336	1/2" x 36"	85336	1/2" x 36"
86436	5/8" x 36"	85436	5/8" x 36"
86536	3/4" x 36"	85536	3/4" x 36"
86636	7/8" x 36"	85636	7/8" x 36"
86736	1-1/8" x 36"	85736	1-1/8" x 36"
86836	1-3/8" x 36"	85836	1-3/8" x 36"

Manufactured with straight, copper sweat ends.

- · Male sweat to fit inside mating tube
- Female sweat to fit outside mating tube
- Made in the USA

GET MAXIMUM BENEFIT FROM YOUR YELLOW JACKET METAL HOSES

Keep your hoses on the job longer and the YELLOW JACKET warranty in effect by avoiding sharp bending and twisting that causes early failure. The warranty does not cover fatigue failure. Replace gaskets in quick couplers as needed to ensure a proper sealing.

FLARE ASSEMBLY For display cases, etc.



Stainless steel assemblies are made with a combination of Male and Female flares. Custom assemblies can be made.

Fl. size	Male fl.	Male fl.	Fe. fl.
x length	x Male fl.	x Fe. fl.	x Fe. fl.
1/4" x 36"	82136	83136	84136
1/4" x 48"	82148	83148	84148
3/8" x 36"	82236	83236	84236
3/8" x 48"	82248	83248	84248
1/2" x 36"	82336	83336	84336
1/2" x 48"	82348	83348	84348
5/8" x 36"	82436	83436	84436
5/8" x 48"	82448	83448	84448
3/4" x 36"	82536	83536	84536
3/4" x 48"	82548	83548	84548

NOTE: Stainless steel hoses are made-to-order and cannot

NOTE: Custom lengths are available for all stainless steel hose assemblies on this page.

HOSE ADAPTERS, VALVES AND PARTS

1/4" 4-IN-1 BALL VALVE TOOL

For vacuum, charge, cores and recovery





Remove and replace Schrader cores without losing charge.

- Extra 1/4" side port on 18975 to attach electronic micron vacuum gauge right at system for greater accuracy or to add refrigerant
- Evacuate and charge through an unrestricted line for increased speed and higher vacuum
- Core removal allows recovery unit to work at maximum efficiency, speeding the recovery process

UPC#	Description
18975	Vacuum/charge valve with side port
18971	Vacuum/charge valve without side port
18980	Accessory set - 2 piece
18978	Schrader rethreading accessory
18979	Broken Schrader remover accessory
18983	Quad rings (10 pak)
18997	Grappler rod/nut assembly
18973	Gasket for 18975 (5 pak)
18974	Seal kit includes core, cap, 4 "O" rings, gasket
19305	Schrader cores (10 pak)

5/16" 4-IN-1 **BALL VALVE TOOL** For R-410A systems



Similar to the 1/4" 4-in-1 core tool but with 5/16" flare fittings. For use with R-410A systems and mini splits with larger 5/16" service ports.

Description
5/16" Vacuum/charge valve with side port
5/16" Vacuum/charge valve without side port
5/16" Grappler rod/nut assembly
5/16" Rethread accessory
5/16" Schrader remover
Seal kit includes core, cap, 4 "O" rings, gaskets
5/16" Quick coupler x 1/4" MFL Schr
Schrader cores (10 pak)

COMPACT BALL VALVES 1/4" and 5/16"



Compact ball valves feature full flow for charging and recovery. Metal valve handle.

- 1/4" ball valves are UL recognized to 4000 psi (276 bar) minimum burst, 800 psi (55 bar) maximum working pressure
- 5/16" for R-410A applications where 5/16" system ports are used
- 5/16" are UL recognized to 4000 psi (276 bar) minimum burst, 800 psi (55 bar) maximum working pressure

UPC#	Description
93844	1/4" Compact ball valve – straight
93843	1/4" Compact ball valve – 45°
93842	1/4" Compact ball valves – 45° (3 pak)
93825	5/16" Compact ball valve for 5/16" Female flare x 1/4" Male flare-45°
93826	5/16" Compact ball valve for 1/4" Female flare x 5/16" Male flare
93827	5/16" Compact ball valve for 5/16" Female flare x 5/16" Male flare

FULL CONTROL BALL VALVES FOR VACUUM/CHARGING



When building your own charging/vacuum system, these straight flow-through valves connect hoses and provide fullflow capacity.

- No angles to cause restrictions and pressure drops
- Handle position shows when the valve is opened or securely closed

Use gaskets on page 35.

	M. fl. x M. fl.	M. fl. x 1/4" FPT	M. fl. x Fe. fl.	Gaskets
1/4" SAE*	93834	93833	93844	19020
5/16" SAE	-	-	93827	19020
3/8" SAE*	93836	93832	93846	19011
1/2" SAE	93838	-	93848	19015
1/2" Acme*	93830	93831	93840	19020
19095	Replacement handle/screw for all 1/4", 3/8" and Acme valves (2 pc. set)			
19096	Replacement handle/screw for all 1/2" flare valves (2 pc. set)			

* UL Listed

GAS RETENTION VALVE



- Valve controls refrigerant flow from access fitting
- · Closes Schrader before disconnecting
- Back seat valve feature to retain gas in hose when disconnecting
- 1/4" Female flare x 1/4" Male flare
- 500 psi working pressure
- Made in the USA

UPC#	Description
18993	Core depressor valve

VACUUM/CHARGE VALVE



1/4" vacuum/charge valve with or without side port. For faster vacuum/charging or removing/replacing Schrader cores.

UPC#	Description	
18990	Vacuum/Charge valve with side port	
19000	Vacuum/Charge valve	
Replace	ment parts	
18995	"O" ring set	
18996	Shut-off stem	
18997	Grappler rod/nut assembly	

QUICK COUPLER-STYLE BRAZE-IN FITTINGS



Braze-in brass fitting with replaceable soft seat. Quick coupler-style fittings are the same as supplied on metal hose.

UPC#	Description
19082	1/4" Str. Female fl. with CH20 gasket
19083	1/4" 45° Female fl. with CH20 gasket
19084	1/4" 90° Female fl. with CH20 gasket
19085	3/8" Str. Female fl. with quad ring
19086	3/8" 45° Female fl. with quad ring
19087	3/8" 90° Female fl. with quad ring
19088	1/2" Str. only Female with CH80 gasket

Use 19015 (CH80), 19020 (CH20) and 19026 (quad ring) seals.

VALVE CORE TOOL



Self contained tool for quickly removing and replacing cores. Handle contains six cores.

UPC#	Description
19306	Valve core tool

125 AND 145 LB. CYLINDER VALVE ADAPTER



Finger tight adapters fit 125 and 145 lb. cylinders. Seal remains seated.

UPC#	Description
19105	3/4" NPS cylinder adapter with 1/4" Male flare
19106	3/4" NPS cylinder adapter with 3/8" Male flare
18001	Replacement gasket (10 pak)

VACUUM PUMP INTAKE ADAPTER



Reducing adapter for pump intakes on SUPEREVAC™ and other vacuum pumps.

UPC#	Description
19130	3/8" Fe. fl. x 1/4" M. fl. adapter
19131	1/2" Fe. fl. x 3/8" M. fl. adapter
19132	1/2" Fe. fl. x 1/4" M. fl. adapter
19160	1/2" Fe. fl. x 1/2" M. Acme adapter
19133	3/8" Fe. fl. x 1/2" M. fl. adapter

VACUUM PUMP ADAPTER



Convert a 3/8" or 1/2" vacuum pump intake into 1/4" and 1/2" Acme R-134a compatible fittings.

UPC#	Description
36018	1/2" Pump adapter with 1/4" flare and 1/2" Acme Male fittings
36019	3/8" Pump adapter with 1/4" flare and 1/2" Acme Male fittings

MODIFIED NEEDLE VALVE In-line control



JPC#	Description
69670	Needle type bleed valve 1/4" flare

MANIFOLD PARTICULATE FILTER



Manifold particulate filters trap particles before they damage valve seats or pass into recovery equipment. Screens are replaceable and cleanable.

UPC#	Description
41119	1/4" Manifold particulate filter
41120	3/8" Manifold particulate filter
41121	1/2" Manifold particulate filter
41122	Replacement filter screen (5 pak)

ADD-A-HOSE COUPLER



Add-a-hose couplers easily connect hoses to the length desired.

UPC#	Description	UPC#	Description
19143	3/16" Male flare	19150	5/8" Male flare
19144	1/4" Male flare	19152	3/4" Male flare
19146	3/8" Male flare	19142	1/2" Acme
19148	1/2" Male flare	-	-

QUICK COUPLERS Expanded line



- Full size with deep knurling for easy
- CH14 "Adjust-a-Valve" opener in all 1/4" Female ends
- Acme conversion couplers are available for recovery tank threads and R-134a cylinder threads
- 5/16" Conversion couplers available
- Made in the USA

UPC#	Description
Straight	t quick couplers
19125	1/8" Female QC x 1/4" Male flare (Ford)
19120	3/16" Female QC x 1/4" Male flare (GM)
19101	1/4" Female QC x 1/4" Male flare
19102	1/4" Female QC x 3/8" Male flare
19111	1/4" Female QC Str. x 1/8" NPT Male
19116	1/4" Female QC Str. x 1/4" NPT Male
19103	3/8" Female QC x 3/8" Male flare
19104	3/8" Female QC x 1/4" Male flare
19115	1/2" Female QC x 3/8" Male flare
19114	3/8" Female QC x 1/2" Male flare

QUICK COUPLERS

19173

19192

Schrader core in male end

19191

90° Quick couplers 19220 3/16" Female QC 90° x 1/4" Male flare 1/4" Female QC 90° x 1/4" Male flare 19202 1/4" Female QC 90° x 3/8" Male flare 19203 3/8" Female QC 90° x 3/8" Male flare 19214 3/8" Female QC 90° x 1/2" Male flare Gauge quick couplers with CH14 adjustable valve opener 1/4" Female QC x 1/8" NPT Fe. 19110 19118 1/4" Female QC Str. x 1/4" NPT Fe. 1/4" Female QC 90° x 1/8" NPT Fe.

Description

5/16" Quick couplers with CH14 adjustable valve opener

19121	3/10 QC Str. X 1/4 Iviale flare
19221*	5/16" QC 90° x 1/4" Male flare
19122*	1/4" QC Str. x 5/16" Male flare
19222*	1/4" QC 90° x 5/16" Male flare

1/4" Female QC 90° x 1/4" NPT Fe.

ACME 1/2" couplers – auto straight		
19161	1/4" Female QC x 1/2" Acme Male	
19162	1/4" Female hex x 1/2" Acme Male for permanent applications	
19166	1/2" Acme Male x 1/2" Acme Female	
19165	1/2" Acme Female x 1/4" Male flare	
19168	1/2" Acme Female x 1/8" NPT Male	
19158	1/2" Acme Female x 14 mm Male	
* Not nictur	ed	

19173

19174

- All couplers have Schrader valve cores in Male flare end
- Female coupler end has deep knurling for easy handling
- Patented CH14 "Adjust-a-Valve" opener in all 1/4" Female ends

iii aii i/ i i omalo onao		
Made in the USA		
UPC#	Description	
Straight	t quick couplers	
19171	1/4" Female QC x 1/4" Male flare	
19172	3/8" Female QC x 1/4" Male flare	
90° Ben	90° Bend quick couplers	
19191	1/4" Female QC x 1/4" Male flare	
19192	3/8" Female QC x 1/4" Male flare	
45° R-410A couplers		

5/16" Female QC x 1/4" Male flare

1/4" Female QC x 5/16" Male flare 5/16" Female QC x 5/16" Male flare

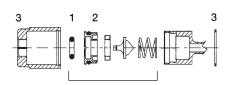
SEALRIGHT[™] **OUICK COUPLERS**



SealRight fittings automatically and immediately trap refrigerant in the hose when disconnected, helping meet nonventing regulations and preventing finger burns. One-piece attaches quickly, saving up to 50 percent in time compared to 2-piece quick couplers.

- · Works with or without Schrader core
- · Gaskets resist deterioration from SealRight repair assembly components
- CFC, HCFC, HFC refrigerants and refrigerant oils. Field serviceable
- Made in the USA

UPC#	Description
19109	1/4" SealRight Str. x 1/4" Male flare
19208	1/4" SealRight 45° x 1/4" Male flare
19209	1/4" SealRight 90° x 1/4" Male flare
19100	Set of 19109 and 19209
19117	1/4" SealRight Str. x 3/8" Male flare
19217	1/4" SealRight 90° x 3/8" Male flare
19128	1/4" SealRight Str. x 1/8" NPT Female
19129	1/4" SealRight Str. x 1/4" NPT Female
19169	Acme 1/2" SealRight x 1/2" Acme
19163	Acme 1/2" SealRight x 1/4" Male flare



UPC#	Description	
SealRight repair assembly components		
19037	"O" rings (10 pak) (1)	
19038	Plug assembly with all seals (2)	
19039	Nut and clip (3)	
19040	Rebuild kit (4)	
19041	Overhaul kit with all above parts	
19045	Gasket set	

SINGLE VALVES



- Individual manifolds for hi- and lo-sides of system
- Individual valves are available in two or three port versions
- Nylon seals with double "O" rings
- Made in the USA



UPC#	Description
40317	Hi-side manifold with gauge
40318	Lo-side manifold with gauge and hook
40315	2 Port valve – 1/8" NPT Female x 1/4" Male flare
40325	3 Port valve – 1/8" NPT Female x 2 1/4" Male flares
40350	2 Port valve – 1/4" QC Female with CH14 depressor x 1/4" Male flare with Schrader
40326	Lo-side 1/4" valve for R-32 and R-410A

QUICK COUPLER GASKETS AND "O" RINGS









The only gaskets designed for optimum performance with YELLOW JACKET Charging Hoses. Works with all refrigerants. Manufactured to strict tolerances to resist blow out.

UPC#	Gasket/ Part	Quantity	Application
19020	CH20/10	10	1/4" Hose 5/16" Hose 1/2" Acme hose
19005	CH20/100	100	1/4" Hose
19011	CH11	10	3/8" Hose
19015	CH80	10	1/2"-5/8" Hose
19012	E hose	10	3/4" Hose
18001**		10	Cylinder valve
19021	1/8" Gasket	10	1/8" Coupler
19022		5	60667 Recovery pliers
19010	CH20 and CH14	6 3	1/4" Hose opener
UPC#	"O" ring	Quantity	Application
19026*	-	10	3/8" Quad ring
19034	-	10	"O" ring for 14 mm Male
19037	-	10	1/4" SealRight "O" ring
UPC#	Description		
59651	9651 1/4" Copper gaskets (10 pak)		0 pak)
59652 3/8" Copper gaskets (10 pak)		0 pak)	
39032			
59653		er gaskets (1	0 pak)

^{*} Gaskets for some metal hose sizes. Others use 19020 or 19011 gaskets.

59655 3/4" Copper gaskets (10 pak)

PARTS KITS AND EMPTY BOXES

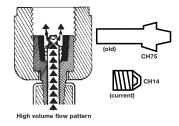


The 19003 complete kit includes the following gaskets, valve openers and SealRight parts in a 12 compartment case.

- Five 1/8" gaskets
- Five 1/8" valve openers
- One hundred 3/16"-1/4" gaskets
- Ten 1/4" Adjust-a-Valve openers
- Ten 1/4" flat valve openers
- Ten 3/8" gaskets
- Ten 1/2"-5/8" gaskets
- Ten cylinder valve flat gaskets
- Ten SealRight "O" rings
- Four SealRight plug and seal assemblies
- Four 1/4" SealRight nut and clip

UPC#	Description
19003	Complete kit
19004	11" x 6-3/4" x 3/4" Kit box with parts label
60178	11" x 6-3/4" x 3/4" 12 Compartments empty
60135	11" x 6-3/4" x 3/4" 18 Compartments empty

"ADJUST-A-VALVE™" **OPENERS**



The patented "Adjust-a-Valve" reaches out-of-tolerance Schrader valves in 1/4", 3/16" and 5/16" couplers. Simply rotate the opener with needle nose pliers to the desired height and when finished, rotate it back. "Adjust-a-Valve" for 1/4" and 5/16" hoses is the same.

UPC#	Description
19302	"Adjust-a-Valve" openers (10 pak)
19301	1/4" Valve openers (10 pak)
19304	1/8" Valve openers (10 pak)

GASKET REMOVER PICK

Easily remove worn gaskets from hoses and replace with new gaskets. Sharp, angled pick is long enough to pull the gasket from deep inside the hose. Notch on the opposite end of the pick for placing the depressor inside the hose. Pick stores inside case along with five CH20 gaskets (included) for protection and safety.





UPC#	Description
19047	Gasket Remover Pick (Individual)
19048	Counter Display (12 pak)

^{**}Flat washer.

AUTOMOTIVE R-134a A/C COUPLERS Premium with control valve



Couplers interface with R-134a service ports. 14 mm Female thread or 1/4" Male flare available.

- Quick, easy connect/disconnect
- Control valve for access to systems even at working pressures
- Integral safety sleeve holds coupler securely to service port
- · Highest flow characteristics
- Low profile for tight applications

UPC#	Description
41301	Chrome hi-side x 14 mm R-134a coupler
41302	Chrome lo-side x 14 mm R-134a coupler
41327	Hi-side x 3/8" Male fl., R-134a coupler
41328	Lo-side x 3/8" Male fl., R-134a coupler
41337	Hi-side x 1/4" Male fl., R-134a coupler
41338	Lo-side x 1/4" Male fl., R-134a coupler
41300	Replacement "O" rings (2 pak)

LIQUID CHARGING ADAPTER

Convert liquid to saturated vapor



Liquid charging is recommended when charging blends into refrigeration and air conditioning systems. A liquid charging adapter is necessary for safe and fast liquid (saturated vapor) charging through the low pressure side of a system. The YELLOW JACKET liquid charging adapter connects to the cylinder valve or refrigerant tank.

- To protect the compressor, adapter orifice reduces liquid flow to a level below compressor capacity
- · Refrigerant flashes off into a saturated vapor to speed entry
- Eliminates the time and work of heating cylinders

UPC#	Description
41123	1/4" Liquid charging adapter
41124	5/16" Liquid charging adapter
41132	Replacement "O" ring/orifice for 1/4" adapter
41138	Replacement "O" ring/orifice for 5/16" adapter

AUTOMOTIVE R-134a ECONOMY A/C COUPLERS



A basic R-134a service coupler with no control valve. Snaps on for instant flow.

UPC#	Description
41318	Lo-side coupler with 1/4" flare
41317	Hi-side coupler with 1/4" flare
41305	Replacement "O" ring set (6 pak)

AUTOMOTIVE 1234YF A/C COUPLERS



- · Couplers interface with 1234yf service ports.
- M12x1.5-6H Female thread
- · Quick, easy connect/disconnect
- Meets SAE J639

UPC#	Description
41441	1234yf hi-side coupler, 14mm
41442	1234yf lo-side coupler, 14mm

AUTOMOTIVE A/C FITTINGS COUPLERS



Adapter fittings designed to work with 1/2" Acme or 14 mm threads.

UPC#	Description
19157*	14 mm Male x 1/4" Male flare
19156*	14 mm Male x 3/8" Male flare
19161	1/2" Acme Male x 1/4" Female flare
19165	1/2" Acme Female x 1/4" Male flare
19158	1/2" Acme Female x 14 mm Male
19162	1/2" Acme Male x 1/4" Female flare hex
19168	1/2" Acme Female x 1/8" Male pipe
19169	1/2" Acme Male x 1/2" Acme SealRight
19163	1/2" Acme SealRight x 1/4" Male flare
19166	1/2" Acme Female x 1/2" Acme Male
40265	1/2" Acme Male x 1/8" NPT Male half union
19142	1/2" Acme union
19153*	1/2" Acme Female hex x 13 mm R-134a lo-side Male for A/C system

* Not pictured

CHARGING SYSTEMS





YELLOW JACKET®

ManTooth® Wireless Digital P/T/V Gauge

Simplify and automate measurements, save time, share data and reduce costs.

Provides wireless connection to your smart device so you can test the system without losing refrigerant. Measure vacuum only or pressure, temperature and vacuum.



MANTOOTH WIRELESS VACUUM GAUGE AND P/T GAUGE COMBINATION



The YELLOW JACKET ManTooth-PTV (67023) shown above provides vacuum and high- and low-side P/T readings. This full set includes dual non-tethered pressure/temperature gauges, two wired temperature clamps, and one interchangeable vacuum gauge. The single ManTooth-PTV (67021) can be combined with an existing ManTooth P/T device (67001) for adding wireless vacuum capability and/or expanding it to a full system analysis tool. Simply update your ManTooth P/T app to version 2.0, connect to the 67020 hardware, and you're ready to go!

To enable mounting on 5/16" systems, add coupler 19221 (90°) or 19121 (straight).

Product Features:

- Interchangeable/removable vacuum gauge
- Easy-to-clean vacuum sensor
- Built-in Schrader cores for easy refrigerant charging
- Operates with and without hoses attached
- Two year warranty
- High impact glass reinforced housing
- Rechargeable LiPo battery for long battery life
- Robust/rugged vacuum sensor
- Integral magnet for mounting on framework
- Integrated rubber side grip for easy handling

App Features:

- Available in English, French, Spanish, Dutch, and German.
- Data logging to record and document values during servicing
- Improved connectivity and reconnect process if signal is lost
- Ability to download logged data for graphing in Excel
- For iOS and Android devices
- Backwards compatible with existing ManTooth Devices (excluding vacuum gauge)

UPC#	Description
67020	ManTooth [™] -V (Vacuum only) with side grip
67021	ManTooth [™] -PTV Single with side grip
67023	ManTooth [™] -PTV Dual with side grip
UPC#	Replacement Parts
67030	Vacuum gauge
67012	USB Cord
67014	Carrying case
93394	Tether cap
19020	Hose gaskets (10 pak)
19121	Straight 5/16" Flare quick connect x 1/4" Male coupler
19221	90° 5/16" Flare quick connect x 1/4" Male coupler
19302	Valve depressor (10 pak)
19305	Schrader valve (10 pak)

Pressure/Temperature Specifications

Pressure Sensing Resolution 0.1 psi, 0.1 bar, 1 kPa, 0.001 MPa, 0.01 kg/cm²

Pressure Sensing Accuracy 0.5% of full scale at 25°C; 1% of full scale 55°F to 130°F; 2% of full scale -40°F to 248°F

Working Pressure 0 - 700 psia (48.3 bar)

Proof Pressure Tolerable pressure without internal damage 1000 psia **Burst Pressure** Tolerable pressure without loss of seal 1500 psia

Temperature Sensor Range (Instrument) Sensing element: -40°F to 266°F (-40°C to 130°C); Max Cord temp: 176°F (80°C); Max Clamp Temp: 203°F (95°C)

Temperature Display Resolution 0.1°F or °C ±0.2°C (±0.36°F) Temperature Accuracy (Instrument)

-4°F to 160°F (-20°C to 71°C) Limited by battery Working Temperature

Storage Temperature -4°F to 160°F (-20°C to 71°C) - for best battery performance do not store at over 100°F (38°C)

Working Humidity 0-95% RH (non-condensing)

IP Class IP 50

Bluetooth Range 70-90 ft. (Class 1) or 30-40 ft. (Class 2) in most cases (varies depending on the Bluetooth capability

Rechargeable LiPo battery for 10+ hours continuous life

of smart device used). Under perfect conditions (clear line of sight and low interference)

communications can extend up to 300 feet.

Bluetooth Radio Class 1 Bluetooth 2.1 Radio

6" long x 1.6" wide x 2.3" thick (15.3 x 4 x 5.8 cm); 0.5 lbs (225 grams) Size and weight

Superheat and Subcool Automatically calculated by the ManTooth App Max. and Min. Pressures

Displays and records the maximum and minimum pressures

Refrigerant Database 98 NIST refrigerant profiles included; upgradeable

Screenshot Feature Save pressure and temperature readings from your sessions; automatically organize

Temperature Sensors Capable of measuring 2 temperatures using high accuracy NTC thermistors **Pressure Transducers** 67001/67003 – one pressure transducer; 67002 – two pressure transducers System Attachment Very small internal volume minimizes refrigerant loss during system analysis.

Pressure Zeroing Simple single button zeroing at the start of each session

Elevation Compensation Enter elevation at the start of the session for effortless psia compensation

Vacuum Specifications

Battery

Cord Length Approximately 33" Magnet Strength 8 lbs. holding force Operational Temperature Range 10 - 122F 12 - 50C

Calibration Calibration standards traceable to NIST

.1 micron Warm-Up Time and Response Time Instant

0.1 psi, 0.1 bar, 1 kPa,

MANTOOTH WIRELESS DIGITAL PRESSURE/TEMPERATURE GAUGE



The YELLOW JACKET® ManTooth™ Wireless Digital Pressure/ Temperature Gauge provides wireless connection to your smart device so you can test the system without losing refrigerant (no hoses or manifolds necessary)!

The free downloadable ManTooth RSA app wirelessly calculates and displays the system's actual pressures, temperatures, superheat and subcooling in an easy-to-read color format on your iPhone®, iPad® or Android™ device.

Additional Features:

- Built-in Schrader ports to easily adjust refrigerant charge
- Range up to 400' (unobstructed)
- YELLOW JACKET ManTooth RSA app (free download)
- Two-year warranty
- Screenshot feature allows you to save pressure and temperature readings from your sessions which can be automatically organized by location and unit being serviced
- Share screenshots via e-mail right from your phone
- Easily track and store service history
- Rechargeable lithium polymer battery with 10 hours battery life

The ManTooth Single Pressure Wireless Digital P/T Gauge includes a single hardware device and clamp. Two single units can be purchased in a case by ordering Part #67003.

For dual pressure readings, use two of the 67001 ManTooth single pressure gauges or the 67002 ManTooth Dual Pressure Unit which comes with a P/T module, tether unit and two temperature probe clamps. This unit also includes a convenient carrying case which can be purchased separately for the single pressure unit.

UPC#	Description
67001	ManTooth [™] Single Pressure Gauge (includes P/T Module with boot, temperature probe clamp, and USB cable)
67002	ManTooth [™] Dual Pressure Gauge Set (includes P/T Module and tether unit with boots, two temperature probe clamps, and USB cable in case)
67003	Two (2) ManTooth [™] Single Pressure Gauges (includes two P/T Modules with boots, two temperature probe clamps, and two USB cables in case)
UPC#	Replacement Parts
UPC# 67010	Replacement Parts Clamp
67010	Clamp
67010 67012	Clamp USB Cord
67010 67012 67013	Clamp USB Cord Blue boot
67010 67012 67013 67014	Clamp USB Cord Blue boot Carrying case
67010 67012 67013 67014 93394	Clamp USB Cord Blue boot Carrying case Tether cap

Specifications:

Pressure Sensing Resolution

Pressure Sensing Accuracy

Working Pressure **Proof Pressure**

Burst Pressure

Temperature Sensor Range (Instrument)

Temperature Display Resolution Temperature Accuracy (Instrument) Working Temperature Storage Temperature Working Humidity IP Class **Battery Life** Range

Bluetooth Radio Size

Superheat and Subcool

Max. and Min. Pressures

Refrigerant Database

Screenshot Feature

Temperature Sensors

Pressure Transducers

System Attachment

Pressure Zeroing

Elevation Compensation

Battery

0.001 MPa, 0.01 kg/cm² 0.5% of full scale at 25°C; 1% of full scale 55°F to 130°F; 2% of full scale -40°F to 248°F 0 - 700 psia (48.3 bar) Tolerable pressure without internal damage 1000 psia Tolerable pressure without loss of seal 1500 psia Sensing element: -40°F to 266°F (-40°C to 130°C) Max Cord temp: 176°F (80°C); Max Clamp Temp: 203°F (95°C) 0.1°F or °C ±0.2°C (±0.36°F) -4°F to 160°F (-20°C to 71°C) -4°F to 160°F (-20°C to 71°C) 0-95% RH (non-condensing) IP 50 10+ hours continuous 70-90 ft. (Class 1) or 30-40 ft. (Class 2) in most cases (varies depending on the Bluetooth capability of smart device used). Under perfect conditions (clear line of sight and low interference) communications can extend up to 300 feet. Class 1 Bluetooth 2.1 Radio 6" long x 1.6" wide x 2.3" thick (15.3 x 4 x 5.8 cm) 0.5 lbs (225 grams) Automatically calculated by the ManTooth App Displays and records the max and min pressures 98 NIST refrigerant profiles included; upgradeable Save pressure and tem perature readings from your sessions which can be automatically organized by location and serviced unit Capable of measuring 2 temperatures using high accuracy NTC thermistors 67001/67003 - one 67002 - two Very small internal volume minimizes refrigerant loss







during system analysis.

Simple single button zeroing at the start of each session

Enter at start of session for

effortless psia compensation

Rechargeable LiPo battery



iPhone and iPad are registered trademarks of Apple Inc., registered in the U.S. and

- iPhone and iPad are registered trademarks of Apple inc., Together countries.
- Android is a trademark of Google Inc.
- The Bluetooth® word mark and logos are registered trademarks owned by Bluetooth SIG, Inc. and any use of such marks by Ritchie Engineering is under license. Other trademarks and trade names are those of their respective owners.



The YELLOW JACKET® refrigeration system analyzer features a full color graphics display for intuitive, easy reading. The display reads in analog, digital or a combination of both, and monitors two pressures, two live temperatures, subcooling and superheat, and saturation temperatures (liquid and vapor) for nearly 100 refrigerants.



- Nearly 100 NIST refrigerant profiles included (upgradeable via USB for new refrigerants)
- Built-in pressure/temperature chart reference screen for all refrigerants
- Built-in full scale vacuum sensor reads deep vacuum down to 10 microns
- Dual K-Type temperature-compensated sensor ports allow for simultaneous suction and liquid readings
- High accuracy and resolution pressure transducers for fast and sensitive leak detection
- Provides real-time pressure data in selectable time increments: 0.1, 0.2, 0.5, 1 and 2 seconds

Specifications

Pressure sensing resolution (low and high sides): 0.1 psi, 0.01 bar, 1 kPa, 0.1 MPA, 0.01 kg/cm²

Pressure sensing accuracy:

0.5% of full scale at 25°C

1% of full scale at 55°F to 130°F 2% of full scale -40°C to 120°C

Working pressure (maximum measurable pressure): Low side: 0 - 350 psia High side: 0 - 700 psia

Proof pressure (low and high sides): 1000 psi Burst pressure (low and high sides): 1500 psi

Temperature sensor range: -100 to 600°F (-73 to 315°C)

Temperature display resolution: 0.1°F or C°
Temperature accuracy: ±1.8°F (±1°C)

Vacuum display resolution:

Shows two most significant digits in microns (25xxx-10xxx, 99xx-10xx, 99x-10x, 99-10)

Other units are direct conversions from the micron value

Vacuum accuracy: 20% of reading

Operating temperature: -4 to 122°F (-20 to 50°C)

Storage temperature: -20 to 170°F (-29 to 77°C)

Dimensions: 8.3" wide x 6.7" tall x 3.6" deep (21 cm x 17 cm x 9 cm) excluding manifold

Weight: 3.2 lb (1.45 kg) excluding manifold

Power: AA batteries (8); alkaline, NiCd, NiMH, A-A Lithium, Li Ion, Li Pol (approximately 14 hours of continuous use with industrial alkaline batteries)

- Automatic superheat and subcooling calculations
- Corresponding bubble point and dew points for current high side and low side pressures, respectively
- Displays and records max/min pressures
- Holds current reading/scrolls back to past readings
- Data logging for onscreen review or USB export to PC to generate performance/Excel™ work reports
- Tracks and exports date and time, useful for data logging
- Elevation may be entered manually for accurate, automatic pressure compensation
- Zero pressure by pressing a key in the set-up menu
- Selectable "auto power off" and "power saving mode"
- Low battery indicator
- 360° swivel hook stows when not in use
- Highly weather resistant, glass fiber reinforced, engineering grade thermoplastic housing - fully gasketed for water and dust resistance
- Two-year warranty
- Made in the USA





The YELLOW JACKET® refrigeration system analyzer comes in a blow-molded carrying case complete with a TITAN™ 4-valve test and charging manifold, vacuum sensor cordset, battery holder ('AA' size, 2X4), instrument boot, bumper, plug, sensor boots, USB cable, vacuum sensor and two general purpose "K-Type" probes.

UPC#	Description			
40812	Refrigeration system analyzer with TITAN™ 4-valve manifold			
40813	Refrigeration system analyzer with TITAN™ 4-valve manifold, 60" PLUS II™ charging hoses (RYB) with compact ball valve end, and 3/8" Str. fl. x 3/8" 45° (Y)			
40815	Refrigeration system analyzer with TITAN™ 4-valve manifold and 60" <i>PLUS II</i> ™ charging hoses (RYB)			
Replac	ement parts			
40819	Vacuum sensor cordset			
40820	Battery holder, 'AA' size, 2X4			
40821	Refrigeration system analyzer boot			
40823	Refrigeration system analyzer battery door			
40824	Refrigeration system analyzer bumper, plug & sensor boots			
40827	USB cable			
40828	General purpose "K-Type" probe (4 meter)			
40832	AA Batteries (package of 8)			
40833	Replacement case handle			
69081	Replacement accessory pouch			
69087	Vacuum sensor			
Access	ories			
69214	General purpose "K-Type" probe (3 Feet) 1-3/8" Clamp			
69217	General purpose "K-Type" probe (10 Feet) 1-3/8" Clamp			
69218	General purpose "K-Type" probe (1 meter)			

TITAN™ 4-VALVE TEST & CHARGING MANIFOLD °F and °C



Forged aluminum alloy body makes this unit lightweight for handling ease with the durability and reliability required for repeated use.

- Fourth hose to enable connection to hi-/losides, refrigerant tank and recovery unit or vacuum pump for diagnostics, evacuation and charging without switching hoses
- 3/8" Vacuum port for use with larger hose to cut evacuation time by up to 33% (all other fittings are 1/4")
- Large, easy-to-read 3-1/8" (80 mm) steel case red and blue, 1% accuracy (Class 1) gauges
- Front access for easy field recalibration
- Double "O" ring piston for reliability and long service life

- Exclusive 100 mesh filter in-line on all flare fittings helps keep out particulate material and extend the life of the seats
- · Contoured easy-grip handles for positive control; color-coded for ready identification
- Sight glass to easily view refrigerant movement and condition during charging and recovery
- Optional protective gauge boots available
- Heavy duty hook won't pull out
- Manifold and hose holder fittings 1/4"-3/8"-1/4"-1/4" unless otherwise identified
- Made in the USA



Replacement parts on page 44.

UPC#	Description - °F/°C	Gauges	Scale	Refrigerant
49914 49913 49915	Manifold only with 5/16"-3/8"-5/16" anchor and service fittings 49914 with 60" <i>PLUS II</i> " RYB and 3/8" x 45° Manifold only with 5/16"-3/8"-1/4"-5/16" anchor fittings and $1/4$ "-3/8"-1/4" service fittings	Red/Blue Red/Blue Red/Blue	kPa/psi kPa/psi kPa/psi	R-32/410A
49922 49925	Manifold only With 60" PLUS II™ RYB and 3/8" x 45°	Liquid Liquid	bar/psi bar/psi	R-22
49960 49962 49964 49965 49966	With 60" <i>PLUS II</i> " compact ball valve RYB and 3/8" x 45° Manifold only Manifold only with 5/16-3/8-5/16-5/16" fittings With 60" <i>PLUS II</i> " RYB and 3/8" x 45° Manifold only with 1/4" fittings	Red/Blue Red/Blue Red/Blue Red/Blue Red/Blue	bar/psi bar/psi bar/psi bar/psi bar/psi	R-32/410A
49971 49982	Heat pump manifold only, 1/4×5/16×1/4 hose holder fittings Manifold only	Black/Black Liquid	bar/psi bar/psi	R-410A
UPC#	Description - °F	Gauges	Scale	Refrigerant
49973 49977	Manifold only With 60" PLUS II™ RYB and 3/8" x 45°	Liquid Liquid	psi psi	R-22/410A
49963 49967 49968 49283*	Manifold only With 60" PLUS II™ RYB and 3/8" x 45° With 60" PLUS II™ compact ball valve RYB and 3/8" x 45° Manifold only	Red/Blue Red/Blue Red/Blue	psi psi psi psi	R-22/404A/410A
49983 49987 49993 49997	Manifold only With 60" PLUS II™ RYB and 3/8" x 45° Manifold only With 60" PLUS II™ RYB and 3/8" x 45°	Red/Blue Red/Blue Liquid Liquid	psi psi psi psi	R-22/134a/404A
49932 49935 49952 49955	Manifold only With 60" <i>PLUS II</i> ™ RYB and 3/8" x 45° Manifold only With 60" <i>PLUS II</i> ™ RYB and 3/8" x 45°	Red/Blue Red/Blue Liquid Liquid	psi psi psi psi	R-134a/404A/407C
49900	With 72" PLUS II™ RYB and 3/8" x 45°	Red/Blue	psi	R-417A/422A/422D
UPC#	Description - °C	Gauges	Scale	Refrigerant
49916 49933 49912	Manifold only Manifold only Manifold only Manifold only	Red/Blue Red/Blue Red/Blue	kPa/psi	R-12/22/502 R-22/134a/404A
49911 49931 49934	49912 with 60" <i>PLUS II</i> ™ RYB and 3/8" x 45° Manifold only Manifold only; no sight glass	Red/Blue Red/Blue Red/Blue	bar/psi	R-134a/404A/407F
49936 49956	Manifold only Manifold only	Red/Blue Red/Blue		R-134a/404A/407C
49972	Heat pump manifold; no sight glass; 800 psi both gauges	Black/Black	bar/psi	



Manifold comes standard with certified gauges. For more information on the certification of 3-1/8" gauges, see page 51.

TITAN™ 2-VALVE TEST & CHARGING MANIFOLD °F and °C



Comes with the same features and benefits as the TITAN $^{\text{\tiny M}}$ 4-valve unit but without the fourth hose. All fittings 1/4" unless otherwise noted.



Replacement parts on page 44.

UPC#	Description - °F/°C	Gauges	Scale	Refrigerant
49814	Manifold only with 5/16" fittings	Red/Blue	kPa/psi	
49813	With 60" PLUS II™ 5/16x5/16" RYB	Red/Blue	kPa/psi	
49815	Manifold only with 5/16"-1/4"-5/16"	Red/Blue	kPa/psi	
	anchor fittings and 1/4" service fittings			
49862	Manifold only with 1/4" fittings	Red/Blue	bar/psi	R-32/410A
49860	With 60" PLUS II™ compact ball valve RYB	Red/Blue	bar/psi	
49864	Manifold only with 5/16" fittings	Red/Blue	bar/psi	
49865	With 60" PLUS II™ RYB	Red/Blue	bar/psi	
49866	Manifold only with 5/16"-1/4"-5/16"			
	anchor fittings and 1/4" service fittings	Red/Blue	bar/psi	
49849	With 72" PLUS II™ Acme fittings RYB	Red/Blue	psi	R-1234yf
UPC#	Description - °F	Gauges	Scale	Refrigerant
49883	Manifold only	Red/Blue	psi	
49887	With 60" PLUS II™ RYB	Red/Blue	psi	R-22/134a/404A
49889	With 60" PLUS II™ SealRight RYB	Red/Blue	psi	
49801	With 60" PLUS II™ SealRight RYB	Red/Blue	psi	
49863	Manifold only	Red/Blue	psi	
49281*	Manifold only	Red/Blue	psi	R-22/404A/410A
49867	With 60" PLUS II™ RYB	Red/Blue	psi	
49868	With 60" PLUS II™ compact ball valve RYB	Red/Blue	psi	
49832	Manifold only	Red/Blue	psi	
49835	With 60" PLUS II™ RYB	Red/Blue	psi	R-134a/404A/407C
49831	With 60" PLUS II™ SealRight RYB	Red/Blue	psi	
49847	With 72" PLUS II™ Acme fittings RYB	Red/Blue	psi	R-12/22/134a
UPC#	Description - °C	Gauges	Scale	Refrigerant
49816	Manifold only	Red/Blue	bar/psi	R-12/22/502
49833	Manifold only	Red/Blue	bar/psi	
49812	Manifold only	Red/Blue	kPa/psi	R-22/134a/404A
49811	49812 with 60" PLUS II™ RYB	Red/Blue	kPa/psi	
49836	Manifold only	Red/Blue	bar/MPa	R-134a/404A/407C
49856	Manifold only	Red/Blue	bar/psi	
40922	Manifold only with 5/16" fittings	Red/Blue	MPa	R-32/410A



Manifold comes standard with certified gauges.

PROTECTIVE GAUGE BOOTS

For 2-1/2" (63.5 mm), 3-1/8" (80 mm), and solar gauges




Rubber boots slip easily around gauges to cushion and protect them from impact.

- Fit 2-1/2" and 3-1/8" gauges without covering easy access recalibration screw
- Color-coded red or blue to match gauge

UPC#	Description
49090	2-1/2" Set of gauge boots
49091	2-1/2" Red protective gauge boot
49092	2-1/2" Blue protective gauge boot
49190	3-1/8" Set of gauge boots
49191	3-1/8" Red protective gauge boot
49192	3-1/8" Blue protective gauge boot
49087	Red solar gauge boot
49088	Blue solar gauge boot
49089	Solar gauge boot set

TITAN™ 4-VALVE MANIFOLD REPLACEMENT PARTS



TITAN™ 2-VALVE MANIFOLD REPLACEMENT PARTS



BRUTE II® 4-VALVE TEST & CHARGING MANIFOLD °F and °C



Replacement parts on page 46.

The BRUTE II[™] 4-Valve Test and Charging Manifold provides the flow that's proven faster than any conventional manifold. The aluminum alloy body is forged for strength and reliability with 3/8" bores through the body to speed the job.

- Fourth hose enables connection to hi-/lo-sides, refrigerant tank and recovery unit or vacuum pump for diagnostics, evacuation and charging without switching hoses
- Available in 1/4" hi-/lo-sides with 3/8" vacuum port for regular jobs, or 3/8" hi-/losides with 1/2" vacuum port for larger systems

• Front access for easy field recalibration




- Double "O" ring piston for reliability and long service life
- Exclusive 100-mesh filter in-line on all flare fittings helps keep out particulate material and extend the life of the seat
- Contoured easy-grip handles for positive control; color-coded for ready identification
- Sight glass to easily view refrigerant movement and condition during charging and recovery
- · Heavy duty hook won't pull out
- Also available with 3-1/2" (90 mm) red and blue liquid-filled gauges
- Manifold and hose holder fittings 1/4"-3/8"-1/4"-1/4" unless otherwise identified
- Made in the USA




BRUI	BRUTE II™ 4-Valve					
	Description - °F/°C	Vacuum port	Hi/Lo charge	Gauges	Scale	Refrigerant
46001	Manifold only	3/8"	1/4"	Liquid	bar/psi	R-410A
46021	Manifold only	3/8"	1/4"	Liquid	bar/psi	D 00
46026	With 72" PLUS II™ RYB and 3/8" x 45°	3/8"	1/4"	Liquid	bar/psi	R-22
46000	Manifold only	3/8"	1/4"	Red/Blue	bar/psi	
46003	With 60" PLUS II™ compact ball valve RYB and 3/8" x 45°	3/8"	1/4"	Red/Blue	bar/psi	
46160	Manifold only with 5/16"-3/8"-1/4"-5/16" anchor and 1/4" service fittings	-	-	Red/Blue	bar/psi	R-32/410A
46170	Manifold only with 5/16"-3/8"-5/16"-5/16" anchor and service fittings	-	-	Red/Blue	bar/psi	
46174	Manifold only with 5/16"-3/8"-1/4"-5/16" anchor and 1/4" service fittings			Red/Blue	kPa/psi	
46176	Manifold only with 5/16"-3/8"-5/16"-5/16" anchor and service fittings			Red/Blue	kPa/psi	
UPC#	Description - °F	Vacuum port	Hi/Lo charge	Gauges	Scale	Refrigerant
46011	Manifold only	3/8"	1/4"	Liquid	psi	R-22/410A
46010	Manifold only	3/8"	1/4"	Red/Blue	psi	
46013	With 60" PLUS II™ compact ball valve RYB and 3/8" x 45°	3/8"	1/4"	Red/Blue	psi	R-22/404A/410/
49291*	Manifold only	3/8"	1/4"	Red/Blue	psi	11 22, 10 17 0 11 07
46022	With 60" PLUS II™ RYB and 3/8" x 45°	3/8"	1/4"	Red/Blue	psi	
46030	Manifold only	3/8"	1/4"	Red/Blue	psi	
46031	Manifold only	3/8"	1/4"	Liquid	psi	R-134a/404A/407
46032	With 60" PLUS II [™] RYB and 3/8" x 45°	3/8"	1/4"	Red/Blue	psi	11 10 10 10 17 10 1
46038	With 72" PLUS II™ RYB and 3/8" x 45°	3/8"	1/4"	Liquid	psi	
46040	Manifold only	3/8"	1/4"	Red/Blue	psi	
46041	Manifold only	3/8"	1/4"	Liquid	psi	
46042	With 60" PLUS II™ RYB and 3/8" x 45°	3/8"	1/4"	Red/Blue	psi	R-22/134a/404/
46043	With 60" PLUS II™ compact ball valve RYB and 3/8" x 45°	3/8"	1/4"	Red/Blue	psi	
46048	With 72" PLUS II™ RYB and 3/8" x 45°	3/8"	1/4"	Liquid	psi	
UPC#	Description - °C	Vacuum port	Hi/Lo charge	Gauges	Scale	Refrigerant
46180	Manifold only	3/8"	1/4"	Red/Blue	bar/psi	R-12/22/502
46130	Manifold only	3/8"	1/4"	Red/Blue	bar/MPa	R-134a/404A/407
46190	Manifold only	3/8"	1/4"	Red/Blue	bar/psi	
	Manifold only	3/8"	1/4"	Red/Blue	bar/psi	R-22/134a/404/
BRU	TE II [™] 4-Valve commercial					
UPC#	Description - °F/°C	Vacuum port	Hi/Lo charge	Gauges	Scale	Refrigerant
46081	Manifold only	1/2"	3/8"	Liquid	bar/psi	
46084	With 3 at 3/8" x 60" heavy duty - Straight x 45° and	1/2"	3/8"	Liquid	bar/psi	R-22
	1 at 1/2" x 60" heavy duty - Straight x Straight					
UPC#	Description - °F	Vacuum port	Hi/Lo charge	Gauges	Scale	Refrigerant
46090	Manifold only	3/8"	3/8"	Red/Blue	psi	
46091	Manifold only	1/2"	3/8"	Liquid	psi	D 00/10/10/10/1
46092	With 4 at 3/8" x 60" heavy duty - Straight x 45°	3/8"	3/8"	Red/Blue	psi	R-22/134a/404/
46094	With 3 at 3/8" x 60" heavy duty - Straight x 45° and	1/2"	3/8"	Liquid	psi	
	1 at 1/2" x 60" heavy duty - Straight x Straight					

Manifold comes standard with certified gauges. For more information on the certification of 3-1/8" gauges, see page 51.

BRUTE II™ MANIFOLD REPLACEMENT PARTS



SERIES 41 MANIFOLD REPLACEMENT PARTS



SERIES 41 MANIFOLDS

°F and °C with 2-1/2" (63.5 mm) gauges



Forged body is solid brass for durability. Full porting maximizes capacity. Metal valve handles are full size for easy operation. Hose anchors are forged into back of body at 45°.

- Flutterless™ technology means surge protector and silicone dampened movement helps minimize needle pulsation for easier, more accurate readings
- Sliding double "O" ring pistons reduces wear
- Most manifolds include color-coded YELLOW JACKET charging hoses
- Easy-to-read 2-1/2" (63.5 mm) steel case gauges with 3-2-3% accuracy (Class B)
- Limited lifetime warranty on manifold bar and valves – not gauges. See warranty information for details
- Made in the USA



Series	41 Manifolds				
UPC#	Description - °F and °C - Red/Blue	Scale	Refrigerant		
42051	Heat pump manifold only, 1/4-5/16-1/4"	bar/psi			
42054	With 60" black PLUS II hoses (two 1/4x5/16" ball valve and	bar/psi	R-410A		
	one 1/4x1/4" ball valve)				
41712	Manifold only	kg/cm²/psi			
41703	With 60" PLUS II™ compact ball valve fittings	kg/cm²/psi			
41709	With 60" PLUS II [™] standard fittings	kg/cm²/psi			
41715*	With 60" PLUS II™ standard fittings	kg/cm²/psi	R-410A		
41710	With 60" PLUS II™ heavy duty black standard fittings	kg/cm²/psi	11 110/1		
41702	With 60" PLUS II™ heavy duty black compact ball valve fittings	kg/cm²/psi			
42715	With 60" PLUS II™ compact ball valve fittings	kg/cm²/psi			
41711*	With 60" PLUS II™ compact ball valve fittings	kg/cm²/psi	D 00/440A		
41652	Manifold only with 5/16, 1/4", 5/16" hose fittings	bar/psi	R-32/410A		
UPC#	Description - °F - Red/Blue	Scale	Refrigerant		
41212	Manifold only	psi			
41213	With 36" PLUS II™ standard fittings	psi			
41220	With 48" PLUS II™ standard fittings	psi			
41215	With 60" PLUS II™ standard fittings	psi			
41219	With 72" PLUS II™ standard fittings	psi	D 40/00/500		
44213	With 36" PLUS II™ SealRight fittings	psi	R-12/22/502		
44220	With 48" PLUS II™ SealRight fittings	psi			
44215	With 60" PLUS II™ SealRight fittings	psi			
44219 42215	With 72" PLUS II™ SealRight fittings	psi			
42219	With 60" PLUS If compact ball valve fittings With 72" PLUS If compact ball valve fittings	psi			
41312	Manifold only	psi			
41312	With 36" <i>PLUS II</i> ™ standard fittings	psi psi			
41311	With 48" <i>PLUS II</i> ™ standard fittings	psi			
41315	With 40 * PLUS II™ standard fittings	psi			
41319	With 72" PLUS II™ standard fittings	psi			
43313	With 36" PLUS II™ standard fittings	psi			
44313	With 36" <i>PLUS II</i> ™ SealRight fittings	psi	R-134a/404A/507		
44315	With 60" PLUS II™ SealRight fittings	psi			
44319	With 72" PLUS II™ SealRight fittings	psi			
42315	With 60" PLUS II™ compact ball valve fittings	psi			
41202	Manifold only	psi			
41209	With 36" PLUS II™ standard fittings	psi	R-22/134a/404A		
41211	With 60" PLUS II™ standard fittings	psi			
UPC#	UPC# Description - °C - Red/Blue	Scale	Refrigerant		
42008	Manifold only	bar/psi			
41283	With 36" PLUS II™ standard fittings	bar/psi			
41285	With 60" PLUS II™ standard fittings	bar/psi			
42002	Manifold only	kPa/psi			
41223	With 36" PLUS II™ standard fittings	kPa/psi	R-12/22/502		
41225	With 60" PLUS II™ standard fittings	kPa/psi	1. 12/22/302		
41292	Manifold only	kg/cm²/psi			
41293	With 36" PLUS I [™] standard fittings	kg/cm²/psi			
41295	With 60" PLUS I™ standard fittings	kg/cm²/psi			
41299	With 72" PLUS II™ standard fittings	kg/cm²/psi			
41382	Manifold only	bar/psi			
41353	With 36" PLUS II™ standard fittings	bar/psi			
41355	With 60" PLUS II™ standard fittings	bar/psi			
43355	With 60" PLUS Iſ™ standard fittings	bar/psi	R-134a/404A/507		
41392	Manifold only With 20 II DI I S II™ standard fittings	kg/cm²/psi			
41363	With 36" PLUS II™ standard fittings	kg/cm²/psi			
41365	With 60" PLUS II™ standard fittings	kg/cm²/psi			
43365	With 60" PLUS II™ standard fittings	kg/cm²/psi	D 13/12//04/1/4070		
41332	Manifold only Manifold only with 1/4" ports and 5/16" hose fittings	bar/psi bar/MPa	R-134a/404A/407C		
40944 41781	Manifold only with 5/16" fittings	bar/MPa	R-410A		
41780	Manifold only with 1/4" fittings	bar/MPa			
	Special R-410A hose - R/B hoses are 1/4" x 45° 5/16" end: Y hose is 1/4" x 45° 1/4" end				

SERIES 41 MANIFOLDS

°F and °C with 3-1/8" (80 mm) gauges



Series 41 manifolds are also available with larger, easier to read 3-1/8" color-coded gauges in rugged steel cases with polycarbonate crystals. These gauges feature 1% accuracy (Class 1) for an exact reading in critical charge systems.

- Color-coded scales
- Sliding double "O" ring pistons reduce wear
- Long life nylon seats
- Forged brass body for durability
- · Full porting maximizes capacity and flow
- Some models include color-coded, 60" PLUS II™ hoses with standard 1/4" flare fittings
- Hose assemblies UL recognized for 4000 psi (275) bar) burst and 800 psi (55 bar) working pressure. File# SA9737
- Made in the USA



• Made in the USA				
Box Clamshell				
UPC#	UPC#	Description - °F/°C	Scale	Refrigerant
41863	-	Manifold only with 5/16"-1/4"-5/16" anchor fittings and 1/4" service fittings - red/blue gauge	kPa/psi	
41652	-	Manifold only with 5/16", 1/4", 5/16" anchor and 1/4" service fittings	bar/psi	
41659 - -	- 42021 42024	Manifold only with 5/16" anchor fittings Manifold only With 60" <i>PLUS II</i> ™ standard fittings	bar/psi bar/psi bar/psi	R-32/410A
41862	-	Manifold only with 5/16" anchor and service fittings	kPa/psi	
-	41865	41862 with 60" PLUS II™ 5/16" fittings	kPa/psi	
	41866	Manifold only	bar/kPa/psi	R-600
UPC#	UPC#	Description - °F - Red/Blue	Scale	Refrigerant
-	41842	Manifold only	psi	
-	42007	With 60" PLUS II™ standard fittings	psi	R-12/22/134a
-	41846	With 72" PLUS II™ with couplers	psi	
-	42001	Manifold only	psi	
-	49271*	Certified 42001 manifold		
-	42004	With 60" PLUS II™ standard fittings	psi	R-22/404A/410A
-	42201	With 60" PLUS II™ compact ball valve fittings	psi	
_	42005 49272*	Manifold only Certified 42005 manifold	psi	
_	49272	With 60" <i>PLUS II</i> ™ standard fittings	psi	R-22/134a/404A
	42205	With 60" PLUS II™ compact ball valve fittings	psi	
UPC#	UPC#	Description - °C - Red/Blue	Scale	Refrigerant
-	41622	Manifold only	bar/psi	
_	41852	Manifold only	kPa/psi	R-22/134a/404A
-	41855	With 60" PLUS II™ standard fittings	kPa/psi	
-	41632	Manifold only	bar/psi	R-12/134a/413A
-	42031	Manifold only	psi	R-22/404A/410A
41704	42034	With 60" PLUS II™ hose, standard fittings	MPa	
41784		Manifold only with 5/16" fittings	IVIPa	R-32/410A

SERIES 41 DELUXE **MANIFOLDS**

°F Class 1 (1% accuracy) brass gauges



All the same features as the regular "Series 41" with 1% accuracy (Class 1) brass gauges.

- Upgraded movement with phosphor bronze plates, brass gears and pinions. Dissimilar parts create less friction and last longer. FlutterLess™ technology included
- · Polished solid brass case with glass crystals
- Made in the USA

UPC#	Description	Scale	Refrigerant
44235	With 60" PLUS II™ SealRight fittings	psi	R-12/22/502
42332	Manifold only	psi	
42333	With 36" <i>PLUS II</i> [™] compact ball valve fittings	psi	
42436	With 60" <i>PLUS II</i> [™] compact ball valve fittings	psi	R-22/134a/ 404A
42435	With 60" <i>PLUS II</i> ™ standard fittings	psi	
45221	Retro manifold °C	psi	R-134a/404A 407C
45222	Retro manifold °F	psi	

Manifold comes standard with certified gauges. For more information on the certification of 3-1/8" gauges, see page 51.

NH₃ AMMONIA MANIFOLD

UPC	;# C	Description
4019	00 1	Manifold body with valves
4019)2 N	Manifold and gauges
4019	93 N	Manifold and gauges with three NHA 48" hoses
4019	99 F	Replacement valve assembly
4113	31 "	O"-rings (10 pak)
4114	2 F	Replacement screw
4115	51 F	Hose anchor

This heavy duty manifold features cast iron body and full size metal handles. Dual temperature/pressure R717 gauge has bar with °C and psi with °F ammonia scales.

- Finger-tight one-piece valve stem for positive seal on nylon seat
- Easy, accurate valve adjustment
- Use only with NH₃ rated hoses
- Made in the USA



HEAT PUMP MANIFOLD



The YELLOW JACKET® Heat Pump Manifold features two 800 psi gauges to read all heat pump pressure conditions. Traditional lo-side manifold gauges can be susceptible to damage when heat pumps go into heating mode. Because the lo-side gauge of the YELLOW JACKET Heat Pump Manifold is also designed for pressures up to 800 psi, it can read the pressure whether the pump is in heating mode, cooling mode or transition.

- Large 3-1/8" gauges feature black steel cases with polycarbonate crystal
- Hi- and lo-side gauges read up to 800 psi
- · Larger dials are bold and easy to read
- Dials with 1% accuracy (Class 1) full scale movement provide the level of accuracy necessary for critical charge systems
- Proven sliding double "O" ring pistons reduce wear

- Long life nylon seats
- Forged brass body for durability
- Full porting maximizes capacity and flow
- Full-size metal valve handles for easy operation
- Hose assemblies UL recognized for 4000 psi (275 bar) burst and 800 psi (55 bar) working pressure (File # SA9737)
- Made in the US

SA	
-, .	

UPC#	Description	Hoses	Hose holder fittings	Refrigerants
42041	Heat pump manifold	None	1/4-1/4-1/4"	
42044	Heat pump manifold	(3) 60" black <i>PLUS II</i> ™ 1/4" hoses	1/4-1/4-1/4"	R-22/ R-407C/
49133	High side replacement gauge	800 psi, °F	-	R-410A
49134	Low side replacement gauge	800 psi, °F	-	
42052	Heat pump manifold	None	1/4-1/4-1/4"	
42055	Heat pump manifold	(3) 60" black <i>PLUS II</i> ™ 1/4" ball valve hoses	1/4-1/4-1/4"	
42051	Heat pump manifold	None	5/16-1/4-5/16"	
42054	Heat pump manifold	60" black <i>PLUS II</i> ™ 1/4" ball valve hoses; (2) 5/16" on service end (1) 1/4" on service end	5/16-1/4-5/16"	R-410A
49971	Heat Pump Manifold	Manifold only	5/16-3/8-1/4-5/16"	
49141	High side replacement gauge	800 psi (55 bar), °C and °F	-	
49142	Low side replacement gauge	800 psi (55 bar), °C and °F	-	



LIQUID CHARGER



Liquid charging is recommended when charging blends into refrigeration and air conditioning systems, and a liquid charger adapter is necessary for safe and fast liquid charging through the low pressure side of a system.

- The adapter connects to the cylinder valve or refrigerant can
- To protect the compressor, adapter orifice reduces liquid flow to a level below compressor capacity
- Eliminates the time and work of heating cylinders

UPC#	Description
41123	1/4" Liquid charging adapter
41124	5/16" Liquid charging adapter
41132	1/4" "O" ring and orifice
41138	5/16" "O" ring and orifice

"O" RING LUBRICANT



To lubricate "O" rings in manifolds when pistons or "O" rings are being replaced. Use sparingly.

UPC# Description

41118 "O" ring lubricant (0.75 oz.)



UPC#	Description
41099	Complete kit
41105	Box only with label
Kit co	ntents/quantity
41041	Yellow handle with screw - TITAN (4)
41042	Blue handle with screw - TITAN (3)
41044	Red handle with screw - TITAN (3)
41048	Handle screws (2) - Series 41/TITAN/BRUTE II (6 sets)
41061	Sight glass (1), retainer (1), gaskets (2) - BRUTE II/TITAN (4 sets)
41090	Handle screws (2) - Older style BRUTE (6 sets)
41091	Yellow handle with screw - BRUTE II (4)
41092	Blue handle with screw - BRUTE II (3)
41094	Red handle with screw - BRUTE II (3)
41096	Valve retaining nut - BRUTE II (4)
41103	3/8" Piston - BRUTE II (8)
41106	Feed screw - BRUTE II (4)
41134	Feed screw - Series 41/TITAN (6)
41135	Valve retaining nut - Series 41/TITAN (6)
41141	Metal handle with screw - Series 41 (4)
41142	Handle screws (2) - Series 41/TITAN/BRUTE II (6 sets)
41133	1/4" Piston - Series 41/TITAN (6)

MANIFOLD CARRYING CASES



Heavy duty blue blow- molded cases are available in four different manifold/hose configurations. Includes handle and a long life top hinge.

UPC#	Description
40261	Series 41 case - 13-1/2" x 10" x 3-1/2"
40263	Series 41 case - 12-1/4" x 8" x 4-1/4"
40822	Case for BRUTE™ II and Refrigeration System Analyzer (40815) – 6-1/2" x 17" x 14"

MANIFOLD PARTICULATE FILTER



As manifold usage changes with more recovery change outs, more particulate matter is drawn through manifolds. Trap the particles with these fittings before they damage valve seats or pass into your recovery equipment. Replaceable, cleanable screens.

UPC#	Description
41119	1/4" Manifold particulate filter
41120	3/8" Manifold particulate filter
41121	1/2" Manifold particulate filter
41122	Replacement filter screen (5 pak)

SIGHT GLASS TOOL

Designed to fit into the TITAN and BRUTE II sightglass retainers, metal insert allows you to remove or tighten the retainer using a 1/4" drive wrench.



UPC# Description 41095 Sight glass tool for TITAN/BRUTE

SINGLE GAUGE MANIFOLD

- Check pressure on lo-side of system
- Nylon seals and double "O" ring pistons

UPC#	Description
40318	Lo-side manifold R-12/22/502
40319	Lo-side manifold R-134a/404A/407C
40320	Lo-side manifold R-410A
10336	Lo sido 1/4" valvo P 32/410A



SINGLE TEST GAUGES

Quick pressure checks - use lo- or hi-side gauge with quick coupler to attach directly to system or tanks.

UPC#	Description			
Gauge with quick coupler and 12" hose - angle coupling				
14811	12" Red hose 1/4" Male flare x 45° quick coupler			
14821	12" Blue hose 1/4" Male flare x 45° quick coupler			
19110	Quick coupler only			
Gauge	Gauge with 19110 quick coupler for			
recove	recovery tank pressure checks			
40331	Red pressure °F			
40332	Blue compound °F			

40341 Red pressure w/quick coupler & hose 40342 Blue compound w/quick coupler & hose

19110 Quick coupler only



SPECIALIZED AND GENERAL USE GAUGES





YELLOW JACKET®

3-1/8" Dry Manifold Gauges

Class 1 (1% accuracy) calibration with high visibility colored temperature scales



3-1/8" (80 mm) DRY MANIFOLD GAUGES (°F and °C) RED, BLUE AND BLACK With 1% accuracy (Class 1) calibration

Large 3-1/8" gauges are housed in a red or blue steel case with front recalibrator screw. High visibility colored temperature scales are easy to read through the full view polycarbonate crystal.

- Flutterless[™] technology with brass surge protector to minimize needle pulsation
- Brass gauge movement
- Copper alloy Bourdon tube
- 1/8" NPT Male connection
- · Calibrated to 1% accuracy
- Color-coded red for pressure and blue for compound
- · Color-coded refrigerant types

When a gauge has a **RETARD zone**, full scale is considered to be the last marked reading prior to entering the RETARD zone. For example, this gauge has a full scale reading of 120 psi. / Gauge accuracy is not specified in the RETARD zone.

°F - Fahrenheit Gauges				
UPC#	Description	Pressure scale	Refrigerants	
49103	3-1/8" Red pressure	0 - 500 psi	R-12/22/134a	
49104	3-1/8" Blue compound	30"-0-120** psi	H-12/22/134a	
49105	3-1/8" Red pressure	0 - 500 psi	R-22/134a/404A	
49106	3-1/8" Blue compound	30"-0-120** psi	N=22/134a/404A	
49111	3-1/8" Red pressure	0 - 500 psi	R-417A/422A/422D	
49112	3-1/8" Blue compound	30"-0-120** psi	N-417A/422A/422D	
49133	3-1/8" Heat pump red dial	0 - 800 psi	R-22/407C/410A	
49134	3-1/8" Heat pump blue dial	0 - 800 psi	N-22/40/0/410A	
49137	3-1/8" Red pressure	0 - 800 psi	R-22/404A/410A	
49138	3-1/8" Blue compound	30"-0-350*** psi	11-22/404/04 10/4	
49141*	3-1/8" Heat pump red dial	0 - 800 psi	R-410A	
49142*	3-1/8" Heat pump blue dial	0 - 800 psi	11-410A	
49151	3-1/8" Red pressure	0 - 500 psi	R-134a/404A/407C	
49152	3-1/8" Blue compound	30"-0-120** psi	11 10-40 -04/04010	
49157	3-1/8" Red pressure			
49158	3-1/8" Blue compound			
Universal Gauges				

UPC#	Description	Pressure scale	Refrigerants	
49149	3-1/8" Red pressure	bar, KPa, psi	D 600	
49150	3-1/8" Blue compound	bar, KPa, psi	R-600	
49155	3-1/8" Red pressure		D 00	
49156	3-1/8" Blue compound		R-32	
Certified Gauges				

_		- 1/		
	Certified	d Gauges		
	49203	3-1/8" Red pressure	0 - 500 psi	D 10/00/104e
	49204	3-1/8" Blue compound	30"-0-120** psi	R-12/22/134a
	49205	3-1/8" Red pressure	0 - 500 psi	R-22/134a/404A
	49206	3-1/8" Blue compound	30"-0-120** psi	K-22/134a/4U4A
	49237	3-1/8" Red pressure	0 - 800 psi	R-22/404A/410A
	49238	3-1/8" Blue compound	30"-0-350*** psi	N-22/404A/410A
	49251	3-1/8" Red pressure	0 - 500 psi	R-134a/404A/407C
	49252	3-1/8" Blue compound	30"-0-120** psi	n-134a/404A/4070
	49100	Replacement crystal		







UPC#	Description	Pressure scale	Refrigerants	
	•		heirigeranis	
49107	3-1/8" Red pressure	kPa and psi		
49108	3-1/8" Blue compound	kPa and psi	R-22/134a/404A	
49169 49170	3-1/8" Red pressure	bar and psi		
49170	3-1/8" Blue compound	bar and psi		
49110*	3-1/8" Red pressure	kPa and psi	R-32/410A	
49110	3-1/8" Blue compound	kPa and psi bar and MPa		
49153	3-1/8" Red pressure	bar and MPa	R-410A	
49131	3-1/8" Blue compound 3-1/8" Red pressure	bar and psi		
49131	3-1/8" Blue compound	The second secon	R-134a/404A/407C	
49132	3-1/8" Red pressure	bar and psi psi		
49140	3-1/8" Blue compound	psi	R-22/404A/410A	
49141*	3-1/8" Heat pump red dial	0 - 800 psi		
49142*	3-1/8" Heat pump blue dial	0 - 800 psi	R-410A	
49145	3-1/8" Red pressure	bar and psi		
49146	3-1/8" Blue compound	bar and psi	R-12/22/502	
49147	3-1/8" Red pressure	MPa		
49148	3-1/8" Blue compound	MPa		
49159*	3-1/8" Red pressure	bar and psi	R-32/410A	
49160*	3-1/8" Blue compound	bar and psi		
49163	3-1/8" Red pressure	bar and MPa	D 404 4404444070	
49164	3-1/8" Blue compound	bar and MPa	R-134a/404A/407C	
49165	3-1/8" Red pressure	bar and psi	R-12/134a/413A	
49166	3-1/8" Blue compound	bar and psi	R-12/134a/413A	
49181	3-1/8" Red pressure	bar and psi	R-134a/404A/407F	
49182	3-1/8" Blue compound	bar and psi	n-134a/4U4A/4U/F	
Certifie	d Gauges			
49231	3-1/8" Red pressure	bar and psi	R-134a/404A/407C	
49232	3-1/8" Blue compound	bar and psi	n-134a/404A/40/C	
49245	3-1/8" Red pressure	bar and psi	R-12/22/502	
49246	3-1/8" Blue compound	bar and psi	H-12/22/302	
49259	3-1/8" Red pressure	bar and psi	R-32/410A	
49260	3-1/8" Blue compound	bar and psi	11-02/41UA	
49263	3-1/8" Red pressure	bar and MPa	R-134a/404A/407C	
49264	3-1/8" Blue compound	bar and MPa	11-134a/404A/401C	
49265	3-1/8" Red pressure	bar and psi	R-12/134a/413A	
49266	3-1/8" Blue compound	bar and psi	11 12/1040/410/1	

bar and psi

bar and psi

R-22/134a/404A

49269 3-1/8" Red pressure

49270 3-1/8" Blue compound

3-1/2" (90 mm) LIQUID-FILLED MANIFOLD GAUGES (°F and °C) RED AND BLUE

With 1% accuracy (Class 1) calibration



Gauges are completely filled with glycerin for maximum protection from pulsation. Large 3-1/2" (90 mm) diameter gauge with refrigerants color-coded on the dials in bold numbers. Offset stem fits all major manifold brands.

- Now with zero adjustment
- 1/8" NPT Male connection
- Temperature rating of 0° to 122°F (-18° to 50°C)
- Calibrated to 1% accuracy (Class 1)

°F - Fahrenheit and °C - Celsius Gauges				
UPC#	Description	Pressure scale		Refrigerants
49511	3-1/2" Red pressure	0-500 psi (0 to 34 bar)	R-22
49512	3-1/2" Blue compound	30"-0-120 psi (-1 to 8	bar)	N-22
49519	3-1/2" Red pressure	0-800 psi (0 to 55 bar))	R-410A
49520	3-1/2" Blue compound	30"-0-300* psi (-1 to 2	21 bar)	11 410/1
°F - Fa	hrenheit Gauges			
UPC#	Description	Pressure scale	Refrigerants	
49513	3-1/2" Red pressure	0-500 psi	R_22/	134a/404A
49514	3-1/2" Blue compound	30"-0-120 psi	N-22/104a/404A	
49515	3-1/2" Red pressure	0-800 psi	R-22/410A	
49516	3-1/2" Blue compound	30"-0-300* psi	,	
49517	3-1/2" Red pressure	0-500 psi	R-134a/404A/407C	
49518	3-1/2" Blue compound	30"-0-120 psi		
°C - C	elsius Gauges			
UPC#	Description	Pressure scale Refrigerants		Refrigerants
49521	3-1/2" Red pressure	0-500 psi (0 to 35 bar)		R-134a/
49522	3-1/2" Blue compound	4044/4070		404A/407C
*Features retard protection to 500 psi.				



2-1/2" (68 mm) MANIFOLD GAUGES (°F and °C) RED AND BLUE Class B



- Steel case with 3-2-3% accuracy
- High-visibility dials colored temperature scales for easy reading;
- Flutterless™ technology surge protector minimizes the needle pulsation for improved accuracy
- 1/8" NPT Male connection; calibration traceable to NIST standards

°F - Fahrenheit Gauges				
UPC#	Description	Pressure scale	Refrigerants	
49001	2-1/2" Red pressure	0 - 500 psi		
49002	2-1/2" Blue compound	30"-0-120** psi	R-12/22/502	
49013*	2-1/2" Red pressure	0 - 500 psi	D 101-	
49014*	2-1/2" Blue compound	30"-0-120** psi	R-134a	
49015	2-1/2" Red pressure	0 - 500 psi	R-22/134a/404A	
49016	2-1/2" Blue compound	30"-0-120** psi	R-22/134a/404A	
49035*	2-1/2" Red pressure	0 - 800 psi/kg/cm ²	R-410A	
49036*	2-1/2" Blue compound	30"-0-300*** psi/kg/cm ²	K-410A	
49051	2-1/2" Red pressure	0 - 500 psi	R-134a/404A/507	
49052	2-1/2" Blue compound	30"-0-120** psi	R-134a/404A/307	
49053*	2-1/2" Red pressure	0 - 55 bar (0-5.5 MPa)	R-410A	
49054*	2-1/2" Blue compound	-1 - 21 bar (-0.1 - 2.1 MPa)	H-410A	
49010	Replacement crystal			

- * These gauges have °C and °F on dial.
- ** Features retard protection to 350 psi.
- *** Features retard protection to 500 psi.

Note: Small screw in back is 6/32" x 5/32" Phillips pan head screw.

Note: Gauges not meant to be used with nitrogen.

°C - C	°C - Celsius Gauges							
UPC#	Description	Pressure scale	Refrigerants					
49005	2-1/2" Red pressure	bar and psi	R-12/22/502					
49006	2-1/2" Blue compound	bar and psi	n-12/22/302					
49027	2-1/2" Red pressure	kg/cm ² and psi	R-12/22/502					
49028	2-1/2" Blue compound	kg/cm ² and psi	n-12/22/302					
49031	2-1/2" Red pressure	bar and psi	R-22/134a/407C					
49032	2-1/2" Blue compound	bar and psi	n-22/134d/40/0					
49033	2-1/2" Red pressure	bar and psi	B-22/134a/404A					
49034	2-1/2" Blue compound	bar and psi	N=22/134a/404A					
49055	2-1/2" Red pressure	bar and psi	R-134a/404A/507					
49056	2-1/2" Blue compound	bar and psi	n-134a/404A/307					
49057	2-1/2" Red pressure	kg/cm ² and psi	R-134a/404A/507					
49058	2-1/2" Blue compound	kg/cm ² and psi	n=134a/404A/307					
49063	2-1/2" Red pressure	bar and psi	R-134a/404A/407C					
49064	2-1/2" Blue compound	bar and psi	n-104a/404A/407C					
49010	Replacement crystal							

HEAVY DUTY 2-1/2" BRASS MANIFOLD GAUGES (°F and °C) With 1% accuracy (Class 1) calibration



Solid brass case and premium movements. Heavy duty phosphor bronze and stainless steel internal components for longer service life under severe use.

 Flutterless[™] technology with brass surge protector to minimize needle pulsation

- 1/8" NPT Male connection
- Calibrated to 1% accuracy
- Full view glass crystal

	UPC#	Description	Pressure scale	Refrigerants			
	49067	°F Brass pressure	0 - 500 psi	R-22/134a/404A			
	49068	°F Brass compound	30"-0-120* psi	N=22/134a/404A			
	49073	°C Brass pressure	0 - 500 psi	R-134a/404A/407C			
	49074	°C Brass compound	30"-0-120* psi	n-134a/404A/407C			
	Certifie	d Gauges					
*	49199	2-1/2" Brass pressure	0 - 500 psi	R-22/134a/404A			
	49200	2-1/2" Brass compound	30"-0-120* psi	N-22/134a/404A			
	49010	Replacement crystal (poly	carbonate) for old 49	011, 49012			
	49039	Glass crystal for brass gauge					
	49040	Brass gauge ring					

*Features retard protection to 350 psi. Note: Gauges are not meant to be used with nitrogen.

PROTECTIVE GAUGE BOOTS


For 2-1/2" and 3-1/8" gauges



- Rubber boots slip easily around gauges to cushion and protect them from impact
- Fit 2-1/2" or 3-1/8" gauges without covering easy access recalibration screw
- Color-coded red or blue to match gauge

UPC#	Description
49090	2-1/2" Set of gauge boots
49091	2-1/2" Red protective gauge boot
49092	2-1/2" Blue protective gauge boot
49190	3-1/8" Set of gauge boots
49191	3-1/8" Red protective gauge boot
49192	3-1/8" Blue protective gauge boot
49087	Red solar gauge boot
49088	Blue solar gauge boot
49089	Set red and blue solar gauge boots





LOW PRESSURE DIAPHRAGM 2-1/2" GAUGES



- The bronze diaphragm is designed for better protection on incidental overpressure
- Intended for low pressure applications only
- · Black steel case
- Cannot be recalibrated

UPC#	Description	Range
78056	2-1/2" Barb type connection	0-10" W.C.
78061	2-1/2" Barb type connection	0-35" W.C.
78057	2-1/2" 1/4" NPT Male connection	0-10" W.C.
78066	2-1/2" 1/4" NPT Male connection	0-35" W.C.

3-1/8" MECHANICAL VACUUM GAUGES



Full range mechanical Bourdon tube steel gauges for determining system vacuum is more accurate than a compound gauge. All gauges are 1/8" NPT Male bottom connection.

 Larger to show vacuum more accurately in inches of mercury and Torr (or millibar)

CAUTION: Vacuum gauges must be handled carefully. Dropping, pressurizing and rough handling reduce their life.

UPC#	Size	Scale	Connection	Case
69044	3-1/8"	0-30" Hg & 760-0 Torr	1/8" NPT Male lower	Green
69045	3-1/8"	1000-0 millibar & 30-0" (Euro)	1/8" NPT Male lower	Green

2-1/2" AMMONIA GAUGES With dual scale



Ammonia gauges are designed for use on manifolds and as permanent gauges on any system or equipment charged with ammonia. The Bourdon tube is made of 316 stainless. The dials show dual temperature and pressure scales. All gauges are equipped with restrictors to protect the gauges against pulsating pressure.

- 1/4" NPT Male connection
- Black steel gauges
- Steel sockets
- Calibrated to 3-2-3% accuracy

UPC #	Description	Range
40201	2-1/2" Gauge with twist on polycarbonate crystal	30" - 0 - 400 psi °F and -0.1-0-28 bar °C
40202	2-1/2" Gauge with twist on polycarbonate crystal	30" - 0 - 150 psi °F and -0.1-0-10 bar °C
49010	2-1/2" Replacement crystal	

WIRELESS AND ELECTRONIC INSTRUMENTS





YELLOW JACKET®

Electronic Charging Scales

Eliminates refrigerant transfer from tank to cylinder to system.

The cylinder with refrigerant is weighed before and after charging.

Charge directly into the system or recover from the system



Electronic charging scales show the progress of the charge as it's happening, indicating when to close the valves and stop the charge. Works with any refrigerant in any system.

- Calibration standards traceable to NIST
- Removable control module on retractable 5' coiled cord
- Mechanical overload protection and "OL" alert on LCD
- Industrial grade circuitry for long life performance
- Minus (-) reading shows weight removed from the platform

 Single point load cell strain gauge for long-term stability and accuracy



Full bridge configuration with four strain gauges for accuracy.

Programmable electronic charging scales have added capabilities for automated, faster and more economical charging. Simply program the charging weight and the valve will close automatically when the charge is complete.

- Mesh filter in charging module protects solenoid valve from debris
- Low flow triggers automatic hold to extend solenoid life
- Schrader valve prevents backflow through solenoid
- Charging accuracy is equal to scale accuracy +/- 0.25 oz.
- Solenoid valve with 400 psi maximum operating pressure differential (MOPD) allows metering broad range of refrigerants
- Made in the USA





Convert standard 68802 and 68800 scales to programmable with upgrade kits 68804 and 68805. Each kit includes a charging module, power pack, instruction manual and larger carrying case to hold all parts.





UPC#	Description
68802	Electronic charging scale 110 lbs. (50 kg)
68812	Electronic charging scale 220 lbs. (100 kg)
68803	Programmable electronic charging scale 110 lbs. (50 kg)
68813	Programmable electronic charging scale 220 lbs. (100 kg)
68800	Metric electronic charging scale 50 kg (110 lbs.)
68810	Metric electronic charging scale 100 kg (220 lbs.)
68801	Metric programmable charging scale 50 kg (110 lbs.)
68811	Metric programmable charging scale 100 kg (220 lbs.)
68804	115V Upgrade kit
68805	230V Upgrade kit
68806	115V Adapter
68807	230V Adapter
68818	230V Adapter (UK)
68835	Replacement battery cover (black)
69089	Replacement battery cover (blue)
68808	Charging module

Specifications

Resolution: 0.1 oz./0.01 lb./0.01 kg

Display: Sealed LCD with high resolution 0.5" characters

Keypad: Moisture resistant membrane keypad with tactile metal domes

Operating temperature range: 32° to 122°F (0° to 50°C) Storage temperature range: -4° to 158°F (-20° to 70°C) Power: 9V battery, battery life approximately 25 hours

Specifications: 110 lbs. (50 kg) scale

Platform size: 9" x 9" (228 mm x 228 mm)

Case size: 15.5" x 12.25" x 3.25" (394 mm x 311 mm x 83 mm)

Accuracy: ± 0.5 oz./ ± 0.03 lb./ ± 0.015 kg or 0.1% of reading, whichever is greater

Total unit weight: 9 lbs. (4.1 kg)

Specifications: 220 lbs. (100 kg) scale

Platform size: 11.3" x 11.3" (287 mm x 287 mm)

Case size: 18" x 13" x 4.25" (457 mm x 330 mm x 108 mm)

Accuracy: \pm 1.0 oz./ \pm 0.06 lb./ \pm 0.03 kg or 0.1% of reading,

whichever is greater

Total unit weight: 12 lbs. (5.4 kg)



Model 68802 – 110 lbs. (50 kg) 9" x 9" (228 mm x 228 mm)

Model 68812 – 220 lbs. (100 kg) 11.3" x 11.3" (287 mm x 287 mm)

MANTOOTH WIRELESS VACUUM GAUGE AND P/T GAUGE COMBINATION



The YELLOW JACKET ManTooth-PTV (67023) shown above provides vacuum and high- and low-side P/T readings. This full set includes dual non-tethered pressure/temperature gauges, two wired temperature clamps, and one interchangeable vacuum gauge. The single ManTooth-PTV (67021) can be combined with an existing ManTooth P/T device (67001) for adding wireless vacuum capability and/or expanding it to a full system analysis tool. Simply update your ManTooth P/T app to version 2.0, connect to the 67020 hardware, and you're ready to go!

To enable mounting on 5/16" systems, add coupler 19221 (90°) or 19121 (straight).

Product Features:

- Interchangeable/removable vacuum gauge
- Easy-to-clean vacuum sensor
- Built-in Schrader cores for easy refrigerant charging
- Operates with and without hoses attached
- Two year warranty
- High impact glass reinforced housing
- Rechargeable LiPo battery for long battery life
- Robust/rugged vacuum sensor
- Integral magnet for mounting on framework
- Integrated rubber side grip for easy handling

App Features:

- Available in English, French, Spanish, Dutch, and German.
- Data logging to record and document values during servicing
- Improved connectivity and reconnect process if signal is lost
- Ability to download logged data for graphing in Excel
- For iOS and Android devices
- Backwards compatible with existing ManTooth Devices (excluding vacuum gauge)

•	
UPC#	Description
67020	ManTooth [™] -V (Vacuum only) with side grip
67021	ManTooth [™] -PTV Single with side grip
67023	ManTooth [™] -PTV Dual with side grip
UPC#	Replacement Parts
67030	Vacuum gauge
67012	USB Cord
67014	Carrying case
93394	Tether cap
19020	Hose gaskets (10 pak)
19121	Straight 5/16" Flare quick connect x 1/4" Male coupler
19221	90° 5/16" Flare quick connect x 1/4" Male coupler
19302	Valve depressor (10 pak)
19305	Schrader valve (10 pak)

Pressure/Temperature Specifications

0.1 psi, 0.1 bar, 1 kPa, 0.001 MPa, 0.01 kg/cm² Pressure Sensing Resolution

Pressure Sensing Accuracy 0.5% of full scale at 25°C; 1% of full scale 55°F to 130°F; 2% of full scale -40°F to 248°F

Working Pressure 0 - 700 psia (48.3 bar)

Proof Pressure Tolerable pressure without internal damage 1000 psia **Burst Pressure** Tolerable pressure without loss of seal 1500 psia

Temperature Sensor Range (Instrument) Sensing element: -40°F to 266°F (-40°C to 130°C); Max Cord temp: 176°F (80°C); Max Clamp Temp: 203°F (95°C)

Temperature Display Resolution 0.1°F or °C Temperature Accuracy (Instrument) ±0.2°C (±0.36°F)

-4°F to 160°F (-20°C to 71°C) Limited by battery Working Temperature

-4°F to 160°F (-20°C to 71°C) - for best battery performance do not store at over 100°F (38°C) Storage Temperature

Working Humidity 0-95% RH (non-condensing)

IP Class

Bluetooth Range 70-90 ft. (Class 1) or 30-40 ft. (Class 2) in most cases (varies depending on the Bluetooth capability

of smart device used). Under perfect conditions (clear line of sight and low interference)

communications can extend up to 300 feet.

Bluetooth Radio Class 1 Bluetooth 2.1 Radio

Size and weight 6" long x 1.6" wide x 2.3" thick (15.3 x 4 x 5.8 cm); 0.5 lbs (225 grams)

Superheat and Subcool Automatically calculated by the ManTooth App

Max. and Min. Pressures Displays and records the maximum and minimum pressures

Refrigerant Database 98 NIST refrigerant profiles included; upgradeable

Screenshot Feature Save pressure and temperature readings from your sessions; automatically organize

Temperature Sensors Capable of measuring 2 temperatures using high accuracy NTC thermistors **Pressure Transducers** 67001/67003 - one pressure transducer; 67002 - two pressure transducers System Attachment Very small internal volume minimizes refrigerant loss during system analysis.

Pressure Zeroing Simple single button zeroing at the start of each session

Elevation Compensation Enter elevation at the start of the session for effortless psia compensation

Rechargeable LiPo battery for 10+ hours continuous life Battery

Vacuum Specifications

Cord Length Approximately 33" Magnet Strength 8 lbs. holding force 10 - 122F 12 - 50C Operational Temperature Range

Calibration Calibration standards traceable to NIST

Resolution .1 micron Warm-Up Time and Response Time Instant

MANTOOTH WIRELESS DIGITAL PRESSURE/TEMPERATURE GAUGE



The YELLOW JACKET® ManTooth™ Wireless Digital Pressure/ Temperature Gauge provides wireless connection to your smart device so you can test the system without losing refrigerant (no hoses or manifolds necessary)!

The free downloadable ManTooth RSA app wirelessly calculates and displays the system's actual pressures, temperatures, superheat and subcooling in an easy-to-read color format on your iPhone®, iPad® or Android™ device.

Additional Features:

- Built-in Schrader ports to easily adjust refrigerant charge
- Range up to 400' (unobstructed)
- YELLOW JACKET ManTooth RSA app (free download)
- Two-year warranty
- Screenshot feature allows you to save pressure and temperature readings from your sessions which can be automatically organized by location and unit being serviced
- Share screenshots via e-mail right from your phone
- Easily track and store service history
- Rechargeable lithium polymer battery with 10 hours battery life

The ManTooth Single Pressure Wireless Digital P/T Gauge includes a single hardware device and clamp. Two single units can be purchased in a case by ordering Part #67003.

For dual pressure readings, use two of the 67001 ManTooth single pressure gauges or the 67002 ManTooth Dual Pressure Unit which comes with a P/T module, tether unit and two temperature probe clamps. This unit also includes a convenient carrying case which can be purchased separately for the single pressure unit.

UPC#	Description						
67001	ManTooth [™] Single Pressure Gauge (includes P/T Module with						
	boot, temperature probe clamp, and USB cable)						
67002	ManTooth [™] Dual Pressure Gauge Set (includes P/T Module and						
	tether unit with boots, two temperature probe clamps, and						
	USB cable in case)						
67003	Two (2) ManTooth [™] Single Pressure Gauges						
	(includes two P/T Modules with boots, two temperature probe						
	clamps, and two USB cables in case)						
UPC#	Replacement Parts						
UPC# 67010	Replacement Parts Clamp						
67010	Clamp						
67010 67012	Clamp USB Cord						
67010 67012 67013	Clamp USB Cord Blue boot						
67010 67012 67013 67014	Clamp USB Cord Blue boot Carrying case						
67010 67012 67013 67014 93394	Clamp USB Cord Blue boot Carrying case Tether cap						

Specifications:

Pressure Sensing Resolution

Pressure Sensing Accuracy

Working Pressure **Proof Pressure**

Burst Pressure

Temperature Sensor Range (Instrument)

Temperature Display Resolution Temperature Accuracy (Instrument) Working Temperature Storage Temperature Working Humidity IP Class Battery Life Range

Bluetooth Radio Size

Weight Superheat and Subcool

Max. and Min. Pressures

Refrigerant Database

Screenshot Feature

Temperature Sensors

Pressure Transducers

System Attachment

Pressure Zeroing

Elevation Compensation

Battery

0.001 MPa, 0.01 kg/cm² 0.5% of full scale at 25°C; 1% of full scale 55°F to 130°F; 2% of full scale -40°F to 248°F 0 - 700 psia (48.3 bar) Tolerable pressure without internal damage 1000 psia Tolerable pressure without loss of seal 1500 psia Sensing element: -40°F to 266°F (-40°C to 130°C) Max Cord temp: 176°F (80°C); Max Clamp Temp: 203°F (95°C) 0.1°F or °C ±0.2°C (±0.36°F) -4°F to 160°F (-20°C to 71°C) -4°F to 160°F (-20°C to 71°C) 0-95% RH (non-condensing) IP 50 10+ hours continuous 70-90 ft. (Class 1) or 30-40 ft. (Class 2) in most cases (varies depending on the Bluetooth capability of smart device used). Under perfect conditions (clear line of sight and low interference) communications can extend up to 300 feet. Class 1 Bluetooth 2.1 Radio 6" long x 1.6" wide x 2.3' thick (15.3 x 4 x 5.8 cm) 0.5 lbs (225 grams) Automatically calculated by the ManTooth App Displays and records the max and min pressures 98 NIST refrigerant profiles included; upgradeable Save pressure and tem perature readings from your sessions which can be automatically organized by location and serviced unit Capable of measuring 2 temperatures using high accuracy NTC thermistors 67001/67003 - one 67002 - two Very small internal volume minimizes refrigerant loss during system analysis. Simple single button zeroing at the start of each session Enter at start of session for effortless psia compensation Rechargeable LiPo battery

0.1 psi, 0.1 bar, 1 kPa,









- iPhone and iPad are registered trademarks of Apple Inc., registered in the U.S. and

- IPhone and IPad are registered trademarks of Apple Inc., registered in the Co.S. and other countries.
- Android is a trademark of Google Inc.
- The Bluetooth® word mark and logos are registered trademarks owned by Bluetooth SIG, Inc. and any use of such marks by Ritchie Engineering is under license. Other trademarks and trade names are those of their respective owners.





DIGITAL VACUUM GAUGESeven units of vacuum for confidence

This easy-to-use gauge shows that air and moisture have been removed from the system. Simple push of a button changes the display readout between 7 units of measurement. Each displays from atmosphere to 10 microns (bargraph indication above 25000 microns) of vacuum to let you know that your vacuum pump is clean and performing properly. If the sensor gets dirty, simply plug a new sensor into the gauge, run through a quick calibration process and be back on the job within minutes.



This product is protected by one or more of U.S. Patent Number: 6,779,350; 6,832,491; 7,073,346; 7,310,965; and 7,428,822.

- Unique patented thermal conductivity sensor automatically compensates for temperature
- Replaceable, cleanable, plug-in sensor (Part #69087) handles 450 psi positive pressure
- Displays seven different units of vacuum (microns, milliTorr, Torr, millimeters of mercury, millibar, kiloPascal and Pascal)
- 12" coiled sensor cord stretches to 24" for easy reach, connectivity and readability of display
- Low battery indicator
- Automatic shut-off after 20 minutes
- Calibration standards traceable to NIST
- \bullet 32° to 122°F (0° to 50°C) operating temperature range
- 14 oz. (392 g) with battery
- Approximately 25 hours continuous battery life
- Accuracy ±20% of reading
- Made in the USA

UPC#	Description
69086	Hand-held vacuum gauge with fabric carry pouch
69087	Replacement sensor for older models without detachable cords
69088	Replacement cable for original version - not detachable
40819	Replacement cable for new version - detachable
69101	Replacement sensor and cord assembly
69091	Replacement fabric pouch

SUPEREVAC[™] LCD VACUUM GAUGE Full range from atmosphere to 1 micron

The SuperEvac™ LCD vacuum gauge combines thermocouple sensor technology with advanced electronics for precise readings and repeatability not found with thermistor sensors or analog meters.

Thermocouple technology has long been proven in laboratory and precision industrial instrumentation for sensing the deep vacuum range. Thermocouple sensors are factory calibrated and exhibit few of the electronic variances of thermistor sensors found in many other electronic gauges. Durable molded case with storage for sensor, cable and brass connector.

_										
-	n	Δ	^	12	10	ca	ш	\sim	n	•
•	w	C	u		ı١	∍a	ш	v	•	0

Response time: 3 seconds Calibration: Automatic Warm up: 3 seconds

Sensor cable: 5.5' (167 cm) coiled Sensor connection: 1/4" Male flare

Maximum pressure: To avoid sensor damage, do not exceed 5 psig

Operating temperature range: 32° to 120°F (0° to 49°C)

Display: 0.5" LCD with battery check

Automatic shut-off: Yes

Power: D cell battery, 70 hours continuous battery life Dimensions: 9" x 12.25" x 2.37" (230 mm x 310 mm x 60 mm)

Accuracy: ± 20% of reading

UPC#	Description
69075	SuperEvac™ LCD vacuum gauge full range complete in case
69067	Optional ball valve to add to sensor 1/8" NPT Female x 1/4" Female flare
69071	Brass connector 1/4" Female flare x 1/4" Female flare
69073	Replacement sensor for 69070, 69075
19110	Optional coupler to add to sensor 1/8" NPT Female x 1/4" Female flare
69058	Replacement cord



Thermocouple sensor features:

- · No adjustments or warm-up. Stays calibrated after on/off switching and long evacuations
- Automatic battery compensation
- Automatic ambient temperature compensation
- Replacement sensor requires no calibration

LCD gauge features:

- Automatic off 20 minutes after power up and no change
- Normal handling and jarring will not affect the LCD reading
- · Case protects electronic circuitry and sensor
- Calibration standards traceable to NIST
- · Precision circuitry controls sensor and translates sensor input into micron readings
- Made in the USA



DIGITAL LCD ECONOMY VACUUM GAUGE



This product is protected by one or more of U.S. Patent Number 6,779,350; 6,832,491; 7,073,346; 7,310,965; and 7,428,822.

The digital LCD economy vacuum gauge indicates air and moisture have been removed from the system. Track down the 14 level bargraph from atmosphere to 25 microns to know that the system is clean and the vacuum pump is performing properly. Packaged complete with 9V alkaline battery and hanging hook.

- Unique thermal conductivity sensor automatically compensates for temperature with no calibration
- Simple On/Off controls
- Easy-to-clean sensor handles 450 psi positive pressure
- Rugged contractor-grade construction with tough ABS housing and solid state circuitry for accuracy
- Automatic battery saver shuts gauge off after 20 minutes with no reading changes
- · Low battery indicator
- Calibration standards traceable to NIST
- Patented technology
- Made in the USA

To keep the 69080 vacuum gauge accurate, it is best to avoid oil contamination. Keep the sensor vertical whenever possible and connect the gauge directly to the system, away from the pump.

UPC# Description	
69080 Digital LCD vacuum gauge with battery, hook and pouch	
69081 Replacement soft-sided protective case	
69079 Replacement battery door and screw	
69095 Tee fitting	

REFRIGERANT ANALYZER Speed, accuracy and portability



Built-in printer (68947) runs an instant receipt for convenient and accurate customer billing.

- Dispersive infrared technology quickly determines the weight concentrations of R-12, R-134a, hydrocarbons and air
- Analytical software identifies EPA SNAP approved blends, as well as illegal replacements and blends including propane and butane
- Quickly and automatically determines purity of R-12 and R-134a to help eliminate potential of human error
- Large, easy-to-read graphing display
- · Rechargeable battery lasts all day
- Rugged portable case includes R-12 hose with 1/4" flare and R-134a with auto coupler

Specifications

Operating temperature range: 40° to 130°F Operating humidity: 0-95% RH non-condensing

Display: 128 x 64 pixel LCD

Resolution: 0.1%

Output: Digital display and LEDs, optional printer module (internal) Power: 12V, via battery clips (optional power supply available)

Weight: 8.0 lbs.

Start to finish: 60 seconds

	UPC#	Description
	68940	HVAC Multi refrigerant analyzer
	68941	R-134a Refrigerant analyzer; R-40 sensitive
	68945	Refrigerant analyzer (R-12, R-134a, HC, and EPA SNAP approved blends)
	68947	Refrigerant analyzer with printer
	68948	Optional internal rechargeable battery kit with battery and 110V charger
	68949	Optional 110/220V power adapter
	68950	Thermal printer paper - 1 roll
	68977	In line identifier replacement filter
	68978	R-12 replacement hose
	68979	R-134a replacement hose

POCKET THERMOMETERS

1" and 1-3/8" dial thermometers are adjustable with a 5" stainless steel stem. Colored sheath with pocket clip.

- Individually calibrated
- Shock resistant



UPC#	Description
69251	1" Dial 0° to 220°F (12 pak)
69252	1" Dial 40° to 160°F (12 pak)
69253	1" Dial 50° to 550°F (12 pak)
69255	1-3/8" Dial -40° to 160°F (-40° to 70°C) (12 pak)
69256	1-3/8" Dial 0° to 220°F (-10° to 110°C) (12 pak)
69265	1" Dial 0° to 70°C (12 pak)



POCKET DIGITAL THERMOMETER

Digital head rotates 180° for easy reading.

- On/off button
- Auto off after 10 minutes
- · Reading updates every second
- 5" (125 mm) stem

UPC#	Description
69107	Digital thermometer -58° to 302°F (-50° to 150°C)
69250	69107 display (12 pak)
69110	Battery

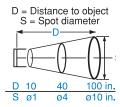


PISTOL-GRIP INFRARED THERMOMETER

With wide measurement of -40° to 932°F, this easy-to-use tool is the effective choice for high or low temperature and refrigeration applications. For accuracy and resolution, the focal point is a tight 10:1 ratio with laser sighting.

- Selectable 3-point emissivity for simple set-up
- · Backlight for dark area use
- °F/°C switchable
- ± 2% or 2°C accuracy
- 0.1°F resolution at -40° to 212°F (-40° to 100°C)
- Fast response time of 500 msec





UPC#	Description
69228	Pistol-grip infrared thermometer

ACHINES

SYSTEMS

CHARGING HOSES

HOSE ADAPTERS, VALVES AND PARTS

DIGITAL THERMOMETER PROBESDifferential and single

Single Probe "K" type:

- Single "K" type input
- °F/°C switchable
- Maximum and minimum hold
- · Low battery indicator
- Power off after 30 minutes

Differential "K" type:

- Dual "K" type thermocouple inputs
- T1, T2 or T1-T2 differential readings
- Resolution 1°

Specifications

Temperature range: -58° to 1999°F

(-50° to 1300°C) Resolution: 0.1 or 1°

Display: LCD 5/8" (16 mm)

Operating temperature range: 32° to 120°F

(0 to 49°C)

Storage temperature range: -20° to 130°F

(-29 to 54°C)

Power: 9V, battery life approximately 200 hours

Dimensions: 7.2" x 2.75" x 1.6" (180 mm x 70 mm x 40 mm)

Accuracy: -58° to 1800°F \pm (0.3% of reading

+ 2°F); -50° to 982°C ± (0.3% of reading + 1°C)



UPC#	Description	Maximum temperature	Length	Response time (sec.)
69215	Type "K" air probe (A)	1112°F (600°C)	4 ft. (1.21 m)	5
69217	Type "K" 1.375 clamp-on probe (D)	248°F (120°C)	10 ft. (3.05 m)	3
69218	Type "K" general purpose probe (E)	500°F (260°C)	3 ft. (0.91 m)	3
69220	Type "K" surface probe (C)	1650°F (900°C)	4 ft. (1.21 m)	3
69222	Type "K" puncture probe (B)	1112°F (600°C)	4 ft. (1.21 m)	12

ANEMOMETER



This hand-held instrument reads both air velocity and temperature simultaneously when balancing air conditioning/heating ventilation systems.

UPC#	Description
68915	Anemometer kit
68916	Replacement 2.75" (70 mm) diameter probe assembly

- Microprocessor controller
- Calculates cfm air volume
- Records minimum and maximum readings
- Averages air velocity
- Display "hold" button freezes LCD reading
- °F/°C switchable
- Auto off after 20 minutes
- RS232 output

Specifications

Air flow ranges: 125 – 4900 ft/min Resolution: 1 ft/min and 0.01 m/sec.

Accuracy: ±2%

Temperature: 14° to 122°F (-10° to 50°C)

Resolution: 0.01°F and 0.1°C Accuracy: ±1.0°F (±0.6°C)

Power: 9V battery, battery life approximately

100 hours

Fan diameter: 2-7/8" (70 mm)

DIGI-ALARM THERMOMETER



This compact unit measures from -58° to 392°F (-50° to 200°C) and triggers an alarm at the high and low programmed temperatures.

- No calibration
- °F/°C switchable
- · Data hold function
- Key tone for operation confirmation
- Maximum/minimum temperature memory
- Foldaway stand
- Automatic self test after battery installation

Specifications

Measurement range: -50 to 200°C / -58 to 392°F

Accuracy: ±1°C between -19.9 to 119.9°C

±2°C between 120 to 199.9°C

otherwise ±3°C

 ± 1.8 °F between -3.8 to 183.8°F

 ± 3.6 °F between 248 to 391.8°F

otherwise ±5.4°F

Display resolution: 0.1° over full range Alarm resolution: 1° over full range

Sampling rate: 1 second

Battery: Requires one 1.5 volt size AAA/UM4 or

equivalent (included)

Ambient temperature: 0 to 50°C / 32 to 122°F

UPC#	Description
69239	Digi-alarm thermometer

SUPERHEAT CALCULATION KIT



Easily take an internal temperature reading for calculating system superheat.

- Read from -58° to 302°F (-50° to 150°C)
- °F/°C switchable
- Extract Schrader cores without opening system
- · Remove broken Schrader cores
- · Chase damaged threads
- Replace cores
- Use as vacuum valve to increase flow and reduce vacuum and charging time
- Use to reduce recovery time
- Made in the USA





Accessory set 18980.

UPC#	Description
69103	Superheat kit without accessory kit
69104	Complete superheat kit and accessories (as shown)
69106	Digital thermometer and nut - 40° to 230°F
69107	Pocket thermometer (made in China)
18975	Improved vacuum/charge valve
18978	Schrader rethreading accessory
18979	Broken Schrader remover accessory
18980	Accessory set - 2 piece
18997	Grappler rod and nut assembly

SLING PSYCHROMETER

Measures wet and dry bulb temperatures of surrounding air for immediate conversion of readings to relative humidity percentage.

- One piece unit in self-contained housing fits into your pocket
- · Calibrated and easy-to-read
- "Slide rule" scale built into case
- · Accurate to 1 percent of "Hygrometric Tables"



UPC#	Description
69010	Sling psychrometer
69011	Replacement wicks (5 pak)
69015	Replacement thermometer

WATER-TYPE MANOMETER

Economical plastic tube manometer helps you set manifold pressure for natural or L.P. gas. Goes to -2" W.C. for newer systems.

- Strong magnet on manometer holds it in convenient upright position
- · Includes tubing with fitting
- Made in the USA

UPC#	Description
78070	-2" - 0 - 7-1/2" scale manometer
78075	-2" - 0 - 15" scale manometer
78071	Tubing with fitting
59511	Brass fitting only



DIGITAL ELECTRONIC MANOMETER



UPC#	Description
78052	Dual port digital electronic manometer
69089	Battery door
78071	18" Tubing with fitting
59511	Brass fitting only

The digital electronic manometer eliminates the mess and fragility of U-tubes or diaphragm type gas pressure gauges. This easy-to-use instrument provides a continuous display of the measured positive or negative pressure. Ideal for setting gas pressure at manifold, checking pressure, flue draft and air balancing. Kit includes battery, 18" tubing and brass fitting.

- · Display unit: inches of water
- -19.95" to 19.95" water gauge
- Accuracy: ±1.5% FS (±0.3 inches of water)
- 0.05" water column resolution
- Large LCD display
- Automatic off



- · Long battery life
- Made in the USA

DIGITAL PSYCHROMETER



Quickly measure humidity, dry bulb, dew point and wet bulb. No need to whirl a meter or refer to a chart for results.

- °F/°C switchable
- Data hold
- Auto power off
- · Display relative humidity and temperature simultaneously
- Response time of 60 seconds to changes in humidity

Specifications

Temperature range: -4° to 122°F (-20° to 50°C)

Resolution: 0.1°F/°C, 0.1% RH

Operating temperature range: 4° to 122°F

(-20° to 50°C) 0-100% RH Power: 2 AAA batteries

Dimensions: 7" x 1-7/8" x 1"

(178 mm x 48 mm x 25 mm)

Weight: 2.65 oz. (75 g)

Accuracy: Relative humidity functions

(± 3% RH at 25°C)

Temperature ± 1°F (0.6°C)

Sensors: Temperature: thermistor bead

Humidity: polymer film (capacitance)

Update rate: 2-6 seconds depending on function

UPC#	Description
69008	Digital psychrometer

FUEL OIL TEST KIT



Determine pump efficiency, cut-off and suction, as well as analyze or troubleshoot burner efficiency. Kit includes 2" gauge, 30" 0-150 lb. scale and 12" hose with fittings.



UPC#	Description
78020	Complete fuel oil gauge kit
78021	2" Fuel oil gauge only
78023	Carrying case
78011	12" Hose - no valve opener
78024	Fitting set (4 pak)
78025	Adapter for 1/8" NPT
78031	2-1/2" Gauge, scale 30", 0-150 lbs.
78032	2-1/2" Gauge, scale 30", 0-300 lbs.

All gauges are 1/8" NPT.

OIL PUMP VIBRATION ELIMINATOR



Reinforced rubber hose helps eliminate noise and vibration when installed in a heating system.

- 1250 psi (86 bar) minimum burst, 250 psi (17 bar) maximum working pressure
- Operating temperature -20° to 180°F (-28.8° to 82.2°C)
- Made in the USA



UPC#	Length	Description
78012	12"	3/8" Male flare x 1/4" NPT
		Male oil burner connector

TEST LEAD SETS

Set of two leads 3' in length. Clips with red and black insulators each end. 120/240V - AC. 69532 and 69531 use 16-1 wire. 69530 and 69529 use 14-1 wire.



UPC#	Maximum amps	Clip size
69532	5 Amp	Small
69531	10 Amp	Medium
69530	10 Amp	Medium
69529	20 Amp	Large

ADAPTER CORD -TEST CONNECTOR

A 12" lead using number 14-3 wire and Female plug one end. Three large clips other end with red, black and green insulators. 120/240V - AC.



UPC#	Maximum amps	Clip size
69522	15 Amp	Large




GAS PRESSURE TEST KIT



Easier to use than a manometer, this compact kit helps you accurately set manifold pressure for natural or L.P. gas.

- Sensitive diaphragm gauge calibrated in inches of water column and ounces per square inch
- Improved lamination strength of diaphragm (bellows) to brass plate withstands higher over-pressure
- Tube nipple for easy connection to system manifold
- Two gauge ranges available
- Made in the USA



The unique single bellows on brass plate design replaces the double bellows for a stronger seal that better resists over-pressure.

UPC#	Description
78055	Complete test kit – 0-10" W.C.
78056	Barb-fitting gauge – 0-10" W.C.
78057	1/4" NPT Male gauge – 0-10" W.C.
78060	Complete test kit – 0-35" W.C.
78061	Barb-fitting gauge – 0-35" W.C.
78066	1/4" NPT Male gauge – 0-35" W.C.
78062	Hose with nipple
78064	Brass barb-fitting
78065	Rubber nipple
78059	Gauge crystal
78063	Carrying case

2" GAS TEST GAUGE 1/2", 3/4" and 1" pipe



Easy-to-read gauge to test system pressure for leaks in new installations. Pressure drop indicates leakage. 0-30 gauge is in 1/4 lb. increments and 0-15 gauge is in 1/5 lb. increments. Brass threaded bell for leak tight connection.

UPC#	Description
78076	2" Test unit 0-15 lb. gauge 1/2" pipe
78077	2" Test unit 0-15 lb. gauge 3/4" pipe
78080	2" Test unit 0-30 lb. gauge 3/4" pipe
78087	2" Test unit 0-60 lb. gauge 3/4" pipe
78090	2" Test unit 0-100 lb. gauge 3/4" pipe
78078	Gauge 1/4" NPT Male 0-15 lb.
78081	Gauge 1/4" NPT Male 0-30 lb.
78091	Gauge 1/4" NPT Male 0-100 lb.
78079	2" Test unit 0-15 lb. gauge 1" pipe
78085	2" Test unit 0-30 lb. gauge 1" pipe
78095	2" Test unit 0-100 lb. gauge 1" pipe
78096	Schrader fitting 1/8" NPT Male x tire fitting (0.305" - 32)

3-1/2" GAS TEST GAUGE 3/4" and 1" pipe



Larger 3-1/2" gauges are easier to read. Scale in psi and bar. Brass threaded bell for leak tight connection.

UPC#	Description
78084	3-1/2" Test unit 0-30 3/4" pipe
78086	3-1/2" Test unit 0-100 3/4" pipe
78088	3-1/2" Test unit 0-30 1" pipe
78089	3-1/2" Test unit 0-100 1" pipe
49422	Gauge only 3-1/2" test unit 0-60 psi
49421	Gauge only 3-1/2" test unit 0-30 psi
49424	Gauge only 3-1/2" test unit 0-100 psi

LEAK MONITORS AND LEAK DETECTORS





YELLOW JACKET®

AccuProbe™ UV Leak Detector

With electrolyte sensor, UV technology and Smart Alarm™ indicator, this is the only tool you need for fast, easy and certain leak detection



Use the solid electrolyte sensor or UV technology (or both at the same time) to detect the more current and difficult HFC refrigerants such as R-134a, R-404A, R-407 and R-410A, in addition to all HCFC (R-22) refrigerants including SNAP approved hydrocarbon and HFO refrigerants, all with minimal chance of false alarms.

AccuProbe™ UV LEAK DETECTOR

Our solid electrolyte sensor technology reduces heat and gives the sensor longer life than traditional heated anode or heated diode detectors.

3 UV lights fluoresce between 395 and 415 nanometers.

The Smart Alarm™ LED shows how big or small a leak is on a scale of one to nine:

- 1 to 3 less than 0.1 oz./yr.
- 4 to 6 0.1 to 0.5 oz./yr.
- 7 to 9 more than 0.5 oz./yr.

In addition to the Smart Alarm indicator, the AccuProbe UV features low, normal and high sensitivity levels with visual and audible signals.

- If there is no response from the flashing tip or beeping signal at the preset normal sensitivity in the general area of a suspected leak, select high sensitivity
- High sensitivity will detect even low levels that could be missed with other detection systems
- Use low sensitivity as you move the tip over more defined areas of a system



The frequency of flashing from the electrolyte sensor tip increases as you get closer to a leak and refrigerant concentration increases. The

audible alert, which can also be muted, increases in frequency and duration as concentration increases.

- Robust, ergonimic design is easy to use in close areas and extendable into hard-to-reach areas
- Long life, stable sensor
- Instantaneous response time
- Clears in 12 seconds or less after exposure to a 1.75 oz (50g)/yr. leak
- Automatic calibration and reset to ambient
- Low battery indicator
- Microcontroller technology
- SAE J2791 certified, CE marked, EN 14624
- 24-month limited warranty
- Made in the USA



Specifications

Sensitivity:

HFC (R-134a) 0.06 oz. (1.7g)/yr. HCFC (R-22) 0.03 oz. (0.9 g)/yr. HFO (1234yf) 0.15 oz. (4.3 g)/yr.

Heated solid electrolyte sensor: Over 300 hours service life with minimal cleaning and no adjustments

Maintenance required: None Body length: 10.5" (270 mm) Probe length: 17" (430 mm) Weight: 17 oz. (480 g)

Warm up time: 20 seconds or less

Calibration: Automatic
Response time: Instantaneous
Power: 4 AA alkaline batteries,
4.5 hours continuous life
Operating temperature range:

24° to 125°F (-4° to 52°C) Storage temperature range:

-4° to 122°F (-20° to 50°C) **Humidity:** 0 to 95% RH non-condensing

Approvals: SAE J2791, CE marked, EN 14624

UPC#	Description
69336	AccuProbe UV
69337	AccuProbe UV with global power supply (US, EU, UK, AU, NZ)
69338	AccuProbe UV - Japan
Access	sories and parts
69375	A/C Adapter - global power supply (US, EU, UK, AU, NZ) CE and GS approved
69383	Kit – sensor, filters and bottle
69384	Replacement sensor and filter
69385	Sensor filters (5 pak)
69386	Leak sensor bottle
69387	Carrying case with inserts
69388	Battery cover/screw (AccuProbe UV)

ACCUPROBE™ II LEAK DETECTOR



Low, normal and high sensitivity levels with audible signals to quickly and easily pinpoint leaks.



Specifications

Sensitivity: HFC (R-134a) 0.06 oz. (1.7 g)/yr. HCFC (R-22) 0.03 oz. (0.9 g)/yr.

HFO (1234yf) 0.15 oz. (4.3 g)/yr.

Sensor life: Over 300 hours service life with minimal cleaning and no adjustments

Probe length: 17" Weight: 15 oz. Warm up time: 20 seconds or less Power: 4 AA alkaline batteries, 4.5 hours continuous life Approvals: SAE J2791, CE marked, EN 14624

Description
AccuProbe II leak detector
Kit – sensor, filter and bottle
Replacement sensor and filter
Sensor filters (5 pak)
Leak sensor bottle
Carrying case with inserts
Zipper pouch

Tips for detecting system leaks with leak detector:

- 1. Inspect entire A/C system for signs of oil leakage, corrosion cracks or other damage. Follow the system in a continuous path so no potential leaks
- 2. Make sure there is enough refrigerant in the system (about 15% of system capacity or 50 psi min.) to generate pressure to detect leaks.
- 3. Check all service access port fittings. Check seals in caps.
- 4. Move detector probe at 1" per second within 1/4" of suspected leak area.
- 5. Refrigerant is heavier than air so position probe below test point.
- 6. Minimize air movement in area to make it easier to pinpoint the leak.
- 7. Verify an apparent leak by blowing air into suspected leak to clean the area and see if the leak remains.
- 8. When checking for evaporator leaks, check for gas in condensate drain tube.

${ m H_2}$ DETECTOR Detects 5% ${ m H_2}$ in 95% Nitrogen Tracer Gas



Many countries are now adopting laws that ban the use of refrigerants for system testing. The YELLOW JACKET H, was developed for the H₂ (95% nitrogen and 5% hydrogen) tracer gas mixture.

When used with the H₂/nitrogen tracer gas mixture, the YELLOW JACKET H₂ will detect leak rates less than 5 ppm.

- · Long life, stable sensor
- Does not require rechargeable **batteries**
- Automatic calibration and reset to ambient
- Three adjustable sensitivity levels
- · Low battery indicator
- CE Certified
- True mechanical pump
- Two-year warranty
- Made in USA

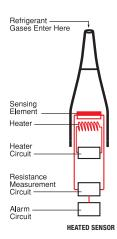
ELECTROLYTE SENSOR OR NEGATIVE CORONA?

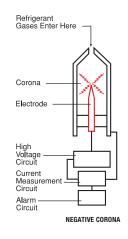
Electrolyte Sensor Leak Detectors

When the electrolyte sensing element is exposed to refrigerant, an electrochemical reaction changes the electrical resistance within the element, causing an alarm. The sensor is refrigerant specific with superior sensitivity to all HFCs and HCFCs, and minimal chance of false alarms. When exposed to large amounts of refrigerant, which could poison other systems, the electrolyte sensor clears quickly and does not need recalibration before reuse.

Negative Corona Leak Detectors

In the sensor of a corona detector, high voltage applied to a pointed electrode creates a corona. When refrigerant breaks the corona arc, the degree of breakage generates the level of the alarm. Sensitivity decreases with exposure to dirt, oils and water. False alarms can be triggered by dust, dirt specks, soap bubbles, humidity, smoke, small variations in the electrode emission, high levels of hydrocarbon vapors and other non-refrigerant variables.





Specifications

Sensitivity: Less than 5 ppm Sensor life: Over 300 hours Response Time: Instantaneous Probe length: 17" Weight: 1.5 lbs. Warm up time: 20 seconds or less Power: 4 AA alkaline batteries, 8 hours continuous life Approvals: EN35422 and EN14624

UPC#	Description
69341	H2 leak detector
69342	Replacement sensor
69343	Carrying case with inserts (grey)

MICRO LED UV LEAK DETECTION KITS AND LAMPS For all A/C systems and lamps



Individual reflectors surround each of five LEDs recessed for protection in the stainless steel head.

- Long life LEDs
- · Constant ON switch
- · Sealing locks out moisture
- AA Alkaline battery included (dispose of batteries via disposal practices in your area)
- Aluminum body

UPC#	Description
69782	395-415 nm wavelength UV LED flashlight
69788*	Micro UV LED and dye kit for auto
69789*	Micro UV LED and dye kit for AC/R
69793	Replacement pouch for LED (for older style with black casing)
69794	Lithium battery (2 pak) (for older style with black casing)

* Not for direct injection into R-410A systems due to high pressure. Bulbs not replaceable

LARGE SYSTEM INJECTORS Systems with up to 32 gallons of lubricant



Self-contained injection system for inducing up to 16 oz. of universal AC/R dye into the largest systems. Add to the lo-side. Easily works on all system pressures to 300 psi, .35 oz. per stroke. Hose included with SealRight end.

- Recommended for R-410A
- Made in the USA



UPC#	Description
69555	Large system injector
77950	Large system injector with coupler

CALIBRATED A/C SCREW INJECTION



This 2 oz. injector is easy to refill and easy to operate. Calibrations are clearly marked on the injector. Connect to A/C lo-side and rotate handle. AC/R and auto models. Maximum port pressure of 250 psi.

UPC#	Description
69729	Universal screw injector (no hose)
69730	1/4" Calibrated A/C screw injector (with hose)
69731	Auto R-134a calibrated A/C screw injector with service coupler
69732	Auto R-134a calibrated A/C screw injector without service coupler
69723	1/4" replacement hose
69724	R-134a replacement hose

UNIVERSAL A/C DYE INJECTORS AND HOSE



Universal A/C dye injectors work in AC/R and auto A/C systems. Four 1/4 oz. applications of dye in each disposable tube make it economical, fast and clean. Hose features back flow check valve.

- Maximum system port pressure of 80 psi
- Not for direct injection into R-410A systems due to high pressure
- Made in the USA



US Patent	#	6,164,3	48

69702 Hose plus 2 injectors for AC/R 69703 Auto R-134a hose, coupling and injectors 69705 Injector hose with SealRight 69706 Auto R-134a injector hose and service coupler

DYE AND OIL INJECTORS



Body and cap are rugged aluminum with an "O" ring seal. 1/4" Male fitting at one end with Schrader, A ball valve for control on other end with a short length of hose. Valve depressor in 1/4" Female end. 600 psi working pressure.

Saves time on many applications:

- Add oil to system
- · Put oil in after changeout
- · Add scanner fluorescent solution
- · Add additives to system
- · Refrigerant sampling
- Recommended for R-410A
- Made in the USA



UPC#	Description
69559	1/4 oz. Oil injector
69560	1/2 oz. Oil injector
69561	2 oz. Oil injector
69562	4 oz. Oil injector
69563	"O" ring 1/4 and 1/2 oz. injector (5 pak)
69564	"O" ring 2 and 4 oz. injector (5 pak)
69722	Replacement hose

UNIVERSAL A/C DISPOSABLE INJECTORS

Universal disposable 1 oz. applicator for fast economical dispensing. Universal dye for all common refrigerants and oils. Two 1/2 oz. applications for regular split systems or four 1/4 oz. applications for small appliances or auto A/C.



- Less costly and faster than many other methods
- · One dye minimizes inventory
- No back-up refrigerant to move dye into system
- · Maximum system port pressure
- · Not for direct injection into R-410A systems due to high pressure
- Made in the USA



Easy to use: connect to system, push in plunger, then disconnect

UPC#	Description
69700	1 oz. (30 ml) Injector (6 pak) (12 residential applications/case)
69721	1 oz. (30 ml) Injector (2 pak) (4 residential applications/package)
69727	1 oz. (30 ml) Injector

UNIVERSAL A/C DYE SOLUTIONS



Universal dye for A/C systems with mineral, alkyl benzene or polyol ester lubricants.

- Field proven and sold worldwide
- Passed thermal stability tests
- One dye for AC/R systems
- Raw material QC assures dye uniformity

UPC#	Description
69711	1/4 oz. (7.5 ml) Universal A/C (24 pak)
69708	1/2 oz. (15 ml) Universal A/C (12 pak)
69709	1 oz. (30 ml) Universal A/C (6 pak)
69710	2 oz. (60 ml) Universal A/C (6 pak)
69712	8 oz. (240 ml) Universal A/C
69713	8 oz. (240 ml) Universal A/C (6 pak)
69803	1 gal. (3.78 L) Universal A/C

Oil/fluid and coolant dyes available on page 75.

DYE APPLICATION AMOUNTS

Application

Small appliance A/C or refrigerant systems Larger systems

System size in lbs. of refrigerant

Up to 4.9 lbs. (2.22 kg) Up to 25 lbs. (11.34 kg) Above 25 lbs. (11.34 kg)

Universal dye amount

0.25 oz. (7.5 ml) 0.5 oz. (15 ml) 0.5 oz. (15 ml) per gallon of oil

Not recommended for systems with internal temperatures below -40°F. Compatible with mineral, alkylbenzene, ester and PAG oil systems.

FLUORESCENT SCANNER SOLUTIONS

Technology to match refrigerant and system volume





Different concentrations of fluorescent solutions are available to match the refrigerant volume in a system.

- Operating temperature is -40°F for all solutions and -100°F for alkylbenzene systems
- When working on split systems, use solution 3 even if system has 10 lbs. or less of gas

69621



- 01 Systems with up to 2.9 lbs. gas
- 1 Systems with 1 to 4.9 lbs. gas
- 2 Systems with 5 to 9.9 lbs. gas
- 3 Systems with 10 to 25 lbs. gas
- 4 Large systems use 1/4 oz. per gallon of oil in system

	Self-	-infusing	injector		
Solution concern	System size	Mineral oil system	Ester oil system	Alkylbenzene system	PAG oil
01 (0.03 oz.)	up to 2.9 lbs.	69610	69620	69600	69590
1 (0.5 oz.)	up to 4.9 lbs.	69611	69621	69601	
2 (0.5 oz.)	up to 9.9 lbs.	69612	69622	69602	
3 (0.5 oz.)*	up to 25 lbs.	69613	69623	69603	
4 (2 oz.)	Large**				
4 (16 oz.)	Large**				


Use on all split systems.
* Only bottles are available for systems with over 75 lbs. of refrigerant.

Disposable pre-filled tubes

For large systems add 1/4 oz. #4 solution per gallon of oil.

Injectors sold as 6 paks.

#4 solution sold as individual



FLUORESCENT SOLUTIONS

For non-refrigerant applications



The oil and fluid dve solution is for finding leaks in oilbased applications. Use 1 oz. per 2 gallons of oil.

- Pin point leaks in milling machines and hydraulic systems such as cherry pickers
- · Find seal and gasket leaks in engines, compressors and transmissions
- Locate leaks in gasoline or diesel fuel equipment, offset printing presses, injection-molding machines, locomotive engine oil coolers and oil-cooled chillers

H₂O (water) solution glows blue at leak sources in large closed-loop water systems. Use one pint per 1,000 gallons of water.

· Detect leaks in storage tanks and other high volume containers, as well as

asociated piping, valves condensers, sprinker systems, pumps, etc.

- Detect water leakage in any enclosed circulatory system or static system that can be pressurized or agitated
- Made in the USA



UPC#	Description
69733	1 oz. (30 ml) Oil and fluid dye (6 pak)
69734	1 oz. (30 ml) Oil and fluid dye (24 pak)
69735	8 oz. (240 ml) Oil and fluid dye

YELLOW JACKET solutions meet or exceed applicable **ASHRAE and ANSI tests** and SAE standard J2297 for R-134a UV leak detection.

COMBUSTIBLE GAS DETECTOR With ultra-sensitive, long life sensor



Detects all hydrocarbon and other combustible gases including propane, methane, butane, industrial solvents and more.

Unit is preset at normal sensitivity, but you can switch to high or low. Slow beeping indicates that unit is warmed up. Frequency increases when a leak is detected until an alarm sounds when moving into high gas concentration. The Smart Alarm™ LED indicates leak size.

If no leak is detected in a suspected area, select high sensitivity. This will detect even low levels in the area. Move the tip over more defined areas, and you will be alerted when the tip encounters the concentration at the leak source.

- Ultra-sensitive sensor detects less than 15 ppm methane and better than 12 ppm for propane. Performs equally well on a complete list of detectable gases including acetylene, butane and isobutane
- · Automatic calibration and zeroing
- Sensor replacable after full service life
- Smart Alarm LED shows how big or small a leak is on a scale of one to 9.
- 24-month limited warranty (12-month warranty on sensor)
- Made in USA

CLEANERS



Scan-off UV Cleaner

Water-based biodegradable spray cleans scanner solution from system.

Natural Degreaser

Heavy duty biodegradable degreaser removes scanner solution from system.

Hand Cleaner

Cleans solution from hands.

UPC#	Description
69698	19 oz. Natural degreaser #01020
69699	16 oz. Hand cleaner
69696	8 oz. Scan-off solution
69697	8 oz. Scan-off solution (12 pak)

APPLICATIONS:

- Internal gas lines/pipes
- Propane filling stations
- · Gas heaters
- Combustion appliances
- Hydrocarbon refrigerant
- Heat exchangers • Marine bilges
- Manholes
- Air quality
- Arson residue (accelerants)

Specifications

Warm up time: 25 seconds

Power battery: 4 AA alkaline batteries,

20 hours continuous life Probe length: 17" (43.17 cm) Sensor life: 500 hours Body length: 10.5" (26.67 cm) Weight: 16 oz. (0.45kg)

Operating temperature range: 32° to 110°F

(0° to 43°C)

UPC#	Description
69371	Replacement sensor
69372	Replacement sensor cover
69373	Combustible gas detector with case
69387	Carrying case – blow molded
69379	Battery cover and screw (2003-2011)
69347	Battery cover and screw (2011)

AND DELECTORS

SENSOR FOR LEAK MONITORING SYSTEMS



Semi-conductor technology makes YELLOW JACKET monitoring systems an attractive alternative to electrochemical or infrared systems.

- Factory calibrated for R-404A (call factory for other refrigerants)
- Sensors mount to any flat vertical surface
- For point detection, mount sensor(s) near the most likely leak source
- For perimeter detection, sensors surround the potential leak area
- Operating temperature range of -20 to 122°F (-29 to 50°C)
- Refrigerant sensors for most common CFCs, HFCs and HCFCs, plus R-134a, R-404A, R-410A and R-407C
- Should not be used with refrigerants that have an Occupational Exposure Limit of less than 300ppm

Specifications

Relays: Dry contact switch; 10 amp at 120/250V max **Sensor:** 4.3" x 2.2" x 0.9" (109 mm x 56 mm x 23 mm)

Sensors can be hard wired up to 200' from controller

Power LED: Green

Sensor cable: Use 4 conductor, unshielded cable, 22 AWG or larger*

(0.25" O.D. maximum)

Power: 120V/60 Hz or 230V/50-60 Hz

Operation: Constant power-on and fault monitoring

Reset: On two level unit, automatic on low level; manual on high level

*Check your local building code for additional requirements specific to your application.

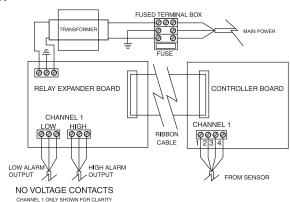
UPC#	Description
68091	120V Refrigerant sensor for two level monitor
68099	120V Monitor key switch set

RELAY EXPANDER BOX



Enables the four or six sensor controller to individualize response to each sensor, e.g. sensor one is set to activate a fan and auto dialer while other sensors activate different response systems. If sensor one detects a leak, only its corresponding systems are activated. The other sensors remain in monitoring mode and will respond individually if a leak is detected in their specific area.

Typical Installation



UPC# 120V	Description
68028	Four sensor expander box (ribbon cable connector)
68029	Six sensor expander box (ribbon cable connector)

INTEGRATED AREA MONITOR



Sensor and controller are combined into a single, compact unit that can be hard wired into any outlet or power supply to detect leaks in the area.

The unit emits a continuous siren and constant red LED illumination at about 1000 ppm. This early warning allows time to find the leak while refrigerant concentration is still low. With adjustable delay, the monitor waits up to 15 minutes to avoid false alarms before signaling. Siren can be switched off.


Two voltage-free relays can activate ventilation or remote alarms, or report to control systems. The monitor can also be connected to dedicated 16-unit panel (indefinitely expandable by connecting control panels).

- 3.4" x 5.8" x 2.4" (86 mm x 147 mm x 61 mm)
- For use in living spaces, marine and mechanical rooms

UPC#	Description
68050	Integrated area monitor 115V
68051	Integrated area monitor 220/240V
68052	Control panel 115V
68053	Control panel 220/240V

SYSTEM TOOLS







DELUXE 45° FLARING TOOL



- Designed with the new R-410A system requirements in mind
- Self-centering yoke grips without marring or constricting tube
- · Automatic tube height gauge for correct tubing height
- Multi-faceted burnishing cone produces a burnished flare seat for a positive seal
- Easy-to-use with four basic steps
- Made in the USA



Note: To improve grip on copper, all moving parts including the wing nut threads, wing nut mating threads and feed screw threads must be oiled regularly. Failure to do so may result in tubing slippage, undersize flares and damage to the tool.



1. With cone up, open the two dies of the clamping yoke



2. Select sizes on underside of dies to match tubing



3. Insert tubing until it touches the height gauge



4. Turn the feed screw to flare the tubing

UPC#	Description
60278	Deluxe flaring tool for 1/8" to 3/4" O.D.
60214	Replacement wing nut
60268	Replacement grip
60269	Wing nut and bolt
60273	Burnishing cone and pin
60274	Yoke assembly

R-410A Flare Diameters


- Installation instructions for systems using R-410A vary between manufacturers with respect to 45° flares. Some require the larger flares produced by the Deluxe 45° Flaring Tool (60278) while others prefer the rolled flare produced by the eccentric cone flaring tool
- Instead of the standard 1/4" (7/16-20 thread, 1/4" O.D.) fitting for air conditioning systems, some manufacturers are moving to 5/16" (1/2-20 thread, 5/16" O.D.) to differentiate fittings and avoid misconnections. These fittings can often be found on mini split systems

Maximum Diameter of Flare Cone (Average)

Flare size	SAE spec produced by most flaring tools	Some R-410A mfgr. specs produced by 60278
1/8"	0.181"	*
3/16"	0.248"	*
1/4"	0.327"	0.358"
5/16"	0.406"	*
3/8"	0.488"	0.520"
1/2"	0.622"	0.654"
5/8"	0.748"	0.776"
3/4"	0.917"	0.945"

* These tube sizes are not used by some R-410A equipment manufacturers. The Deluxe Flaring Tool 60278 adopts the SAE standard for these sizes.

ECCENTRIC CONE FLARING TOOL



Off-center hardened steel cone with 45° flare produces a rolling action for uniform flare walls without galling in 3/16" to 3/4" O.D. tubing.

- Large feed screw handle for smooth turning with little effort
- Black oxide-finished steel flaring bars are heat-treated for durability and secure grip on tubing
- Recommended for soft materials such as copper and aluminum
- Built-in clutch release to prevent over-torquing

UPC#	Description
60295	Flaring tool with eccentric cone for 3/16" to 3/4" O.D.

NSTRUMENTS

45° FLARING TOOLS 3/16" to 1-1/8"



- 60210 heavy-duty is designed for tight spaces
- 60230 heavy-duty flares on tubing up to 3/4"
- 60290 large is designed to flare on tubing up to 1-1/8"
- Hardened steel flaring bar to resist tube slippage
- Forged steel yoke that slips over bar and locks with a turn
- Precision threaded feed screw and long handle
- Chrome finish





UPC#	Description
60210	Heavy-duty flaring tool for 3/16," 1/4," 5/16," 3/8," 7/16," 1/2," 5/8" O.D.
60212	Flaring bar only for 60210
60230	Heavy-duty flaring tool for 1/2," 5/8," 3/4" O.D.
60232	Flaring bar only for 60230
60213	Yoke for 60210 up to 5/8" flare
60214	Wing nut
60233	Yoke for 60230 up to 3/4" flare
60290	Large flaring tool for 3/4, 7/8, 1, 1-1/8 O.D.
60293	Flaring yoke for 60290
60292	Flaring bar for 60290

The only replaceable parts are those listed above.

FLARE/BURNISH TOOL



Multi-faceted cone rolls a precise flare and simultaneously burnishes it on brass, copper and aluminum.

UPC#	Description
60270	Flare/burnish tool for 3/16" to 5/8" O.D.
60271	Flare yoke only for 60270
60272	Flaring bar for 60270

The only replaceable parts are those listed above

UNIVERSAL 45° FLARE/BURNISH TOOL



Universal designed bar will hold all inch and metric size tubing up to 5/8" (16 mm).

- Flare bar is compact and easy to use in tight spaces
- Multi-faceted cone rolls out precise 45° flare and burnishes simultaneously
- Flare is formed above flare bar

UPC#	Description
60275	Universal flaring tool for 3/16" to 5/8" O.D.
60276	Flaring bar only for 60275
60277	Flaring yoke only for 60275

The only replaceable parts are those listed above.

LIGHTWEIGHT SWAGE/FLARE KIT



The aluminum body and bar makes this half the weight of traditional steel designs.

- Six quick-change positions for flaring soft copper and aluminum tube
- The chrome finish of the swaging pin allows for an easy flare operation
- Strong aluminum bars each hole flare tested more than 1000 times.
- Swage pin sizes are molded into the case for easy organization
- Quick connect on yoke saves time during pin/cone changing
- Built-in slide gauge to easily meet desired flare sizes without the guesswork.
- One yoke for both flaring and swaging
- Blow-molded carrying case included

UPC#	Kit Swaging/Flaring Sizes			
60430	Inches: 6 positions for 1/4, 5/16, 3/8, 1/2, 5/8 and 3/4" O.D. tube			
60431	Inches: 6 positions for 1/4, 5/16, 3/8, 1/2, 5/8 and 3/4" O.D. tube			
	Metric: 6 positions for 6, 8, 10, 12, 16 and 18 MM O.D. tube; hex			
	wrench included			
UPC#	Replacement Parts			
60428	Replacement case for 60430/60431			
60432	Lightweight 60430/60431 bar, inch			
60433	Lightweight 60431 bar, metric			
60434	Replacement yoke for 60430/60431			
60435	6 mm swage pin for 60431			
60436	8 mm swage pin for 60431			
60471	10 mm swage pin for 60431			
60437	12 mm swage pin for 60431			
60438	16 mm swage pin for 60431			
60451	18 mm swage pin for 60431			
60452	Flaring cone for 60430/60431			
60472	1/4" swage pin for 60430			
60473	5/16" swage pin for 60430			
60474	3/8" swage pin for 60430			
60477	1/2" swage pin for 60430			
60478	5/8" swage pin for 60430			
60479	3/4" swage pin for 60430			

SWAGING AND 45° FLARING TOOL 1/2" to 1-1/8" 0.D.



 60453 mid-size swages and flares for 1/2", 5/8" and 3/4" O.D. tubing



 60455 large-size swages and flares for 3/4", 7/8" and 1-1/8" O.D. tubing

UPC#	Description			
UPC#	Description			
60453	Swage/flare kit complete for 1/2" to 3/4" O.D.			
60446	1/2" Swage adapter			
60447	5/8" Swage adapter			
60448	3/4" Swage adapter			
60449	Flare cone 1/2" to 3/4"			
60443	Complete yoke for 60440/60453			
60232	Flare bar 1/2" to 3/4" O.D.			
60455	Large swage/flare kit complete 3/4" to 1-1/8" O.D.			
60457	7/8" Swage adapter			
60458	1-1/8" Swage adapter			
60459	Flare cone 3/4" to 1-1/8"			
60456	Complete yoke for 60455			
60292	Flare bar 3/4" to 1-1/8" O.D.			
60441	Handle screw assembly			
60442	"C" clip and nut			

SWAGING AND 45° FLARING TOOL 3/16" to 3/4" 0.D.



This combination tool both flares and swages soft or annealed copper and similar materials.

- Six hardened and plated alloy steel adapters are interchangeable to convert sizes and functions
- Slip-on self-centering steel yoke has a feed screw with extra long handle
- Deeply knurled adapters
- Flaring bars are hardened and chrome plated for durability
- Kit comes complete with six swage adapters, flaring cone, two flaring bars, yoke and a deluxe case



UPC#	Description			
60440	Swage/flare kit complete for 3/16" to 3/4" O.D.			
60450	Case only			
60451	Case insert only			
60444	3/16" and 3/8" Adapter			
60439	1/4" Adapter			
60445	5/16" Adapter			
60446	1/2" Swage adapter			
60447	5/8" Swage adapter			
60448	3/4" Swage adapter			
60449	Flare cone for 3/8" to 3/4" - 45° adapter			
60442	"C" clip and nut			
60441	Handle/feed screw			
60443	Complete yoke 60440/60453			
60212	Flare bar for 3/16" to 5/8" O.D.			
60232	Flare bar for 1/2" to 3/4" O.D.			

FLARING/CUTTING KITS



A wide variety of heavy-duty tool kits for flaring 3/16" to 3/4" O. D.

60260



60240

UPC#	Description	
60240	Full range 45° flaring kit for 3/16" to 3/4" O.D. with yoke, two bars, case, instructions	
60230	45° Flaring tool only for 1/2" to 3/4" O.D.	
60250	45° Flaring/cutting kit for 3/16" to 5/8" O.D. with 60210 flaring tool, 60101 cutter, case, instructions	
60260	Full range 45° flaring/cutting kit for 3/16" to 3/4" O.D. same as 60240 with 60101 cutter, case, instructions	

ELECTRIC/MANUAL LIGHTWEIGHT FLARING TOOL



UPC#	Kit Swaging/Flaring Sizes
60241	Inches: 6 positions for 1/4, 5/16, 3/8, 1/2, 5/8 and 3/4" O.D. tube
60242	Metric: 6 positions for 6, 8, 10, 12, 16 and 18 MM O.D. tube
UPC#	Replacement Parts
60433	Lightweight 60431 bar, metric
60434	Replacement yoke for 60430/60431
60243	Replacement side handle for 60241/60242
60244	Replacement top handle for 60241/60242

For super fast flaring, remove the top handle and replace with an electric drill bit.

- For use with electric/power drill (with torque adjusted function only.
- Handle included for for manual flaring.
- Side handle locks movement of the yoke assembly during flaring.
- The hardened, polished eccentric cone of with 45° flare produces a rolling action for uniform flare walls without galling in 1/4" to 3/4" O.D. tubing.
- Built-in clutch release to prevent over-torquing.

TUBING EXPANDER/SWAGER For 5/16" to 1-5/8" O.D.







With long handles for comfortable leverage, easily expand 5/16" to 1-1/8" O.D. soft copper and aluminum tubing in seconds. Select from nine expander heads to attach to the front of the handles.

- Precise swaging on the job
- Re-round deformed tubes and fittings
- Salvage shorts and scrap to make couplings
- Handles, tapered expanding pin, and other moving surfaces heat treated for durability
- Use on 0.063" wall soft copper and aluminum to 1-5/8" O.D. (anneal hard copper prior to use)
- Use on 0.047" wall soft steel to 7/8" O.D.
- Kit includes six expander heads; three optional sizes sold separately

Sets in case		
UPC#	Description	
60407	Expander kit with handles; heads for 3/8", 1/2", 5/8", 3/4", 7/8", 1-1/8" tubing O.D.; deburring tool, carrying case, instructions	
60412	Expander handles	
60405	Nut and bolt	
60410	Expander handle hinge bolt (9 mm)	
60411	Blue case	
60427	Steel roller	
60429	Drive pin	

Expand	Expander heads				
UPC#	Description	Maximum wall thickness	Swage depth	Segment stretch	
60413*	5/16" Expander head	0.039"	0.24"	_	
60414	3/8" Expander head	0.039"	0.35"	0.06"	
60415	1/2" Expander head	0.047"	0.43"	0.06"	
60416	5/8" Expander head	0.047"	0.57"	0.06"	
60417	3/4" Expander head	0.047"	0.59"	0.06"	
60418	7/8" Expander head	0.047"	0.71"	0.06"	
60420	1-1/8" Expander head	0.063"	0.77"	0.90"	
60422*	1-3/8" Expander head	0.063"	0.77"	0.90"	
60424*	1-5/8" Expander head	0.063"	0.77"	0.90"	

^{*} Optional sizes sold separately.

PUNCH-TYPE SWAGING TOOL



- Expands one end of copper tubing for connecting same size tubes
- Heat-treated and plated alloy steel
- Made in the USA

Swaging sets		
UPC#	Description	
60475	Set – 4 piece in pouch for 1/4", 3/8", 1/2" and 5/8"	
60476	Set – 5 piece in pouch for 1/4", 5/16", 3/8", 1/2" and 5/8"	
60461	Set with clamping bar and 6 punches 3/16" to 5/8"	
60462	Clamping bar only	



Single tools			
UPC#	Description		
60460	Multi-swage punch, 6 sizes 3/16" to 5/8"		
60463	3/16" O.D. punch		
60464	1/4" O.D. punch		
60465	5/16" O.D. punch		
60466	3/8" O.D. punch		
60467	1/2" O.D. punch		
60468	5/8" O.D. punch		
60469	3/4" O.D. punch		
60470	7/8" O.D. punch		

HYDRAULIC TUBE EXPANDER KIT

- Hydraulic power
- Eliminates fittings





- · Lightweight and portable
- Easy one-hand operation

UPC#	Description
60493	Deluxe hydraulic expander kit: heads for 3/8", 1/2", 5/8", 3/4", 7/8", 1-1/8", 1-3/8" and 1-5/8" tubing O.D.; small cutter, tube reamer, carrying case and instructions
60497	Hydraulic expander kit: heads for 3/8", 1/2", 5/8", 3/4", 7/8", 1-1/8"; carrying case and instructions
60495	Replacement expander pin 3/8" to 1-5/8"
60498	Replacement case
60499	Replacement grease tube
60413-24	Replacement expander heads (see above)

RATCHET HAND TUBE BENDER







Easy one hand bending of 1/4" to 7/8" soft copper and soft aluminum. Hard copper must be annealed before bending.

- Quick change bending mandrels and shoes
- Trouble free ratchet mechanism
- Index marks to locate bends
- Complete tube bender kit includes all items required to bend 1/4", 5/16", 3/8", 1/2", 5/8", 3/4" and 7/8" tubing



UPC#	Bending radius Description			
60331	_	Complete kit		
60325	_	60331 kit and 60342 bending mandrel kit		
60326	1"	1/4" O.D. bending mandrel		
60327	7/8"	5/16" O.D. bending mandrel		
60332	1-3/16"	3/8" O.D. bending mandrel		
60333	1-3/8"	1/2" O.D. bending mandrel		
60334	1-15/16"	5/8" O.D. bending mandrel		
60335	2-13/16"	3/4" O.D. bending mandrel		
60336	3-3/8"	7/8" O.D. bending mandrel		
60329	_	Crossbar assembly complete - 3/4" to 7/8"		
60330	 Crossbar assembly complete - 1/4" to 5/8" 			
60338	_	 Plastic carrying case 		
60339	_	Ratchet body		
60342	_	 Reverse bending mandrel 		
UPC#	Replacement parts for 60331			
60101	Small cutte	Small cutter for 1/8" to 1-1/8" O.D.		
60161	Tube reame	er for 1/16" to 1-3/8" O.D.		
60328	Lever screv	v (20)*		
60339	Ratchet bo	dy (10)*		
60340	Ratchet bar	Ratchet bar (9)* and catch bolt (14)*		
60344	Catch pin (Catch pin (13)* and spring (15)*		
60345	Catch lever (16)*			
60346	Flat spring (17)*			
60347	Feed lever (19)*			
60348	Wing nut so	crew (8, 11)*		
60349	Tension spring (18)*			
* Decignates the call out number for the parts diagram on the 60221 instruction short				

 $^{^{\}star}$ Designates the call-out number for the parts diagram on the 60331 instruction chart.

FULL RANGE HEAVY DUTY TUBE BENDERS For 1/4" to 7/8" radius



Make fast bends on almost every size of soft copper, brass, aluminum, steel and soft stainless steel tubing to 180°.

60390 is a compact three-in-one bender for 1/4," 5/16" and 3/8" O.D. tubing. Calibrated markings for bends up to 180° help you duplicate angles.

Conforms to Fed. Spec. GGG-B-191-a Type III, Class 2.

UPC#	Bending radius	Description
60390	15/16"	1/4", 5/16", 3/8" 3-in-1 Tube bender
60373	9/16"	1/4" Tube bender
60374	11/16"	5/16" Tube bender
60375	15/16"	3/8" Tube bender
60377	1-1/2"	1/2" Tube bender
60378	2-1/4"	5/8" Tube bender
60379	3"	3/4" Tube bender
60380	3-1/4"	7/8" Tube bender

SPRING TUBE BENDER For 1/4" to 7/8"





Spring benders slip over soft copper and aluminum tubing during bending to help prevent tube collapse.

- Silver-plated finish
- Conforms to Fed. Spec. GGG-B-191-a Type IV

UPC#	Description
60354	1/4" O.D. bending spring
60355	5/16" O.D. bending spring
60356	3/8" O.D. bending spring
60357	7/16" O.D. bending spring
60358	1/2" O.D. bending spring
60359	5/8" O.D. bending spring
60360	3/4" O.D. bending spring
60361	7/8" O.D. bending spring
60351	Set-6 sizes-1/4", 5/16", 3/8", 7/16", 1/2" and 5/8" O.D.
60352	Set-4 sizes-1/4", 3/8", 1/2" and 5/8" O.D.
60353	Set-4 sizes-1/2", 5/8", 3/4" and 7/8" O.D.

MINI-SPLIT TOOL KIT



The YELLOW JACKET Mini-Split Tool Kit addresses many of the special requirements found in mini-split installation manuals.

- R-410A service tools
- Takes the guesswork out of finding the right tool for the job
- Meet manufacturers' specifications on mini-split installations and repairs
- 60991 for domestic and 60992 for international service technicians

Each kit includes:

Heat Pump Manifold

Designed to handle all mini-split refrigerants and pressures (including heating modes) (R-410A only on 60992)

60" PLUS II Hoses

Rated for 400 psi (276 bar) minimum burst and 800 psi (55 bar) maximum working pressure.

- 60991 (RYB) 1/4" with 1/4" flare fittings
- 60992 1/4" with 1/4" flare flare fittings (Y), 1/4" x 5/16" (R&B) and; (Red) 1/4" Female flare on manifold connection and 1/4" female flare on angled service end.
- Eccentric Cone Flare Tool

Creates high quality flares for 3/16" to 3/4" O.D. tubing

Hex Key Set

Mini-Split Hex Keys - 5/32", 3/16", 5mm and 6mm

- Vacuum/Charge Valve with Side Port
 - 60991: 5/16"x1/4"x1/4" (18986)
 - · 60992: 5/16"x5/16"x5/16" (18985)
- 45° R-410A Coupler 5/16" Female Quick Coupler x 1/4" Male Flare (60992 only)
- Tube Cutter and Deburring Tool
- Adjustable Torque Wrench
 - · 60652 Eight head Kit includes: 60991: 16, 17, 21, 22, 24, 26, 27 and 29 mm flare nuts
 - · 60650 Six head kit includes: 60992: 17, 22, 24, 26, 27 and 29 mm flare nuts
- 16" Tool Bag

Durable nylon bag with strap and over 25 pockets

UPC#	Description
60991	Mini-Split tool kit with tool bag
	(R-22/407C/410A Heat pump manifold)
60992	Mini-Split tool kit with tool bag (R-410A Heat pump manifold)
60990	16" Tool bag

PRECISION TORQUE WRENCH



Designed to accommodate the full range of ductless mini-split flare nut sizes and torque requirements.

Easier-to-use and more adjustable than other flare nut torque wrenches on the market.

Precision torque wrench for exact tightening to 10-80 N-M or 7.4-59 ft. lb.

- · Adjustable in Newton-meters and foot-pound.
- Six interchangeable open end adapters.

60650 (6 Heads): Sizes: 17, 22, 24, 26, 27 & 29 mm 60652 (8 Heads): Sizes: 16, 17, 21, 22, 24, 26, 27 & 29 mm

- The N-M and foot-pound (FT-LB) scales are marked on the barrel of the wrench for easy and permanent reference.
- The micrometer-type sleeve is easy to read and allows accurate pre-set torque values to be set. When the set torque is reached, the wrench produces an audible click and a slight, safe release of tension to prevent over tightening.
- This product has been designed to be tough, durable and easy to use. It comes supplied in a blow-molded storage and carry case.
- Accurate within 4% when measured per BSEN 26789 & ISO 6789 & ASME BI07.14M & DIN3122 regardless of the open end adapter head used.



The N-M and foot-pound (FT-LB) scales are marked on the barrel of the wrench for easy and permanent reference.

UPC#	Description
60650	Torque wrench kit - 6 heads
60652	Torque wrench kit - 8 heads

SERVICE WRENCHES



Standard reversible ratchet wrench with square openings: 1/4" and 3/16" at one end; 3/8" and 5/16" at other end.



Heavy-duty features a heavier handle and larger gear. Stronger gear teeth are combined with strong reversing mechanism for long service life.

Square opening 3/16" and 1/4" at one end; 3/8" and 5/16" at other end.



Knuckle saver design for convenience in tight areas. Square opening 1/4" and 3/16" one end; 3/8" and 5/16" at other.



Reversible wrench for **larger service valves**. 3/8" square one end; 1/2" square at other.



7" heavy-duty reversible ratchet wrench with hex openings 1/2" and 9/16" at one end; square 3/16" and 1/4" at other end.

Service wrenches	
UPC#	Description
60613	Straight service wrench
60618	Heavy-duty service wrench
60616	Off-set service wrench
60615	Refrigeration wrench for large valves
60612	7" Heavy-duty wrench
60003	60613 (50 pak)
60006	60616 (50 pak)
60008	60618 (42 pak)

CAUTION: Do not use cheater bars.

SERVICE WRENCH AND ADAPTER

Combination service wrench and hex adapter for accessing liquid and suction based valves on residential and commercial units up to 7.5 tons. Heat-treated hex works for 3/16" and 5/16" hex valves. Black oxide plated. New adapter for some York and Coleman units.





UPC#	Description
60609	Hex key adapter
60610	60613 service wrench and 60609 adapter
60638	Shorter 3/16" and 5/16" hex key adapter

KNUCKLE-SAVER™ HEX WRENCH SETS

Three-piece or five-piece



The offset design saves knuckles in tight places.

Accurately sized and broached ends for correct fit

- Heat-treated critical wear parts for long life
- · Finger control reversing
- · Chrome plated for durability
- Made in the USA



SPORLAN VALVE WRENCH



Spanner end tightens packing nut around super heat adjustment stem. 1/8" square end adjusts Sporlan solenoid valves with manual lift stems as on Series B6 and E6 through MA 50. Also 3/16" square at same end for expansion valves.

UPC#	Description
60617	Sporlan valve wrench



TUBE DEBURRING TOOL

For fast deburring, rotate blade.





UPC#	Description
60163	Deburring tool with spare blades
60164	Replacement blade for 60163
60165	Economy deburr for 60139 tube cutter
60166	Economy deburr for 60146 tube cutter

TUBE REAMER/BURR REMOVER

Steel blades remove inner and outer burrs.



UPC#	Description
60161	Tube reamer - 1/16" up to 1-3/8" O.D.

PREMIUM TUBE CUTTERS





Snare blade stored in handle

Enclosed precision feed mechanism for easy, smooth cutting.

- · Wide rollers with flare cut-off groove for convenience. Ground surface for easy rolling
- · Wheel retracts into cutter body to save 1" in cutting radius
- · Textured finish is easy to grip and hold
- · Alloy steel wheels have a sharper cutting wheel edge for less burr on copper, aluminum and mild steel tubing
- · Wheels are pinned to rotate in either direction without the screw backing out
- · Corrosion-resistant finish on lightweight aluminum frame

- · Fold away steel reamer with turned cutting edge for deburring
- · Flare cut-off groove for quickly removing damaged flare
- · Small and large sizes available
- Conforms to Fed. Spec. GGG-C-771-d, 1-31, 64. Type II, Class 1.

CONSTRICTOR/CUTTER

Cutter modified with blunt wheel to roll down the tube O.D.



UPC#	Description
60101	Small cutter* for 1/8" to 1-1/8" O.D.
60102	Large cutter* for 1/4" to 1-5/8" O.D.
60103	Constrictor/cutter for 1/4" to 1-1/8" O.D.

Spare parts listed on page 88.

HEAVY DUTY MINI-CUTTERS



Mini-cutters are compact yet easy to grip and feature large rollers and flare cut-off groove.

Mini-cutter 60121 for heavy-duty cutting from 1/4" to 7/8" O.D.

Small Mini 60160 cuts 1/8" to 5/8" with a turning radius of only 1-3/16".

Big Mini 60142 cuts from 1/4" to 1-1/8" O.D.



turning radius for 60160



UPC#	Description
60160	Small Mini for 1/8" to 5/8" O.D.
60121	Mini-cutter for 1/4" to 7/8" O.D.
60142	Big Mini for 1/4" to 1-1/8" ○ D

Spare parts listed on page 88.



- "I beam" design uses aluminum alloy for both strength and light weight
- Wide body has long rollers to hold tubing and includes a flare cut-off groove
- Contoured handle for easy gripping also holds spare cutter wheel
- Separate deburr tool slides into cutter body

UPC#	Description
60139	Tube cutter for 3/8" to 2-5/8" O.D.
60146	Large tube cutter for 2" to 5-1/8" O.D.
60165	Replacement deburr tool for 60139
60166	Replacement deburr tool for 60146
60136	Individual/Retainer screw
60172	Handle screw for 60139
60173	Handle and screw for 60139
60174	Spring for 60139

PIPE CUTTER For black iron



UPC#	Description
60131	6 lb. pipe cutter for 1/8" to 2" pipe
60132	Pipe cutter wheel for 60131

Cuts black iron pipe more cleanly and quickly than other types of cutters. Cast iron body holds heat-treated steel cutter wheel.

- Fine pitch threads assure easy cuts on black pipe
- · Large rollers for clean right angle cuts

HEAVY DUTY PIPE WRENCH

UPC#	Description
60641	8 in. pipe wrench
60642	10 in. pipe wrench
60644	14 in. pipe wrench
60645	18 in. pipe wrench
60646	24 in. pipe wrench



Designed for strength and durability with maleable iron construction. Instant grip and release jaws are heat treated and non-replaceable.

PVC AND POLYETHYLENE PIPE CUTTER



- Easy ratchet action and unique hooked tube-gripping jaws give an easy and clean cut
- Steel alloy blade is replaceable, repairable and heat-treated for long life


UPC#	Description
60190	PVC pipe cutter up through 3/4"
60191	PVC pipe cutter up through 1-1/4"
60152	PVC pipe cutter up through 2-1/8"
60193	Replacement blade for 60190
60194	Replacement blade for 60191
60155	Replacement blade for 60152

CAPILLARY CUTTER



Cleanly cut capillary tubing without flattening or constricting tubing.

UPC#	Description
60195	Capillary cutter



TIPS FOR CUTTING

Cutters are designed for different applications and materials, and must be used properly for optimum performance.

- Tubing cutters are designed for softer thinner-wall materials such as copper, aluminum and brass. The wheel is designed very specifically with a sharp edge for quick cutting
- Black iron pipe cutters are larger in size and use fine pitch threads and large rollers for clean right-angle cuts

To ensure lasting tool performance, use the correct cutters for copper and pipe cutters for black iron pipe.

JPC#	Qty	Pkg*	UPC#	Qty	Pkg*	Description	Cutter
0098	1	В	60099	10	В	Cutter wheels for stainless	60101, 60102, 60103
0079	1	В	60097	5	В	Pin and clip for wheel	60101, 60102, 60103
_	_	_	60094	5	В	Clip only for pins above	60101, 60102, 60103, 6012
0093	1	В	_	_	_	Package one each wheel, pin, clip	60101, 60102, 60103
0100	1	В	60107	10	В	Cutter wheels for copper	60101, 60102, 60103, 6016
0106	1	В	60117	10	В	Constrictor wheels	60101, 60102, 60103
0077	1	В	60095	5	В	Reamer screw and washer	60101, 60102, 60103
0078	1	В	60096	5	В	Reamer	60101, 60102, 60103
0108	1	В	60129	5	В	Screw for knob	60101, 60102, 60103
0074	1	В	60075	5	В	Screw for cutter wheel	60121
0072	1	В	60073	10	В	Cutter wheels	60121
0800	1	В	60125	5	В	Screw for cutter wheel	60121, 60123
0120*	1	В	60116*	20	В	Cutter wheels	60121, 60142
0144	1	В	60143	5	В	Cutter blade pin and clip	60142
0124	1	В	60115	10	В	Cutter wheels	60139
0136	1	_	60140	5	_	Screw/retainer	60139
0172	1	В	_	_	_	Screw for handle	60139
0174	1	В	_	_	_	Spring for shaft	60139
0165	1	_	_	_	_	Replacement deburr tool	60139
0147	1	В	60148	5	В	Cutter wheels	60146
0141	1	В	60149	5	В	Screws for cutter wheels	60146
0166	1	_	_	_	_	Replacement deburr tool	60146
0110	1	В	60088	10	В	Cutter wheel	60122 and 60160
0081	1	В	60085	10	В	Screw	60122 and 60160
0110	1	В	60088	10	В	Spare cutting wheel	60122 and 60160
0081	1	В	60085	10	В	Spare screw	60160
60111	1	В	60089	10	В	Cutter wheel for Imperial	75015 174-F, 274-F, 312-FB, 374-F TC 1000, TC 1020, TC 2050
0112	1	В	60090	10	В	Cutter wheel for stainless Imperial	75046 174-F, 274-F, 312-FB, 374- TC 1000, TC 1020, TC 2050
0082	1	В	60086	10	В	Screw for Imperial	74762 174-F, 274-F, 312-FB, 374- TC 1000, TC 1020, TC 2050
0113	1	В	60091	10	В	Cutter wheel for Imperial	74761 206-FA
0083	1	В	60087	10	В	Screw and nut for Imperial	77511 206-FA

^{*} For old model with Ritchie imprint.

SERVICE COUNTER KIT



Kit quantities only. Order individual parts and paks for restocking from chart.

Service counter cutter parts kit 60130				
UPC#	Qty	Description	Cutter	
60130		Counter selection - tube cutter main	tenance kit as below	
60179	1	Kit box only with label - empty		
60100	3	Cutter wheels for copper		
60079	3	Pin and clip for wheel		
60077	3	Reamer screw and spacer	60101	
60078	3	Reamer	60102	
60106	3	Constrictor wheel	60103	
60098	3	Cutter wheel for stainless		
60108	3	Screw for knob		
60120	6	Cutter wheels	60121 (old)*, 60142	
60072	3	Cutter wheels	60121 (new)*	
60080	3	Cutter wheel screw and retainer	60121 (old)*	
60074	3	Cutter wheel screw and retainer	60121 (new)*	
60144	3	Cutter pin and clip for wheel	60142	
60124	3	Cutter wheels	60139	
60136	3	Cutter wheel screw and retainer	60139	
60110	3	Spare cutting wheel	60160	
60081	3	Spare screw	60160	

^{* 60121 (}old) model with Ritchie imprint. * 60121 (new) model with YELLOW JACKET imprint.

RETAINING RING PLIERS – COMBINATION INTERNAL/EXTERNAL

Compact pliers for use on SealRight™ coupler with interchangeable tips.



- Six point broached jaw for accurate tip alignment. Adjustable for hex tips
- High handle-to-jaw ratio for increased mechanical advantage
- Easy-to-use just set lever to "internal" or "external"
- Adjustable stop for efficient internal ring installation and prevention of external ring damage
- Spring return for easy control
- Includes pouch with five pairs of alloy steel replaceable tips and hex wrench

Works on internal and external retaining rings where bearings are used, where a shaft must be held in a bore, under the dashboard and more.

UPC#	Description
60593	Small pliers for 1/4" - 1" (8 mm - 26 mm) internal rings; 1/8" - 1" (3 mm - 26 mm) external rings
60596	Replacement tip set for 60593: straight 0.023" (0.6 mm), 0.036" (0.9 mm), 0.047" (1.2 mm); 90° 0.036" (0.9 mm), 0.047" (1.2 mm)

HEX KEYS

All hex keys from 1/20" to 5/16" are premium 8650 heat-treated steel alloy for rugged use.





- Patented organizer case with identifying slots that lock keys in place when not in use
- Ball end keys ease tightening of fasteners where sockets are up to 30° off axis. Provides fast full socket engagement where regular hex keys cannot do the job





Standard end

UPC# Standard end	Descr	UPC# Ball end	
UPC# Standard end	Size	Length	OPC# ball end
60670	12 piece se	t with case	60685
60669	Metric – 12 piec	e set with case	-
	All individual keys	below are 10 paks	
60671	1/20"	2.8 inches	60686
60672	1/16"	3.0 inches	60687
60673	5/64"	3.2 inches	60688
60674	3/32"	3.4 inches	60689
60675	7/64"	3.6 inches	60690
60676	1/8"	3.7 inches	60691
60677	9/64"	3.9 inches	60692
60678	5/32"	4.1 inches	60693
60679	3/16"	4.5 inches	60694
60680	7/32"	4.9 inches	60695
60681	1/4"	5.1 inches	60696
60682	5/16"	6.0 inches	60697
60683	-	Case	60698

12" HEX KEY WRENCHES

- Heat-treated for long life
- Chamfered ends for easy insertion into sockets
- Black finish



UPC# 25 per pkg.	Size		UPC# Individual
60750		cs. Hex key wro	
60757	5/64"	1-3/4"	60857
60758	3/32"	1-3/4"	60858
60760	1/8"	1-3/4"	60860
60762	5/32"	1-3/4"	60862
60763	3/16"	1-3/4"	60863
60764	7/32"	1-3/4"	60864
60765	1/4"	1-3/4"	60865

FOLD-UP HEX KEY SETS





Locate the correct key size easily. For rugged use, each key is premium 8650 heat-treated steel alloy.

- Chamfered square cut ends for easy socket insertion
- Corrosion-resistant finish
- Smooth one-piece handle with sizes clearly marked
- Keys snap to work position for leverage and fold into handle for compact storage
- · Replacement keys available

U	PC#	Description
60)700	Hex key set – 8 sizes - 1/20", 1/16", 5/64", 3/32", 7/64", 1/8", 9/64", 5/32"
60)710	Hex key set - 9 sizes - 5/64", 3/32", 7/64", 1/8", 9/64", 5/32", 3/16", 7/32", 1/4"

FAN BLADE PULLER



All steel design includes a 15/16" hex head and 5/8" shaft milled back 1-1/2" and undersized for 1/2" shaft opening. A self centering alignment tool is included.

Four fingers attach to the fan blade. For durability they are made of hardened 4140 chrome moly steel.

- Remove squirrel cage type blower wheels
- Pull off fan blades
- · Remove pulleys or sheaves
- Fits 1-3/4" hub maximum (will work on a 10" pully if the diameter is less than 1-3/4")

Comes with 8 screws, 4 for hex key and 4 for wrench.

UPC#	Description
60590	Fan blade puller complete
60591	Replacement "fingers" (4)
60592	Bolt for 60590

PINCH-OFF TOOLS

60665 will pinch off and reround 1/4", 5/16", 3/8" and 1/2" copper. 60661 pinches off copper and other lines quickly. Trigger release. 60666 is a ViseGrip® pinch-off tool.



UPC#	Description
60665	Bar-style pinch-off and reround tool
60661	Plier type pinch-off tool
60666	ViseGrip® pinch-off tool

REFRIGERANT RECOVERY PLIERS



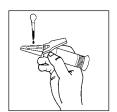
The fastest and easiest way to evacuate refrigerant before disposal of a unit.

- Snaps onto refrigerant line and punctures large hole for immediate and maximum full flow to recovery unit
- One adjustable tool fits all sizes from 3/16" to 7/8" O. D. hard tubing
- Replaceable hardened steel needle

UPC#	Description
60667	Refrigerant recovery pliers
60668	Replacement needle and gasket
19022	Replacement gasket only (5 pak)

HAND-HELD REFRACTOMETER





Place sample liquid on prism



Look through the eyepiece and focus for scale reading.

For retrofitting a mineral oil system with POE, the refractometer can accurately predict remaining mineral oil in the system down to one percent. Acceptable levels of remaining oil depend on compressor/system manufacturer requirements.

Refractive range 1.435 to 1.520 at room temperature.

UPC#	Description
69000	Hand-held refractometer with case

MAX-FLOW™ COMBINATION OIL PUMP

Pump oil into the compressor *on the down stroke* while the system is under pressure, making pumping easier with a positive stroke.

Remove oil for recovery and conversion

Add oil to existing systems

- Pumps 2.6 oz. or 78 ml per stroke
- Pumps against
 200 psi pressure
- Comfort-grip rubber handle
- Universal stopper automatically adjusts to all standard openings in 1, 2-1/2 and 5 gallon oil containers
- Suction transfer hose and fittings included.
 Connects to bottom of unit to pump oil from equipment quickly and efficiently
- Use with alkyl-benzene, ester-based, polyol ester, mineral and synthetic oils
- Made in the USA

UPC#	Description
77940	Max-Flow combination oil pump with tubing
77941	Automatic stopper for oil container openings for new 77940 pump
77942	"O" ring kit for 77940
77920	Adapter fitting straight – 1/8" NPT Male x 1/4" flare
77921	Adapter fitting 90° angle – 1/8" NPT Male x 1/4" flare
77922	24" suction hose – 1/4" fitting one end only
Note: Not for use with ammonia laden oil.	

I.D. 1/4

MAX-FLOW™ DELUXE OIL PUMP

Optional tubing:

77938, 77939

The Max-Flow deluxe oil pump is a high capacity unit for quick charging.

Remove oil for recovery and conversion

 Add oil to existing systems

- Pumps 3.8 oz. (112.38 ml) per stroke
- Fits all size oil containers
- Foot stand base provides support and leverage while pumping against the high pressures of a running compressor
- Operating unit in reverse with adapter hose accessory removes oil from equipment quickly and efficiently
- polyol ester, mineral and synthetic oils

• Use with alkyl-benzene, ester-based.

- Will pump against 250 psi pressure
- Made in the USA

UPC#	Description
77930	Max-Flow deluxe oil pump
77925	Plastic seat
77931	"O" ring kit for 77930
77932	Piston rod assembly
77935	Ball spring – 2 each
77936	Replacement suction copper tube with 1/2" flare nut at one end
77933	Replacement fittings — 3/8" NPT Male x 1/2" flare — 90°
77937	Replacement fittings — 3/8" NPT Male x 3/8" flare — 90°
77938	Optional 1/2" flexible suction hose, 24" long — fitting one end only
77939	Optional 3/8" flexible drain hose, 24" long — fitting one end only
59653	1/2" copper gasket soft (10 pak)

REFILLABLE OIL INJECTORS

Add liquid to systems and sample refrigerant quickly and easily.

- Body and cap are rugged aluminum with "O" ring seal
- Male fitting at one end with Schrader. A ball valve for control on other end with a short length of hose
- Valve depressor in Female end
- 600 psi maximum working pressure
- Made in the USA

UPC#	Description
69560	1/2 oz. Oil injector 1/4" Male flare x 1/4" Female Q.C.
69561	2 oz. Oil injector 1/4" Male flare x 1/4" Female Q.C.
69562	4 oz. Oil injector 1/4" Male flare x 1/4" Female Q.C.
69563	"O" ring 1/2 oz. injector (5 pak)
69564	"O" ring 2 and 4 oz. injector (5 pak)
69565	1/2 oz. R-134a auto injector with hose and service coupler
69566	2 oz. R-134a auto injector with hose and service coupler
69567	4 oz. R-134a auto injector with hose and service coupler
69722	Replacement hose for 69560, 69561 and 69562
69724	Replacement hose for 69565, 69566 and 69567



ERGONOMIC FINFIX™ COMBS For 14 different fin sizes

Color-coded nylon fin combs are designed to easily straighten and clean fins on standard and high efficiency condensers and evaporators. Shape conforms to the hand and thumb for a more comfortable grip.

Available individually bagged or as a set of six assorted. One set of six covers 12 different fin sizes. 61157 is for high efficiency units.

- 17
>

Individual UPC#	Description	Fins per inch	Color	Bag of 25 UPC#
61151	FinFix 1	8 and 10	Orange	61161
61152	FinFix 2	9 and 15	Yellow	61162
61153	FinFix 3	11 and 13	Blue	61163
61154	FinFix 4	12 and 14	Green	61164
61155	FinFix 5	16 and 17	Lime	61165
61156	FinFix 6	18 and 20	Red	61166
61157	FinFix 7	21/22 and 23/24	Purple	61167
61158	Set of 6	8 to 20	Assorted	_

Gloves feature a padded, two-way stretch lined spandex top for fit and flexibility.



- · Smooth surface thumb and index finger improve grip
- Soft, flexible, durable and breathable synthetic leather palm
- Synthetic leather and lycra finger gussets
- Elastic cuff with adjustable hook and loop TPR closure

UPC#	Description
10057	Medium Mechanix [™] work gloves
10058	Large Mechanix [™] work gloves
10059	Extra large Mechaniy™ work gloves

SAFETY GOGGLES



Helps protect your eyes against metal particles, sparks, refrigerant gases, etc. when working on HVAC/R systems.

Safety goggles are recommended any time you work on a system.

UPC#	Description
11002	Safety goggles
11003	Ventilated safety goggles

MECHANIX™ WORK GLOVES | 6-IN-1 FIN STRAIGHTENER



Fin straightener sizes are marked on the head -8, 9, 10, 12, 14 and 15 fins per inch. Compact 4" length.

UPC#	Description
61171	6-in-1 Fin straightener
61172	Head only
61173	Handle only

STAINLESS TELESCOPING **INSPECTION MIRRORS**

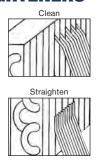


- Check leaks in hard to see places
- Stainless steel mirror on ball joint rotates 360°
- Handle extends to 28"

UPC#	Description
78100	Round 3-3/4" diameter
78101	Rectangular 3-3/4" x 2"
78102	Rectangular 2" x 1-1/4"

FIN STRAIGHTENERS





Fin straighteners straighten even severely damaged condenser and evaporator fins quickly and easily. Also clean away lint, rust, dirt and other debris.

Straightening wire tension is adjustable to accomodate various fin types. Wires are held by a sturdy metal body.

61170 includes a long comfort-grip handle, making straightener easier to use. Head is 20 percent wider than the 61150 to straighten more fins in one pass.

UPC#	Description
61150	Fin straightener
61170	Fin straightener with large handle

TELESCOPING GLASS MIRRORS



UPC#	Description	Extension	
78094	2-1/4" round	9-1/4" to 14-1/4"	
78097	2-1/4" round magnified (2X)	9-1/4" to 14-1/4"	
With pocket clip and insulated head			
78098	1-1/4" round	7" to 19"	
78099	1-1/4" round magnified (2X)	7" to 19"	
78103	2" x 3-1/2" rectangular	11" to 15-1/2"	
78104	1" x 2" oval	7" to 19"	
Replacement mirrors only			
78105	2-1/4" round glass		
78106	2" x 3-1/2" rectangular glass		

78107 1" x 2" oval glass

PRODUCT INDEX

UPC # Page #	UPC # Page #	UPC #	Page #	UPC # Page #	UPC # Page	#
10057-11003 92	19100-19104 34	22012-25399	22	40350 35	41332 4	7
12036-14072 26	19105-19106 33	25602	23	40812-40815 41	41337-41338 3	86
14536-14699 24	19109 34	25636-25799	22	40819 18, 41, 62	41353-41392 4	7
14811-14821 50	19110 17, 34, 50, 63	25802	23	40820-40821 41	41441-41442 3	86
15012-15496 24	19111-19120 34	25836-25975	24	40822 50	41622-41632 4	-8
15636-16696 25	19121 34, 40, 61	25980	23	40823-40833 41	41652 47-4	8
16801-16912 28	19122-19129 34	25983-25988	22	40922 43	41659 4	-8
17803-17875 26	19130 18, 33	25999	24	40944 47	41702-41715 4	7
18001 28, 35	19131 16, 18, 33	26002	23	41041-41044 44, 50	41781-42007 4	7
18072 28	19132 18, 33	26036-26199	25	41045-41047 44, 46	42008 4	7
18136-18299 24	19133 16, 18, 33	26202	23	41048 46, 50	42021-42034 4	-8
18372 28	19142 36	26236-26399	24	41061 50	42041-42044 4	.9
18412-18550 26	19143-19148 33	27002	23	41063 44	42051 47, 4	.9
18612-18912 28	19153-19157 36	27101-27710	26	41087 46	42052 4	9
18971 16, 32	19158 34	27836-28599	24	41090 50	42054 47, 4	.9
18973-18974 32	19158 36	29001-29006	23	41091-41094 46, 50	42055 4	.9
18975 16, 32, 66	19160 18, 33	29036-29048	22	41095 50	42201 48, 4	.9
18978-18981 32, 66	19161-19169 34, 36	29060-29072	22, 23	41096 46, 50	42205 4	-8
18981 16, 32	19171-19172 34	29096-29199	22	41099 50	42215-44319 4	7
18983-18984 32	19173 32, 34	29201-29206	23	41103 46, 50	46000-46174 4	-5
18985 16, 32	19174-19220 34	29236-29399	22	41105 50	46176 4	-5
18987-18989 32	19221 34, 40, 61	29403-29486	23	41106 46, 50	46180-46190 4	-5
18990-18996 33	19222 34	29595	22	41113 44, 46	49001-49006 5	54
18997 32, 33, 66	19236-19296 25	29601-29606	23	41116 46, 46	49010 46, 54-5	6
19000 33	19301 35	29636-29799	22	41118 50	49013-49015 5	54
19003-19005 35	19302 21-26, 35, 39, 40, 60, 61	29836-29975	24	41119-41122 33, 50	49016 16, 5	4
19010 26, 35	19304 35	29980	23	41123-41124 36, 50	49027-49036 5	4
19011 16, 18, 23-25, 32, 35	19305 32, 39, 40,	29983-29988	22	41130 46		5
19012 26, 35	60, 61	29993-29996	23	41131 44, 46, 48	49051-49064 5	54
19015 16, 18, 25,	19306 33	29999	24	41132 36, 50	49067-49074 5	
32, 35	19310-19350 25	36018-36019	18, 33	41133-41135 44, 46, 50	49087-49092 43, 5	
19020 21-26, 28, 32,	19448-19510 28	38081-38087	8	41138 36, 50	49100 44, 46, 5	
35, 39, 40, 60, 61 19021 35	19636-19999 25	40190-40199	48	41139 16, 44, 46		3
19021 35, 90	20036-20199 24	40201-40202	56	41140 44	49133-49134 49, 5	
19022 35, 90	20236-20399 25	40261-40263	50	41141 46, 50		3
19030 16, 18	20436-20599 24	40265	36, 46	41142 44, 46, 48, 50	49141-49142 49, 5	
19034 35	20636-20750 25	40270-40271	44, 46	41143 46		3
19037 22, 34, 35	20812-20950 26	40272	16	41145 8	49190-49192 43, 46, 5	
19038-19041 22, 34	21012-21024 21	40279	44, 46	41147-41153 46		3
19045 34	21036 21, 23	40315-40317	35	41202-41299 47		8
19047-19048 35	21048 21	40318	35, 50	41300-41305 36		3
19082-19088 33	21060-21072 21, 23	40319-40320	50	41311-41315 47		2
19095 23, 32	21096-21399 21	40325	35 35 50	41317-41318 36		5 8
19096 16, 32	21403-21586 23	40326	35, 50	41319 47		64
-,	21612-21988 21	40331-40342	50	41327-41328 36	49511-49521 5	+

PRODUCT INDEX

UPC #	Page #	UPC #	Page #	UPC #	Page #	UPC #	Page #	UPC #	Page #
9801-49847	43	60212	80, 81	67020-67032	40, 61	69590-69623	74	93099	14, 15
9849	26, 43	60213	80	68028-68099	76	69670	33	93115	12, 14, 15
9856-49864	43	60214	79, 80	68800-68835	59	69696-69699	75	93117	14, 15
9865-49866	43	60230-60232	80, 81	68848-68849	8	69700-69705	73	93211	16
9867-49889	43	60233	80	68915-68916	65	69708-69713	74	93262	12
9900-49964	42	60240-60260	81	68940-68979	64	69721	73	93351-93359	15
9965	42	60268-60269	79	69000	90	69722	73, 91	93365	12, 14, 15
9967-49971	42, 49	60270-60272	80	69008	67	69723	73	93366-93367	14
9972	42	60273-60274	79	69010-69015	66	69724	73, 91	93368	12, 14
9973-49997	42	60275-60277	80	69044-69045	18, 56	69727-69732	73	93370	14, 15
9511	66	60278	79	69058-69080	17, 63	69733-69735	75	93377	14
9651-59652	35	60290	80	69081	17, 41, 63	69782-69794	72	93386-93387	15
9653	35, 91	60292	80, 81	69086	18, 62	69803	74	93390-93391	12, 14
9654	35	60293	80	69087	18, 41, 62	74761-77511	88	93392-93393	14
9655	26, 35	60295	79	69088	18, 62	77920	91	93394	12, 14, 39
0003-60008	85	60325-60390	83	69089	59, 62, 66	77921	16, 91	93394	60
0072-60100	88	60405-60429	82	69091	18, 62	77922-77942	91	93395	14
0101 81, 8	3, 86, 88	60430-60431	80, 81	69092-69093	18	77950	73	93398	14, 15
0102	86, 88	60432	80	69095	17, 63	78011	67	93399	12, 14
0102	88	60433-60434	80, 81	69101	18, 62	78012	28, 67	93401	14
0103	86, 88	60435-60438	80	69103-69106		78020-78032	67	93505-93507	14, 15
0106-60120	88	60439-60450	81	69107	64, 66	78041-78044	28	93508	14
0121	86, 88	60451	80, 81	69110	64	78052	66	93513	12, 14, 15
0122-60130	88	60452	80	69214	41	78055	68	93531	15
0131-60132	87	60453-60459	81	69215	65	78056-78057	56, 68	93541-93591	14
0135	35	60460-60470	82	69217-69218	41, 65	78059-78060	68	93633-93661	
0136-60139	87, 88	60471-60474	80	69220-69222		78061	56, 68	93825-93840	
0140-60141	88	60475-60476	82	69228	64	78062-78065	68	93842-93843	
0142	86, 88	60477-60479	80	69239	65	78066	56, 68	93844	32
0143-60144	88	60493-60499	82	69250-69265	64	78070-78075	66	93846	16, 32
0146	87, 88	60590-60592	90	69336-69338		78076-78091	68	93847	16
0147-60149	88	60593-60596	89	69341-69343		78094	92	93848	32
0152-60155	87	60609-60638	85	69347	75		68	93850-93886	
0160	86, 88	60641-60646	87	69354-69361	71	78097-78107	92	95002-95343	
0161	83, 86	60650-60652	84	69371-69373	75	78112	28	95431-95432	
0163-60164	86	60661-60666	90	69375	71	78612-79172		95449-95538	*
0165-60166	86-88	60667	35, 90	69379	75	80200-80240	15	95560	5
0172	87, 88	60668	90	69383-69386	71	81636-86836	30	95700	7
0173	87	60669-60864	89	69387		93011-93012		95730-95738	5
0174	87, 88	60990-60992	84	69388	71	93031	12, 14	95760-95765	
0178	35	61150-61173	92	69522-69532		93034-93047 1			-, .
0179	88	67001-67003	39, 60	69555-69559		93050	12, 14		
0190-60195	87	67012 39, 4		69560-69564		93058	18		
0210	80	67013-67014		69565-69567		93091-93096			

MANUFACTURERS REPRESENTATIVES USA

Kivlan Group

100 Sterling Parkway, Ste. 111 Mechanicsburg, PA 17050 Phone: 717-249-6019 Fax: 717-960-1528

E-mail: info@kivlangroup.com www.kivlangroup.com

Monti and Associates, Inc.

P.O. Box 866

Arlington Heights, IL 60006 Phone: 847-956-8200 Fax: 847-956-8237

E-mail: ma-line@ma-line.com

www.ma-line.com

M. Brady and Associates

15259 S.E. 82nd Drive, Ste. 201 Clackamas, OR 97015 Phone: 503-656-4560 Fax: 503-656-4570 E-mail: sarah@mbrady.com www.mbrady.com

Morley Associates Inc

146 Cedar Street Branford, CT 06405 Phone: 203-488-8944 Fax: 203-488-9790

E-mail: info@morleyassociates.com www.morleyassociates.com

Contact the Factory

E.V. Dunbar Company

125 Townpark Drive, Ste. 150 Kennesaw, GA 30144 Phone: 770-218-1750 Fax: 770-218-1756

E-mail: info@evdunbarco.com www.evdunbarco.com

The Pollex Group

PO box 66 Little Elm, TX 75068 Phone: 877-314-2938 Fax: 800-231-4617

E-mail: info@thepollexgroup.com www.thepollexgroup.com

DENCO Manufacturer's Representatives

1015 W. Foothill Blvd.
Azusa, CA 91702
Phone: 626-815-9444
Fax: 626-815-9894
E-mail: dave@dencorep.net
www.dencorep.net

Danko Sales Company, LLC

625 W. Deer Valley Rd. #103-421

Phoenix, AZ 85027 Phone: 602-298-9360 Fax: 602-298-9365

E-mail: john@dankomsc.com www.dankomsc.com

CANADA

B.J. Williams & Associates,Inc.

745 Development Drive, Unit 3 Kingston, ON K7M 4W6

CANADA

Phone: 613-389-2879 Fax: 613-389-4967

E-mail: shane@actoolsource.com

www.actoolsource.com

MEXICO, CENTRAL AND SOUTH AMERICA

International Sales & Marketing Group, Inc.

200 S. Birch Rd., Ste. 106 Ft. Lauderdale, FL 33316 Phone: 001-954-515-9445 Fax: 001-954-788-2449 E-mail: intlsalesgroup@aol.com

EUROPE

Fairfield Technologies

Fairfield House St. Martins

Guildtown Perthshire PH2 6AE

UNITED KINGDOM

Phone: 00-44-(0) 1738-550-005 Fax: 00-44-(0) 1738-550-015

E-mail: info@fairfieldtechnologies.co.uk

AUSTRALIA

Sky Refrigeration Pty Ltd

54 Industrial Park Drive Lillydale VIC 3140 AUSTRALIA

Phone: 03 97352313 E-mail: pete@skyrefrig.com



FOR NEARLY 70 YEARS, WE'VE MADE HVAC TOOLS WITH INTEGRITY.

AND YOU CAN BET WE WILL FOR THE NEXT 70 YEARS AS WELL.







To discover more about YELLOW JACKET log on to YellowJacket.com. From training videos, to warranty information, to the latest news and events, you'll find everything you need to know about our industry leading HVAC tools.

LEARN MORE AT YELLOWJACKET.COM

EDITION 66









YELLOW JACKET CORPORATE OFFICE

ADDRESS.

10950 Hampshire Avenue South Bloomington, MN 55438 U.S.A.

PHONE.

800.769.8370

952.943.1333 952.943.1605

FAX.

800.322.8684

EDITION 66

YELLOWJACKET.COM

©2016 Ritchie Engineering Company, Inc. P/N 10003 10/16



