### Tech Talks LIVE Schedule – Presentation will begin shortly

#### Silicon Labs LIVE: Wireless Connectivity Tech Talks

How to Measure and Debug Network Performance - Using Silicon Labs Network Analyzer	Thursday, May 7
RF Regulatory and Qualification Testing for Bluetooth, Zigbee & Z-Wave	Tuesday, May 12
Simplicity Studio Tips & Tricks: Our FAEs Know All The Tricks - Improve Your Life in Simplicity Studio	Thursday, May 14
Wireless Module vs Wireless SoC Tradeoffs and Decision Making Criteria	Tuesday, May 19
Thunderboard BG22 Unboxing. You Have Our Kit What Can You Do With It?	Thursday, May 21
Designing in Bluetooth using Bluetooth Xpress Modules with Minimal Code Writing	Tuesday, May 26
Overview of Silicon Labs Wi-Fi Solutions (Including Redpine Signals Wi-Fi Solutions)	Thursday, May 28

5:00

Please take the 3 question poll while waiting and be entered to receive a Wireless Starter Kit.



Recordings of previous sessions at: <u>https://www.Silicon Labs.com/support/training</u>



# WELCOME



Silicon Labs LIVE:

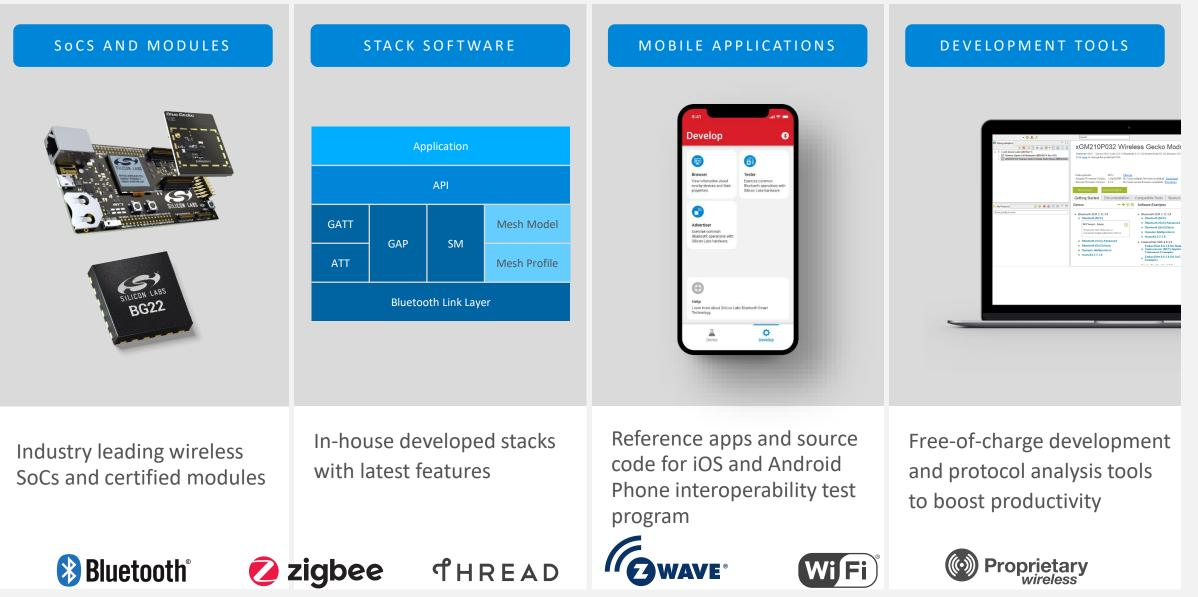
Wireless Connectivity Tech Talks



# Wireless Module vs SoC Tradeoffs and Decision Making Criteria

MAY 19, 2020 | JOE TILLISON, SR. MGR., REGIONAL PRODUCT MARKETING

## A Complete Solution for Enabling Wireless Products



### When to choose a module and when to choose an SoC?

#### SOC

You want the lowest possible BoM You have very high annual volumes

- and -

You have large R&D budget

You have equipment to measure antenna performance

You have schedule for multiple rounds of prototyping to get the antenna tuning right

You have experts who understand compliance testing and filing



#### MODULE

You need to get to market fast You need to minimize design risk You don't have RF experts on staff You don't want to invest in test equipment/labs

You don't want your engineering resources tied up in RF design

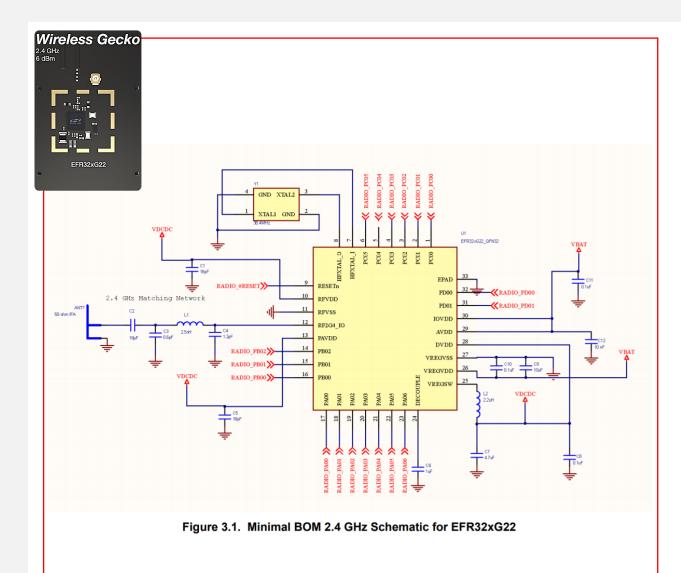
You need the smallest size (SIP)







#### EFR32BG22 – Minimum External BoM (AN933.2)



#### Minimum external BoM

- High-freq crystal (38.4 MHz)
- 3-element antenna match plus DC blocking cap
- External L/C for DC/DC converter
- 8 decoupling caps
- Antenna (if not using trace antenna)
- Shield (optional)

#### Estimated BoM costs \$0.30 - \$0.80

Note: Competitor SoCs may require additional external components e.g. LFXO, SPI Flash, balun

https://www.silabs.com/documents/public/applicationnotes/an933.2-efr32-series-2-minimal-bom.pdf

#### Make or Buy – Example break-even analysis



\$1.71

\$2.57

\$0.75

\$1.39

\$2.14

Price is the customer purchase price, Other cost is dev costs divided with quantity, Cost per unit incudes project costs. All costs and prices are approximations

\$0.86

\$0.99


SoC

\$10.76

\$11.75

#### Every Developer Cares about BoM Cost but ...

- What is the cost of:
  - Delayed product launch
  - Sub-optimal RF design
  - Iterative compliance testing
- Module advantages:
  - ✓ Remove unknowns
  - ✓ Reduce design risk
  - ✓ Shorten time-to-market



iPhone X teardown showing multiple pre-certified modules including Wi-Fi/BT module

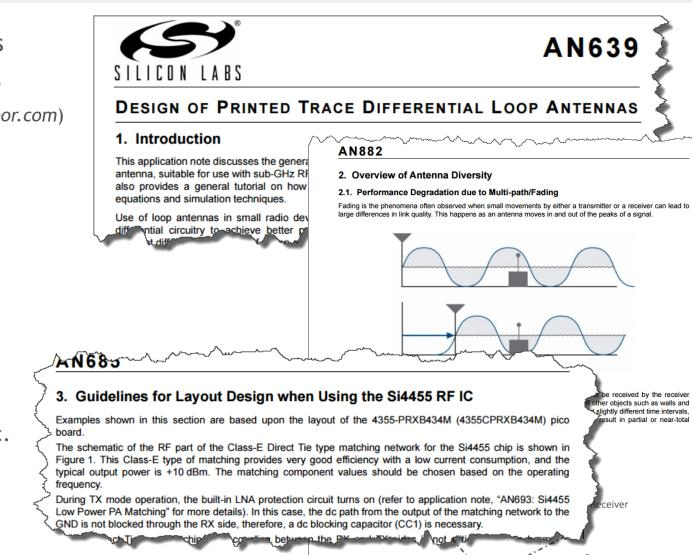
Comparing only SoC and module pricing ignores other hidden costs.

Source: <u>https://www.ifixit.com/Teardown/iPhone+X+Teardown/98975</u>

# Hidden Cost #1: RF Engineering

- RF Engineers have very specialized skills
- Experienced RF Engineers are expensive
  - Burdened salary = \$100-200K/year (Glassdoor.com)
- No two RF designs are the same
- RF design challenges:
  - Antenna type
  - Antenna supplier
  - Antenna performance
  - Optimal trace shape/length
  - PCB layout/design constraints
  - PCB fab constraints
  - RF parasitics
  - Impact of housings, batteries, displays, etc.

#### A module design is already optimized by RF design experts



# Hidden Cost #2: Lab Equipment and Facilities

• RF design and test requires special equipment, software, and facilities

Lab Equipment	Cost to Own	Cost to Rent/Day
Calibrated traceable gain horn antenna	~\$2,500	
Bi-conical antenna	~\$2,000	
3D positioner	~\$2,000	Included in a single day at test facilities. This is
Spectrum analyzer	~\$6,000	generally \$1,000-\$3,000
Wireless testing software with desired modulation	~\$1,500	
RF isolated, anechoic room (5m x 5m)	~\$20,000	
Wireless standard emulator, sniffer, and debug	~\$20,000	

Modules designs have already been fully tested and characterized.

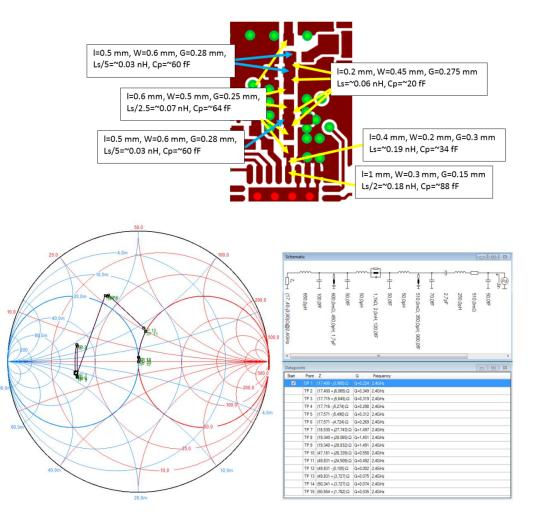
rental 0/day.

www.ni.com

### Hidden Cost #3: PCB Layout and Antenna Matching

- How Hard could it be?
  - RF layout is nuanced
  - Every component has parasitics that matter ... including the PCB traces
  - Antenna tuning is iterative by nature test  $\rightarrow$  redesign  $\rightarrow$  fab  $\rightarrow$  test again
  - PCB antenna tuning can change in the end product

Module layouts require following a few simple guidelines and the module is robust to PCB variables.



AN930.2 EFR32 Series 2 2.4 GHz Matching Guide AN928.2: EFR32 Series 2 Layout Design Guide

## Hidden Cost #4: Regulatory Approvals

- Regulatory testing and approvals vary by country
- <u>Every</u> product must be tested for <u>every</u> country where it will be sold

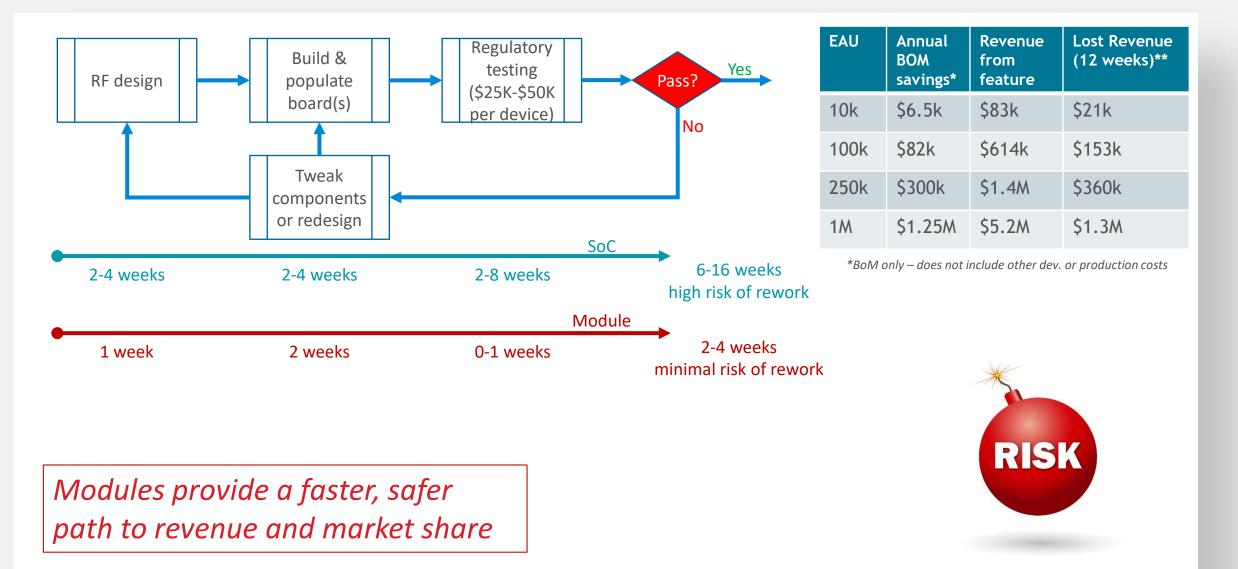
FC IC CE

- Re-certifications are necessary when standards change
- Products implementing Bluetooth<sup>®</sup>, ZigBee<sup>®</sup>, Wi-Fi<sup>®</sup> must be certified with the industry alliance

End products using pre-certified modules inherit the module's certifications

Certifying Body	Estimated Cost	Module Pre-Certification Applies (Yes / No)
FCC (US)	~\$7,900	Yes
ISEDC (Canada)	~\$7,900	Yes
ETSI / CE (Europe)	~\$7,900	Yes; some limited testing required
S. Korea	~\$4,500	Yes
Japan	~\$8,600	Yes
Bluetooth®	~\$8,000	Yes; Add'l membership fee required
ZigBee®	~\$4,000	Yes; Add'l membership fee required

## Hidden Cost #5: Lost Product Revenue from TTM Delays



# Hidden Cost #6: Supply Management and Quality Assurance

- SoC Component Management
  - Up to 15 components to manage
  - Inventory/demand management
  - Multiple component vendors
  - Changing lead-times
  - Variable MOQs
  - Incoming inspection
- End product RF-related quality issues
  - Random fab/test/quality issues
  - Yield issues

# Module vendor manages supply chain and production issues.

- Module Production Management
  - One vendor
  - One part number
  - One lead time
  - Pre-tested and calibrated
  - 100% yield



### Summary

#### **Decision Making Criteria:**

- Volume vs. cost
  - What is the break-even point?
- Availability of resources
  - RF expertise
  - Specialized software and lab equipment
- Schedule
  - Longer design time for SoC
  - Have you planned for multiple design iterations?
  - Have you planned for potential certification issues?
- Risk tolerance
  - Lost time to market
  - Lost market share



# Silicon Labs can offer you the best of both worlds

- SoC:
  - Lowest BoM cost
  - AN for help with BoM selection, antenna matching, layout, etc.
  - Reference designs with source files
- Modules:
  - Fastest time to market
  - Lowest risk
- Flexibility
  - Start with a module -> follow with a cost reduction design
    - Fast to market start generating immediate revenue
    - If volumes don't materialize, no wasted investment
  - Use ICs for high volume projects, modules for low volume projects
    - Same software and tools just change the target part





### Silicon Labs' Bluetooth Module Families

	SILICIN LASS Blue Gecko BGM13P	SILICEN LARS BIGMI3S	SILICOL LABS DSGM210P	BGM210L	BGM220P (Q3'20)	EGM220S (Q3'20)
Protocols	5.1 and mesh (1M, 2M, Coded PHY and AE)	5.1 and mesh (1M, 2M, Coded PHY and AE)	5.1 and mesh 1.0 (1M, 2M, Coded PHY and AE)	5.1 and mesh 1.0 (1M, 2M, Coded PHY and AE)	5.2 and mesh 1.0 LPN (1M, 2M, Coded PHY, AE and AoA/D)	5.2 and mesh 1.0 LPN (1M, 2M, Coded PHY, AE and AoA/D)
EFR32 SoC	BG13	BG13	BG21	BG21	BG22	BG22
Antenna	Built-in or U.FL	Built-in or RF pin	Built-in or RF pin	Built-in	Built-in	Built-in or RF pin
Max TX power	+8 / +19 dBm	+8 / +18 dBm	+10 / +20 dBm	+12.5 dBm	+8 dBm	+6 dBm
Sensitivity (1M)	-94.8 dBm	-94.1 dBm	-97 dBm	-97 dBm	-98 dBm	-98 dbm
Flash (kB)	512	512	1024	1024	512	512
RAM (kB)	64	64	96	96	32	32
GPIO	25	30	20	12	24,25	25
Operating Voltage	1.8V – 3.6V	1.8V – 3.6V	1.8 - 3.8V	1.8-3.8V	1.71V – 3.8V	1.71V - 3.8V
Operating Temp.	-40 to +85C	-40 to +85C	-40 to +125C	-40 to +125C	-40 to +105C	-40 to +105C
Dimensions W x L x H (mm)	13.0 x 15.0 x 2.2	6.5 x 6.5 x 1.4	13.0 x 15.0 x 2.2	13.0 x 15.0 x 2.2	13.0 x 15.0 x 2.2	6 x 6 x 1.3
Certifications	BT, CE, FCC, ISED, Japan, S-Korea and Taiwan	BT, CE, FCC, ISED, Japan & S-Korea	BT, CE, FCC, ISED, Japan & S-Korea	BT, CE, FCC, ISED, Japan & S-Korea	BT, CE, FCC, ISED, Japan & S-Korea	BT, CE, FCC, ISED, Japan & S-Korea

#### Useful Links on Silabs.com

- Whitepaper: Six Hidden Costs of a Wireless SoC
- AN933.2: EFR32 Series 2 Minimal BOM
- AN930.2: EFR32 Series 2 2.4 GHz Matching Guide
- AN928.2: EFR32 Series 2 Layout Design Guide
- AN1088: Designing with an Inverted-F 2.4 GHz PCB Antenna
- Silicon Labs Wireless Products
- Wireless development kits
- Simplicity Studio Installers
- Support Resources
- Training resources

#### BG22 Virtual Workshop



Learn how to develop and deploy more powerful, efficient, and secure IoT products with your own BG22 Thunderboard – free for all registrants!

New Sessions Opening in June

10:00AM --11:30 AM CST - T, W, Th

(Other sessions available for Asia Pacific and Europe)

Register today! <u>https://www.silabs.com/about-us/events/virtual-bluetooth-workshop</u>



# Q&A