

Environmental and Health Product Declaration

ENVIRONMENTAL AND HEALTH PRODUCT DECLARATION (EPD & HPD) In conformance with Standard NF EN 15804+A1 and its




6. Rigid panels covered in glass wool URSA

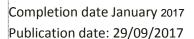
URSA AIR ZERO A2 / AIR32GTA

25 mm

R= 0,78 m²·K/W













Contents

Contents	2
Warning	3
Informative guide	3
Precautions when using FDES for comparison of products	3
General information	4
Description of functional unit and the product	5
Description of functional unit	5
Description of the product and its use:	5
Technical data and physical characteristics	5
Reference standard for declaring product performance: EN 14303	5
Description of main components and/or materials for 1m ² of product	
Description of reference service life	6
Lifecycle phases	7
A1-A3 production phase	7
A4-A5 construction phase	8
Phase of use or exploitation (Excluding potential savings) B1-B7	10
End of life phase C1-C4	10
Benefit and charge (refer to standard) D	11
Information for calculating analysis of life cycle	11
Results of life cycle analysis	11
Interpretation of Lifecycle	16
• Additional information on discharge of hazardous substances to the interior atmospher	e, soil
and water during the use and exploitation phase	17
Interior air	
• Contribution of the product to quality of life in the interior of buildings	20
Characteristics of products contributing to the conditions of hygrothermal comfort in the b	uilding.
	20
Characteristics of products contributing to acoustic comfort conditions of the building	
Characteristics of products contributing to visual comfort in the building	
Characteristics of products contributing to visual olfactory comfort in the building	20
Additional information	21
Scope of verification for the FDE&S	21



Warning

This Environmental product Declaration (EPD) is a translation from the French FDES

The information contained in this declaration has been submitted with the full responsibility of: **URSA** (FDES producer) in accordance with NF EN 15804+A1 and complementary national standard NF 15 804/CN.

All use made, albeit total or partial, of the information provided in this document shall be accompanied by the complete original FDES reference as a minimum, and shall include the name of its producer who may submit a complete copy.

CEN Standard EN 15804+A1 complementary national standard NF 15 804/CN serve as regulations for defining the categories of products (RCP).

This declaration has been compiled on the basis of the commonly used methods developed by PWC for the National Association of Insulation materials and mineral wools (FILMM) N°: April 2015

NOTE: In France « EPD (Environmental Product Declaration) » is translated as « DEP » (Déclaration Environnementale de Produit). However in France FDES is the term most commonly used (*Fiche de Déclaration Environnementale et Sanitaire -Environmental and Health Product Declaration*) which groups together the Environmental Declaration and Health information for the product, which is the subject of this FDES. The FDES is therefore an EPD complemented with health information.

Informative guide

Example of a reading: -9.0 E - 03 = -9.0 x 10 - 3

The following display information applies:

- When the inventory calculation result is nil, the zero value is displayed
- Abbreviation used
- **>** ...

Precautions when using FDES for comparison of products

The FDES of construction products cannot be compared if they do not conform to standard NF EN 15804+A1.

Standard NF EN 15804 in section § 5.3 « Comparability of Product Environmental Declarations for construction products », defines the conditions in which construction products may be compared based on the information provided by the FDES:

"A comparison of the environmental performance of construction products using EPD should be based on use of the products and their impact on the building, and should take into account the full life cycle (all the information modules)."



General information

« Environmental Product Declaration pursuant to Standard NF EN ISO 14025 and NF EN 15804+A1 » NOTE: The FDES for construction products cannot be compared if they do not conform to standard NF EN 15804+A1.

"From cradle to grave"
Individual FDES for the commercial reference
with the product name declared below:
Standard EN 15804+A1 complementary national
standard NF 15 804/CN serve as regulations for
defining the categories of products (RCP). (PCR)
Josep Sole (Sustainability & Technical manager
URSA Insulation)
josep.sole@ursa.com
URSA AIR ZERO A2 / AIR32GTA
25 mm
R= 0,78 m2·K/W
URSA France SAS. Noisy Le Grand 93160 Maille
Nord III 7 porte de Neuilly www.ursa.fr
URSA INSULATION SA www.ursa.com
URSA
Product manufactured at the EL Pla de Santa
Maria
AFNOR-INIES
inies
www.inies.fr
January 2017
January 2022
Quantity of mineral wool: 2000 g
Thickness: 25 mm
Surfacing 303 g/m ² Alu-Glass Tissue + Glass
fleece
Packaging for transport and distribution:
0,241 kg/m ² carton box
Palletisation (151,2 m2 /pallet)
4,05 kg/pallet HDLPE
4,25 kg/pallet HDLPE
0,025 kg/pallet HDLPE
60 kg/ wood pallet HDLPE

Completion and checking

The standard EN 15804 is used as PCR							
Independent check according to EN ISO 14025	☑ External	Attestation no.:					
Name expert checker	Yannick Le Guern						
	yannick.leguern@cegetel.net						



Description of functional unit and the product

Description of functional unit

Given the purposes of this product, the functional unit is described as follows:

It performs the function of thermal isolation on 1 m2 de duct ensuring thermal resistance of R = 0.78 K.m².W-1 for application construction and Insulation of the clima ducts.

Description of the product and its use:

This Environmental and Health Product Declaration (FDES / EPD) describes the environmental impacts of 1m² glass wool insulation.

URSA France SAS manufactures glass wool using natural and plentiful raw materials (sand) or recycled materials (Cullet) in a fusion and fibre formation process. The products obtained are presented in the form of a "mineral wool mattress" composed of a flexible airy structure.

On Earth, the best insulator is dry immobile air at 10° C: its thermal conductivity is 0.025 W/(m.K) (watts per Kelvin degree metre). Thermal conductivity of mineral wools is close to that of immobile air as their lambda varies from 0.030 W/(m.K) for the highest performing to 0.040 W/(m.K) for the lowest performance.

Thanks to their intertwined structure, mineral wools (glass wool or stone wool) are porous materials which trap air, thus providing an insulation solution. The porous and elastic structure of the mineral wool also absorbs aerial noise, impact sounds and enables acoustic correction inside buildings and premises. Finally, as they are based on naturally incombustible minerals, mineral wools are incombustible and do not propagate fire.

Insulation with mineral wool (glass wool) is used in buildings and in industrial installations. It ensures a high level of comfort, reduces energy costs, reduces carbon dioxide emissions (CO_2), prevents heat loss through sloping roofs, walls, ceilings, pipes and boilers, reduces sound pollution and protects houses and industrial installations from risk of fire.

The service life of a glass wool product is similar to that of a building, as it is a component of that installation (often established at 50 years).

Technical data and physical characteristics

Reference standard for declaring product performance: EN 14303

Planned use: thermal insulation for equipment or installations in buildings / clima ducts

CE designation codes: T5-MV1-Aw0,55

Thermal resistance of the product: 0,78K.m².W-1 (AENOR 020/003539)

Thermal conductivity of the product: $\lambda 10=0.032 \ \lambda 24=0.034 \ \lambda 40=0.036 \ \lambda 60=0.038W \ / \ (m.K)$

Reaction to fire: Euroclasse A2-s1-d0

Acoustic properties: Acoustical absorbtion α w 0,55 (no plenum) et 0,80 (with plenum)



Description of main components and/or materials for 1m² of product.

Parameter	Value
Quantity of mineral wool:	2000 g
Thickness:	25 mm
Surfacing	303 g/m² Alu-Glass Tissu + Glass Flence
Packaging for transport and distribution:	0,241 kg/m² carton box Palletisation (151,2 m2 /pallet) 4,05 kg/pallet HDLPE 4,25 kg/pallet HDLPE 0.025 kg/pallet HDLPE 60 kg/ wood pallet
Hazardous substances	No hazardous substances to be declared

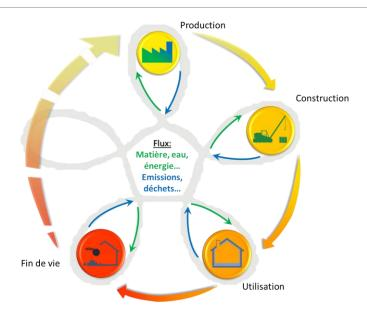
Description of reference service life

Reference service life (RSL)	50 years
Justification	The chosen RSL is a period which on expiry will require renovation of the building, due to requirements other than this product's service life (which may exceed 50 years). The product retains its technical performance during the full service life.
Declared properties of the product (on release from the factory) and finishes etc.	Panels or rolls of glass wool with a 25 mm surfaced with a coating Alu-Glass Tissue + Glass fleece
Theoretical parameters of application (if imposed by the manufacturer) including the references to the appropriate practices	
Presumed quality of the works, when the installation conforms to the manufacturer's instructions.	Installation should be made in accordance with the regulations in the field or applicable (DTU or DTA in France)
External environment (for outside applications) for example, weather conditions, pollutants, exposure to UV rays and wind, building orientation, shade, temperature	Mineral wool products are not used directly on the exterior of buildings and are therefore not affected by external conditions.
Interior environment (for indoor applications) for example, temperature, humidity, exposure to chemical products	Mineral wool products are used inside buildings with a protective covering (plasterboard/wood/)
Conditions of use , for example frequency of use, mechanical exposure	Mineral wool products are not subject to any restrictions on use, or mechanical exposure.
Maintenance, for example, frequency required, type and quality and replacement of replaceable components.	Mineral wool products do not require maintenance during their useful life.



Lifecycle phases

Lifecycle



Phases and modules of life cycle taken into account														
Production phase	Constru	Construction phase Use phase							En	d of li	fe pha	ase	em	
A1/A2/A3	A4 Transport	A5 Installation	B1 Use	B2 Maintenance	B3 Repair	B4 Replacement	B5 Refurbishment	B6 Energy use	B7 Use of water	C1 Deconstruction / demolition	C2 Transport	C3 Waste treatment	C4 Removal	D Benefits and loads beyond the limits of the system
X	Х	X	Х	Х	Х	Х	Х	Х	Х	Х	Х	Х	Х	MNA

A1-A3 production phase

Description of the phase:

The production phase of mineral wool products is divided into three modules: A1, supply of raw materials; A2, transport and A3, manufacture.

The addition of modules A1, A2 et A3 is an option provided by standard EN 15 804+A1 and has been applied to this FDES / EPD.

A1 Supply of raw materials

This module takes into account the supply and processing of all raw materials and the energies they produce prior to the manufacturing process. In particular, it covers supply of raw materials for



manufacturing the binding and glass fibres, such as sand. In addition to these raw materials, recycled materials (cullet) are used in the process.

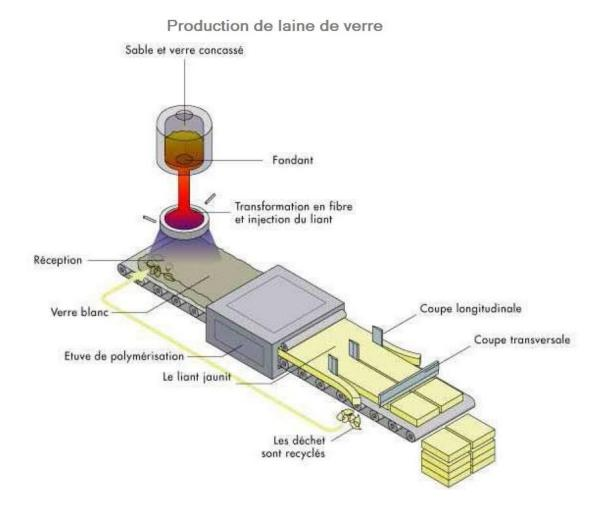
A2 Transport to manufacturer

Raw materials are transported to the manufacturing site. The modelling includes road, river or rail transport (average values) for each of the raw materials.

A3 Manufacturing

Glass wool manufacture includes stages of fusion and fibre formation (see diagram of manufacturing process). Furthermore, production of packaging is taken into account during this phase.

Diagram of manufacturing procedure



A4-A5 construction phase

Description:



The construction phase is divided into two modules: A4, transport to the construction site and A5, installation in the building.

Description of the scenarios and supplementary technical information.

A4 Transport to construction site:

This module includes transport from factory to site.

The transport is calculated on the basis of a scenario that includes the following parameters:

Parameter	Value							
Type of fuel and consumption of the vehicle or type of vehicle used for the transport for example, long distance lorry, boat, etc.	Lorry with useful load of 24 t diesel consumption of 38 litres per 100 km							
Average distance to site	460 km							
Use of capacity	100 % volume capacity							
(including returning empty)	30% of empty returns							
Density of transported product	151,2 m² par pallet et 8 pallets per lorry							
bensity of transported product	Density of product = 2000 / 25 = 80 kg/m3							
Coefficient of use of volume capacity	>1 (products compressed in the packaging)							

A5 Installation in the building:

This module includes the waste products created during installation of the mineral wool in the building, supplementary production required to compensate losses and treatment of site waste. The scenarios used for the quantity of waste generated during the installation and the treatment of the site waste are as follows:

Parameter	Value						
Ancillary inputs for installation (specified by material)	No ancillary inputs						
Use of water	No water used						
Use of other resources	No other resources						
Quantitative description of the type of energy (regional mix) and consumption during the installation process	No energy required						
Waste produced on the construction site prior to waste treatment generated by installation of the product (specified by type)	15 % of glass wool						
Materials (specified by type) produced by waste treatment on the construction site, for example collection with a view to recycling, recovery of energy, disposal (specified by channel)	All glass wool waste, its packaging and waste deriving from excess production for installation are considered as disposed of in landfill 1174 gr/UF						
Direct emissions to atmosphere, soil and water	No emissions to be considered						



Phase of use or exploitation (Excluding potential savings) B1-B7

Description of the phase:

Phase of use is divided into seven modules:

- B1: Use or application of product installed
- B2 : Maintenance
- B3: Repair
- B4: Replacement
- B5 : Refurbishment
- B6: Energy needs during exploitation phase
- B7: Water needs during exploitation phase

Description of the scenarios and supplementary technical information.

No technical operation is required during the useful phase until the end of service life. Thus mineral wools do not have any impact during this phase but they permit potential energy savings (see additional information in annexe).

End of life phase C1-C4

Description:

This phase includes the different modules of the end of service life as follows: C1, deconstruction, demolition; C2, transport to waste treatment; C3, waste treatment with a view to their reuse, recovery and/or recycling; C4, disposal.

Description of the scenarios and supplementary technical information.

C1 Deconstruction, demolition:

Deconstruction and /or dismantling of the insulation products is part of the demolition work of an entire building. In our case the environmental impact is considered to be very slight and can be ignored.

C2 Transport to waste treatment site:

Parameter	Value
Collection procedure specified by type	2.303 kg of glass wool (collected with mixed construction waste)
Recovery system specified by type	No reuse, no recycling, no energy recovery
Disposal specified by type	2.303 kg of glass wool kept in storage facility for non-inert and non-hazardous waste.
Hypotheses for creating scenarios (for example transport)	Lorry with useful load of 24 t diesel consumption of 38 litres per 100 km
	30 km

C3 Waste treatment with a view to reuse, recovery, and/or recycling:

The product is considered for landfill without reuse, recovery and/or recycling.

C4 Disposal:

Glass wool should be installed in a storage facility for non-inert and non-hazardous waste



Benefit and charge (refer to standard) D

Description of scenarios and supplementary technical information.

Benefits linked to recycling of packaging in A5 were not considered

Information for calculating analysis of life cycle

RCP used	Standard EN 15804+A1 complementary national standard NF 15 804/CN serve as regulations for defining the categories of products (RCP). (PCR)
Limits of the system	from cradle to grave: phases A1-3, A4-A5, C2-4
Allocations	As there are no co products allocation criteria were not used
Geographic representativeness	Country of Production Spain country of use Spain or France production data 2013.
Time frame	Secondary databases: Generic modules base DEAM (TEAM 5.2/PWC), upgraded with a 2011 energy model and Ecoinvent V2.2 modules (2010).
Variability of results	

Results of life cycle analysis

The ACV model, addition of data and environmental impacts are calculated using, TEAM 5.2 $^{\text{TM}}$ software.

The ACV results are summarised in the following table:



ENVIRONMENTAL IMPACTS

ENVIKONIVIENTAL IIVIPACIS																	
	Production phase	Construc	tion phase	Use phase								End of life phase					
Environmental Impacts impacts	A1 / A2 / A3	A4 Transport	A5 Installation	B1 Use	B2 Maintenance	B3 Repair	B4 Replacement	B5 Refurbishment	B6 Energy use	B7 Use of water	C1 Deconstruction / demolition	C2 Transport	C3 Waste treatment	C4 Removal	D Benefits and loads beyond the limits of the system		
	4.8	4.0E-01	7.9E-01	0	0	0	0	0	0	0	0	4.2E-03	0	2.2E-02	MNA		
Global warming kg CO₂ equiv/UF	Le potentiel d	e réchauffemei	nt global d'un ga	az se réfère	à la contril				ésultant de l'é r 1 lui est attr		e unité de ce	gaz par rappo	rt à une uni	té du gaz de r	éférence, le		
Depletion	2.3E-07	2.9E-07	8.1E-08	0	0	0	0	0	0	0	0	3.0E-09	0	4.9E-09	MNA		
of the ozone layer kg CFC 11 equiv/UF	La destructio		d'ozone stratos contenant du b				•					•	•		et / ou des		
A 1 1161 of 11 11 1	2.6E-02	1.8E-03	4.5E-03	0	0	0	0	0	0	0	0	1.1E-05	0	1.8E-04	MNA		
Acidification of soils and water kg SO₂ equiv/UF	Les principal	es sources d'ém	Les polluan		•	_	•			•		ıant les bâtime duction d'élect		auffage et les	ransports.		
Eutrophication	4.6E-03	4.3E-04	1.1E-03	0	0	0	0	0	0	0	0	2.2E-06	0	1.5E-04	MNA		
kg (PO₄)³- equiv/UF			Un enrichis	ssement ex	cessif, en n	utriments, de	es eaux et des	surfaces con	tinentales, av	ec des effets	biologiques	néfastes associ	iés.				
	1.9E-03	2.9E-04	4.1E-04	0	0	0	0	0	0	0	0	2.5E-06	0	6.4E-05	MNA		
Formation of photochemical ozone Ethene equiv/UF		La réac	tion des oxydes	d'azote av					ergie de la lui re formant de			'une réaction រុ	ohotochimic	que.			
Depletion of abiotic resources (elements) kg Sb equiv/UF	1.1E-06	3.7E-10	2.0E-07	0	0	0	0	0	0	0	0	3.9E-12	0	1.9E-08	MNA		
Depletion of abiotic resources	85	5.1	14	0	0	0	0	0	0	0	0	5.4E-02	0	4.5E-01	MNA		
(fossils) <i>MJ/UF</i>			La	consomma	tion de ress	ources non re	enouvelables	, réduisant air	nsi leur dispor	nibilité pour l	es génération	ns futures.					
Air pollution - m³/UF	914	26	150	0	0	0	0	0	0	0	0	2.6E-01	0	4.9	MNA		
Water pollution - m³/UF	8.1E-01	1.1E-01	2.2	0	0	0	0	0	0	0	0	1.2E-03	0	8.2E-01	MNA		



USE OF RESOURCES

USE OF RESOURCES															
	Production phase	Construct	tion phase				Use phas	se		ads of the					
USE OF RESOURCES	A1 / A2 / A3	A4 Transport	A5 Installation	B1 Use	B2 Maintenance	B3 Repair	B4 Replacement	B5 Refurbishment	B6 Energy use	B7 Use of water	C1 Deconstruction / demolition	C2 Transport	C3 Waste treatment	C4 Removal	D Benefits and loads beyond the limits of the system
Use of primary renewable energy, with the exclusion of primary renewable energies used as raw materials - MJ/UF	6.3	2.5E-03	9.5E-01	0	0	0	0	0	0	0	0	2.6E-05	0	5.1E-03	MNA
Use of renewable primary energy resources as raw materials - MJ/UF	8.7	0	1.3	0	0	0	0	0	0	0	0	0	0	0	MNA
Total use of renewable primary energy resources (primary energy and primary energy sources used as raw materials)) - MJ/UF	15	2.5E-03	2.2	0	0	0	0	0	0	0	0	2.6E-05	0	5.1E-03	MNA
Use of non-renewable primary energy, with the exclusion of non-renewable primary energy resources used as raw materials - MJ/UF	72	5.1	12	0	0	0	0	0	0	0	0	5.4E-02	0	4.4E-01	MNA
Use of non-renewable primary energy resources as raw materials - MJ/UF	15	0	2.2	0	0	0	0	0	0	0	0	0	0	0	MNA
Total use of renewable primary energy resources (primary energy and primary energy sources used as raw materials)) - MJ/UF	87	5.1	14	0	0	0	0	0	0	0	0	5.4E-02	0	4.4E-01	MNA
Use of secondary materials - kg/UF	9.2E-01	0	1.4E-01	0	0	0	0	0	0	0	0	0	0	0	MNA
Use of renewable secondary fuels - MJ/UF	0	0	0	0	0	0	0	0	0	0	0	0	0	0	MNA
Use of non-renewable secondary fuels - MJ/UF	0	0	0	0	0	0	0	0	0	0	0	0	0	0	MNA
Net use of fresh water - m³/UF	1.3E-02	4.9E-04	3.0E-03	0	0	0	0	0	0	0	0	5.1E-06	0	7.0E-04	MNA



WASTE CATEGORY

	Production phase	Construc	Use phase						End of life phase				and loads limits of the tem		
WASTE CATEGORY	A1 / A2 / A3	A4 Transport	A5 Installation	B1 Use	B2 Maintenance	B3 Repair	B4 Replacement	B5 Refurbishment	B6 Energy use	B7 Use of water	C1 Deconstruction / demolition	C2 Transport	C3 Waste treatment	C4 Removal	D Benefits and beyond the limit system
Hazardous wastes eliminated - kg/UF	5.3E-02	1.6E-04	8.0E-03	0	0	0	0	0	0	0	0	1.6E-06	0	0	MNA
Non-hazardous wastes eliminated - kg/UF	6.5E-01	4.2E-04	1.2	0	0	0	0	0	0	0	0	4.5E-06	0	2.3	MNA
Radioactive wastes eliminated - kg/UF	1.0E-04	8.2E-05	2.7E-05	0	0	0	0	0	0	0	0	8.7E-07	0	0	MNA

OUTFLOWS

	Production phase	Construct	Use phase						End of life phase				and loads e limits of /stem		
OUTFLOWS	A1 / A2 / A3	A4 Transport	A5 Installation	B1 Use	B2 Maintenance	B3 Repair	B4 Replacement	B5 Refurbishment	B6 Energy use	B7 Use of water	C1 Deconstruction / demolition	C2 Transport	C3 Waste treatment	C4 Removal	D Benefits and lo beyond the limit the system
Components destined for reuse - kg/UF	0	0	0	0	0	0	0	0	0	0	0	0	0	0	MNA
Materials destined for recycling - kg/UF	0	0	0	0	0	0	0	0	0	0	0	0	0	0	MNA
Materials destined for energy recovery - kg/UF	0	0	0	0	0	0	0	0	0	0	0	0	0	0	MNA
Electricity power supplied to the exterior - MJ/UF	0	0	0	0	0	0	0	0	0	0	0	0	0	0	MNA
Steam power supplied to the exterior - MJ/UF	0	0	0	0	0	0	0	0	0	0	0	0	0	0	MNA
Gas power supplied to the exterior - MJ/UF	0	0	0	0	0	0	0	0	0	0	0	0	0	0	MNA

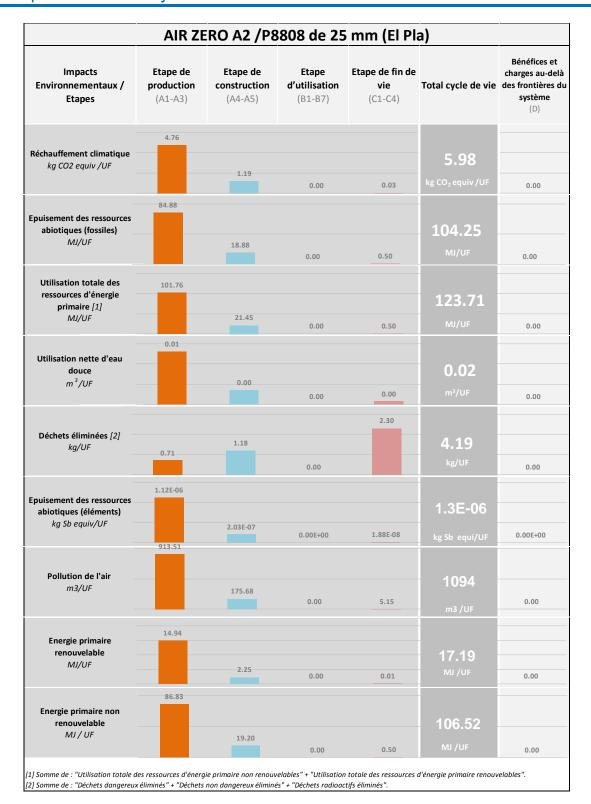


ENVIRONMENTAL IMPACTS Addition of different models for a "Total phase" or "Total life cycle"

Addition of different in	"Total phase" or "Total life cycle"							
Impacts/Flows unit	Production phase	Construction phase	Use phase	End of life phase	Total life cycle			
ENVIRONMENTAL IMPACTS								
Global warming - kg CO₂ equiv/UF	4.8	1.2	0	2.6E-02	6.0			
Depletion of the ozone layer kg CFC 11 equiv/UF	2.3E-07	3.7E-07	0	7.9E-09	6.1E-07			
Acidification of soils and water kg SO ₂ equiv/UF	2.6E-02	6.3E-03	0	1.9E-04	3.3E-02			
Eutrophication kg (PO ₄) ³⁻ equiv/UF	4.6E-03	1.5E-03	0	1.5E-04	6.2E-03			
Formation of photochemical ozone Ethene equiv/UF	1.9E-03	7.0E-04	0	6.7E-05	2.7E-03			
Depletion of abiotic resources (elements) kg Sb equiv/UF	1.1E-06	2.0E-07	0	1.9E-08	1.3E-06			
Depletion of abiotic resources (fossils) MJ/UF	85	19	0	5.0E-01	104			
Air pollution - m³/UF	914	176	0	5.1	1,094			
Water pollution - m³/UF	8.1E-01	2.3	0	8.2E-01	4.0			
	Consumption of	resources						
Use of renewable primary energy, with the exclusion of renewable primary energy resources used as raw materials - MJ/UF	6.3	9.5E-01	0	5.1E-03	7.2			
Use of renewable primary energy resources as raw materials - MJ/UF	8.7	1.3	0	0	10.0			
Total use of renewable primary energy resources (primary energy and primary energy sources used as raw materials) - <i>MJ/UF</i>	15	2.2	0	5.1E-03	17			
Use of non-renewable primary energy, to the exclusion of non-renewable primary energy resources used as raw materials - MJ/UF	72	17	0	5.0E-01	89			
Use of non renewable primary energy resources as raw materials - MJ/UF	15	2.2	0	0	17			
Total use of renewable primary energy resources (primary energy and primary energy sources used as raw materials)) - <i>MJ/UF</i>	87	19	0	5.0E-01	107			
Use of secondary material - kg/UF	9.2E-01	1.4E-01	0	0	1.1			
Use of renewable secondary fuels - MJ/UF	0	0	0	0	0			
Use of non-renewable secondary fuels - MJ/UF	0	0	0	0	0			
Net use of fresh water - m³/UF	1.3E-02	3.5E-03	0	7.0E-04	1.7E-02			
	WASTE CATE	GORIES						
Hazardous wastes eliminated - kg/UF	5.3E-02	8.1E-03	0	1.6E-06	6.1E-02			
Non-hazardous wastes eliminated - kg/UF	6.5E-01	1.2	0	2.3	4.1			
Radioactive wastes eliminated - kg/UF	1.0E-04	1.1E-04	0	8.7E-07	2.1E-04			
	OUTFLO	ws						
Components destined for reuse - kg/UF	0	0	0	0	0			
Materials destined for recycling - kg/UF	0	0	0	0	0			
Materials destined for energy recovery - kg/UF	0	0	0	0	0			
Electricity power supplied to the exterior - MJ/UF	0	0	0	0	0			
Steam power supplied to the exterior - MJ/UF	0	0	0	0	0			
Gas power and process supplied to the exterior - MJ/UF	0	0	0	0	0			



Interpretation of Lifecycle





 Additional information on discharge of hazardous substances to the interior atmosphere, soil and water during the use and exploitation phase

Interior air

VOC and formaldehyde

The health classification of the product URSA AIR ZERO A2 / AIR32GTA is A+ according to the French order of 19 April 2011 on labelling of construction documents or wall or floor coverings, and paints and varnishes, regarding their emissions and volatile pollutants.



Mineral wools and health

Mechanical irritation of fibres

Mineral wool fibres are no longer classed as R38 for skin irritation and have not been since January 2009 (Directive 2009/2/EC) and therefore are not subject to any irritant classification. The thickest of these fibres (those with a diameter exceeding approximately 5 μ m) can, like any other foreign body, cause itching. This type of itching is a mechanical non chemical reaction and is temporary.

Carcinogenic classification of fibres

Mineral wool fibres have been exempted from carcinogenic classification according to: Regulation on classification and labelling of substances and mixtures Regulation (EC) n° 1272/2008 and its first update Regulation (CE) n° 790/2009. They have in fact successfully passed the tests established by this Regulation and their biopersistance is lower than the values defined in note « Q » of this text. **This exemption is certified by the EUropean Certification Board** (EUCEB - www.euceb.org).

The EUCEB certifies that fibres conform to note « Q » of the Regulation (EC) n° 1272/2008. The EUCEB guarantees that the exemption tests have been executed in conformance with European protocols, that industrial entities have control procedures in place during manufacture of the products, and that third parties inspect and approve the results.

The industrial entities in respect of EUCEB undertake as follows:

- To provide a test report compiled by a EUCEB recognised laboratory providing proof that the fibres satisfy one of the four exemption conditions established in note « Q » of Regulation (EC) n° 1272/2008,
- Twice yearly, to undergo production inspection by an independent third party recognised by EUCEB (sample taking and conformance with initial chemical analysis),
- To set up internal control procedures in each factory.

The products with this certification are recognisable as they have the EUCEB logo affixed to their packaging:





> Carcinogenic classification of fibres

The recommendations for installing the insulating materials based on mineral wool are similar to those usually applicable to all sites and are as follows:



Couvrir les parties du corps exposées. Dans un endroit non ventilé, portez un masque jetable.



Se rincez à l'eau froide avant de se laver.



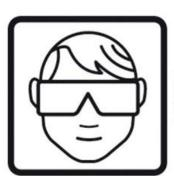
Nettoyez avec un aspirateur.



Ventilez le lieu de travail si possible



Respecter la réglementation sur les déchets



En cas de travail au dessus de la tête, portez des lunettes

Furthermore, measurements carried out on construction sites show lower average exposure levels of the professionals installing the mineral wool insulation than those measured on production sites. These measurements were carried out at the request of FILMM by the approved bodies on construction sites in France.



	Individual measurements carried out by operators							
Types of application	number of measurement s	average	medium	probability of exceeding the limit value of professional exposure				
		(f/ml)	(f/ml)	(1 fml)				
Walls - glass wool on metallic structure	9.	0.1.	0.07.	0.07%				
Walls- lining	7.	0.23.	0.19.	2.01%				
Roofs- Blown glass wool	8.	0.09.	0.05.	0.12%				
Reinforced walls-Glass wool	4.	0.08.	0.06.	0.00%				
Projection -slag wool (feed operator)	6.	0.07.	0.06.	0.00%				
Projection -slag wool (projector)	10.	0.07.	0.06.	0.00%				

Table: Results of measurements of exposure to mineral wool fibres carried out in 2006 and 2007 on construction sites in France (source: FILMM)

Fibres during service life of the building

The Indoor Air Quality Watchdog (OQAI) measured concentrations of mineral fibres in ambient air during their pilot study in 2002. These results according to OQAI did not show "apparent specificity of indoor areas. The values measured are in the order of 10-4 fibres per litre without any marked difference between the interior and the exterior for all the sites measured. "

Analysis of these results and the prioritisation of pollutants carried out by the OQAI led to the decision not to repeat measurements of fibre concentration in indoor air of domestic housing during their 2003-2005 campaign.

Mineral wool fibres represent only an infinitesimal part of the breathable particles and fibres present in the atmosphere. In premises for private or collective use, the levels of exposure are in the order of 0.0002 to 0.005 fibre/ml, that is 1/200th of the professional limit exposure value (Schneider T., 1995).

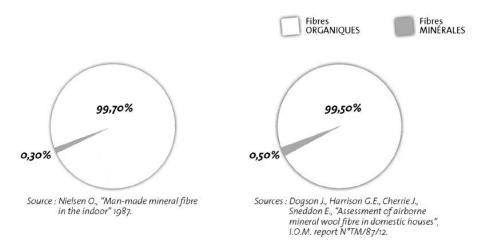


Figure . The fibres breathed in interior air



Radioactive emissions

Not tested

Soil and water

Not pertinent to the product concerned for this FDES

Contribution of the product to quality of life in the interior of buildings

Characteristics of products contributing to the conditions of hygrothermal comfort in the building.

Wall insulation contributes to a healthy and comfortable environment, and increases thermal comfort by reducing the effects of cold walls.

Fitting with a vapour barrier prevents any risk of condensation in walls.

Insulation, in addition to contributing to comfort, reduces indoor temperature which leads to reduction in energy consumption

Mineral wools offer an extensive choice of thicknesses and thermal resistance in their manufacturing processes. Thermal conductivity of mineral wools is between 0,030 W/mK and 0,040 W/mK.

The R thermal values and suitability for use have been certified by ACERMI which guarantees the reliability of the declared performances. In addition, they conform to the CE marking in accordance with standard EN 14303 for the building manufactured products. The ACERMI/AENOR certificate number for the product is: Nº AENOR 020/003539

Mineral wool is naturally rot-proof and non-hydrophilic when used in building and construction. It does not retain water and if it accidentally gets wet it recovers its initial properties once it is dry again.

The natural flexibility of the products and their dimensions make them easy to install, facilitate precision when cutting, ensuring thermal performance of the wall with perfect caulking.

Characteristics of products contributing to acoustic comfort conditions of the building.

Mineral wools are, by their nature, effective products for use in insulation and in acoustic correction as a result of their flexibility and open porosity.

In products designed for filling cavities (partitions, linings) wool has a shock absorbing role with its "mass spring mass" system. It is independent from the cladding material.

In products used on floating floors or for linings the wool ensures mechanical connection of the cladding

For products designed for corrective acoustic use (decorative ceilings, cladding, murals) the absorption coefficient α w indicates suitability for use.

Due to their constituent materials, acoustic and fire safety requirements are both met.

Characteristics of products contributing to visual comfort in the building.

Not applicable because in normal conditions of use the product is not visible, either inside or outside the building.

Characteristics of products contributing to visual olfactory comfort in the building.

Not tested



Additional information

Scope of verification for the FDE&S

The product URSA AIR ZERO A2 / AIR32GTA with 25 mm R= 0,78 m²·K/W is framed in the context of the checks defined below:

6.-Characterisation of products: (Rigid Panels AIR)

Binding agent: Phenolic with low emissions with a rate of 11 to 13 %

Volume mass: Between 60 and 80 kg/m3 Thicknesses: between 25 and 40 mm

Exterior surfacing: Alu-Kraft / Tissu Verre-Alu / Alu-Renforcé

Interior surfacing: Reinforced glass fibre/ Glass fabric / Alu-Kraft / Alu-renforcé

Packaging: Cardboard box/no box

Palleting: standard wood pallet 3x 1,2 with plastic film LDPE, HDPE

Factories: El Pla

Limits for each factory

	MINI	MAX
	Total life cycle	Total life cycle
	(per m2)	(per m2)
Global warming	4.90E+00	7.07E+00
Deterioration of the ozone layer	6.35E-07	8.58E-07
Acidification of soils and water	2.90E-02	4.09E-02
Eutrophication	5.42E-03	7.51E-03
Formation of photochemical ozone	2.24E-03	3.29E-03
Exhaustion of abiotic resources -elements	1.20E-06	1.60E-06
Exhaustion of abiotic resources - fossil fuels	7.97E+01	1.18E+02
Air pollution	9.70E+02	1.36E+03
Water pollution	2.75E+00	4.05E+00
Use of renewable primary energy, to the exclusion of renewable primary energy resources used as raw materials	1.34E+00	4.20E+00
Use of renewable primary energy resources used as raw materials	1.25E+01	1.46E+01
Total use of renewable primary energy resources	1.43E+01	1.84E+01
Use of non-renewable primary energy, to the exclusion of non-renewable primary energy resources used as raw materials -	7.17E+01	1.05E+02
Use of non-renewable primary energy resources used as raw materials	1.24E+01	1.96E+01
Total use of non-renewable primary energy resources	8.41E+01	1.25E+02
Use of secondary material	9.01E-01	1.24E+00
Use of renewable secondary fuels	0.00E+00	0.00E+00
Use of non-renewable secondary fuels	0.00E+00	0.00E+00
Net use of fresh water	1.48E-02	1.93E-02
Hazardous wastes eliminated	4.44E-02	7.86E-02
Non-hazardous wastes eliminated	3.52E+00	4.96E+00
Radioactive wastes eliminated	1.77E-04	2.81E-04
Components destined for reuse	0.00E+00	0.00E+00
Materials destined for recycling	0.00E+00	0.00E+00
Materials destined for energy recovery	0.00E+00	0.00E+00
Electricity power supplied to the exterior	0.00E+00	0.00E+00
Steam power supplied to the exterior	0.00E+00	0.00E+00
Gas power and process supplied to the exterior	0.00E+00	0.00E+00