

# **AMRE** ANSWER GUIDE

# **Building Maintenance Parts and Supplies** 2018-2019 CATALOGUE

exclusive full year guide!

**www.amresupply.com** 1.800.661.9891

Don't for United Login online for wholesale pricing!

appliance parts . plumbing . sink repair parts . lighting fixtures bulbs . mops . brooms . vacuums . cleaning chemicals . floor care odour care . paper products . bathroom fans . air conditioning floor fans . extinguishers . safety . tools . garburators door security . door hardware . pulls . LED . door knobs baseboard heaters . hot water tank . fittings . sinks thru the year... toilets & repairs . faucets . and more



Property Performance Centres

Print Date June 1, 2018 Full Year Edition



# ARE SUPPL

**Property Performance Centres** 

# **SUPPORT**

"Our trained professionals are dedicated to helping with all your requirements"

- National Care Center
- Industry Trained Staff
- Dedicated Representatives

# **PRODUCTS**

"Quality parts and products you need, in-stock and priced right!"

- Unsurpassed Selection
- Quality Products
- Trusted Brands

# **PROPERTIES**

"We cater to all types of buildings - commercial to residential. Providing the parts and products you need"

- Hospitality & Healthcare
- Warehouse & Industrial

# - Commercial & Residential

# SERVICES

"At AMRE, you will find all of the tools and services you need to get the job done fast!"

- Special Order Services
- Online Tools
- Simple Solutions



"With pickup locations and same day shipping, get your parts fast and easy!"

- Walk-in Locations
- Canada Wide Distribution
- Delivery Fleet









www.amresupply.com 1.800.661.9891



New Surrey Location Coming

# Across Canada . western . central . east

# or online!





# **AMRE. 24/7** we have you covered



#### Website

www.amresupply.com Amre's website has all of the tools you need to get all of your answers at a click of a button.



#### **AmreChat**

**Instant Answers Online** Use the online Amre chat for fast knowledgeable customer service support. Available during regular business hours.



#### **AmreMobileWebsite**

AmreMobile website. Look up model#'s, check pricing, check stock and place an order right from the palm of your hand! www.amresupply. com/mobile



#### Phone . Fax

**Amre Customer Care** Friendly, helpful service from our industry experts! Any questions, anytime! We now have french speaking operators ready to take your call!



#### Email

customercare@ amresupply.com Send us questions or pictures of the "hard to find" parts you're looking for, we can help you out!



#### **Social Media**

Facebook & Twitter New product releases, events and online specials only available on the Amre Facebook & Twitter pages.



# **Locations Across Canada**

Stop in one of our Amre store locations to see our great selection of products.



www.amresupply.com 1.800.661.9891

**Edmonton S 5020 - 75 St.** (780) 461-2929

Fax: 780-465-4271

Winnipeg **1370 Sargent Ave.** (204) 775-8409 Fàx: 204-786-5718 legaCenter 11413-120 St

(780) 426-2673 Fax: 780-784-1222

Hamilton **16 Brockley Drive** (905) 560-2673 Fax: 905-560-2405

MegaCenter

#101, 5760 - 9th Street SE (403) 243-6662 Fax: 403-243-9368

2443303000 MegaCenter 2161 Midland Ave.

(416) 412-7278 Fax: 416-412-7890

MegaCenter **7671 Alderbridge Way** 

(604) 273-7377 Fax: 604-279-2310

London 1761 Oxford St. East (519) 451-2300 Fax: 519-451-3361

Saskatoon 411A - 50th St. E. (306) 955-2673 Fax: 306-955-3992

Windsor Unit 1, 5900 Rhodes Dr. (519) 250-0000 Fax: 519-250-8621 **Surrey** #**101, 5433 - 152 Street** (604) 575-9727 Fax: 604-575-5077

MegaCenter

**Unit 5-4800 Eastgate Parkway** (905) 625-1267

**Ways to Pay:** 

Convenient EXPRESS Account or our ENTERPRISE Charge Account. Other methods of payment.

We accept:



PH: 1.800.661.9891 FAX: 1.877.456.3336 customercare@amresupply.com



PH: 1.877.456.7448 FAX: 1.800.875.5893

accounts.receivable@amresupply.com

# AMRE HEADLINES



# **Don't Forget to Login to See Your Wholesale Prices!**

We encourage you to **request a login on our website** to utilize more of the features that can save you time and money.

One of the biggest perks of logging in is wholesale pricing! Enjoy AMRE office tools, create shopping lists, view your purchase history, create and manage users, and view invoices, backorders and statements.

# **ProPick**

Let our AMRE pros pick the parts for you!

Look for the ProPick symbol for our expertly chosen, tried and true recommendations. We have exactly what you are looking for, in-stock at your convenience. *AMRE Supply, making business easier everyday.* 

# Shipping Charge Change



change to our flat rate shipping charge.

Effective May 9, 2018,

our flat rate shipping

within Provinces will be \$12.99, while Territories will remain at \$34.99.

We thank you for your continuous support and look forward to working with you in the future.



We are still celebrating the past 50 years and thanking our customers with special events, contests, exclusive sales, and so much more. To be informed of our 50th year celebrations, keep a close eye on our website, subscribe to our e-newsletter, and follow us on our social media channels.

Our 50th year anniversary continues as 2018 goes by!

We'll be running our Gear Up promotion in July and November, 2018. Any purchase over \$100 will receive a peel and reveal ticket to instantly win prizes!

Keep watching our website for announcements on our annual Customer Appreciation BBQs!

On behalf of all the staff and management of AMRE Supply, we would like to take this opportunity to thank all of our customers for your business over the past 50 years. We appreciate your support and we look forward to an exciting future with greater milestones.

# **News. Headlines. New Products**



We are proud to announce that our new website is almost ready to be launched! The updated site will be have a fresh new look, be mobile-friendly, and includes new features to make it easier to navigate. Stay tuned to our social media channels for the official launch date.



Did you know that you can lease **equipment?** We have partnered with National Leasing Company to offer you affordable payment options on a variety of our products. Leasing will allow you to easily upgrade your equipment while conserving cash.

# **Equipment leasing benefits:**

- Get your equipment fast
- Increased buying power
- Custom payment streams
- · Potential tax benefits
- · Dedicated support
- Five-minute application
- 24, 36, and 48 month leases
- \$3500.00 Minimum



**Waste Disposal** 





Mailboxes

Order by <u>4pm for 24-48hr shipping</u> to almost anywhere in Canada!



At AMRE Supply, we understand the importance of receiving your order quickly to ensure that your facilities needs are met. It is our goal to provide you with the best service possible in order for you to meet these needs, and exceed them.

# **24 Hour Shipping Promise**

# **Local Delivery Area Destinations**

Destinations within our branch locations' delivery area will be delivered Same or Next Business Day by our fleet of AMRE delivery trucks.

#### **Out of Area Destinations**

Any orders received by 4:00 p.m. local time will be shipped out within the Same Business Day. With 12 locations across Canada, shipments will reach most areas with 24 hours and 48 hours for more remote destinations.

Larger pallet orders shipped by truck may require more time.

# Don't forget to login to see wholesale pricing www.amresupply.com

# **News . Headlines . New Products**



We have hundreds of informative videos to help make maintenance easier, for all properties. These videos are sure to help you get the job done right, and done quickly, which means saving time and money. New videos and video series are constantly being added so make sure that you hit the subscribe button!

Specific model repair videos for Plumbing, HVAC, Appliance, Seasonal, and More...

Our different video series focus on: Lighting, Bathroom Faucets, Home Electronics, Flushometer Repairs, Janitorial Tutorials, Gas Furnaces, Humidifiers, Toilets, and Heating.

These and so much more can be found on the AMRE website and on our Youtube Channel!

www.AmreSupply.com www.Youtube.com/AmreSupply







# **LED Update**

As LED technology continues to improve, the broad scope of LEDs available have replaced many incandescent and compact fluorescent lights. As incandescent and CFL's are phased out, AMRE Supply will be slowly removing incandescent and CFLs lamps from our inventory. LED's offer low wattages, higher light output, lower prices, government incentive rebates, and traditional designs to make it an easier choice than ever. We offer competitive pricing on our huge selection of LEDs.

If you find that choosing an LED can be confusing, check out the helpful lighting tips on our website or watch the Lighting Spec. Sense series of videos on our YouTube for brief information.

You can also contact our National Customer Care where they will guide you to choosing the right solution for your needs. In a quick minute, you will know what to look for when it comes to comparing brands or SKUs.

From lumen light output and colour temperature, to CRI and wattage, we will explain the differences so you can make the best choice for your facilities needs.



# **Seasonal Product Selection**

AMRE has the parts and products you need to keep your property performing year-round!

# **Cold Weather**

Ice Melters, Ice Scrapers, Snow Brushes, Snow Shovels, Spreaders, Milwaukee Heated Gear, Gloves

# **Warm Weather**

Hoses, Pest Control, Shovels & Spades, Spray Guns & Nozzles, Spreaders, Sprinklers, Sunscreen, Wheelbarrows

# **All Season**

Zone Valves, Janitorial Products, Lighting, Filtration, Boiler Repairs, Controls, Thermostats, and more.





Check out these nextly added items.

# New!

# New Products! Below is a list of

great new items so

watch for this **new symbol** throughout!

Janitorial
Rubbermaid Enhance9
Rubbermaid Resist11
Service Cart15,16
Moving Blanket16
Finish20
Wood Floor Cleaner22
Certainty Brand28
Body Shampoo39
Hand Cleanser41, 42
Urinal Odour Barrier Fluid47
Malodour Eliminator50
Vehicle Air Freshener50
Refresh Brand50
Squeegees56
Sponge57
Brooms59
Microfibre Mops62
Bucket66
Needle Disposal67
Shop Vac74
Vacuums76
Vacuum Bags77
Steam Cleaner85
Plumbing
Urinal147
Gasket151
Flapper153
Toilet Lever154
Toilet Push Button157
Delta Shower Head166
Viega ProPress fittings173
Sharkbite Hose Bibb174
Frost-Free Wall Hydrant176
Moen Faucet180
Delta Faucet182

#### **Safety**

Needle Disposal	279
Hearing Protection	280
Gloves	.282, 283
Pest Control	285

#### **Lighting / Electrical**

Lighting / Liceti	IGai
Fixtures91, 93, 95,	100, 101
Extension Pole	111
Receptacle	134
Switches WIFI	137
Extension Cord	140
Smoke Alarm	.143, 144
Door Bell	146

#### **Appliances**

Danby	225
Frigidaire	226
Fridge Parts	228
Range Parts	229-232
Rangehood	233
Dishwasher Parts	236

#### **HVAC**

Bathroom Exhaust Fans239,	240
KMC Sensors/Actuators	.254
Zone Valve Parts	.255
Boiler Maintenance	.263
Humidifier Parts	.271
Fans	.274
Air Conditioners	.275
Vacuum Pump	.276

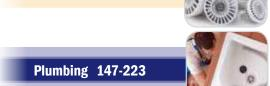
#### **Hardware & Tools**

manumant & noon	3
Door Levers	288
Door Latches	289
House Numbers	301
Sliding Glass Door Pull	304
Window Roller	
Mirror	314
PVC Cement	320
Gorilla Adhesive	321
Gorilla Tape	323
Gorilla Silicone	326
Garden Hoses	334
Striping Machines	338
Striping Paint & Stencils	338
Paint Covers	340
Knives	341
Milwaukee Stud Finder	353
Milwaukee Measuring Tape	

# Table of Contents Complete Year Jimbw.

























Seasonal 332-337





**Tools 338-357** 

Index & Terms 358-363





Encore Repair Parts ......195
Price Pfister Repair Parts .....202

 Valley Repair Parts
 .206

 Flush Valve
 .210

 Delta Repair Parts
 .210

 Moen Flushmeter Parts
 .216

 Toto Flushmeter Parts
 .218

 Zurn Flushmeter Parts
 .220

 Pump Accessories
 .221

Hot Water Tank Repairs.....223

Watch the Amre website for more great NEW items added regularly!

www.amresupply.com

# interior waste containers and accessories





- Bottom Handles - Cinches
- Venting Channels



37.9L (10gal) 15-5/8" D X 17-1/8" H Bag: 26" x 36"

261000GRAY Gray 261000WHT White 261000YEL 261000RED Yellow Red

75.7L (20gal) 19-1/2" D X 22-7/8" H Bag: 30" x 38"

1779734 Black 262000GRAY Gray 262000WHT White 262000YEL Yellow 262000RED Red 262073BLUE Blue Recycle

121.1L (32gal) 22" D X 27-1/4" H Bag: 35" x 47"

Gray 1867531 Black 263200GRAY 263200WHT White 263200RED Red 263200YEL 263273BLUE Yellow Blue Recycle

166.6L (44gal) 24" D X 31-1/2" H Bag: 42" x 48"

264360BLA Black 264360GRAY Gray 264360WHT White 264360RED Red

264360YEL Yellow 264307BLUE Blue Recycle



**Venting Channels:** 



**Bottom Handles:** Allow for easier dumping & handling

**Cinches:** No more tying knots with 4 cinch positions








#### **BRUTE CONTAINER ACCESSORIES**


LIDS			
Part#	Description	Colour	FIG.
260900GRAY	Lid for 2610	Gray	Α
260900WHT	Lid for 2610	White	Α
260900RED	Lid for 2610	Red	Α
260900YEL	Lid for 2610	Yellow	Α
261960GRAY	Lid for 2620	Gray	Α
261960WHT	Lid for 2620	White	Α
261960RED	Lid for 2620	Red	Α
261960YEL	Lid for 2620	Yellow	Α
261960BLA	Lid for 2620	Black	Α
263100GRAY	Lid for 2632	Gray	Α
263100WHT	Lid for 2632	White	Α
263100RED	Lid for 2632	Red	Α
263100YEL	Lid for 2632	Yellow	Α
1867532	Lid for 2632	Black	Α
264560GRAY	Lid for 2643	Gray	Α
264560WHT	Lid for 2643	White	Α
264560RED	Lid for 2643	Red	Α
264560YEL	Lid for 2643	Yellow	Α
264560BLA	Lid for 2643	Black	Α

DOLLY			
Part#	Description	Colour	FIG.
264000BLA	F2620 to 2655	Black	J
264600BLA	Tandem foldable		
	2620 to 2655	Black	K

CADDY BAGS			
Part#	Description	Colour	FIG.
9W8700YEL	For 2643	Yellow	M
HC0039	Caddy Bag	Yellow	N











Ν









# Waste Containers





9510G Lid sold separately

#### Interchangeable, colour-coded tops

 Part#
 Description

 9510G
 87.1L (23gal) (30" Hx20" Lx11" W), Grey

 9512
 87.1L (23gal) (30" Hx20" Lx11" W), Black

 9513
 87.1L (23gal) (30" Hx20" Lx11" W), Blue Recycle

9501G Paper top for recycle bins9503 Bottle and Can top for recycle bins

9515 Swing lid

Globe Slim Container is space efficient. Perfect for restaurants, bars, hotels, and anywhere with tight spaces. Colour-coded lids for waste separation: slotted blue top for paper; green round-hole top for glass bottles, jars, and metal cans; black swing top for general refuse.

(Min bag size: 30" x 38")







# Untouchable Square Recycling Container

Size **Dimensions** 356973BLUE 87.1L (23gal) 16.5"x15.5"x30.9" 395873BLUE 132.5L (35gal) 19.5"x19.5"x27.6" Accessories Size Description 269000BLUE 87.1L Paper recycle 279400DBLUE 132.5L Paper recycle 269100BLUE 87.1L Bottle/Can 279100DBLUE 132.5L Bottle/Can

Rubbermaid Sleek design for professional look, c/w recycle symbol and bag cinch.





Pro GRADE

#### **Commercial Recycling Box**

**571473BLUE** 14gal 20.75"L x 16"W x 14.75"H **571873BLUE** 18gal 25.75"L x 16.5"W x 26.5"H

Rubbermaid Built-in handles, stackable or nesting, Commercial grade for years of use indoor and out.



Min. Bag Size

32"x42"

40"x42"

#### **Desk Side Recycling Container**

Part# Size Dimensions 295573BLUE 12.9L(13.58qt) 11.4"x8.25"x12.1" H Min. bag size 20" x 22"

**295773BLUE** 39L(41.25qt) 15.25"x11"x19.9" H *Min. bag size* 26" x 30"

Rubbermaid Container c/w recycling symbol, Perfect solution to place beside desk side trash cans



#### **Recycling Containers**

2 hole wall mount3 hole free standing

FROST Blue and grey two tone finish. Includes two plastic liners and. category labels in French and English. Optional metal liners (315-500G). Each liner has a 67L (17.7gal) capacity.

316 additional features:

Anchors included to secure, indoor and outdoor, adjustable feet, tumbler lock and keyed.







# Ask us about Rubbermaid ENHANCE Commercials Products.

Affordable and designed to fit your look and space!







## interior, waste basket





#### 6.6L (7qt) 8-7/8"L x 6-3/8"W x 10.8"H

254000BEIG Beige

(Min bag size: 20" x 22")



#### 13.2L (14qt) 11-1/8"L x 8-1/4"W x 12-1/4"H

254100GRAY Gray 254100BLA Black 254100BEIG Beige

(Min bag size: 20" x 22")

Rubbermaid Fire Resistant Wastebasket. Long lasting fiberglass, resists chips and dents



**Fire Resistant** Models also available

#### 12.9L (13.5qt) 11-3/8" L x 8-1/4" W x 12-1/8

295500BEIG Beige 295500BLA Black (Min bag size: 20" x 20")



#### 26.6L (28qt) 14-3/8" L x10-1/4" W x15'

295600BEIG Beige 295600BLA Black (Min bag size: 24" x 24")



### 39L (41qt) 15-1/4" L x 11" W x 19-7/8" H

295700BEIG Beige 295700BLA Black

(Min bag size: 26" x 30")

Rubbermaid Wastebaskets. All plastic construction, rolled rims, easy to clean

Step

Front

End

Front

End



#### **Round Metal Wastebasket**

1302GY 27L

Manufactured from high quality steel with baked enamel finish. Reinforced wire rims for extra

# **Rubbermaid SlimJim containers**



Stainless	Steel w/Black		Resin (Pl	astic) Black
Part #	Size LxWxH	Step	Part#	Size
1901985	30L 17"x13"x22"	Front	1883609	30L 17"x11"x21"
1901986	30L 22"x10"x23"	End	1883610	30L 20"x12"x22"
1901992	50L 18"x14"x29"	Front	1883611	50L 18"x12"x28"
1901993	50L 23"x12"x29"	End		50L 21"x14"x28"
*Sizes are	rounded		*Sizes ar	e rounded

SlimJim containers are the perfect choice for any environment. FM approved, large foot pedal clearance, minimize noise, Liners sold separate see website, also available in 15L or 90L and other colors, dual recycling liners also available

#### **FEATURES:**

Slim Profile, small footprint. Fingerprint resistant stainless. Internal hinge protects walls. Liner retainer and cinch







Flip lid garbage can - White			
Part #	Size/Dimensions	Bag	Liner
302-NL	(54L/14gal) 13 3/4"W X 14 3/4"D X 26 3/4"H	26" X 36"	no
302	(41L/11gal) 13 3/4"W X 14 3/4"D X 26 3/4"H	26" X 36"	yes
301-NL	(80L/21gal) 13 3/4"W X 14 3/4"D X 34 3/4"H	26" X 36"	no
301	(64L/19gal) 13 3/4"W X 14 3/4"D X 34 3/4"H	26" X 36"	yes
300-NL	(105L/28gal) 13 3/4"W X 14 3/4"D X 42"H	35" X 50"	no
300	(80L/21gal) 13 3/4"W X 14 3/4"D X 42"H	35" X 50"	yes
FROST	narhage containers with flin ton l	id	

ROST garbage containers with flip top lid. Liners: 300-500 fits 300 Models, 301-500 fits 301 Models, 302-500 fits 302 Models

Complete Tops: 300-501 fits 300/301/302

**Janitorial** 

Flip	lid	garbage can
D4		Cina/Diman

Part #	Size/Dimensions	Colour	<b>Bag Size</b>	Liner
303	(50L/11gal) 15 3/4"W X 8"E X 33"H	White	26" X 36"	yes
303-NL	(50L/11gal) 15 3/4"W X 8"E X 33"H	White	26" X 36"	no
303-3	(50L/11gal) 15 3/4"W X 8"E X 33"H	S.S.	26" X 36"	yes
303-3NL	(50L/11gal) 15 3/4"W X 8"E X 33"H	S.S.	26" X 36"	no
304-NL	(77L/17gal) 21"W X 8"E X 39"H	White	35" X 50"	no
FROST ga	arbage containers with flip to	p lid.		

Liners: 303-500: For code 300, 80 litres (21 US, 17.5 imp. gal.), Dim: 23" x 13-1/4" x 7-1/4"

Complete Tops: 303-501:fits 303 white, 303-3-501:fits 303S.S.







#### 57 Litre (15 Gallon) 15-3/8" D x 36-1/2" H

816088BEIG Beige 816088BLA Black 816088BRN Brown

Rubbermaid Marshal Classic Container. Rugged construction resists dents and scratches, indoor use, fire safety.

25 gallon Avail. 3550 - Rigid Liner sold separate Bag Size: 35" X 47"







9W0000BLA

9W0100BLA 9W0400BLA

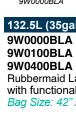
#### 132.5L (35gal) 31"H x 24"L x 24"W

9W0000BLA Blk Funnel Top 9W0100BLA Blk Dome Top

9W0400BLA Add on window wash kit

Rubbermaid Landmark series container. Style combined with functionality. Bolt down base for stability.

Bag Size: 42" X 48"



#### **BRUTE® Rollout Container**

9W2700GRAY Gray 189.3L (50gal) 9W2773BLUE Blue Recycle 189.3L (50gal) 29.8" L X 23.3" W X 36.8" H

9W2100GRAY Gray 246.1L (65gal) 9W2173BLUE Blue Recycle 246.1L (65gal) 29.8" L X 25.3" W X 41.8" H





9W2200GRAY 359.6L (95gal) Grav 9W2273BLUE Blue Recycle 359.6L (95gal) 35.4" L X 27.3" W X 45.6" H

Molded in foot tilt helps manoeuvre heavy loads. Blue is Recycle



#### 170.3L (45gal) 24 7/8" L X 24 7/8" W X 41 1/2" H

917388BEIG Beige 917388BLA Black

Rubbermaid modern styling and easy-to-service. For stadiums, parks, shopping malls and other high-traffic areas. Pedestal base ring for stability and security. 4 Openings.

Bag size: 42" X 48'







#### 125L (28gal) 18.5"D x 30"H

310-S Satin Stainless Steel Ideal for high traffic areas requiring the quality and durability of an all stainless unit without the commitment of wall mounting. Perfect for lobbies and reception areas.



2020-BLACK

160L (42.3gal) 28.5" H X 23" D

2020-RED **2020-BLACK** 2020-GREEN\* **2020-YELLOW** 2020-BLUE

Frost Stingray Waste Receptacle. All metal construction, rotational moulded heavy duty plastic liner. Side opening, latch closing. Customized colors also available Bag Size: 35" x 50"



#### 76L (20gal) 17" Dia. X 25" H

12143NL

All Galvanized cans and lids are made of 30 gauge metal.

12143L Lid for 12143NL Bag Size: 26" x 36"



# Dent Resistant Corresion Resistant Fade & UV Resistant. Stain & Craffiti Resistant



Ask us about Rubbermaid RESIST **Commercials Products.** 

Combining lasting durability with designer looks to compliment any environment





# **New** Upgraded Series Garbage Bags!

We are happy to announce our new series of Garbage Guts garbage bags by Polyethics

#### **GG Series**

Polyethics is the first manufacturer to use 100% recycled material to create 100% degradable products which are 100% recyclable, but that doesn't have to mean a lesser quality bag. Try and see the Polyethic difference

Utilty- Good for light trash, kitchen and waste basket liners

Regular - General use, all purpose bag Strong - Good for heavier garbage

Extra Strong - Thicker and stronger, for extra strength needs

XX Strong - Super strength for demanding needs

Size

XXX Strong - Contractor grade 3mil thick, highest quality

High Density - Premium quality for wet trash, good for food service areas



**Price** 





#### 2800 Series Frosted High Density

Premium quality with exceptional strength. Ideal for heavy wet trash. Popular for food service, malls, lunch rooms, office areas, laundry etc... Packed in easy to dispense mini rolls

Frosted . White	. Clear . B	lue Garbage	Bags		
New Part#	Size	Capacity	Qty.	Strength	Price
White GG2022RW	20" x 22"	32 to 45L	500	Regular	
Clear GG2636RC GG3038RC GG3550SC GG3550XSC GG4248SC GG4248XSC	26" x 36" 30" x 38" 35" x 50" 35" x 50" 42" x 48" 42" x 48"	77 to 98L 115 to 187L 115 to 187L		Regular Regular Strong Extra Strong Strong Extra Strong	
Frosted High I 2822-90 2863-90 2875-90 2877-90	20" x 22" 30" x 38" 36" x 50" 43" x 48"		1000 500 250 200	Utility Regular Strong Strong	
Blue GG2636RBL GG3038XSBL GG3550XSBL	26" x 36" 30" x 38" 35" x 50"		250 125 100	Regular Extra Strong Extra Strong	

# Garbage Bags **New Part#**

Black GG2022RB GG2224RB	20" x 22" 22" x 24"	32 to 45L 32 to 45L	500 500	Regular Regular
GG2636RB	26" x 36"		250	Regular
GG2636SB	26" x 36"		200	Strong
GG2636XSB	26" x 36"		125	Extra Strong
GG3038RB	30" x 38"	77 to 98L	250	Regular
GG3038SB		77 to 98L	200	Strong
GG3038XSB		77 to 98L	125	Extra Strong
GG3550RB GG3550SB		115 to 187L	200 125	Regular Strong

Capacity

GG3550XXSB 35" x 50" 115 to 187L 75 **GG3550XXXSB** 35" x 50" 115 to 187L GG4248SB

XXX Strong 42" x 48" 125 to 225L 100 Strong GG4248XSB 42" x 48" 125 to 225L 100 Extra Strong

35" x 50" 115 to 187L 100

### WILLIAM STATE

**GG3550XSB** 



Α





Extra Strong

XX Strong

Qty. Strength



D

# **Looking for a** specific brand, style, strength or size of garbage bag?

Ask our customer service team today. Many other options are available on request.

#### Colour Mil Cap. Part# Size Case Use Tall Kitchen A) 40242M 24" x 28" White 0.7 45L 30/cs B) 31422 31" x 42" XL Outdoor Black 121L 20/cs 33" x 48" C) 33483 Contractor HD Black 3 159L 32/cs D) 30482 30" x 48" Lawn & Leaf 20/cs Clear 98L

# **Calculator To Determine Bag Dimensions**

To Fit Round Containers Diameter of Container: x 1.57083 Bag Width = Diameter of Container + Height of Container + Overhang



#### To Fit Square or Rectangular Containers

Total 4 Sides of Container: Bag Width = The smallest of the 4 sides + Height of Container + Overhang Bag Length =



12

Bag Length =







#### Cease-Fire Cigarette Butt Receptacle

**26800** Gray

Flame-retardant poly won't rust, dent or crack. Simple to empty, tie-down notches, rain bonnet keeps rain out.



#### 12 1/4" L X 12 1/8" W X 39 7/8" H

9W3000BLA Black 9W3000SSTON Sandstone

Tuscan Style, combines clean good looks with easy Groundskeeper® maintenance. Stainless steel snuff plate minimizes smoldering.



#### 39" L X 13" W

9W3300AGBRNZ **Bronze** 9W3300BLA Black

Smoke management receptacles

All-metal construction, unobstructed funnels to reduce jamming. High-capacity receptacles for heavy traffic areas. Domed tops for weather resistance. Integrated padlock tabs provide security against tampering and theft.



#### 12 1/4" L X 12 1/8" W X 39 7/8" H

257088BLA Black 257088BEIG Beige 257088BRN Brown

Classic style, restricted opening shields cigarette butts from view, weather and flow of oxygen. Two-piece design makes cleaning quick and easy. Inner galvanized steel canister securely holds large quantities of cigarette waste.



#### Rubbermaid smokers pole.

R1SM Silver Metallic

R1BK Black

Simple space saving design. Durable aluminum UV powder coated construction. Quick release feature for easy maintenance.



#### 18" L X 11 5/8" W

9W3200SSBLA Stainless Steel Smoke management receptacles

All-metal construction, unobstructed funnels to reduce jamming. High-capacity receptacles for heavy traffic areas. Domed tops for weather resistance. Integrated padlock tabs provide security against tampering and theft.



909-100

# **Frost Wall or Post Mounted Ashtrays**

Part# Size Dimensions

1 L 9" H X 7" W X 3" E 908 909 2.3 L 13.5" H X 9" W X 5" E

48" H X 6" Post

Heavy duty all stainless unit is ideal for pedestrian common areas. 18 gauge stainless steel, 304, # 4 brushed finish

(18 and 20 ga. on Code 908).

Replacement liner for 909 available, part# 909-500.



#### Frost Outdoor Ashtray (6L)

Black w/ Stainless Steel. Manage entrance and smoking areas with style. 18 gauge stainless steel 304, black powder coating. Tumbler keyed locked, large capacity receptacle.

3-3/8" x 6" x 18-3/4"

Easy Install. Easy Cleaning. Holds 1,500-1,800

S25 White B25 Black Silica Sand. Used for all types of ash urns. 5 x 5lb bags







## interior . exterior waste





#### **Mobile Collector - Black**

**9T1700BLA** Utility 1/2 Yard 300 lbs 56 3/4" L X 28" W X 38 5/8" H 9T1800BLA Standard 1 Yard 600 lbs 72 1/4" L X 33 1/2" W X 43 3/4" H

130700BLA Optional Lid 56 ."L X 28 ." W X 9"D

Industrial strength construction transports heavy loads with ease. Seamless one-piece molded truck bodies with reinforced lip.



#### **Mobile Collector - Black**

9T1300BLA Utility ½ Yard - 450 lbs

57 1/8" L X 26 7/8" W X 33 7/8" H

9T1400BLA Standard 1/2 Yard - 850 lbs

57 3/8" L X 26 7/8" W X 33 7/8" H

9T2200BLA Optional Lid 52" X 27 7/8" X 9" H

Fits through standard commercial & onto elevators easily.



#### **Mobile Collector - Black**

**9T1500BLA** Utility ½ Yard - 1250 lbs 70 ¾" L X 33 ½" W X 42 ¼" H

9T1600BLA Standard 1 Yard - 2100 lbs 70 ¾" L X 33 ½" W X 42 ¼" H

9T2300BLA Optional Lid 66 5/8" X 34 1/2" X 9" H

Fits through standard commercial & onto elevators easily.



**130400BLA** Utility 1/2 Yard - 450 lbs 56 <sup>3</sup>/<sub>4</sub>"L X 28"W X 38 5/8"H

130500BLA Standard 1/2 Yard - 850 lbs 60 1/2"L X 28"W X 38 5/8"H

130600BLA Heavy Duty 1/2 Yard - 1400 lbs

60 ½"L X 28"W X 38 5/8"H

130700BLA Optional Lid 56 1/2"L X 28 1/2" W X 9"D

Inset wheels, protect walls, fixtures & patrons. Easy to clean & resists pitting & corroding. Optional domed lids available.



#### Spring Platform Trucks - Black

461100BLA 14cu.ft 500lbs 44 1/8" L x 31" W x 32 1/2" H 461800BLA 20cu.ft 600lbs 48" L x 34 1/8" W x 36 1/2" H

Spring platform brings contents to a convenient working level for safer and less-fatiguing handling of material. Conceals loads without reducing capacity.

#### **Waste Collection Trucks - Gray**

#### Standard series

460800BLA 8cu.ft 300 lbs 38" L x 26" W x 28 1/8" H 461200BLA 12cu.ft 400lbs 42 3/4" L x 28" W x 33" H **461900BLA** 20cu.ft 600lbs 48" L x 34 1/8" W x 36 1/2" H

#### **Executive series with quiet casters**

1867538 12cu.ft 400lbs 42 3/4" L x 28" W x 33" H **461400BLA** 14cu.ft 500lbs 44 1/8" L x 31" W x 32 ½" H 461600BLA 16cu.ft 500lbs 43 3/4" L x 31" W 37" H

16cu.ft 1000lbs 43 3/4" L x 31" W 37" H 1867537 **460900BLA** Optional Lid 4608 38 3/4" L x 25 3/4" W x 8 1/2" H **461300BLA** Optional Lid 4612 43 1/8" L x 27 1/2" W x 8 1/2" H **461500BLA** Optional Lid 4614/4616 44 1/8" L x 31" W x 8 ½" H

**461700BLA** Optional Lid 4619 48 ½" L x 34" W x 8 ½" D Material transport and laundry handling. Metal frames, durable support.

Conceals loads without reducing capacity. Diamond wheel placement for manoeuvrability.



**9W7300BLA** 120gal/400lb cap., 52.5" L x 27.5" W x 42.5" H

9W7200BLA Optional lid

SlimJim 23gal optional 354060BLA

Highly manoeuvrable, versatile waste and linen collection and sorting system. Can liner retainer, large 12" wheels and 5" non marking locking casters, easy access rear doors, storage area and more.



**Janitorial** 







1881749 4 Bushel 24.1"L x 20.3"W x 24"H

1881750 8 Bushel 35.7"L x 24.1"W x 34.6"H

1881781 2 x 4 Bushel 35.7"L x 24.1"W x 34.6"H

Durable, easy to maneuver basket truck efficiently transports large, bulk loads, then conveniently collapses to minimize storage footprint. Easy clean detachable bag, premium casters with bumper guards. 220lb capacity.











# 3 Shelf 38-7/8"L x 20-1/8"W x 38"H

#### 9T6800BLA

300lb, smooth casters, quiet rolling easy cleaning. Elegant and versatile. Ergo design. Solid gentle bumper bottom.



#### Trademaster Cart w/4 drawers

#### 451388BLA

40-5/8" L x 18-3/8" W x 33-3/8" H, 500lb cap. 453388BLA

1 Door 49" L x 26-1/4" W x 38" H, 750lb cap. Low maintenance, rust, dent and chip proof. 5" Non-marking castors, c/w key lock.





#### 3 Shelf - with wheels

33"L x 17"W x 37"H, 200lbs cap. 5002G

40" x 19"W x 37"H, 300lbs cap. Strong, sturdy handles. Ideal for offices, restaurants, healthcare facilities, or hotels.



#### 31-1/2" L x 27" W x 42" H

#### 9T5700BLA

9T5800BLA w/1 cab.

Commercial Grade Ladder Cart. Carries 6ft. ladder, will hold long items, tools all in a minimal space that is easy to manoeuvre. Black/Red. 500lb cap



#### Service Cart 39-3/4"L x 17"W x 33"H

#### 22325

Accommodates up to 500lbs. Lightweight and easy to maneuver.



#### 38" L x 19-1/4" W x 33-3/8" H

#### 618000BLA

618088BLA w/locking Cab.

Trades Cart w/5" quiet castors. 4 compartmentalized boxes. 2 storage bins for tools & supplies. 330lb cap. Black/Red.



#### Lipped Shelf H.D. Utility Cart

#### 450088BLA

39"L X 17-7/8"W X 33-1/4"H 452088BLA

45-1/4"L X 25-7/8"W x 33-1/4" H 1867535

36"L x 24"W x 32-1/4"H

Rubbermaid Exec Series w/5" quiet casters. Perfect for transporting materials, supplies and heavy loads. Won't rust, chip, dent or peel. 4" castors. Ergo handle. Molded in storage compartments, holsters, hooks & notches. Black. 500lb cap



#### 32-5/8" L x 19-7/8" W x 33-1/2" H

#### 773488BLA

5 Drawer mobile work center. Built in cord wrap, peg board side panels, locking castors & lock bar for security & safety. Black/Red. 250lb cap



#### **Heavy Duty Adaptable Utility Cart**

1997206 46-1/5"L x 17-4/5"W x 36"H

1997208 51-1/2"L x 25-1/5"W x 36"H Rubbermaid Heavy Duty Adaptable Cart. Superior versatility, 500lb capacity, black, shock absorbing rear locking castors, pipe cutting notch, 2" extra height

#### **FEATURES:**

- Adjustable handle
- Tool slots
- Flip up shelf
- Small parts storage near handle
- 2 Snap-in hooks
- Grooves to add 1/2" plywood top







# utility carts . appliance dolly







#### Commercial Grade

#### 36" L x 24" W

440300BLA 500lb cap. 440600BLA 1000lb cap.

Rubbermaid platform cart. Ideal for moving heavy large loads. 2 fixed/2swivel castors. Molded tie downs.

#### 32-1/2" L x 20-1/2" W

440000BLA 250lb cap.

Rubbermaid utility cart. Sturdy structural foam deck won't rust, chip or peel. Easy on walls and doors. 3 position handle to push, pull or fold flat. Non-marking castors.



440100BLA 500lb cap.

Rubbermaid utility cart. Sturdy structural foam deck won't rust, chip or peel. Easy on walls and doors. 3 position handle to push, pull or fold flat. Non-marking cas-

#### 24" x 36"

C000403

Platform Cart. Quality steel construction, ribbed rubber mat, vinyl bumper, 2 swivel and 2 fixed 5" castors, foldable handle, 660lb capacity.

#### 45-1/5"L x 23-4/5"W x 34-2/5"H

430000BLA

Rubbermaid convertible utility cart. Easily converts from a utility cart to a platform truck then folds flat for storage. 400lb capacity, (Utility)

- Push buttons
- Locking casters
- Foot pedal
- Recessed top
- 2 Fixed, 2 swivel casters
- Ergonomic innovative design

#### 60"L x 30-1/5"W x 45"H

#### 446400BLA

A-Frame Panel Truck.

61-1/2" L x 25-1/4" W x 42" H

Ideal for safely moving large, bulky sheet and panel goods. Single, 32" high side inclined frame & side rail holds load firmly in place while allowing for usable storage space for tools and supplies





Heavy duty convertible hand cart. 600lb capacity, all steel construction, converts easily from dolly to cart. 2 pneumatic tires.



#### H003787

BRICO Appliance Dolly with ratchet. All steel construction strap provides extra hold for appliances, ratchet mechanism for tightening strap. 440lbs. capacity, stair bumpers and 6" solid wheels





#### H003771

Leaves a hand free for doors and steadying the load. Hauls up to 600 lbs. on 10" pneumatic tires. 49" H x 21" W, hand truck is made of 1" steel tubing,

14" x 8 3/4" toe plate.





#### 449600BLA

Rubbermaid multipurpose convertible cart. 3 configurations platform, u boat and 2 shelf utility cart. 750lb to 1000lb capacity. Simple fast push button conversion. 2 fixed 2 swivel castors









Moving Blanket & Cover. 72" x 80"





#### **Housekeeping Carts**





#### 60"L x 50"H x 22"W

#### 618900BLA

Rubbermaid Executive Full Size Housekeeping Cart. Adjustable shelf, double bag capacity, durable 8" ball bearing locking castor wheels,full size cabinet, Durable commercial construction.

#### **Janitor Carts**



#### 50-13/16"L x 20-7/8"W x 37-13/16"

#### 3001 Cart w/ Yellow vinyl bag

Globe Janitor Cart. Accommodates most buckets and wringers sizes, multiple hooks to hold brooms, dust pans and floor signs, includes 100L heavy duty zippered bag, 3" casters on front and 8" rugged casters on back



#### 46"L x 21-3/4"W x 38-3/8"H

617388BLA Cart w/Yellow vinyl bag
618100YEL Opt. Locking Cabinet
1966719 Vinyl Replacement Bag
Rubbermaid Cleaning Cart with Zippered
Bag. Smooth easy clean surface,
Rubbermaid quality, non-marking 8" wheels
and 4" castors





#### 38-1/2"L x 22-1/2"W x 20-1/2"H

#### 861429

Rubbermaid High Capacity Cart Executive Series, 40% more storage space, 4" quiet castors. Flexible and configurable. Cart w/Black vinyl bag & 10 qt Sanitizing pails





#### 34-1/2"L x 11-1/2"W x 22-1/2"H

**1861430** Cart w/Black vinyl bag **Rubbermaid Executive Series Traditional Janitor Cart.** Front platform for bucket, 11 tool hooks, front access zipper bag, lightweight, locking cabinet doors, waste cover.



#### 51-1/2"L x 22"W x 44"H (Fig. A)

A) 9T9200BLA 3 Bag Cart Only, Black B) 9T8100BLA Black Bag (Executive) B) 9T9300RED Red Recycle Bag B) 9T8000YEL Yellow Bag B) 9T9300GRN Green Recycle Bag 9T9300BLUE B) Blue Recycle Bag C) 9T9000BLA 9 Pocket Organizer D) 9T8400BLA 30qt Organizing Bin Rubbermaid High Capacity Cleaning Cart.

High capacity bags (sold separately) provide multi-stream waste sortation for efficient, cost-effective recycling. Compact foot-print - only 22" wide for easy mobility inside tight spaces. Rubber Tool Grips hold handles upright. Non-rusting and easy-to-clean aluminum and structural web plastic construction. Comfort Grip cart handle provides easy maneuverability and includes lobby dust pan/vacuum holder. 4" swivel casters and 8" wheels.



# chemicals . strippers . neutralizers

#### Strippers



#### Geraldine - Nonammoniated Wax & Finish Stripper

Unlocks the molecular structure of all types of waterbased floor finishes and sealers. Penetrates, dissolves and lifts the wax to the surface to be picked up easily

1040400 3.78L

1040500 18.9L

1045500 208L













#### Extreme

#### No-Rinse Floor Stripper

Developed to quickly strip multiple coats of burnished finish from a variety of floors. Rinse free.

1840400 1840500 18.9L 1845500 208L









1:12



#### Extra Ultra

#### Ultra Concentrated Floor Stripper

High power, high productivity floor stripper is an ultra concentrated formula that penetrates and removes multiple coats of burnished finish with minimum labor. Rinse Free

1941200 946mL 1944700 2L Fastdraw











#### Champion Powerful Super Stripper

Labour friendly floor care. Formula effectively penetrates and power strips floor finish and sealer quickly and efficiently with minimal effort.

DB52004 5L DB52003 20L



1:24















#### **Dynamite**

#### Odourless Stripper/Degreaser

An effective stripper that penetrates deeply to remove stubborn sealers, finishes and heavy buildups. Odourless, fast acting, ideal for areas with sensitive air quality or involve 24/7 operations.

DB52008















#### Formula-1 Powerful Super Stripper

Pleasantly scented powerful floor stripper, developed to penetrate and remove the worst floor finish build-up quickly and easily with a minimum amount of labour.

**DB52000** 5L DB52001 20L

















#### **Neutralizers**



#### Baseboard Stripper

Excellent foam cleaner which clings to vertical surfaces to remove floor finish and soil build up. Scented aerosol spray.

**DB50161** 510g











#### Film Away - Removes Icemelt Residue Neutral Film Remover

This neutral detergent with the Dustbane D.S.T. technology offers you a great cleaner, combined with a neutralizing feature for ice melter residues. Can also be used as a multitask cleaner that offers superior cleaning power and reduces the risk of leaving your floor with an unbalanced pH.

**DB51440** 









#### Floor Neutralizer & Cleaner (pH 1)

Effective penetrating action conditions floors by neutralizing and cleaning stripper residues before applying a water emulsion floor sealer or finish.

**DB53540** 













#### Neutral Daily Floor Cleaner

Emulsifies and suspends dirt and grime from table tops to floors. Won't attack, haze, dull floor gloss or leave a film.

1380400 3.78L 1380500 18.9L 1385500 208L







18

**Janitorial** 



# chemicals, sealers, finishes

#### Sealers



#### Gard - Floor Sealer

Designed as a base coat to protect floors. It boasts superior levels of durability, is detergent resistant and leaves a smooth surface for the application of floor finish.

**DB53781** 5L **DB50112** 20L





# BETCO Floor Seeler

#### Floor Seale

Acrylic sealer designed as a basecoat to protect floors for years. Hard, durable and detergent resistant, this sealer can be used on all types of resilient tile and terrazzo floors.

**6070400** 3.78L **6070500** 18.9L **6075500** 208L









#### Glare Floor Finish

High gloss floor finish provides the optimum in durability and wear.

**6050400** 3.78L **6050500** 18.9L **6055500** 208L







#### Hi-Tech Floor Finish

A floor finish breakthrough designed specifically to achieve outstanding performance when used in a high speed maintenance program.

**6100400** 3.78L **6100500** 18.9L **6105500** 208L









#### Accolade - Sealer/Finish

Seals and finishes in one easy step, providing exceptional gloss and leveling. Specifically formulated to protect both resilient and non-resilient floors.

**DB53784** 5L **DB53785** 20L







Look for these helpful symbols throughout our Janitorial section.



## Symbol Legend



Wear Safety Goggles



Wear Protective Gloves



Contains Acid



WHMIS Product



CFIA Approved



**DIN Product** 



Dilute with water



Dilute with warm water



**Environment Safe** 



Coats Recommended



Time Saver



Professional Grade



Fire Resistant



**Environment Products** 



Environmentally Improved



High Efficiency Appliance



Floor finishes create a glossy, protective layer that keep your floors attractive and free of scratches and stains. However, over time these layers wear down and become dirty, and need to be removed before a new one can be reapplied. Floor stripping is all about completely removing old wax, soil and debris found on the floor. Generally it is one of the most labor intensive and time consuming jobs in the professional cleaning industry.





# chemicals, finishes

#### **Finishes**

# New!



#### Hybrid Versatile Floor Finish

Polymer system formulated with XBF technology that provides the longest lasting finish ever. Self sealing extended wear formula retains film integrity and outstanding gloss even after repeated detergent mopping and burnishing.

6600400 3.78L







#### Untouchable with SRT Floor Finish

Low odor, black heel mark resistant floor finish that is an exceptional choice for those who want the highest gloss and wear with the least amount of labor. Scuff Resistant Technology

6060400 3.78L 6060500 18.9L 6065500 208L







#### Express with SRT Floor Finish

Fast drying, fast curing, and extremely low odor floor finish with superior black heel mark resistance. Formulated with Max-Cure Technology that utilizes a highly durable, internally cross-linked polymer specially blended to minimize dry and cure times.

6580400 6580500 18.9L 6585500 208L







#### Hard As Nails - Hard Film Floor Finish

High gloss, long wearing finish that cures faster and harder than any other metal-interlock finish.

6590400 3.78L 6590500 18.9L 6595500 208L









#### Orbit - Floor Finish

Zinc Free, A.P.E. and VOC free, Multi-use, Rapid Recoating Developed for use in high profile areas, "Wet Look" gloss and durability.

**DB52064** 4L **DB52066** 20L













#### Acclamation - All Systems Floor Finish

Fast drying formula, developed for use in high profile areas where the ultimate "Wet Look" gloss and durability are desired".

**DB52060** 5L **DB52061** 20L









#### Gran-Prix XL - All Systems Floor Finish

Innovative floor maintenance solution. With its versatile, acrylic copolymer based formula. it's the perfect floor finish for all maintenance systems.

**DB52020** 5L **DB52021** 20L







#### Elite - All Systems Floor Finish

Developed for use in high profile areas where the ultimate "Wet Look" gloss and durability is desired. 1-3 coats recommended.

DB52051 DB52052 201









Known for its maximum durability and minimal maintenance, it features exceptional gloss, wear and scuff resistance.

**DB52158** 5L







#### Glacier - High Solids Floor Finish

A true 25% high solids floor finish. By applying 1 to 2 coats, you will get the results of 3 to 4 coats of other floor finishes. This floor finish will save physical energy, labour and will lower maintenance costs.

**DB53935** 5L **DB53936** 20L









20



# chemicals. maintainers. sweeping

#### **Maintainers**



#### Easy Task - Spray Buff

Spray buffing compound combines detergents, thermoplastics and solvent for the answer to terrific looking floors. Simply spray on floors and polish with a spray buff pad to easily remove black heel marks, scuffs and scratches leaving a wet look gloss.

6081200 946mL





#### Best Scrub

#### High Performance Cleaner

Effectively removes the top layers of soiled floor finish preparing the floor surface for recoating. Perfect product for any type of floor maintenance program to help extend the time between restorative stripping procedures.

6700400 3.78L 6700500 18.9L











#### Betco One Step Restorer

Formulation effectively cleans the floor while restoring the top layer of finish.

6184800 946mL 6184700 2L Fastdraw 6180400 3.78L 6180500 18.9L









#### Challenger - Floor Cleaner/Maintainer

Cleans and restores gloss in one operation. Specifically formulated to clean floors maintained with ultra high-speed finishes. A floor finish that stays cleaner longer, reducing the need to strip floors. Works great on finished wood floors.

**DB51330** 5L **DB51332** 20L









CBETCO

#### Mr. Clean - Professional Floor Cleaner

Cleaning & shine preservation for shiny finished floors incl. ceramic & vinyl tile, terrazzo,

& varnished hardwood. Fresh scent.

02621 3.78L









COULTMEET

#### Spic & Span Professional Floor Cleaner

Versatile multi-purpose cleaner for floors, walls, restrooms, etc. Dual surfactant system emulsifies greasy soils and suspends them for easy removal.

02001

Reg (3.78L)









#### Floor Sweeping



#### **Dust Mopping** Dust mop treatment

An easy to use dust control for any surface. Eliminates dust created during the dusting task, reduces airborne dust while extending the life of your floor finish.

**DB50159** 375g Aerosol













#### Dust Mop Treatment

Designed to eliminate oily residue this water based dust mop treatment is compatible with all floor finishes and gym floor seals.

0352300 482g Aerosol







#### Floor Absorbent

Floor Dry Ultra absorbent. All purpose oil, grease and water. High absorbent volume.

**RBC160** 25lb







#### Sweeping Compound

Reduce airborne dust during sweeping & removal of dust & dirt from sealed, unsealed wood, concrete & metal floors, 100% Biodegradable and move "Recyclable plastic container to description and add Reusable, recyclable container

DB52509 22kg (50lb) **DB52100** 100kg (225lb)



















# chemicals . cleaners . carpet care

#### Floor Cleaners



#### pH7 Ultra - Neutral Daily Floor Cleaner

Emulsifies and suspends dirt and grime from table tops to floors. Won't attack, haze, dull floor gloss or leave a film.

1784800 946mL 1784700 2L Fastdraw 1780500 18.9L 1785500 208L







#### pHerfect

#### Floor Neutralizer & Cleaner

Formulated with neutralizing agents and surfactants to both penetrate and clean tough soils and neutralize ice melt stains. Ideal for conditioning floors after stripping and before coating.

5330400 3.78L 5330500 18.9L









#### Daily Scrub SC Heavy Duty Daily Floor Cleaner

Designed for floors which are frequently burnished, this product will quickly and completely remove deeply embedded soils.

1884800 946mL **1884700** 2L Fastdraw







New!

#### Bioactive Solutions - No-Rinse Floor Cleaner

Formulated with detergents, emulsifiers, builders and proprietary BioActive bacteria that digest complex proteins starches and fats found in foodservice and other applications.

2584700 2L Fastdraw 2580400 3.78L 2580500 18.9L








#### Green Earth - Daily Floor Cleaner

For maintaining high gloss on finished floors. Will thoroughly wet, emulsify and suspend soil from highly polished floor surfaces without attacking the gloss of the floor.

5364700 2L Fastdraw 5360400 3.78L





**BETCO** 



#### PK Cleaner Wood Floor Cleaner

Quickly and efficiently cleans gym floors. Rapidly removes black heal marks and scuffs saving time and energy before coating the floor.

6900400 3.78L





1:256

1:1024

#### **Carpet Care**



## FiberCAP MP

#### Multi-Purpose Encapsulation Cleaner

Contains the most advanced technology in encapsulation chemistry. Enhances soil entrapment and provides better release from the carpet fiber.

4200400 3.78L









CBETCO

FiberPRO' TLC

New!

Formulated to quickly penetrate and lift out grease and grime. Quickly loosens and emulsifies a variety of soils from both natural and synthetic fibers. 4060400 3.78L

Carpet Degreaser & Traffic Lane Cleaner

FiberPRO TLC







22

#### FibrePRO Enzyme Deodorizer Organic Stain Remover & Deodorizer

Contains liquid bacteria which digest odor causes at their source. Special O3Z malodor counteractants prove instantaneous neutralization of odors and leave a pleasant fragrance.

4181800 473mL 4180400 3.78L







#### FiberPRO Dry Foam Carpet & Upholstry Shampoo

Highly concentrated blend of detergents and solvents which instantly emulsify oily soil, loosen dirt and trap it for easy removal.

4010400 3.78L





1:50



#### Cleaners



#### FibrePRO Bonbet Bonnet Shampoo

Formulation dries in less than one hour, is nonflammable, evaporates fast and cleans a wide variety of soils while leaving no residue.

4080400 3.78L











#### FibrePRO Spot Bet Spot & Stain Remover

All purpose carpet spotter combines detergent and deodorant technology to remove the most stubborn spots and stains. It effectively removes spots caused from a variety of oil and water-based stains.

4251200 946ml









#### CSQ EXTRACTION Cleaner Carpet Cleaner/Deodourizer/Sanitizer

Formulated to clean, deodorize and sanitize carpets. Contains a twin chain quaternary ammonium compound which reduces the growth of Gram-negative and Gram-positive bacteria. Ideal for use on carpets in health care facilities, hospitals, nursing homes, clinics, dentist offices and others.

DB53181









#### Eco - EXPERT Carpet Cleaner

This neutral pH formula can be safely used on all stain resistant and colorfast carpets; works well with all Dustbane spot and stain removers. The blend of very low foaming surfactants will not clog vacuums, and allow recovery tanks to be completely utilized. Contains no phosphates. Certified UL 2795

**DB53191 DB53193** 20L











#### Foam Suppressor



#### De-Foam Suppressor Extraction Machine De-Foamer

Dissipates foam in the recovery tanks of extraction carpet cleaning equipment, wet pick-up vacuums and automatic scrubbers. Unscented. Use 28-85ml directly into recovery tank

**DB53156** 









#### Dri-Foam

#### Rotary Carpet & Upholstery Shampoo

Environmentally friendly: A.P.E. free, butyl free, phosphate free. For use on all types of carpeting, especially where there is heavy traffic. Recommended for use on colourfast fabrics only.

DB53042 5L







#### Spot / Stain Removers



#### Spot Shot Carpet Stain & Odor Eliminator.

Proven to remove all kinds of tough stains old or new. Mud, dirt, soda, grime and much more.

WD00932 650ml





#### Stain Remover

Resolve Foam Carpet Cleaner is easy to use. Just shake and spray. Lifts out spots and stains. Cleans and deodourizes large carpet areas. Adds stain repellent to make future cleaning easier.

**41015** 623g





# Tips for spot cleaning



- 1. Vacuum first to remove any loose pieces
- 2. Spray spot cleaner on
- 3. When dry, vacuum thoroughly



- 1. Remove solid residue and blot excess moisture with a towel
- 2. Spray spot cleaner on
- 3. Blot with a clean, damp towel



- 1. Blot as much coffee out with a clean, damp towel
- 2. Spray spot cleaner on
- 3. Blot with a clean, damp towel



# all purpose . degreaser . powders . disinfectants

#### All Purpose



#### Lvsol Multi-Surface

All-Purpose Cleaner. Pourable cleaner can be used on hard, non-porous surfaces. Kills 99.9% of bacteria. 1.2L

RC78909 Lemon RC78910 Orange



#### Lysol All Purpose Cleaner and Disinfectant.

Powerful cleaning and freshening. Kills 99.9% of bacteria including Salmonella, E.coli, Listeria monocy-togenes, Staph, HIV-1. Lemon Scent

75227 650ml



#### Fantastik ready-to-use

All purpose cleaner, for quick easy removal of dirt and stains. Pleasant fresh scent

95008 650ml 483223 3.78L





#### Pure White Vinegar

Household cleanser, for killing most mold, bacteria, and germs. Environmentally friendly and very economical. 5% acetic acid.

PIVIN18 5L





#### Industrial Vinegar

Can be used to clean a wide variety of surfaces. Kills bacteria, mold and mildew. Non toxic cleaner. 5% acetic acid.

**DB53550** 4L







# Professional Comet with bleach

Formula has two short-chain surfactants that act like solvents to cut through grease and other soils. Perfume scent

10909 945ml 02291 3.78L





#### Preference - Neutral Cleaner

Everyone loves the sparkling clean floors and the fresh floral fragrance. This neutral cleaner, with its labour-saving no rinse formula, removes soil but leaves no residue.

**DB55907** 5L **DB55910** 20L











#### Crazy Clean Orange Citrus

All-Purpose Cleaner, Spray and wipe foaming natural orange solvent will clean almost anything with amazing results. Leaves fresh citrus scent.

985W 539g





#### Comet with chlorine bleach For

tough stains on toilet bowls, wall tiles, tubs, sinks, chrome, stainless steel, stove tops and ranges, pots and pans.

81393 400g





#### Spray Nine - Multipurpose

Removes all types of dirt, grease, grime, and stains! 26822 650mL Trigger

26832 946ml Trigger

26804





#### Spray Nine - Industrial Grade Professional strength

cleaner degreaser.

C13532 946ml C13504 4L

Pro GRADE





#### Cleaner/Degreaser

Simple Green Concentrated is one of the most versatile all-purpose cleaners you can buy! It's non-toxic and biodegradable, without harmful bleach.

13005 3.78L









24

#### Bar Keepers Friend Spray and Foam

Versatile, multi-surface cleaning product. Works upside down without losing its prime. Removes mineral deposits, oily residues, rust stains and everyday grime

11724 750ml



#### Bar Keeper's Friend Quality Since 1882

For glass-ceramic cook tops, stainless steel cookware and pressure cookers. Unscented

11510 12oz 11514 21oz



#### Bar Keepers Friend Soft Cleanser For kitchen & bathroom. Liquid

cleanser with power of citric acid. Non abrasive, safe on brass, copper, porcelain, fibreglass, stainless steel and more

11600 13oz 11626BK 26oz









# chemicals. general purpose. all purpose

# Hard Surface Care

#### **General Purpose**



#### Spectaculoso Multi-Purpose Cleaner

Clean and deodorize most water-washable surfaces with this fantastic lavender cleaner.

10234700 2L

10030400 3.78L

10035500 208L











#### Top Flite

#### All Purpose Cleaner Concentrate

Clean and deodorize most waterwashable surfaces with this advanced formula.

1501200 946mL 1504700 2L Fastdraw 1500400 3.78L 1500500 18.9L 1505500 208L



1502700









#### Green Earth

#### Natural All Purpose Cleaner

This versatile and dilutable cleaner quickly and effectively removes a variety of soils from any surface not harmed by water. Formula is designed to leave a lasting fragrance of clean.

1984700 2L Fastdraw 1980400 3.78L











# All Purpose Cleaner

Top Flite Plus

This cleaner is effective on grease, oil, crayon, fingerprints, lipstick, smoke film, ink, coffee and cola stains on most washable surfaces.

0592300 538g Aerosol







#### Green Earth Peroxide Cleaner

For daily use on floors, showers, glass and other hard surfaces. This one product can clean your entire facility. Removes mold stains and soap scum on tile, grout, bathtub surfaces and fixtures.

3364700 2L FastDraw 3360400 3.78L 3365500 208L







1:64



#### Green Earth Peroxide Cleaner Multi Purpose Cleaner

For daily use on floors, showers, glass and other hard surfaces. This one product can clean your entire facility. Removes mold stains and soap scum on tile, grout, bathtub surfaces and fixtures. 3291200 946mL











#### Hydrogen Peroxide Based Disinfectant

Utilizes the power of hydrogen peroxide to create a non-toxic, complete cleaning solution. Dilute it according to your application — one product does it all.

**DB52880** 4L















#### Bio-Bac II - Bio-Based Cleaner/Deodourizer

A blend of surfactant and bio-cleaning agents (bacillus) that provides a revolutionary cleaning solution. It penetrates hard surfaces to remove organic soils in a safe and efficient way. This "people friendly" bacteria keeps working long after the initial application. Certified UL 2792

DB53762











#### Choosing the right cleaning product using the pH scale:

Running from 0-14, the pH scale helps you to determine whether a substance is acidic or alkaline. A substance with a pH of 7 is neutral; anything lower than 7 is increasingly acidic, with 0 being the most acidic, & anything higher than 7 is increasingly alkaline, with 14 being the most alkaline.

Cleaning is an attempt to neutralise the impact of acidic or alkaline ions in a stain or soiling. So if you wish to clean a soil that is acidic, you should use an alkaline cleaning product, and vice-versa.





# chemicals . disinfectants . germicidal products

#### General Purpose Disinfectants

#### Pinosan



Offers a powerful cleaning, deodorizing and disinfecting performance. Its neutral quat formula has a broad spectrum of efficacy against bacteria, fungi and viruses and leaves a pleasant pine fragrance. DIN: 02213133

**DB53016** 51 **DB53017** 20L











#### Vangard

Concentrated version of Vangard specifically formulated for the healthcare industry, cleans, disinfects and deodorizes in one labour-saving step. Neutral quat-based cleaner destroys bacteria, viruses, fungi and other microorganisms on hard surfaces. It also effectively inhibits the growth of odour-causing mold and mildew. DIN: 02213095

**DB53023** 



1:160











#### Symplicity Sanibet Multi-Range Disinfectant

A versatile broad-range sanitizer, can be used to sanitize serving ware, utensils, pots & pans, and food processing equipment. It can also be used for disinfecting floors and walls.

2374707 2L FastDraw

2370407 3.78L 2370507 18.9L

2375507 208L











#### Fight-Bac **Broad Spectrum Disinfectant**

Quaternary based, anti-bacterial cleaner ideal for use in hospitals, nursing homes, schools and hotels. Provides excellent performance in cutting grease, heavy soil and filth with quick drying times.

3111207 946mL







#### Quat Plus - Disinfectant/Cleaner

Disinfectant and germicidal detergent with the cleaning performance of a neutral quat that eliminates malodour by destroying a wide range of bacteria, fungi and viruses without the harsh smell of chemicals. Effective against influenza A (H1N1). DIN: 02298694 Certified UL 2794

**DB50232** 4L



1:256













#### Daily Disinfect SC

A concentrated multi-purpose germicidal detergent and deodorant effective in hard water. Disinfects, cleans, and deodorizes in one labour saving step.

3554707 2L FastDraw 3250407 3.78L







1:256



#### Germicidal Cleaner

Convenient aerosol spray one step disinfectant and deodourizer. CFC free. Floral fragrance.

**DB50158** 539q













#### Professional Use bleach

\*BE SURE NOT TO MIX WITH ANY OTHER CLEANER Removes stains, disinfects, and purifies. Made of Sodium Hypochlorite.

**BN20** 3.6 L, 6% bleach AV3 5 L, 12% bleach















#### Professional Comet Disinfecting Bathroom Cleaner.

Patented, non-abrasive, full-strength spray cleaner for common restroom surfaces.

Citrus scent

35021 945ml 35023 3.78L

Pro GRADE



# Disinfectant Spray Aerosol.

For use in hospitals, nursing homes. Bactericidal, Staphylocidal, Tuberculocidal, Fungicidal, Pseudomonicidal, Virucidal, Eliminates odours. Fruity scent.

15DIN 439g









#### **General Purpose Disinfectants**



#### Professional - Mr Clean

Multi-surface Disinfectant. kills 99.9% bacteria, great for kitchens, bathrooms, floors, garbage cans, pet areas etc... Summer scent

PG31504 3.78L











#### Pine Sol

Effective on grease and grime. Used to clean floors, counters, sinks, stoves, showers, tubs, tile, and toilet bowls; deodourizing garbage cans and pet areas.

40294 CL40153 4.25L









#### Household Ammonia

Excellent and budget-friendly cleaner. Used in commercial settings, leaves a streak-free shine.

L5500





#### Lysol Kitchen Antibacterial Cleaner and Disinfectant.

Kills 99.9% of bacteria including Salmonella, E.coli, Listeria monocy-togenes, Staph, HIV-1. Citrus Scent

50305 650ml





#### Lysol All Purpose Cleaner and Disinfectant.

Powerful cleaning and freshening. Kills 99.9% of bacteria including Salmonella, E.coli, Listeria monocy-togenes, Staph, HIV-1. Lemon Scent

75227 650ml



#### LYSOL Disinfectant Spray

Kills 99.9% of viruses and bacteria on commonly touched, hard, non-porous surfaces. Crisp Linen scent.

34052 350g





#### Lysol wipes Pre-moistened

Disposable wipes clean, kills 99% of odour-causing germs and bacteria on non-porous surfaces in 30 seconds. 35 sheets

75552 Citrus

75553 Spring Waterfall



#### Oxy D.S.T.

Hydrogen Peroxide Based Cleaner

Combines the powerful cleaning and degreasing properties of Dustbane's Dynamic Surfactant Technology with the amazing stain lifting power of oxygen bleach. Certified UL 2759

**DB53375** 120 Wipes













#### Eliminate - One Step Cleaner, Disinfectant, Virucide and Deodorizer

Clean more with less. Clean and disinfect in just 4 minutes. Eliminates 99.9% of bacteria, leaving surfaces clean and

**DB53377** 180 Wipes







#### Triple Action

Cleaner, Degreaser & Disinfectant

3 in 1 cleaning solution. Reduce inventory, simplify your purchasing and maintenance program DIN: 02322110

**DB53376** 120 Wipes









#### A complete line of Sanitizing Wipes for every facility.

The one-step Certainty™ Surface Sanitizing Wipe System is designed to reduce waste and minimize the work involved in maintaining a clean and healthy facility.





### Surface Sanitizing Wipes

Kills 99.9% of germs in 60 seconds. Easy and convenient surface sanitizing with just one wipe. WE96200 200 Wipes



#### Touch Screen Wipes

Alcohol Free and easily cleans dirt, grime, fingerprints and smudges from any electronic or touch screen. 56200 200 Wipes

# A full line of wipes options

Sanitizing, Disinfectant, Disinfectant Plus, Personal Care & Specialty Wipes

#### Specially designed dispensers to best suit your facility and wiping needs.

Certainty™ has developed a complete line of dispensing equipment that promotes wellness and hygiene.



The perfect solution for fitness and gym equipment, offices, grocery stores, and more!

#### Disinfecting Wipes

Kills 99.9% of bacteria, viruses and fungi in just 10 minutes. DIN registered with Health Canada. Designed for high traffic or high use facilities. Uses a soft airlaid wipe for optimum surface coverage.

9685 Refill, 800 wipes, 2/cs C9WALLW Wipes Dispenser, White C9STN Dispenser Stand



Stainless Steel Floor Stand & Garbage C9SSFS

Use with 9685 wipes







9019

9019-01 Large Wall Dispenser

9118-DS High Capacity Sanitizing Wipes Station, Blue 9118-DS2B High Capacity Sanitizing Wipes Station, Black 9115-02-CAN00 Refill Pouch, 1500 count, 2/cs (Fits 9118 / 9019) 90100-01PUR7 Our High Standards Start Here Sign Only

One Wipe technology virtually eliminates roping, reducing retailer costs

Easy pull dispensing prevents wipe fallback and bunching

New patent-pending nozzle features: re-wetting design ensuring consistent wipe saturation and germ-kill new nozzle ships with every case.



28

#### Detergents



#### Excelsior Hard Surface Cleaner

Offers a cleaning solution with exceptional performance without the use of harsh chemicals. It offers superior cleaning efficiency therefore reducing labour. Certified UL 2759

**DB50211** 4L **DB50213** 20L













#### Bio-Bac II - Bio-Based Cleaner/Deodourizer

A blend of surfactant and bio-cleaning agents (bacillus), revolutionary cleaning solution. Removes organic soils in a safe and efficient way. This "people friendly" bacteria keeps working long after the initial application. Certified UL 2792. Good for pet odor.

DB53762













#### Compare - Neutral Detergent

A versatile, general purpose detergent. Its concentrated formula makes cleaning economical and efficient as only a small amount is required to complete the cleaning task.

**DB51410** 5L **DB51411** 20L











#### Green Kleen - Neutral cleaner and degreaser

A multi-use neutral cleaner and degreaser which can also replace many specialty products, thereby drastically reducing inventory and simplifying purchasing requirements. A highly efficient cleaning solution that is safe for the user and the environment.

**DB51283** 5L















#### Nu-Life - Soap Film Remover

Penetrates and dissolves hard water soap scum and deposits for easy and effortless removal. Lemon-mint scent. Also works on icemelt residue

**DB51272** 5L











#### Pine Cleaner Pine Oil Detergent

An effective all purpose cleaner and deodorant fortified with pine oil.

**DB55060** 5L











#### Azure

All-Purpose, delivers exceptional performance, ideal for glass surfaces. Mild formula acts as a dust collector when sprayed lightly on a microfiber cloth and an excellent stainless steel cleaner. APE, VOC and ammonia free. Certified UL 2759

**DB50202** 750ml RTU **DB50201** 4L













#### Power Wash

No scrubbing needed. Works great as a spray and wipe degreaser. Safe to use on decals at any strength. Fast acting formula. Contains an additive to dissolve and emulsify rust stains. Water-based, biodegradable, bleach and solvent free

**DB51369** 4L **DB51370** 20L









#### **Cost in Use**

An important factor to consider when purchasing a product is the "cost in use". Comparing the liter's prices is not a good indication of the final price paid. The formula to obtain the cost in use is as follows: (Price / Litre) / Total Parts From Dilution = Cost in Use Here's an example:

Dilution	Price	Format
1:80	\$15.00	4L

\$15.00 / 4 L = 3.75 / 81 = \$0.046



# food service . industrial . degreasers

#### Food Service/Industrial Degreasers

#### **Emerald**



Its safe yet powerful formula effectively cuts through grease, oil, and heavily soiled surfaces. This biodegradable cleaner / degreaser is solvent free. Certified UL 2759

**DB50203** 750ml RTU **DB50206** 4L **DB50208** 20L











#### Power Kleen Cleaner/Degreaser

Non-butyl water-based cleaner & degreaser. Use on any surface where grease and oil residue are a problem. Lemon scent.

DB53220 750ml RTU **DB53215** 5L



1:80

Industrial Degreasers



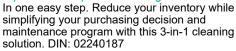






1:160

#### Triple Action - Liquid Cleaner/Degreaser/Disinfectant



DB51345 750ml RTU **DB51347 DB51349 DB53376** 120 Wipes















#### Power Lift. Pressure Washer Cleaner

An industrial grade degreaser highly effective to quickly remove grease, oil, dirt and grime. Offers a performance superior to solvent based cleaners while being safe on all metal and non-metal surfaces, including rubber.

DB51359











TRIPLE ACTION

#### Orange-A-Tang. Multi-use Solvent

A powerful citrus solvent that is effective on a wide range of spots and soils, including gum and tar as well as oil and grease.

DB53514













# COMPLEX ORANGE

#### Complex Orange Liquid Degreaser

Solvent free degreaser which quickly emulsifies and removes the toughest dirts and soils. Orange fragrance.

DB51413











Resolve - Cleaner/Degreaser
An A.P.E. and butyl-free cleaner and degreaser recommended for use on any washable surface where dirt, grease and oily residue become a problem.

DB53209 5L DB50142 201

















#### Bio-Bac II - Bio-Based Cleaner/Deodourizer

A blend of surfactant and bio-cleaning agents (bacillus), revolutionary cleaning solution. Removes organic soils in a safe and efficient way. This "people friendly" bacteria keeps working long after the initial application. Certified UL 2792.

DB53762













#### Kitchen Degreaser

A heavy-duty degreaser specifically formulated to instantly dissolve the greasy, oily soils found in commercial kitchens. This ultra concentrated fast acting product delivers unbeatable performance and true economy by saving you time and labor.

**10121200** 946mL RTU 10120400 3.78L











## Citruspray

Foaming Degreaser/Deodorizer

High foaming action quickly dissolves the toughest filth, grease, dirt, oil, wax, ink, resin, carbon, soot and soap scum.

1371200 946mL 1375500 208L







30



# Trusted commercial grade cleaners for a professional result

#### Degreaser

BETCO

#### Liquid Chisel Max Ultra Strength Non-Butyl Degreaser

This ultra strength degreaser is perfect for cleaning concrete, floors, walls, machinery, engines, and a variety of other water washable industrial surfaces soiled with heavy grease or oil.

1450400 3.78L

1450500 18.9L

1455500 208L

1452700 1041L









BETCO



#### Citrus Chisel

#### Non-Butyl Citrus Cleaner/Degreaser

Superior performance cleaner/degreaser. A synergistic mixture of natural citrus solvents and a totally unique surfactant system.

1671200 946mL

1674700 2L FastDraw 1670400 3.78L

1670500 18.9L 1675500 208L

1672700 1041L









#### Speedex

#### Heavy Duty Cleaner/Degreaser

This fast acting cleaner/degreaser instantly removes crayon, lipstick, graffiti, oil and heel marks from a variety of surfaces.

1731200 946mL 1730400 3.78L 1735500 208L





#### Green Earth Velocity Neutral Non-Butyl Degreaser

This versatile, dilutable dynamo quickly and effectively removes inks, oils, greases and fats from a variety of surfaces.

1974700 2L FastDraw 3.78L

1970400 1975500 208L















#### Citrusolv Concentrate Natural Degreaser & Deodorizer

Ideal for removing oily films from metal surfaces, unclogging drains and grease traps, removing tar from most hard surfaces, cleaning motors, removing adhesives, decals and many other difficult cleaning tasks.

2091800 473mL 2090400 3.78mL 2090500 18.9L 2095500 208L







#### Green Earth Natural Degreaser Concentrated Hard Surface Industral Degreaser

This powerful degreaser is the naturally preferred solution for all degreasing task. Breaks down greases, oils, and fats including industrial petroleum greases on all water safe surfaces.

EcoLogo

2174700 2L FastDraw 2170400 3.78L







1:64



Since 1950, Betco has been a world-class leader in facility solutions. Our full line of products features over 350 innovative solutions for facility cleanliness. This, complemented by our full line of equipment and floor machines, makes Betco a one-stop shop for the highest-performing solutions in the industry. With innovation at our core, we are committed to researching end users' needs to predict and develop the next great facility maintenance solution.





# cooktop . degreasers . microwave . oven

#### Oven, Fryer, & Grills



#### Oven, Fryer, & Grill Cleaner

Designed to penetrate the deposits and break the chemical bond, releasing the baked-on deposits from the oven surface. This nonfuming product works fast and leaves a fresh fragrance behind.

10010400 3.78L







#### Oven Jell - Grill & Range Hood Cleaner

Premium fast-acting oven & grill cleaner formulated to cling to vertical surfaces providing long contact time for easier cleaning. More effective than foaming products this formulation quickly dissolves even the toughest soils.

1391200 946mL 1390400 3.78L 1395500 208L







#### Tiger Oven Cleaner

Spray and allow to work for 10 minutes. Wipe all surfaces clean with wet cloth breaks up grease and lifts heavy soils AV612 510g







#### Oven Cleaner

Alkaline formula quickly and efficiently removes baked on grease, fat, soot and carbon. No C.F.C. Clinging foam, thick foam, use for immediate or overnight oven cleaning. **DB50170** 510g





#### Easy-Off Fume Free

Cold-oven technology penetrates tough oven grease and effectively cleans with no harsh fumes and no lye. Lemon scent **00394** 400g Aerosol





#### Fryer & Griddle Cleaner

Quickly Penetrates and Emulsifies Baked on Grease, Oil and Carbon on Metal Surfaces. Unscented. Contains a rust inhibitor. Free rinsing

**DB53896** 5L











#### Easy-Off Heavy Duty

Advanced grease-cutting formula for burned-on grease and grime.

600g Aerosol 00392 00404 475ml Trigger





#### Affresh Cooktop Cleaner

Removes and cuts through the toughest baked-on residue. This non-abrasive cleaner is safe for all glass, ceramic and porcelain cooktops.

W10355051B 284ml





#### **Microwave Cleaner**



#### Microwave Cleaner

Steams to soften grunge and build-up. Foams away stains and odors for like new clean. Safe for all microwaves. Incl. 2 scrubbing sponges. Lemon Scent.

MW06T 2/pk

**Janitorial** 



#### Freezer

CBETCO

#### Deep Freeze Cold Room & Freezer Cleaner

Hard working floor wall and equipment cleaner to use in all subfreezing cold storage and freezer areas. Removes dirt grime fat and grease deposits from hard surfaces this product works fast and will not harm concrete or leave a slippery residue

1320400 3.78L 1325500 208L







#### How often?

Cleaning your oven should be a monthly task, but you should wipe down the oven door at least once a week.

As with most things, the longer you leave it the harder it will be to get back into good condition.

oven can become less efficient at reaching temperatures and eventually may just stop working all together if burnt food is left unattended.

Crusty build up can also impact the taste of your food and, while high temperatures can kill some bacteria, it's not a good place to be cooking food.



32

# Appliance Care

#### Dishwashing Detergent



Symplicity Tilly - Hand Dishwashing Detergent

Economical lotionized neutral pH manual dishwashing detergent specially designed for industrial, institutional and restaurant use. Tilly produces an abundance of long lasting suds, works quickly and leaves surfaces spot and film free.

1100400 3.78L 1100500 18.9L









#### Symplicity Citrusuds - Hand Dishwashing Detergent

A heavy duty lemon scented pot & pan detergent specifically designed for restaurant, institutional and industrial use where long lasting suds and easy removal of grease are a must.

21094700 2L FastDraw 21090400 3.78L







#### Dish Shine Liquid Dish Detergent

High performance at an economical price. Recommended for hand washing dishes, glassware and silverware. Lemon fragrance.

DB55064











#### Symplicity In-Sync

Super Concentrated Hand Dishwashing Detergent

Premium dishwashing detergent leaves dishes sparkling clean and film free. In-Sync is specifically designed for supermarket, institutional and restaurant use where fast grease emulsification and lasting suds are a must.

18511200 946mL 18510400 3.78L 18510500 18.9L









#### Symplicity Envy - Hand Dishwashing Detergent

Powerful, grease fighting clean while remaining gentle on hands. Rich formula delivers a mountain of suds with every drop. Floral fragrance.

2119B900 946ml





#### Symplicity In-Sync - Hand Dishwashing Detergent

Premium dishwashing detergent leaves dishes sparkling clean and film free. Ideal for cleaning pots and pans. Ocean fragrance.

1851B900 946ml





#### Finish PowerBall Dishwasher tablets.

Fresh Scent. Brilliant streak free shine with JetDry powerball.

RC81158 60/pk



#### Dawn dish washing liquid.

Orange scent. Anti-bacterial fast acting tough formula. Ultra concentrated.

22206 709ml







#### Sunlight manual Dish Liquid

Designed for the institutional environment. Ideal for the greasiest dishes, glassware, cutlery or pots & pans. Citrus scent

2979769 6L







#### Cascade Dishwasher **ActionPacs**

With Dawn Fresh Scent. Power to fight stains and rinse away tough food particles.

(ascade

44601 25/pk



#### Cascade dishwasher detergent.

Sheeting action for virtually spotless dishes. Specially formulated for use in automatic under counter dishwashers. Lemon scent 31683 3.51L Gel

(ascade



#### Cascade dishwasher detergent.

Sheeting action for virtually spotless dishes. Specially formulated for use in automatic under counter dishwashers. Fresh scent 31564 4.4KG Powder

(ascade





# dishwasher . appliance . cleaners

#### **Dishwasher Cleaner**



#### Glisten dishwasher cleaner.

2-in-1 cleans freshens and maintainers dishwashers and removes cloudy film and spots from dishes and glassware

19045 4oz





#### Affresh Dishwasher Cleaner

Innovative cleaner tablets to help remove even the most stubborn odours from dishwashers. Fresh up to a month

W10288149B 3/pk





#### LimeFresh Dishwasher detergent booster

For hard water conditions, removes film, residue and nasty hard water spots. Enhanced cleaning power of phosphate free detergents. Up to 37 applications.

80527 750g





#### Symplicity L-S-R Delimer - Machine Descaler

Concentrated Delimer formulated with a blend of organic & inorganic acids combined w/controlled foam surfactants for superior performance. LSR Delimer contains an odor eliminating fragrance that eliminates the objectionable odor that occurs in use with other similar products.

2480400 3.78L 2485500 208L











#### FINISH Dishwasher Cleaner

Intensively cleans hard to see places in your dishwasher, use once a month

82887 8.45oz



#### Appliance Cleaner



#### Affresh Kitchen and Appliance Cleaner.

Cuts through everyday spills leaving a streak free shine.

W10355010B 473ml





#### Affresh stainless steel cleaner.

Leaves a streak-free and polished shine. Cleans fingerprints, smudges and residue from appliances and more

W10355016B 473ml Spray W10355049B 35/pk Wipes





603 Green - Multi Purpose 604 Pink - Washroom

605 Blue - Glass Microfibre hand cloths

Pick up twice the bacteria and dirt as common hand wipes. 5/pk



3131B Blue Pink 3131P 3131Y Yellow 3131G Green Microfibre cloths

Perfect for all your commercial cleaning needs.



### **Why Microfibre Cloths Are Great**

- No lint or streaks left behind
- Can hold up to 8 times their weight in water
- Clean nearly any surface with just water
- Split fibres grab dirt and other particles
- Easy to clean and maintain
- Economical and eco-friendly



34

# Appliance Care

#### Laundry



#### Citro Laundry Detergent

Low suds powder laundry detergent for automatic washers (hot or cold water). Concentrated high quality, phosphate free formulation. Lemon scent.

CHLESS-15 18kg



#### Ultra Tide Professional

With oxy bleach. Specially formulated for professional fabrics and stains.

PG04000 6.29kg



# Washer Fresh

HE Washer Fresh cleaning tablets. All High Efficiency Washing Machines are prone to odor-causing build-up. 80406 6 Tablets







#### Symplicity Duet-L with Bleach Alternative Laundry Detergent with Enzymes

All-in-One Liquid Detergent for residential style machines. Duet-L brightens & whitens and lifts stubborn dirt and stains. Performs well in all water temps. and safe for all types of waterfast natural and synthetic fabrics.

4750400 3.78L 4750500 18.9L

4755500 208L







Affresh Washer Cleaner Pucks. Removes and prevents odor causing residue in all brands of washers.

W10135699 3/pk





#### **Disposer Cleaners**



#### Disposer Care

Powerful blue foam strips away food particles, grease, and odour causing grunge. Cleans entire disposer. Lemon Scent.

DP06N-PB 4/pk





#### Plink Garbage Disposal Cleaner

Quick and Easy to Use. Washes Away Foul Odors. 10/pk

PLM12T Lemon PCO12T Orange



#### **Specialty Cleaners**



Leaves a smooth polished surface and a brilliant shine. Cleans, polishes and protects brass, copper, chrome, stainless steel and pewter.

00049 142ml



#### Stainless Steel Cleaner.

Provides performance and gloss, with no excessive residue, no hazing and no excessive buffing required.

**DB50172** 397g



#### Stainless Steel Cleaner

Polishes, protects stainless steel without scouring. Resists fingerprints, grease, and water spatter; preserves factory finish.

**841W** 425g





#### Shelia Shine

Removes dirt and grime, greasy film, water marks, it even covers scratches! 81000 10oz







#### Stainless Steel Cleaner & Polish

Oil in water emulsion - the best combination of ingredients to remove both water & oil-based soils, stains, and spills. Ideal for all brushed and high gloss metal surfaces.

0652300 482g Aerosol





#### Scratch-B-Gone Kit

Make it look like new, again! Removes scuffs fine scratches and deep scratches. Remove chemical discoloration caused by cleaning products, bleach and acids from your appliances. Remove rust and heat

W10296904RM 20-25 appl./pack.



# gum . graffiti remover . fireplace cleaners

#### Removers



#### FibrePRO Gum Remover

Quickly and easily removes chewing gum, candle wax and other gummy substances. The fast-freezing action of this gum remover simplifies clean up by freezing the gum so that it can be popped off with a putty knife.

0092300 198g Aerosol







#### Chewing Gum Remover

The ideal solution to quickly and easily remove chewing gum and candle wax.

**DB50163** 235g





#### Chewing Gum Remover

Removes gummy substances, candle wax and putty with minimum effort. Freeze action, cherry scent

**813W** 184g





#### Goo Gone

Removes chewing gum, grease, tar stickers, labels, tape residue, oil, blood, lipstick and mascara, shoe polish, crayon, bumper stickers. Citrus scent

CE605 236ml





#### Goof Off

Removes almost anything. Grease, adhesives, gum, latex paint, pen, markers, lipstick etc...

**PF004806** 133mL **PF002416** 474ml **PF002617** 650ml spray





#### Graffiti Remover

Safe on many surfaces, this product may be used on restroom walls, trucks, buses, public buildings and sidewalks. This product removes spray paints, scuff marks, marker, ink, crayon and other solvent based marks and stains.

0152300 418g Aerosol







#### Doodle Buster Graffiti Remover.

A Low VOC, low toxicity, biodegradable yet very powerful solution for removing paint, ink, marker, and other types of graffiti. Rinse with water, Also great on pet stains.

**DB50247** 1L



#### Graffiti remover.

Use on any hard surfaces such as glazed and unglazed tile, oil based painted surfaces, baked enamel, ceramics, etc.

**DB50174** 482g



#### Gel Vandal Mark Remover

Created by crayon, pencil, inks, spray paints, tape, waxes, and lipstick. Eliminates scuff marks from floors and walls.

**880W** 425





# Gas Fireplace Glass Cleaner.

Safely removes stubborn deposits from most non-porous surfaces. Seals and protects for improved appearance and easier cleaning.

KK0044 227ml



#### Glass Cleaner.

Ideal for cleaning glass on woodstoves, fireplace inserts or pellet stoves. Specially thickened to cling to vertical surfaces.

KK0051 473mL



#### Clear Flame Glass Cleaner

Easy to use trigger that effectively revokes creosote, soot and grime on fireplace enclosure doors and hearth.

KK0290 650mL





36





### **Glass Cleaners**



### Azure Window/Glass Cleaner

Delivers exceptional performance and leaves surfaces sparkling clean without streaks. APE, VOC and Ammonia Free. Certified UL 2759

**DB50202** 750ml RTU

**DB50201** 4L











### Expo Glass Cleaner

Leaves mirrors, windows and other surfaces sparkling. Fresh scent. Fast drying and non streaking

DB53701







51







### Green Earth Glass Cleaner Streak Free Glass & Surface Cleaner

Effective cleaning of glass and other hard surfaces. Cleans and polishes without scratching, streaking, fogging or clouding. Concentrated for effective and economical use.

5354700 2L FastDraw 5350400 3.78L











### Magic Glass Cleaner.

A Fast, Effective, Glass Cleaner that cuts through dirt, oily film, and other deposits. Scented

**DB50164** 539g







### Clear Image

### Non-Ammoniated Glass & Surface Cleaner

This glass and surface cleaner, guickly dissolves smudges, fingerprints, bug residues and other stubborn soils. It cleans and polishes glass without streaking, fogging or clouding.





### Clear Image

### Non-Ammoniated Glass & Surface Cleaner

This glass and surface cleaner, quickly dissolves smudges, fingerprints, bug residues and other stubborn soils. It cleans and polishes glass without streaking, fogging or clouding.

0922302 538g Aerosol 1921200 946mL 1920400 3.78L

1925500 208L







### Deep Blue - Ready To Use Ammoniated Glass & Surface Cleaner

Not only does it quickly penetrate dust, smoke, grease and grime on all glass and window surfaces, but it is also excellent for cleaning stainless steel, Formica, plastic, porcelain and chrome.

1081200 946mL 1080400 3.78L 1085500 208L



# Deep Blue Concentrate

### Ammoniated Glass & Surface Cleaner

Not only does it quickly penetrate dust, smoke, grease and grime on all glass and window surfaces, but it is also excellent for cleaning stainless steel, Formica, plastic, porcelain and chrome.

1814800 908mL 1814700 2L FastDraw











### Glass Cleaner.

Windex powerized formula saves time, effort and labour. CB807701 765ml CB006722







### Glass Cleaner

BETCO.

Cleans glass, windows, mirrors, windshields; enamel surfaces, chrome, tile, porcelain and other hard surfaces.

SW050CC 539g









### Windshield washer fluid

Withstands winter temperature up to -35° C.

PM-35 4L







# wood cleaners . hand soap . lotion

### **Wood Cleaners**



### Furniture Polish

Cleans and shines in one effortless operation. Silicone and wax formula protects against spills and stains. CFC free. Lemon scented.

**DB50168** 496g





### Pledo

Cleans & brightens dull furniture w/o waxy build-up. Lemon scent

**94430** 502c





### Sprayway Furniture Polish.

An emulsion polish formulation that dusts and cleans in one easy application. Removes finger marks, smudges, grease marks and stains.

811W 20oz





# Murphy's Oil Soap Wood Cleaner

Safely cleans finished wood and other household surfaces without leaving a residue. Does not contain ammonia, bleach or oils.

MUR01103 3.78L



# Lemon Oil Furniture Polish This natural lemon oil formula-

This natural lemon oil formulation cleans, polishes and protects fine furniture, woodwork, vinyl, plastic, Formica and metal. It easily removes wax build-up, fills in minor scratches and cracks and rubs out quickly to a clear, bright, hard shine.

0602300 482g Aerosol











### Industrial Hand Soap - Powdered Hand Cleaner

Combines heavy duty abrasives with blended soap powders to give the deep cleaning power you need, when you need it.

**DB52307** 22 kg





# GOJO Natural Orange

Pumice

Hand Cleaner. Light Citrus scent

**0957-08** 14oz **0955-02** 1gal.





### GoJo Foam Hand Cleaner.

Countertop bottle, mild eco-friendly foaming hand cleaner.

5715-06 222ml



### O'Keeffe's

Lip repair for Extremely Dry, Cracked Lips

**K1710102** Cooling **K1700102** Original





### O'Keeffe's

Skin repair for Extremely Dry, skin

**K1700002** 7oz

Ожение

91g



### GoJo Scrubbing Wipes.

Dual textured, scrubs then wipes, has aloe, does not dry out hands. Removes grease, tar, tough dirt, adhesives, ink, paint and other tough soils. 10-1/2"x12". Orange scented.

6396-06 72/Tub





GOJO



### O'Keeffe's

Healthy Foot Cream. For dry cracked or split feet. **K1320001** 91g **K1280003** 3oz

3oz





O'Ke

O'Keeffe's Healthy Hand Cream. For dry cracked or split hands. **K1350001** 91g

**K1350001** 91g **K1290003** 3oz

3oz





38

Janitorial

### **Hand Cleaners**



### Antiseptic Hand Soap

Suds forming, skin protecting emollient. Contains 2 antimicrobials that provide disinfectant; will not become contaminated in the dispenser; tested & proven against both Gram-positive & Gram-negative bacteria associated w/surgical and cross-infections. DIN: 00564311 DB51732 5L

Use with DB51701 & 9330 Dispenser











### Tradition - Liquid Hand Cleaner

Tradition has a rich lather. Its emollient containing formula effectively cleans and leaves hands feeling smooth and soft. Certified UL 2784 **DB50220** 4L

Use with DB51701 & 9330 dispenser.











### Corsage - Pink Hand Soap

Moisturizes and softens hands while cleaning. A pleasure to use because of the rich lather and pleasant fragrance.

DB55896 51

Use with DB51701 & 9330 Dispenser





### Tradition Plus - Foaming Hand Cleaner

Tradition Plus has a rich lather. Its emollient containing formula effectively cleans and leaves hands feeling smooth and soft, reduces usage by more than 50%. Certified UL 2784 **DB50228** 4L

Use with DB51700, 04 or 02 dispenser.











### Ultra Orange

Using a natural citrus solvent and synthetic abrasive, it gently cleans even the most deeply embedded grime, soil and dirt. Orange scent. DB51766 4.5L

Use with pump (DB51773) and rack (DB51777)







### Polypower - Industrial Hand Cleaner

High quality, efficient detergency of cosmetic grade surfactants with the deep cleaning action of a synthetic abrasive, soft on hands.

DB51770 4.5L

Use with pump (DB51773) and rack (DB51777)







### Pink Lotion Skin Cleanser Ultra Mild Lotion Skin Cleanser

pH balanced and formulated with emollients, this ultra mild lotion skin cleanser gently moisturizes the skin while protecting skin health. Clean-rinsing and non-irritating, convenient for continual use.

1120400 3.78L 1125500 208L









### Green Earth Clear Foaming Skin Cleanser Dye Free & Fragrance Free Foaming Skin Cleanser

Cleans hands without impacting the skin, will not cause dryness or skin irritation, encourages frequent hand washing.

7150400 3.78L











### Green Earth Lotion Skin Cleanser Luxurious Lotion Skin Cleanser

Thick, rich lotion provides a pleasant hand washing experience, maintains skin health and is recommended for frequent hand washing.

7830400 3.78L











# New!

### Lotion Hair & Body Shampoo Clean Rinsing & Lightly Fragranced Shampoo

Appealing, non-lingering fresh fragrance leaves skin feeling clean and refreshed. Designed to leave hair and skin delicate, soft and conditioned.

7730400 3.78L











**Deck Mount Dispensers** 

### DISPENSER



HANDS

FREE









4013111 800ml x 4 4015411 1600ml x 4

OneShot Enriched Lotion Hand Soap with Moisturizers. Enriched with Glycerin, Silk Proteins, Aloe Vera, and Vitamin E. Hypoallergenic for sensitive skin.

4013131 800ml x 4

OneShot Green Certified Lotion Soap. Green Seal™ certified. Hypoallergenic for sensitive skin.

402363 800ml x 4 402364 1600ml x 4

Enriched Lotion Free 'N Clean Soap. Enriched with Glycerin, Silk Proteins, Aloe Vera, and Vitamin E. Hypoallergenic for sensitive skin. Dye-free and fragrance-free. Biodegradable

### The OneShot® dispenser

401310 Chrome/Black 402073 Chrome

402241 Low Profile Chrome/Blk 402243 Low Profile Metal/Chr

State-of-the art Smart Sensor™ patented technology to detect hands and automatically releases the perfect amount of soap.

1L For dispensing of Debonaire Foaming Skin Cleansers. For use in office, institutional and light-use industrial washrooms.

### DISPENSER





# REFILLS



### **DEB212** 1Lt x 8

Debonaire Extremely mild, delicately fragranced foaming skin cleanser, instant foaming, very little water required to generate rich lather.

### **DEB218** 1Lt x 8

Debonaire mild yet gentle antibacterial foaming skin cleanser containing Triclosan, proven broad spectrum bactericide. instant foaming, very little water required to generate rich lather. For use with DEB950 Dispenser

### DISPENSER

For Refills Use DEB212 & DEB218



**DEB950** 



### REFILLS



75004253 Lavender 76004253 Antibacterial

Foam soap, each scent comes in a 2/pk

### Prime Source

760042131 Grey wall dispenser Touch free foam soap dispensing system.







Trusted quality



# dispensers . refills . hand cleaners

### Dispensers & Refills

# Dispensers



Provides reinforced training instructions for proper handwashing procedures. The LCD screen on each dispenser guides you through the 6-step process for washing hands as recommended by the Centers for Disease Control. Uses 750 ml cartridge refills.

9230000 White





# Refills



### Green Earth Clear Foaming Skin Cleanser. Dye Free & Fragrance Free Foaming Skin Cleanser

Cleans hands without impacting the skin, will not cause dryness or skin irritation, encourages frequent hand washing.

715C307 4 x 750mL





# Ask about our no charge dispenser program!

# Dispensers



Clario Dispenser

Sanitary factory sealed bags for no product contamination. Large site glass for easy products identification and maintenance. Precise portion control for cost-effective dispensing. Use 1000 ml bag refills.

**9181900** Manual, White **9182000** Manual, Black

CBETCO.

BETCO.



### Clario Foaming Dispenser

All Clario dispensers use the same 1000 ml bags. Excellent foam quality offers a superior hand washing experience. Aesthetically pleasing design complements any facility.

**9186600** Automatic, White **9182100** Manual, White







### Pink Lotion Skin Cleanser Ultra Mild Lotion Skin Cleanser

pH balanced and formulated with emollients, this ultra mild lotion skin cleanser gently moisturizes the skin while protecting skin health. Clean-rinsing and non-irritating, convenient for continual use.

**1122900** 6 x 1000mL





### Alcohol Free Foaming Hand Sanitizer

Formulated with a well-recognized antimicrobial to kill germs quickly, this creamy foaming lather is enriched with air to provide thorough sanitizing while using almost 50% less liquid than traditional alcohol-based hand sanitizers.

7522907 6 x 1000mL





### Lotion Hair & Body Shampoo Clean Rinsing, Lightly Fragranced Hair & Body Shampoo

Appealing, non-lingering fresh fragrance leaves skin feeling clean & refreshed. Fragrance appeals to both male & female users. Designed to leave hair and skin delicate, soft and conditioned. 7732900 6 x 1000mL

⟨BETCO.



### Green Earth Clear Foaming Skin Cleanser Dye Free & Fragrance Free Foaming Skin Cleanser

Cleans hands without impacting the skin, will not cause dryness or skin irritation, encourages frequent hand washing.

7152900 6 x 1000mL







### Green Earth Lotion Skin Cleanser Luxurious Skin Cleanser

Thick, rich lotion provides a pleasant hand washing experience, maintains skin health and is recommended for frequent hand washing.

7832900 6 x 1000mL







### Antibacterial Foaming Skin Cleanser

Aloe Enriched formula contains 0.13% benzalkonium chloride for rapid broad spectrum germ kill while still moisturizing. Mild to hands, cleans light to medium soils.

7512907 6 x 1000mL





# dispensers . refills . hand cleaners

### 4L Dispensers & Refills

# Dispensers



### Triton 4L Manual Dispenser

Triton's durable, yet practical dispenser offer heavy duty and large quantity dispensing. Factory sealed 4L bottles are easy to load, store and handle. The Triton Skin Care system is perfect for maintenance shops, factories, and facilities where a heavy duty cleaner is needed.

9182800 Black

BETCO.





### XHD Hand Cleaner

Extra Heavy Duty Hand Cleaner With Walnut Shell

Formulated with soy and walnut shell scrubbers for extra deep cleaning to quickly cut through the heaviest greases and oils, and conditioners to prevent drying and cracking.

7933100 4 x 4L

BETCO



### HD Orange Hand Cleaner Heavy Duty Skin Cleanser With Pumice

Formulated with natural citrus solvents to quickly cut through most greases and oils, and fine milled Aztec pumice for extra deep cleaning.

7923100 4 x 4L

BETCO

BETCO.

BETCO.



### Pink Lotion Skin Cleanser Ultra Mild Lotion Skin Cleanser

pH balanced and formulated with emollients, this ultra mild lotion skin cleanser gently moisturizes the skin while protecting skin health. Clean-rinsing and non-irritating, convenient for continual use.

1123100 4 x 4L



### 2L Dispensers & Refills

# Dispensers



### Triton 2L Manual Dispenser

Triton's durable, yet practical dispenser offer heavy duty and large quantity dispensing. Factory sealed 2L bottles are easy to load, store and handle. The Triton Skin Care system is perfect for maintenance shops, factories, and facilities where a heavy duty cleaner is needed.

9182700 Black

Refills



### Lotion Hair & Body Shampoo

Clean Rinsing, Lightly Fragranced Hair & Body Shampoo. Appealing, non-lingering fresh fragrance leaves skin feeling clean and refreshed. Fragrance appeals to both male and female users. Designed to leave hair and skin delicate, soft and conditioned.

7736200 6 x 2L

BETCO.



### Pink Lotion Skin Cleanser Ultra Mild Lotion Skin Cleanser

pH balanced and formulated with emollients, this ultra mild lotion skin cleanser gently moisturizes the skin while protecting skin health. Clean-rinsing and non-irritating, convenient for continual use.

1126200 6 x 2L

### **HD Orange Hand Cleaner** Heavy Duty Skin Cleanser With Pumice

Formulated with natural citrus solvents to quickly cut through most greases and oils, and fine milled Aztec pumice for extra deep cleaning.

7926200 6 x 2L

BETCO



42

# New!

### Hand Cleaner

Formulated with soy and walnut shell scrubbers for extra deep cleaning to quickly cut through the heaviest greases and oils.

7936200 6 x 2L

CBETCO.



# hand cleaners . dispensers . foam

### **Hand Cleaner Dispensers**



B-822 4" Spout 6" Spout B-8226

Top-filling design for ease of maintenance and labour savings. Vandal-resistant locking cover and free-turning spout. Corrosion-resistant.

B-822-95 1L capacity Bottle only - replacement for both the B-822 & B-8226



**B-2111** 4-3/4"W x 8-1/8"H **B-4112** 7"W x 6-1/8"H

For use with liquid hand soap.

Surface-mounted dispensers are 304 stainless steel with satin-finish. Vandal-resistant with clear refill window. 1.2L Capacity







Open Top - Regular Easy to fill and is dishwasher safe. 1mL per pump **DB51701** 800mL Cap.



B-4112

Open Top Liquid hand Soap Open Top Liquid hand Soap/Lotion Dispenser. White. 1cc per pump. 887mL Cap. 9330

# **Foaming Dispenser**



SOAPS Soap Dispenser Uses 50% less. Only 0.25mL per pump. Fill with foaming bulk soaps only. DB51700 800mL Cap.





Lite'n Foamy Foam Dispenser 1000ml (34oz) reservoir, adhesive or screw mount SCC-9756WHT WH SCC-9757 **BLK** 



# Ask about our no charge dispenser programs to see if your facility qualifies.



AMRE Supply Touch Free Dispensers with PRIME SOURCE® Foam Handwash

- Lifetime Performance Guarantee includes batteries
- SANITARY SEALED™ Refills keep germs out
- PRIME SOURCE® Foam Handwash is EcoLogo® Certified
- · Recyclable PET refill bottles
- · Available in 1200ml and 700ml sizes





AMRE Supply Manual Dispensers with PRIME SOURCE® Foam Handwash

- Lifetime Performance Guarantee
- SANITARY SEALED™ Refills keep germs out
- PRIME SOURCE® Foam Handwash is EcoLogo® Certified
- Recyclable PET refill bottles
- Available in 1250ml and 700ml sizes

Part#	Description	Color	Size C	ase
35400351	AMRE Supply ADX-12 Manual Dispenser	Wh./Grey	1250ml	
75000138	PRIME SOURCE® Clear & Mild Foam Handwash Refill	Clear	1250ml	3
35400350	AMRE Supply ADX-7 Manual Dispenser	Wh./Grey	700ml	
75000128	PRIME SOURCE® Clear & Mild Foam Handwash Refill	Clear	700ml	4





# hand sanitizers . dispensers

### **Hand Sanitizer Dispensers**



Designed to be placed in both small and high traffic spaces. Compact size and multiple mounting options for ultimate adaptability. Exposed refill for easy monitoring and servicing. Easy to install 450mL refills snap in place quickly. Smaller than a dispenser and holds more product than a bottle.

Dispenser includes screw-in and adhesive wall mounts.

### Purell ES System

1455-D1-CAN00 Dispenser w/ 1 Refill

6870-06-CAN00 Refills 6/cs

5830-08-BLK Black Rail Mount Bracket 5840-08-WHT White Surface Mount Bracket









### PURELL® LTX™ Touch Free Dispensers with PURELL® Advanced Hand Rub

- Lifetime Performance Guarantee includes batteries
- SANITARY SEALED™ Refills keep germs out
- PURELL® ADVANCED Hand Rub is EcoLogo® Certified
- · Recyclable PET refill bottles

Available in 1200ml and 700ml sizes

Part#	Description	Color	Size	Cas
354019201	PURELL® LTX-12™ Touch Free Dispenser	White	1200ml	
35401302	PURELL® Advanced Moisturizing Foam Hand Rub	Clear	1200ml	2
354013201	PURELL® LTX-7™ Touch Free Dispenser	White	700ml	
35401303	PURELL® Advanced Moisturizing Foam Hand Rub	Clear	700ml	3



**PURELL LTX Floor Stand** 

2423-DS Chrome 2424-DS White

Does not come with DISPENSER, must be ordered separately.

LTX-12 (354019201)

### **Hand Sanitizers**









2156-01 1000ml/ea. 2156-08 1000ml 8/cs Purell refills for NXT push dispenser models only. Kills 99.99% most common germs.



**2720-12** 1200ml

Purell TFX Series Touch Free Hand Sanitizer Dispenser. Requires TFX series refills. 3 C batteries included. 3yr performance quarantee.



**5395-02** 1200ml 2/cs Purell Advanced Moisturizing Sanitizer.

Specially formulated to be mild to the skin, non-drying. For TFX Touchless dispensers.



Purell

5456-04 1200ml 4/cs Instant Hand Sanitizer. Purell refills for TFX touchless dispenser models only. Will not fit newer LTX models. Kills 99.99% most common germs.





20-14 8oz 9659-12 12oz 9674-12 12oz w/Aloe 9022-10EA 100 Wipes

Purell hand sanitizer. Available in pump bottles or handi wipes.

Kills 99% of germs.



### **Bowl/Urinal Cleaners**



### Strate Flush 23% hydrochloric acid

An acid bowl cleaner designed to clean and deodourize in one operation. Does not harm plumbing and septic systems. Pungent fragrance.

DB53742 DB53744















### Presto - 10% hydrochloric acid

An acid-based cleaner that effectively removes rust, stains, scale, and hard water deposits instantly. It cleans and disinfects in one easy step. Does not harm plumbing and septic systems. DIN: 02278898

DB55922 11















### Unbowlievable 24% hydrochloric acid

Designed for routine cleaning of ceramic toilet bowls and urinals only. Removes heavy lime, rust, scum and common organic soils. Industrial Use. Pungent scent

00026 11













Clings to vertical surfaces and contains no harsh abrasives. Unscented

2979865 946mL





### Javelin bowl cleaner w/surface protection.

Removes lime, scale, rust and hard water stains. Cleans and deodorizes

JL1030T06 946ml

JAVELIN



### Lysol Disinfectant Toilet Bowl Cleaner.

Thick formula adheres to stains and coats the bowl above and below the waterline. Angled bottle, Cleans, brightens & disinfects.

50814 Regular, 946mL RC34062 W/Bleach, 946mL





### Pull Heavy Duty 23% Acid Toilet Bowl Cleaner

23% hydrochloric acid toilet bowl cleaner was carefully formulated with added detergents, to ensure it will work quickly and remove even the most stubborn rust, scale and mineral deposits. Ideal for hard water areas. It cleans and descales in one easy step.

0711200 946mL









Kling 9% Thickened Acid Toilet Bowl Cleaner Thickened, 9% hydrochloric acid toilet bowl cleaner contains detergents and compounds that quickly remove rust, scale, and hard water mineral deposits. Because it clings to vertical surfaces, it provides more contact time for better cleaning action than thin formulations.

0751200 946mL









### Stix Toilet Bowl, Porcelain, & Shower Tile Cleaner

Phosphoric acid, detergents, wetting agents unite to quickly remove hard water mineral deposits, scale, rust, soap scum and filth from restroom surfaces.

946mL 0761200









### BioActive Solutions Push

### Drain Maintainer, Floor Cleaner, & Spotter

Stable liquid suspension of cultured bacteria and malodor counteractants capable of digesting complex proteins, starches, fats, oils and greases, paper, vegetable gums, hair and other organic waste.

1331200 946mL

1334700 2L FastDraw

1330400 3.78L

1330500 18.9L 1335500 208L











## washroom . cleaners

### **Washroom Cleaners**

BIO-BACII

### Bio-Bac II - Bio-Based Cleaner/Deodourizer

A blend of surfactant and bio-cleaning agents (bacillus), revolutionary cleaning solution.
Removes organic soils in a safe and efficient way. This "people friendly" bacteria keeps working long after the initial application.
Certified UL 2792. *Good for pet odor.* 













### Oxy-Q

### Hydrogen Peroxide Based Disinfectant

Utilizes the power of hydrogen peroxide to create a non-toxic, complete cleaning solution. Dilute it according to your application — one product does it all.

**DB52880** 4L













### Polar - Bathroom Cleaner

A multipurpose cleaner that powerfully removes dirt, soap scum, hard water build up, and mineral stains from a multitude of surfaces. Its non-acidic formula eliminates the risk of damage to sensitive materials. Certified UL 2759

DB50216 1L DB50218 4L













### Blu-Lite & Foaming Blu-Lite Plus

An effective phosphate and APE free cleaner, disinfectant, descalent and deodourizer for washrooms. Fresh fragrance.

DB53747 1L DB53749 5L DB53757 1L (Foam)

**DB53757** 1L (Foam) **DB53755** 4L (Foam)













### Aqua Scrub

This one-step cleaner and polisher has efficient cleaning abilities and a fresh lemon mint scent. Its high viscosity allows it to cling to surfaces to give optimum contact time. An effective acid replacement cleaner that provides a deep cleaning for multiple surfaces.

DB53732 1L DB53734 5L









# Nu-Life - Effectively removes salt deposits from most surfaces

Soap Film Remover penetrates and dissolves hard water soap scum and deposits for easy and effortless removal. Neutralizes ice melter salts. Lemon Mint scent

**DB51272** 5L









### Pumie Porcelain and Tile Cleaner.

Cleans where chemicals fail, Removes stubborn lime, rust and drain snake marks from porcelain & ceramic, Plastic handle style for hard to reach spots.

JAN12 Pumie Stick JAN6 Pumie w/Handle





### T'N'T - Tub & Tile Cleaner

Clings to Vertical Surfaces Free Rinsing Controlled Suds.
For Industrial Use.

4357 1L













### BTB

### Instant Mildew Stain Remover

Works as a mildew stain remover to quickly clean and whiten even the most difficult stains. Formulated with an odor counteractant and chlorine stabilizer.

3211200 946mL







### Green Earth Restroom Cleaner Concentrated Non-Corrosive Heavy Duty Restroom Cleaner

Heavy duty cleaner that is chemically designed to remove heavy soap scum, body and tanning oils, mineral deposits and other soils found in all areas of the restroom. Effective on tile and grout surfaces, countertops, sinks and toilets.

**5484700** 2L FastDraw **5480400** 3.78L





















### washroom . cleaners

### **Washroom Cleaners**



### **Best Bet** Liquid Abrasive Creme Cleanser

Liquid Creme cleanser quickly removes embedded rust, soap scum, stains, grease, oxidation, hard water minerals and filth from a variety of surfaces.

0771200 946mL







### Acid Free Bathroom Cleaner & Disinfectant

Excellent multi-purpose germicidal detergent that disinfects, cleans,& deodorizes in one easy step. Offers excellent cleaning performance on a wide variety of restroom environmental surfaces.

0791207 946mL







### Tile Clean Deep Cleansing Hard Tile Cleaner

Fast acting foaming cleaner for all types of hard tile surfaces and grout

1190400 3.78L







### Green Earth Bathroom Cleaner Non-Corrosive Heavy Duty Restroom Cleaner

Restroom Cleaner for cleaning and removing difficult hard water stains and soap scum on sinks, counters fixtures, tubs, floors, walls, glazed tile, and porcelain.

3091200 946mL







### Sure Bet Foaming Shower Restroom Cleaner

Sure Bet disinfects, cleans, and deodorizes in one labor-saving step. This formulation penetrates and dissolves soap scum, ground in dirt and grime, mineral deposits, rust, lime soap build up, hard water satins, and kills household germs.

3243200 946mL







### Sure Bet II

One-Step Acid Cleaner, Disinfectant, & Deodorizer

Disinfects, cleans, & deodorizes in one labor-saving step. Formulation penetrates & dissolves soap scum, ground in dirt and grime, mineral deposits, rust, lime soap build up, hard water satins, & kills germs.

3141207 9.46mL 3144707 2L FastDraw 3140407 3.78L 3140507 18.9L 3145507 208L





1:32



### Tilex Bathroom Cleaner.

Safe for most bathroom surfaces, dissolves soap scum on contact. Bleach-free formula. CL01152 946mL



Tilex Mold & Mildew remover. Bleach powered to remove stains and disinfect.

12438 946ml





### Lime Licker

Remove scale and/or oxidation build-up from a variety of surfaces. Fast Acting. Fruity scent.

00027 11





### Javelin Lime and Scale Remover

Dissolves hard water deposits, soap scum, rust stains and urine stains. Low odour & low toxicity. Safe on most metals including stainless steel, brass, aluminium, steel and more. JL1040 946ml

JAVELIN



### Fibreglass Cleaner

Gel-Gloss tub and shower, cleans, seals and shines. GG-1B 437ml (Liquid) 3131 437ml (Aerosol)





### Waterless Urinal Odour Barrier Fluid

Oil-based liquid designed to float on top of fluid in a water free urinal cartridge, a flushing urinal well or in a floor drain. Ocean breeze scent.

2917000 857ml

BETCO





# urinal air fresheners. drain openers

### **Drain Openers**



### Javelin Drain Deodorant

Instantly dissolves odour in garbage disposals, waste and overflows, sinks and floor drains. Lemon scent.

JA1000 510g



### Urinal Drain Cleaner

Powerful, yet safe - dissolves tough uric acid salt buildup, mineral scale and rust deposits in drain lines. Restores full flow and prevents restrictions from forming. Regular use provides protective coating and prevents future buildup

JL1010 946ml



### Non Acid Drain Cleaner

Maximum strength - strongest opener on the market today. Fast acting. Penetrates through standing water. Safe on all plumbing materials including cast iron, PVC, ABS, copper and steel. Uses sodium hydroxide. Lemon scent

JL1000 946ml

### JAVELIN



### Nitro

Powerful and fast acting solution for drainage issues as it clears the toughest clogs. Safe for all septic systems and pipes, including PVC, plastic and old pipes. **DB50176** 1L















### Powerhouse

Dissolves blockages caused by organic matter & opens drain lines on contact.

11



MEMORE .

### JAVELIN



### Pressure Plumber Plunger

Used in toilets, shower stalls, floor drains and garbage disposals. PPC-300 Sold Separately 5 CAK-1



JAVELIN



### Pressure Plumber

Used on Single Sinks, Double sinks and Bathtubs. Compressed air shoots any clogs with pressure. 24 Applications PPC-300



# **Urinal Supplies**



### Deodorant Blocks/Non Para-Benzene.

Remove hard water scale, uric salt and the congealed solids that cause blockages and odours. Woody Spice scent.

**DB53412** 48/pk



### Urinal Deodorant Block.

2-1/2" Round Urinal Deodorant Block. 3oz (85g) Cherry fragrance.


06311W 12/pk 06931 each



### Urinal Screen

Para products are activated by air. Use in urinals with standing water. Non-staining. Deodorizes continuously for up to 30 days. Cherry scent

01901 each















### Flat Urinal Screen Urinal Screen with Odor Counteractant

Urinal screen combines the action of deodorizers and odor counteractant to control the toughest odors in a restroom. A specially designed screen protects the drain against debris and reduces splash back. Each. 2517200

CBETCO.



### Urinal Screens

Rubber screen, blocks waste build-up. Sold individually.

HC0001CH Cherry HC0001BG Bubble Gum







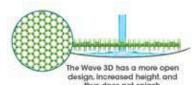
48

WAVE CUCUMBERMELON WAVE KIWI/GFRUIT **WAVE FABULOUS** WAVE SPICEDAPPLE WAVE HERBALMINT **WAVE MANGO** 

**WAVE WINTERGREEN WAVE OCEANMIST** WAVE COTTONBLOSSOM WAVE GUAVA/PAPPLE **WAVE CITRUS** 



99% Anti-Splash Design combined with Deodorizer!



Wave 3D Urinal Screens. Combines 30 day urinal air freshener/deodorizer with the absolute splash elimination. Also includes easy reminder system so you know when to change out. 2/pk



# air fresheners. odour removers

### **Odour Care**



Aquascent's advanced technology utilizes premium natural fragrance oils, and unprecedented residual performance to give your "clean image" a refreshing boost. Eliminate chemical smells commonly found in cleaning solutions. It can be used both as an air freshener or additive in your cleaning solution.













### Cancel

A liquid, multi-purpose, water soluble malodour counteractant that effectively neutralizes a wide range of unpleasant odours. It can be used both as an air freshener or additive in your cleaning solution.

DB55100



1:80







### Disappear

Counteracts & eliminates unpleasant odours. Ultra powerful formula makes any undesirable odour disappear quickly without using or leaving an overpowering cover-up (masking) perfume. Used as an air freshener or additive in your cleaning solution.

DB51010 750ml RTU DB51014









### Stink Relief

The ultimate in odour control & freshness. This natural enzyme-based formula destroys odour at its source while being safe to use around people and animals, is non-toxic, non-flammable, hypo-allergenic and biodegradable.

DB51146







Friendly Air

An advanced concept in malodour removal that eliminates disagreeable and lingering odours. Safe, non-toxic and nonflammable, it will not stain any material unaffected by plain water.

DB51017







Eliminates unpleasant odours at the source. Excellent deodorant for use in washrooms, garbage cans, refuse disposal bins, lockers, changing rooms, and anywhere offensive odours exist.

AVJ80 41













CHETCO

### Lemon Zest

BestScent Air Freshener immediately defeats lingering odours, freshening the treated area with a pleasant aroma.

2331200 946mL RTU 2264700 2L FastDraw 2260400 3.78L 2265500 208L



BETCO.



### Lavender Mist

BestScent Air Freshener immediately defeats lingering odours, freshening the treated area with a pleasant aroma.

13331200 946mL RTU 13344700 2L FastDraw 13340400 3.78L









BestScent Air Freshener immediately defeats lingering odours, freshening the treated area with a pleasant aroma.

208L

2351200 946mL RTU 2314700 2L FastDraw 2310400 3.78L



2315500

BETCO



### Mountain Meadow

SenTec traps and removes odours from the air, significantly reducing the malodor present in the room. 40257000 946mL RTU

4125B200 2L FastDraw 41250400 3.78L



BETCO



### Pure Linen

SenTec traps and removes odours from the air, significantly reducing the malodor present in the room.

40307000 946mL RTU 4130B200 2L FastDraw 41300400 3.78L













### Febreze car vent clips.

Air Freshener unique scent release technology to continuously eliminate odors.

81113 Linen & Sky



# What is the difference between an air freshener, odour counteractant and deodorizer?

**Deodorizer / Air Freshener** - Mask odours but does not cover the odour permanently — it simply adds a good odour to a bad odour or can give a room a fresh scent.

Odour Counteractant / Eliminator - They neutralize the malodour by breaking down its molecules in the air. An air freshener with odour counteracts is the best solution for a facility with offensive malodours such as smoke and rotting food.

**Enzyme Based** - Attack the contamination, creating enzymes that break down odour-causing matter. For bio-based odour such as urine. Humid conditions or rewetting the surface can reactivate the odours. The great benefit of enzyme based products is that they will keep working even after the initial application.









# Refresh

### 4 Per Pack

E300888003 New Car/Cool Breeze
E300888900 Summer Breeze/Alpine Meadow
E300889100 Fresh Strawberry/Cool Lemonade
E300908400 Lighting Bolt/Ice Storm

**Refresh Your Car Vent Sticks** 

Provide an affordable and easy-to-use approach to adding incomparable scents to your car. Dual scents. Simply insert them in your vent and enjoy the fragrance.





### 2 Per Pack

E301336700 Fresh Linen
E300868404 Hawaiian Sunrise
E300868002 Very Cherry
E300868203 New Car

**Refresh Your Car Mini Diffusers** 

Once attached to your vent, Refresh Your Car Mini Diffusers allow you to adjust the fragrance level of your car. The smaller size allows you to put them in more areas of your car, without blocking the flow of air.

# New!



### OTTO Fresh Vehicle Air Freshener.

Just open and place it under your seat. No messy oils, gels or liquids.

OTTO-16 Clean Breeze



### Bestscent Smoke & Odour Eliminator

Water based aerosol with Neutrabond malodor counteractant technology and specially blended fragrances.

0622300 454g Aerosol

**BETCO** 



### Sentec Malodour Eliminator Aerosol

Don't just cover up odours, completely eliminate them. Scientifically built & designed to leave a positive impact on your facility & occupants is like no other in the market today.

**42252300** Mountain Meadow **42302300** Pure Linen

⟨BETCO



### Bestscent Air Freshening Aerosol

Water based aerosol with Neutrabond malodor counteractant technology and specially blended fragrances. 454g.

**0242300** Ocean Breeze **0362300** Lavender Mist

(BETCO)





### Citrus Air Multi-purpose product!

Aerosol Room Air deodourizer unique citrus fragrance, neutralizes odours on contact. Citrus qualities also act as an amazing cleaner as well as adhesive remover etc...! **DB50175** 369g



### Disinfectant Deodorant

A convenient way to disinfect and deodorize surfaces. Ideal for disinfection of hard non-porous surfaces. Floral scent

**DB50162** 425q



### Odour Neutralizer!

Ozium Industrial/Institutional strength sanitizer neutralizes odours. Fits most dispenser systems or use as hand held. Simply one of the worlds best! OZIUMOC-19 198.5g







### Citrus Burst Air Freshener

Institutional, Commercial & Industrial use. Eliminates most objectionable odours such as onion, garlic and smoke. Citrus scent 244W 425g



Pro





### Dry Air Freshener and deodourizer.

Attacks odours trapped in carpeting, upholstery, and draperies without staining. Perfect for bathrooms, smoke areas, offices etc... **165W** 284g Tropical Fruit **161W** 284g Apple Blossom





### Attack - Odour Counteractant & Air Freshener.

Eliminates tough odors in the air and combats odors trapped in carpeting, upholstery, draperies, fabric and clothing. Orange scent.

369g 586W





### Febreze Fabric Refesher.

Spray on carpets, curtains, and other hard-to-wash fabrics to replace odors with long-lasting freshness. Spring & Renewal scent. 18930 800mL



# Febreze Institutional - Ready to

Spray directly on fabrics until slightly damp. As it dries, odours disappear. Safe for virtually all fabrics. Available in ready to use and concentrate formulas.

Fresh scent. 03259 945ml 33032 3.78L



Pro



### Febreze Air Effects

Air Freshener sweeps away stifling odours using our patented technology & leaves only a clean, refreshing scent. Tough bathroom, cooking, smoke odour and more. 275g spray can

PG96257 Heavy Duty Crisp Clean 07100 Linen & Skv





### Febreze Noticeables Alternating Scented Oil Warmer

Air Freshener Fragrances sold separately. Plug in style.

22714 1/pk



### Febreze Noticeables Dual refills.

Air Freshener keeps rooms smelling fresh and clean for days. Dual refills alternate between complimentary scents.

45540 Linen & Sky 45541 Meadows & Rain Fits PG22714 dispenser.



to login to see wholesale pricing

www.amresupply.com





# DISPENSER

### Aerosol Dispensers

Spray timer adjusts to release in intervals. Polypropylene construction. 24-hour/day (light sensing) modes of operation.

Wall mount is easy to refill. Longer-lasting battery life

7531L Stratus 3 dispenser

5, 10, 15, 20 min. intervals

### REFILLS

7931 Citrus Grove 7906 Cinnamon Spice

7915 Very Vanilla Mango Madness 7917

7918 Fresh Linen 7908 **Tropical Tradewinds** 

7909 **Baby Powder** Orchid Spice 7930

7932 Fresh Garden 7929 Fruit Basket

SW114W Rain Forest (Dura Plus)

Air Freshener provides up to 3400 metered sprays of deodourizing fragrances. 7oz.








### Fuel Cell Technology covers upto 6,000sqft



# DISPENSER

Brushed Nickel



1957531 Black 1957532 White 1957533 Chrome

1972664 Brushed Nickel Rubbermaid TCell™ 2.0

Air Freshener Battery free silent passive system, versatile mounting, 30 or 45 day dispensing options, spill resistant, sleek and modern, cost effective, 4.09"D x 2.36"H

# **Ceiling Mount**








### REFILLS

Part # Scent 1957522 Citrus Zest 1957521 Spring Blossoms 1957523 Mango Blast Cucumber Melon 1957524 1957525 Marine Fresh 1957526 Lavender Mint 1957263 Pure

Air Freshener Refills are sold per each, but come 6 per case



### **NON - Metered**



1793548 1793547

# DISPENSER

TCe//™ Air Freshener Dispenser

Delivering a precise dose of pure designer fragrance and odour neutralizer that remains constant for 60 to 90 days without the use of batteries.

Black 1793546 1793547 White 1793548 Chrome

### REFILLS

Lasts 60-90 Days!



Part# Scent mild 402498 Pure Neutralizer 402110 Wakening Spring 402111 Polar Mist 1836256 Purifying Spa Crystal Breeze 402187 402470 Cucumber Melon **Energizing Spa** 1836258 1836257 Relaxing Spa 402112 Blue Splash 402369 Mango Blossom 402473 Summer Sorbet intense Tropical Sunrise 402472

The TCell™ Air Freshener refills contain Microtrans®, a true odour neutralizer. TC® refills contain only the highest quality essential oils. Range of fragrances, mild to intense for a clean, fresh scent.

### **NON-Metered**

For large spaces that need a simple odour solution.




### **DISPENSER**

Eco Air 2.0 Passive Freshener System

aerosols, no batteries or fans.

**EACAB** White Cabinet

trash rooms etc. 100% recyclable.



### REFILLS

Air Freshener Refill fits in its own dispenser, and many others such as T-Cell.





**52** 

### EA36CB Cotton Blossom Air Freshener Lasts 30 days, Outperforms gels, wicks, and EA36CM Cucumber Melon EA36CT Citrus EA36HM Herbal Mint Use in restrooms, conference rooms, entry ways, lobbies, EA36KG Kiwi Grapefruit EA36MG Mango EA36SA Spiced Apple **EA36TRP** Tropical

### Spray Heads & Bottles





**3558B** 9-1/4" *High Output & Leakproof* Blue/white Large Capacity Trigger Sprayer





HC0025 24OZ HC0033 32OZ Bottle round w/WHMIS **KA9** 4L **DB51773** 5L *Bottle Pumps* 



# **Eco Easy Fill**



### **EASY AS 1-2-3!**

Easy to use and set up. Just insert the straw into the container, screw on the Eco Easy Fill dispenser then connect to a water source and your portable dilution system is ready to use!





### SAFE

Safety through the integrity of the system in preventing leakage and exposure. Designed to simplify work and eliminate spills that can be dangerous to the user.



### **ECONOMICAL**

Eliminates the risk of spills which prevents chemical loss and promotes a cost effective use of the chemical. The accuracy of the dilution in precise and foolproof dilution of chemical concentrates eliminates waste.



### **ENVIRONMENTAL STEWARDSHIP**

Designed to prevent accidental discharge of concentrates.

	White <b>DB51070</b>	Black DB51072	Yellow DB51091	Blue <b>DB51092</b>	Green DB51093	Grey <b>DB51069</b>
Dilution Dustbane Products	1:10 Azure, etc.	1:20 Oxy-Q Bio-Bac II, Restore, Time-Out Plus, etc.	1:40 Oxy D.S.T, Bio Bac II, Emerald, etc.	1:80 Quat Plus, Vangard Disappear, etc.	1:120 Excelsior, Eco-Expert, Emerald, etc.	1:256 Vangard, Excelsior, etc.

Ask us about the Dustbane line-up of Modular Super Concentrates.
A great supporting chemical solution for proportioning systems!





### **Proportion / Dilution Control Systems**

HSP7983 3+1 HSP7984 2+2

**Dustbane Proportioning System** 

Flexible and easy to install systems that consistently dispense precise amounts of chemicals. Ensures optimal cleaning performance.

Can be configured with 2x1GPM+2x4GPM or 3x1GPM+1x4GPM.

On-site consultation and training available.

20011TS 1 gal.
20012TS 2 gal.
20013TS 3 gal.
Janitorial/Sanitation sprayers, ideal applicator for cleaners, degreasers and disinfectants



# **BETCO** Chemical Management System

Reduce your Carbon Footprint! Decrease chemicals and plastic in the waste stream.





### Fastdraw Freedom Portable Dispensing System

One portable dispensing system does it all. Fill bottles, buckets, automatic scrubbers and foaming spray applications from small convenient package. Simply hook up the hose and dial your application.

9129000



**Innovative** 



1 FastDraw bottle concentrate = 544 RTU!



### Fastdraw Chemical Management Dispenser System

Small and compact and the simple design makes it extremely easy to change products. Dispenser fits virtually anywhere. With FASTDRAW® 1 you will always get the right solution.

9104300 1 Product



BETCO.

### Fastdraw Product Rack

Holds up to four 2L bottles of cleaner to be used with the system. Incl. hardware, lock and spare keys.

9104400

bottles not included





### Fastdraw PRO Chemical Management Dispenser System

Most durable, versatile & simple 4 bay locking chemical management system on the market. Durable exterior, robust 3 point lock for each door and hinges that with stand the toughest cleaning environment. Dispenser is designed to dispense to bottles or buckets from each bay and can be mounted in a corner or flat walls. Filling quart bottles has never been more simple, slide the fill tube into the bottle and push up.

9159900 4 Product



**Over 40 FastDraw** Selections Available!

> **Ask Amre about** creating a Custom FastDraw program!

# latex . rubber . nitrile . vinyl . disposable

Latex

### **Economical/Quality Latex**

Ansell

198-M

198-L

# M XL

198-XL 17 mil economy natural latex gloves. Snag, puncture, abrasion and cut resistant. Cotton flock lining. 12/bag

### Handsoff® Reusable Flock-Lined



Natural 15 mil rubber latex is resistant to a wide variety of chemicals, oils and solvents. Cotton flock lining. 12" straight cuff. Not for medical use, sold pair/ea.

Latex - Rubber

### **Natural Rubber Latex**

# Ansell



29 mil palm is 50% thicker than standard gloves. Increased strength and puncture/ cut protection. 100% cotton flock lining. 12/bag

### **Natural Rubber Latex**



459B-M M 459B-L 459B-XL XL

Natural 30 mil rubber latex is resistant to a wide variety of chemicals, oils and solvents. 12" rolled cuff.

**Caution: Latex gloves contain** natural rubber latex, which may cause allergic reactions in some individuals.

Looking for a specific glove? We have hundreds of styles to choose from, give us a call.

### Disposable

### Blue Rubber Latex Disposable



Crease dillier 5553PF-M 5553PF-L 5553PF-XL XL

15 mil heavyweight natural rubber latex. Powder free. 11" rolled cuff. Non-sterile. 50 gloves/box.

### **Conform Rubber Latex Disposable**



6666-S 6666-M M 6666-L 6666-XL XL

5 mil natural rubber latex protects from a variety of chemicals. Powder free. Rolled cuff. CFIA approved, non-sterile. 100 gloves/box.

Disposable

### **Nitrile Powder-Free**



8888PF-S 8888PF-M M 8888PF-L 8888PF-XL XL

5 mil blue nitrile offers superior strength with excellent resistance to punctures and tears, chemically resistant to oils, solvents and grease. Powder free. Rolled cuff. CFIA approved, non-sterile. 100 gloves/box.

### Disposable

### Handsoff® Vinyl Disposable



**Lightly Powdered 75006120** S

75006130 M 75006140 L

75006150 XL **Powder-Free** 75006230 M

75006240 L

High quality 5 mil gloves. Increased sensitivity and stretch-to-fit without restriction of circulation. Rolled cuff. 100 gloves/box.

### **Nitrile**

### Nitrile 5 mil thickness



5554PF-M 5554PF-L 5554PF-XL

5 mil powder free nitrile. Exceptionally durable with superior abrasion and puncture resistance, works well in oil slick applications. 9.5" rolled cuff. CFIA approved. 100 gloves/box.

### Nitrile 8 mil thickness



5555PF-M

5555PF-L 5555PF-XL 5555PF-XXL XX-L

8 mil heavyweight, powder free nitrile. Exceptionally durable with superior abrasion and puncture resistance. 11" rolled cuff. CFIA approved. 50 gloves/box.

### Nitrile powder free



4444PF-S 4444PF-M 4444PF-L 4444PF-XL

5 mil teal nitrile. Superior strength with excellent resistance to punctures and tears, chemically resistant to oils, solvents and grease. Powder free. Rolled cuff. CFIA approved, non-sterile. 100 gloves/box.

### Ansell

37175-M 37175-L 37175-XL

Sol-Vex Nitrile Gloves offer superior snag, puncture and abrasion protection. Suitable for heavy-duty cleaning applications. FDA compliant. 12 gloves/bag.

Mary Mary Street

### Polyethylene



LDPE5S LDPE5M LDPE5L

Watson Food Preparation Disposable Polyethylene Gloves. 1.5 mil polyethylene for single use hand protection when handling food. Powder free. 500 gloves/box.





### **Toilet Brushes**



823 Round Bowl Brush Medium-course bristles with round head



3000 Toilet Bowl Swab Resists acids and alkalinity. Soft bristles won't scratch porcelain.



3452 Brush & Caddy Set

### **Scrub Brushes**



4100G 9" Stiff short handle gong brush



838 20" Medium/Stiff Utility Scrub Brush. Chemical and solvent resistant bristles



4005 6" Iron Scrub Brush. Plastic block, easy grip design



Soft Grip Hand & Nail Scrub Brush



150AG Stiff Union Scrub Brush Aggressive natural union fibre for scrubbing tough to clean areas.

**Counter Brushes** 



4023G 9" Tile & Grout Brush. Soft grip handle with molded in scraper.



**F2310** 10" Pot & Pan Scrub Brush.



690210A Deck brush with handle, assembled.



53561912A 12" Deck brush with handle, assembled.



667 14' Counter Duster, plastic block, blue poly fiber

### Window Squeegees

# New!

46610AG 10" 46614AG 14" 46618AG 18"

Stainless Steel Handle w/ Channel. High quality window cleaning tool designed for commercial use.



46514AG 14" T-Bar w/ Scrubber. Microfibre pile maximizes the scrubber's surface area, easily trapping

dust and debris.

New



46110AG 10" 46114AG 14" 46118AG 18"

Squeegee Channel w/ Rubber





46100AG Squeegee Handle



37610AG 10" 37010AG 10" Refill 37614AG 14"

37014AG 14" Refill 37618AG 18" 37018AG 18" Refill

Golden Glove T-Bars & Refills Constructed of high-impact plastic with special water-holding reservoirs to keep the scrubber wet longer.

# New!



### 46001AG

Includes 3x10' extension pole, 10" and 14" scrubber refill, 10" and 14" scrubber t-bar, 10", 14", and 18" squeegee channel, and squeegee handle.

# New!



3 Piece 46710AG 10'

4 Piece 46716AG 16'

Extension Pole. Constructed of lightweight fluted aluminum to reduce user fatigue.



# sponges . scrub pads . wall washing

### **Erasers**

### New!



### 107AG 12/pkg

Eraser Sponges. No detergent or chemicals needed. Just use dampen sponge with water to erase.



# **01495** 4/pkg

Mr. Clean Magic eraser cleans tough dirt, lifting it away from walls, floors, and more.



**PG82047** 4/pk

Mr. Clean Magic Eraser Kitchen Scrubber. Removes 2x more greasy kitchen mess per swipe with the grease fighting power of dawn.





### **KA50SS** 12/pkg

Stainless Steel Scouring Sponges.
Aggressive scourer will not rust and is made from one continuous piece of stainless steel – no loose ends to break off.





**NA121158** #3, Coarse

NA121157 #2, Medium/Coarse NA121156 #1, Medium (Household) NA121155 #0, Fine (Scouring) NA121154 #00, Very Fine (Metal Polish)

Steel Wool, 12/pk.



**CL01346** 10/Pkg. **92162** 50/Pkg.

SOS Steel Wool Soap Pads

### Scrubbers/Sponges



**3M2000-1** 1/pkg. **3M2000** 20/pkg.

3M Pads Scotch-Brite Power Pad 2000. Scours up to four times faster than conventional scouring products. 5.5" x 4"



### **3M3000-1** 1/pkg **3M3000** 20/pkg

3M Pads Scotch-Brite Power Pad 3000.

Two cleaning tools in one. Scotch-Brite Power pad combined with a sponge. 4.5" x 3"



### **7002G** 1/pkg

Heavy Duty Scrub Sponge Dual action sponge, works well on walls, tables, fixtures, countertops and floors.

6" x 4



### 3M88 10/pkg.

3M Pads Scotch Brite Heavy Duty Pot & Pan. Removes baked-on food from pots and pans. Use in place of metal sponges. 5" x 3.5"



3M86 Heavy Duty, 12/pk JR8669 Medium Duty, 10/pk Scouring and scrubbing pads. 6" x 9"



### 4Δ

Medium Aqua Sponge. Good choice on soft surfaces that might scratch such as laminates. 6" x 3.5"



# 122230 2/pkg. Glass & Ceramic Scrunge,

Features two sides, one rough to eliminate burnt-in stains and greasy dirt film, and a soft side to remove grease, loose dirt particles and to leave a streak-free polish.



# New!

### **68250** 2/pkg Handyscrub Soft Scrubber.

Silver technology provides antibacterial protection against cross-contamination.





TCTM10 Microfiber
TCEMM1 Microfiber

Microfiber washing mitt 7" X 10" with elastic wrist Attracts and holds dust and dirt.



Wall Washing

**3600G** 9" Flat "Sticky" Holder only Swivel head with locking collar adjusts ensuring a snug fit with most handles. Will also hold most 10"x5" utility pads **14508** 9" Wall Mop

Cotton wall washer mop, with velcro attachment



14508



Wall Washing utility pads.

690AG 691AG 692AG 693AG

10" x 5"

White, Light
Blue, Medium Duty
Brown Medium/Stiff Duty
Black, Coarse



# dusters . rags . shop towels . microfibre



603 Green - Multi Purpose
604 Pink - Washroom
605 Blue - Glass
Microfibre hand cloths pick up twice the bacteria and dirt as common hand wipes.



3131B Blue 3131P Pink 3131Y Yellow 3131G Green *Microfibre cloths* Perfect for all your commercial cleaning needs.



**13-536-10** 10 lbs pack *Medium duty* service and shop rags. Coloured, similar to polo cotton t-shirt material, low cost, no lint.



BARWIPES
Bar Towels, Terri-Cloth cotton
wipes. 17.5" x 14.5", 12/pk



Looking for a Special Product or Brand Name?

Give us a call! We can help you out.



**34015P** 180/box WYPALL X60 Wipes. Great general purpose wiper reinforced for extra scrubbing power. 17" x 12.5"



05843EA 1 Roll 05843 24/case WYPALL L30 Wipes, similar to shop wipes, suitable for all kinds of jobs, 70 sheets per roll



**450360EA** 1 Roll **450360** 30/case *Tork Advanced ShopMax Shop Towel.* Power through oil, grease and solvents. Thick construction, highly absorbent and low lint. 60 sheets/roll.

### Caddy

5/pk



**3010** Plastic housekeeping caddy



**315488BLA**Rubbermaid housekeeping caddy



**4025** 28" Lambswool Duster

**Dusters** 



Topsr

**4026** 30-60" Lambswool Duster



### TCEWD2

RCR Topsi Microfiber
5 Fingered Duster. 3-3/4" x 3-3/4" x 16-7/8". Attracts and holds dust and dirt



### TCEBD1

Microfiber Blind Duster.

Clean up to 3 blind slats at once with no chemicals needed. The machine washable microfiber cloth attracts and holds dust and dirt. 3" x 1" x 9".



### TCED1

Compact Microfiber Duster with Foldable Handle. Machine washable. Attracts and holds dust and dirt for a chemical free clean

### Swiffer - Duster



11804 Starter Kit 21459 10/pk Refills only Swiffer Duster Kit.

Picks up dust and locks it away with thousands of flexible fluffy fibres. Includes 1 handle & 5 refills



92927 Starter Kit PG21620 6/pk Refills only Swiffer 360 duster kit.

Designed to clean dirt in grooves and crevices. 50% more fibers than regular Swiffer dusters. Includes 1 handle & 3 refills



### PG44750

Swiffer 360 Duster Extender Kit.

Extends up to three feet with an extendable duster handle that pivots and locks into four different positions. Includes 1 handle & 3 refills
Uses PG21620 Refills



# indoor . corn brooms . push brooms

### **Indoor Broom**





3032 9" Lobby Dust Broom, poly bristols won't stain 3/4" x 34" handle



**454** 9" Angle Broom, plastic cap, ideal housekeeping broom. 48" Metal Handle



452 Neat N'Easy Magnetic Broom 3" fibers, static allows for fine dust pick-up. 48" Metal Handle



4011G 12" Angle Broom with mono block, whisk feature. 7/8" x 48" metal handle



453 Magnetic Broom, 3" split-tip bristles for fine dust & debris, 48" metal handle



458-BS 13" Big Sweep angle broom. 48" steel handle



**4006** 15" Jumbo Commercial angle broom. 48" metal handle



**Available in most** major cities

### **Corn Broom**



760 3 string Lobby Corn Broom 3/4" x 30" wood handle



1 Wire/3 String 1037 A-Frame Heavy Corn Broom w/fiber center. 1-1/8" x 48" wood handle



4002G 1 Wire/3 String Heavy Duty Corn Broom, 100% corn fibers. 1-1/8" x 48" wood handle





4001G 1 Wire/3 String Industrial Corn Broom, 100% corn fibers. 1-1/8" x 48" wood handle

### **Push Broom**

### New!



For Fine Debris - Indoor

4061 18" 24" 4062

GL BE

4053 18" Head Only 4054G 24" Head Only

Soft bristles ideal for sweeping smooth floors and dry debris. Includes 60" wood handle & steel brace



GL BE

For Medium Debris - Indoor/Outdoor

4063G 18" 4064G 24"

4055G 18" Head Only 4056G 24" Head Only

Medium bristles ideal for general sweeping. Includes 60" wood handle & steel brace

GL BE

For Heavy Debris - Outdoor

4065G 18" 4066G 24"

18" Head Only 24" Head Only 4057F 4058G

Rough bristles ideal for mud, leaves, rocks, landscaping. Includes 60" wood handle & steel brace



Flip to page 61 for replacement broom and mop handles!



Broom Brace, powder-coated metal, fits 18" to 36" pushbrooms

# dust pans and mops. litter scoop. sweepers



### Floor Dust Mop Frames

3104 18" Frame only 3105G 24" Frame only 3106G 36" Frame only 3107G 48" Frame only

3108G 60" Handle with quick release 5" Wide Series. Frame & Handle Sold Separately

# GL BE



### **Electrostatic Synthetic Dust Mops**

3100R 18" Red 3101R Red 24" 3102R Red 36" 3103R 48" Red

Fabric back with tie closures. 5" Frame & Handle Sold Separately

### **Dust Pans**



3005 4312 15" Clip on handle Plastic Dust Pan.



**4088** 16" Metal Dust Pan, Heavy duty.



148237

Vileda Dust Pan and Brush Set Clip-on short-handled brush and dustpan. Flagged tips trap dust and dirt, ergo handle







### **Lobby Dust Pan**

497-1 25" metal handle, 13-1/2"W x 14"D 3031G 11" w/snap lock feature, ergo handle 10182 12" w/snap lock feature and handle clip

### Litter Scoop

HC0353 Frame & Bag HC0356 Repl. Bag Only

Litter, Trash, garden debris, good for indoors and outdoors. Heavy duty bag

### **Carpet Sweepers**







Floor & Carpet

421288BLA 8" W x 9-1/2" L

Rubbermaid 6.5" sweep path, 44" handle. For bare floors or low pile carpets



### **Dual Action Floor & Carpet**

**421388BLA** 9-1/2"W x 11-1/4"L

Rubbermaid 7.5" sweep path, 44" handle. For bare floors or low pile carpets. Two brush rollers for maximum cleaning and versatility.





# Floor Tools

# squeegees . handles . tool holder

### Floor Squeegee



4090 22"

Reinforced double foam floor squeegee. First blade pushes, second wipes. Ideal for uneven surfaces.

Tapered Handle Sold Separately



TCP324C 24"

Security Steel Floor Squeegee. Bright yellow for security, chemical resistant *Includes 54" Handle* 



TCP2324 24" Straight

**TCP2324C** 24" Str. w/wood handle Aluminum floor squeegee. Neoprene rubber blade for smooth or semi-smooth surfaces. Resistant to oil and chemicals, safe spark-free

use, won't rust



TCP2424 24" Curved TCP2430 30" Curved

Aluminum floor squeegee. Neoprene rubber blade for smooth or semi-smooth surfaces. Resistant to oil and chemicals, safe spark-free use, won't rust

Tapered Handle Sold Separately



**25330** 30"

Moss foam rubber squeegee.
Effectively cleans light and medium debris on smooth and semi-smooth surfaces.
Tapered Handle Sold Separately



3308 36" Curved

Single-edge floor squeegee. Cleans heavy debris on all types of surfaces. Heavy-duty, 14-gauge zinc plated steel frame. Accepts tapered handles. Tapered Handle Sold Separately



**36036** 36"

Industrial floor squeegee. Rust-resistant and lightweight. Ideal for moving large amounts of liquid over smooth or rough surfaces.

Tapered Handle Sold Separately



**4200** Handle w/ 6 blades **4201** Repl. Blades (5/pk)

12" long handle. Use this scraper for the effective removal of chewing gum, chipping paint, or tape!





199300GRAY 34"

Tool Holder Kit. S-hooks hold 5/8" to 1 1/4" (1.6 cm to 3.2 cm) handle diameters. Deep double hooks afford easy accessibility. Clip holder for work notes and instructions.

### Replacement Handles



**Tapered Handles** 

**2514** 54" X 15/16" **52506** 54" X 1-1/8" **52513** 60" X 1-1/8"

For Floor Squeegees, coarse sweeping brooms and window washing equipment



**Threaded Wood Lacquered 52504** 54" X 15/16" *Larger diameter for greater strength* 

For brooms or mop heads.



**Metal Tip Lacquered** 

**4075** 54" X 15/16" **4076** 60" X 15/16" For push brooms or wash brushes with added strength.



**Fiberglass Threaded Tip** 

**2410** 60" X 1" For brooms or wring wet mops.

# Professional products for professional needs!





# cleaning system . handles . frames

# New!

# Reduce chemical usage and pickup more bacteria with microfiber!

Globe Microfiber Flat Mop System. The fast connect system allows frames and handle to be used interchangeably.



Microfiber Wet Mop Pads.

Dense 3-5 micrometer quality fibre removes more dust, dirt, and microbes than conventional cleaning products.

# New!

**3362** 12" **3368** 18"

**3320G** 18" With Fringe **3374** 24"

Microfiber Dry Dust Pads.

High-pile and looped fringe construction grabs and hold larger dust particles and debris



New!

**3306G** 12" Frame **3307G** 18" Frame

**3308G** 24" Frame **3305G** 60" Telescopic Hdle



Q74500YL00 20" - 40" Short extension handle

Q75000YL00 58" Handle

**Q75500YL00** 48" - 72" Straight handle **Q760000000** 48" - 72" Ergo Handle

Rubbermaid Quick Connect Handles. Lightweight aluminum, Fits all Rubbermaid quick connect frames and heads. Also available in new Executive series styling.

### 1863894

Rubbermaid Double Sided Folding
Mop Frame. Use with Rubbermaid Double-Sided
microfiber mops. (Not recommended for use with
Q76000 or Q75000). Use with Double sided mops and
Hygen Filter Bucket.



 Q56000YL00
 18" Wet/Dry Frame

 Q58000YL00
 36" Dusting Frame

 Q59000YL00
 48" Dusting Frame

 Q59500YL00
 60" Dusting Frame

Rubbermaid Hygen Quick Connect Frames. Rounded plastic end caps protect walls and furniture. Lightweight aluminum. Use with quick connect handles.

### Removes up to 80% more dust and dirt than traditional cotton



Q41200GR00

 Size
 Microfiber
 Microfiber Fringed

 18"
 Q41200GR00
 Q41800GR00

 36"
 Q43600GR00
 Q43800GR00

 48"
 Q44800GR00
 Q44900GR00

 60"
 n/a
 Q46000GR00

Rubbermaid Microfiber Dust Mops. Scrubbing strips, higher pile looped end construction, capture and hold more dust and debris. Withstands 200F hot water laundering and bleach safe. Green. Fringed.



Q41000BL00



Q...00022

**Q41000BL00** 18" Mop (Blue)

Q41500BL00 18" Mop w/scrubber (Blue)

Rubbermaid Microfiber Damp Mops. Superior microfiber textiles proven to remove 99.9% of microorganisms. Scrubbing strips. Reduces water and chemical consumption up to 90%. Withstands 200F hot water laundering and bleach safe. Other styles available. Use with 18" frame.

### Clean up to 500sqft with one wring! Cleans up to 20% faster than string mops!

Q41800GR00









1791792



1791678 General Purpose Smooth surfaces

1791796 Rough Surface Ceramic tile, stone, terrazzo

1791791 Wet & Scrub Smooth surfaces
1791792 Fringed Dust Mop Smooth surfaces
1791679 Wet and Dust Mop Plus for double sided Pulse

**Rubbermaid Double Sided Microfiber Mops.** Superior durability. Double sided design, twice the coverage. 17.5"L x 12"W to be used with double sided frame.





# Small in size, big in performance!

### 138841

UltraSpeed Mini Starter Kit includes

- 1 10L bucket
- 1 wringer
- 1 frame
- 1 MicroLite pad
- 1 MicroSafe pad

UltraSpeed Mini Kit (Handle sold sep)





**UltraSpeed Mini** is the latest addition to the highly successful **UltraSpeed family**, created specifically for **small area cleaning tasks** (10 - 30 m²). The compact 10 L bucket and flat mop makes it ideal for offices, cafes, small retailers and restaurants, as well as reception areas. UltraSpeed Mini is a small and compact system, that features the ergonomics, performance and hygiene benefits of the existing UltraSpeed range.

### **ACCESSORIES**



### 138844 UltraSpeed Mini Handle

The textured finish gives an improved "soft grip". Handle extendable from 32"-56", with hook attachment for easy storage.



### 517556

Replacement Mini Mop Frame Light and durable break frame.

Light and durable break frame. Swivel joint for easy cleaning of vertical surfaces. 14"



### 137573

**MicroLite Mop** 

90% PES microfibres for outstanding cleaning performance, 10% PA fibre (grey) for stubborn dirt removal, Colour coded tags. 14"



### 137574

MicroSafe Mop

Developed especially for the use on rough and safety floors. Extra hard cut pile brush fibres, Colour coded tags. 14"

### Swiffer - Wet mop





**REFILL PG08441** 12/pk
Swiffer Wet Jet refill pads.





### 02011

Swiffer Wet Jet Starter Kit.

- Swiffer Wet Jet powermop
- 500ml multi-purpose cleaning solution
- 5 refill pads

### REFILL

23679 Fresh Scent PG24334 Citrus

Swiffer Wet Jet refill multi-purpose cleaning solution. Dissolves tough, greasy and sticky dirt and leaves a fresh fragrance. Fast drying and non-streaking. 1.25L







Cleans up what a mop and broom leave behind.



REFILL

35154 12/pk Swiffer Sweeper Wet Cloths.

Pre-moistened cloths easily remove soils from floors.



REFILL

Pw GRADE

33407 32/pk Swiffer Sweeper Dry Cloths. Thick dry cloths.





# mop handles . refills

### Complete & Refills



**D708** 8oz /225g **D7010** 10oz /275g **D7012** 12oz /350g **D7016** 16oz /450g Cotton Yacht/Deck Mop. 4-Ply cotton cut end, highly absorbent, 48" metal handle



1508 8oz 1512 12oz Wring EZY cotton mop head (cut ends) threads onto standard threaded handle.

corners.



1805 907 TuffStuff looped end, blended yarn mop head. Ringtail, launderable. Threads onto standard threaded handle.



20702 Complete Mop 20751 Refill Classic Bee Mop, angled head

for thorough cleaning, Super dry sponge, good for all floor types, easy wring handle.



117526 Classic Mop 117529 Classic Mop Refill Only Vileda Classic Cotton Mop.

Highly absorbent cotton mop for deep cleaning both smooth and more irregular surfaces, but also to wipe out spills and splashes. 8oz.



119998 SuperMop 129301 SuperMop Refill Only Vileda SuperMop string mop.
Microfibre and cotton woven strings absorb, lift stubborn, greasy dirt and polish to a shine. Ideal for cleaning rougher surfaces, and deep inside grooves and



122438 Super Twist Mop 129272 Super Twist Refill Only Vileda Super Twist string mop.

Red spot eraser removes the toughest dirt spots without scratching your floors, Blue microfibre Smartfibres effectively collect hair and particles, ultra-absorbent, machine washable



148241 Micro Twist Mop 148242 Micro Twist Refill Only Vileda MicroTwist mop.

Built-in ratchet-twist system wrings out more water, double tail bands, 100% microfibre, super-absorbent



143153 Mop & Bucket System 143124 Mop Refill Only Vileda Easy Wring Spin Mop & Bucket

System. Exclusive bucket design with built-in

wringer with foot activated pedal, 100% microfibre head, telescopic handle to adjust to height and extend reach.



152985 Microfibre Spray Mop 152995 Refill Pad Only

Vileda ProMist Spray Mop
Fill with your favorite cleaning solu-

tion, spray and clean, cleans and dries floors quickly, 360° swivel head, fine mist sprayer, microfibre pad with scrub zone, machine washable refills.

No batteries needed, cleaning solution not included.

### **Handles Only**



3119G 54" 3120G 60" Fibreglass Handles, plastic quick bit head, for narrow headband mops



540WQ Quick Change Wood Handle, 1-1/8" diameter, metal hardware



Jaw Wet Mop Handle, for wide headband mops

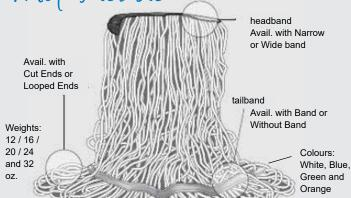
See page 61 for **more** handles to choose from or go online to checkout our selection!

www.amresupply.com



**Janitorial** 

# Mop Heads Choosing the right mops for the right job!



### COTTON

Good absorption and retention. Low initial cost. USES: General, picking up liquids and scrubbing.

### **SYNTHETIC**

Long staple fiber for superior tensile strength, no lint. USES: Rough surfaces

### Styles:











### **Ordering Chart**

PART#	TYPE	BAND	CUT OR LOOPED	COLOUR	SIZE
3085G	Synthetic	Narrow	Cut	White	12oz
			-		
3086G	Synthetic	Narrow	Cut	White	16oz
3087G	Synthetic	Narrow	Cut	White	20oz
3088G	Synthetic	Narrow	Cut	White	24oz
3089G	Synthetic	Narrow	Cut	White	32oz
3012	Synthetic	Narrow	Looped	Blue	12oz
3090	Synthetic	Narrow	Looped	Blue	16oz
3091	Synthetic	Narrow	Looped	Blue	20oz
3092	Synthetic	Narrow	Looped	Blue	24oz
3832	Synthetic	Narrow	Looped	Blue	32oz
3090O	Synthetic	Narrow	Looped	Orange	16oz
30910	Synthetic	Narrow	Looped	Orange	20oz
3092O	Synthetic	Narrow	Looped	Orange	24oz
3832O	Synthetic	Narrow	Looped	Orange	32oz
3050B	Synthetic	Wide	Looped	Blue	16oz
3051B	Synthetic	Wide	Looped	Blue	20oz
3052B	Synthetic	Wide	Looped	Blue	24oz
3096	Synthetic	Narrow	Cut	Blue	16oz
3097	Synthetic	Narrow	Cut	Blue	20oz
3098	Synthetic	Narrow	Cut	Blue	24oz
3099	Synthetic	Narrow	Cut	Blue	32oz
3093G	Cotton	Narrow	Cut	White	16oz
3094	Cotton	Narrow	Cut	White	20oz
3095	Cotton	Narrow	Cut	White	24oz
3232	Cotton	Narrow	Cut	White	32oz

### SIDE PRESS



**HC0080YE**Bucket & sidepress
wringer combo, 26 quart





### **WaveBrake**®

758088YEL Yellow 1863896 Black 1863897 Gray Rubbermaid bucket and sidepress wringer combo, reduced splashing, 35 quart

### **DOWN PRESS**



### **WaveBrake®**

757788YEL Yellow
1863898 Black
1863899 Gray
Rubbermaid WaveBrake bucket
and downpress wringer combo
reduced splashing, 35 quart





**3078** Bucket & downpress wringer, *35 quart* 



# caution signs . safety . wet floor . buckets

### **Buckets**



HC8006RD 6qt Red HC8006BL 6qt Blue **HC8006GN** 6at Green Centurion Small Utility Pail. Great as stand alone, also fits Centurion Janitor cart.



11qt 3605 Plastic Bucket with easy pour spout



800 15qt Plastic Bucket with wringer



21051 16qt Bee Mop Bucket with easy pour spout



268 17qt Plastic Bucket with Easy Pour Grip



HC0067 Window Cleaning Bucket with 4 castors



GL(S)BE

3621 Window Cleaning Bucket with 4 castors and screen



3350G Dock N' Mop Microfiber Mop Bucket with a snap-on water tight lid.

### Floor Safety



<u>MULTILINGUAL</u> English, French, Spanish





38"



**1867510** 38" Gray Rubbermaid Executive Series multilingual 4 sided floor safety sign.



GL BE **7112** 25"



Caution Wet Floor Sign. Bilingual 2-sided

**MULTILINGUAL** English, French, Spanish, German

1867505 26" Black

1867506 26" Gray

Rubbermaid Executive Series multi-

lingual 2 sided floor safety sign.



611278YEL 25" Closed Sign. Multilingual, 2-sided



**MULTILINGUAL** English, French, Spanish, German



611477YEL 37" Closed Wet Floor Sign. Multilingual, 4-sided



GL BE

7200G 26 7201G 36 Closed Wet Floor Cone. Bilingual, 4-sided





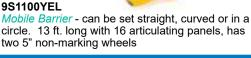
7115G Hanging Closed For Čleaning Sign. Bilingual

66



7114G Pop-Up Safety Cone with Storage Tube. Multilingual, 3-sided







Closed

# napkin . changing station . disposals . dispensers

# Personal Hygiene





### 625 Stainless Steel Frost Hands Free Napkin Disposal Unit

Ideal for high traffic areas, Door opens at 4" from sensor and remains open for 5 sec. Battery life 10,000 cycles or 2 years, 4xC required, leakproof 5.1L poly liner. 10-3/4" W x 17-5/8" H x 4" D





# **B-270** Satin-finish stainless st. **Sanitary Napkin Disposal** Cover is drawn, one-piece construction; secured to cabine

construction; secured to cabinet with full-length stainless steel piano-hinge. Capacity: 1.0-gal. (3.8-L).

Unit 7 1/2"W x 10"H x 3 13/16"D (190 x 255 x 95mm).





**402338** White Rubbermaid Sanitary Bin, Designed to provide a safe and hygenic way to dispose of sanitary waste, lined, foot pedal operation, 5 Gallon,

19" H x 22" D x 6" W





1120 Stainless Steel
Event log display frame.
Tamper resistant opening
without the use of a key, fits
8-1/2"x11" paper, durable acrylic
glazing, c/w mounting screws.
Size: 9.5"W x 12.125"H x .45"D





Flexible mounting and ease of maintenance for partition panel systems or any type of wall construction. Pivoting self closing lid. Easy cleaning and maintenance. French/English napkin disposal label is embossed on lid.

Overall dim: 8"W (20.3) x 13-1/4"H (33.6) x 4-1/2"D (11.4).



### 14500147

Kraft Waxed Paper Receptacle Liners for use with Convertible Sanitary Napkin Receptacles HOS 250/201W, HOS ND-1E, Sanisac and all standard wall units. 7-1/2w x 3-1/2d x 10-1/4h with gusset. 500 liners per case



878 Container
878-500 Internal Liner
Frost Stainless Steel Biomedical Sharps
Disposal System. Once full, just throw
whole internal liner away.

### **Facial Tissue Dispensers**



**175F** Recessed mounting Polished chrome. 20 ga. steel. Easy removal of facial tissue. Surface mount front secured with "P" keyed lock to prevent theft.

11-7/8" W x 6-1/4" H x 2-1/2" D

## Toilet Seat Cover Dispenser



**HG1** White Plastic **HG1-SS** Stainless Steel
Holds 2 sleeves of 250 1/2 fold toilet seat
cover refills, sold separately.

Paper: Refills separate - HG2500 (10x250/case)

- HG1000 (4 x 250/case) 16-1/8" x 2-1/2" x 11-1/2".

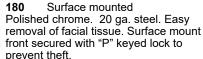


**01-1010** - Chrome Recessed Tissue Holder. 11-15/16" x 6" x 2-3/8".









11-7/8" W x 6-1/4" H x 2-1/2" D



**781888LPLAT** Horizontal Station **781788WHT** Liners (320/pk) Rubbermaid Commercial Horizontal Bab

Rubbermaid Commercial Horizontal Baby Changing Station. Other models available. Platinum color.



# hand dryers . air purifiers . fans



### **Hands Free**

1187 White 120v 1187-1 White 220v

Frost Cast aluminium, 20 second drying time. 2200 watts, 61-67 db, Brushless 3,450 rpm motor. Sensitive distance of sensor: 4-12". There is a .6 sec delay for on and a 2 second delay for off.

5 year warranty.



# 

### **NOVA 5 Push Button Hand Dryer**

0112-00 White

NOVA 5 is a low-sound-level and durable hand dryer. The motor is brushless, so no need for brush replacement. This dryer is a great washroom solution for medium traffic facilities. ADA Compliant

5-Year warranty



### Express High Speed w/L.E.D.

1192 White, 120v

1193 Satin Stainless St., 120v

Frost hand dryer. Areas with limited space requirements. Drying time: 10-12 seconds.

- Unit rated at 1600W. Heat element 900W. - Dual ball bearings brush motor is 700W, 18000
- Air speed output: 100 m/s. Sensor range: 7". 78dB 5 year warranty. Bright blue L.E.D. helps identify ideal drying area.



### ( William **Eco-Fast Series**

1194F Chrome, 120v

White, 120v

1196 Stainless St., 120v

Frost hand dryer ideal for renovations and areas with 15 amp circuits.

- Unit is rated at 1000W. Heat element: 500W
- Operating Voltage: 110-120 VAC, 50/60Hz, 0.84-1kw., Amps 8.4. Brush motor with dual ball bearings 500W, 29,000 RPM. 78dB

5 year warranty.

# New!

Airblade V-Quiet "HU02" models are now 30% more quiet and are certified by Quiet Mark!



### **Dyson Airblade V**

307173-01 HU02 White 110/120V 307174-01 HU02 Nickel 110/120V 307172-01 HU02 Nickel 208V Modern & sleek

- 12 second dry time
- 5yr warranty 9.2"W x 15.5"H x 3.93"D





# Dyson AB14 Airblade dB

301854-01 AB14 White 110/120V 301853-01 AB14 Grey 110/120V 300677-01 AB14 Grey 208V

- 50% Quieter
- 12 second dry time
- 5yr warranty
- 12"W x 26"H x 9-3/4"D

### dyson airblade



### **Dyson Airblade Tap**

301848-01 AB09 Short 301849-01 AB10 Long AB11 Wall 301850-01

Wash and dry hands in the sink

- Infrared hands free
- 120V, 1400W
- 14 second dry time
- 1.9 & 4L/min flow

### Replacement Filters & Acc.

Towe

920336-01 HEPA Filter AB02/04/06/14

965280-01 HEPA Filter AB12

965395-01 HEPA Filter AB09/10/11

964691-01 AB12 S.S. Back Plate with splash guard Check out our website, or ask one of our sales representatives, about current

**Dyson promotions!** 

# dyson



305217-01 Blue/Iron Desk 305216-01 White/Silver Desk 305161-01 Blue/Iron Tower White/Silver Tower 305160-01 Dyson pure cool link Fan/Air Purifiers

Removes 99.97% of allergens, eliminates toxic fumes and odours, purifies all year round and cools in summer, automatically monitors, reacts and purifies





Blue/Iron Desk



White/Silver Desk

## **Hot & Cool models**

305573-01 Blue/Iron Desk 305574-01 White/Silver Desk Dyson Pure Hot+Cool Air Purifier

Automatically monitors, reacts and purifies, easily monitor your indoor air quality and see live, local air quality metrics from your smartphone, captures smells, powerful airflow, auto night mode and along with purifying, heats and cools.





# hand towel . rolled towel . folded towel . napkins



### **Xpress Countertop - Interfold-Multifold**

302020 White 302028 Black

302030 Stainless Steel

Towel dispenser, upscale touch, only one towel at a time, minimizing cross contamination, reducing waste and refilling expenses. Anti-slip pads, overfill protection, refill level indicator.

Paper: MB574

Size: 12.7"W x 7.2"H x 4.6"D

Perfect for high end restrooms, offices etc...



### **FOLD**

### Universal - Multifold

105 White

107F Stainless Steel

The compact makes it ideal for use in any room or location. Front loading and comes with lock.

Paper: MB574 Size: 11"W x 13.5"H x 4.2"D



### **FOLD OR ROLL**

### Universal

101 White

103 Stainless Steel 101-1 White with lock

Jumbo, White with lock 101-J

Accepts standard single fold and roll towels (max. 6"Dia. and up to 10"L), jumbo version

Size: 9.5" x 10.5" Regular 6.75"D Jumbo 7.25"D





46253 Smoke

Capacity: 1 Roll of Essential style rolls, portion controlled, mechanical hand-free dispensing. Designed to save you time and money.

Paper: SC02001

(must be Essential compatible roll) Size: 12.63"W x 16.13"H x 10.2"D





### H21 Tork "Lever Auto Transfer"

Smoke

Capacity: 1 Roll 8" Dia, 3" Stub roll. Translucent cover, easy to clean and maintain. Only touch the paper you need. It has a stub roll auto-transfer feature. Built-in pilferage control. Paper: Paper: RB800, RB206, RK350E RB6002, RK600E, RK800E, RK206E, 75000257, 75000256, 75000259, 75000258, RB600 Size: 15.5" H x 12.94" W x 9.25" D



### H21 Tork "Push Bar"

Smoke/Grey

Capacity: 1 Roll 8" Dia., 3" Stub Roll. Seethrough front. Large capacity. Push Bar controlled consumption.

Paper: RB800, RB206, RK350E, RB6002, RK600E, RK800E, RK206E, 75000257, 75000256, 75000259, 75000258, RB600 Size: 15.75" H x 10.5" W x 8.75" D



### H1 Tork "Elevation Matic"

5510202 White 551028A Black

Capacity: 1 Roll of H1 style rolls, portion controlled, mechanical hands-free dispensing, for high traffic restrooms and push bar for emergency feeds.

Paper: 290089 or 290088 (Must be H1 compatible roll styles) Size: 13.3" W x 14.7" H x 8" D



### **ROLL**

### M2 Tork "Elevation" Centerfeed

559020A White 559028A Black

Easy, one-handed touch free operation and Portion Control feature dispenses one towel every time.

Paper: 120932 or 121202 M2 style Tork Centerfeed Towel only

Size: 14.39" H x 9.42" W x 8.95" D - (1 Roll Cap.)



### H1 Tork "Intuition" Touch Free Electronic

5511201 White

5511281 Black

Capacity: 1 Roll of H1 style rolls. Touch-free electronic, two dispensing modes, sensor mode and hanging mode, for high-traffic venues. Adj. towel length. Batteries lasts up to 40 rolls. Uses 3 "D size" batteries.

Paper: 290089 or 290088 (Must be H1 comp. roll styles)

Size: 14.6" H x 13.2" W x 8.1" D

### ROLL

### H21 Tork "Electronic Touch Free Auto-Transfer"

86ECO Smoke

Capacity: 1 Roll 8" diameter, 3" Stub roll. Touch-free electronic dispenser, translucent cover, textured surface hides scratches. Sturdy key lock. Takes 4-D cell batteries (not included).

Paper: RB800, RB206, RK350E, RB6002, RK600E, RK800E, RK206E, 75000257, 75000256, 75000259, 75000258, RB600 Size: 14.39" H x 11.78" W x 9.12" D



Reduces paper use up to 25%



6232000

TORK

6232000 **Tabletop Black** Stand-up Black 6332000

Tork Xpressnap Napkin Dispensers. Great for all sizes of lunchrooms, offices, coffee areas etc... Other colors & styles available. 6232000: 250 capacity, 6.1" x 7.9" x 5.9" 6332000: 1000 capacity, 24.5" x 9.25" x 9.25"

Paper: 908EX, DX900



69

# toilet paper . tissue . dispensers

### **OPEN - Paper Dispensers**





Heavy duty economical dispenser.

**146** Single - 6-3/8" W x 3-1/8" H x 4-1/4" Ext **150** Double - 12-5/8" W x 3-1/8" H x 4-1/4" Ext

Tension springs restrict paper consumption. Concealed self locking device, polished chrome.

Paper: Standard toilet tissue rolls including 4.2" x 4.5", 500 sheet rolls





### **Multi-Roll Toilet Tissue Successive Access**

165 Stainless Steel, Surface Mount
165-R Stainless Steel, Recessed
Stainless Steel Heavy duty efficient dispenser.
Will only dispense its reserve second roll after the first roll is empty. Capacity - two rolls per unit, c/w keyed tumbler lock.

Paper: Standard toilet tissue rolls Size: 6" W x 11-3/8" H x 6-1/2" D

### **CLOSED - Paper Dispensers**

### **SINGLE ROLL**



Tork Elevation Bath Tissue Jumbo Roll 555028A Black 555020A White

For high-traffic washrooms. Roll is protected creating less waste. A new stub roll feature provides extra high capacity.

Paper: 12024402

Size: 13.6" W x 10.8" H x 5.2" D



**Tork Elevation Bath Tissue Jumbo Roll** 

**554020A** White **554028A** Black

1 Roll with 1 Stub Roll. Extra high capacity reduces maintenance costs. Eliminates risk of cutting or scratching hands.

Paper: 12021502

Size: 14.2" H x 17.2" W x 5.2" D



**Jumbo Toilet Paper Dispenser** 

**66TR** Smoke High capacity for reduced costs and fewer service interruptions. Built-in pilferage

Paper: TJ0922A, TJ0912A, 75004361

Size: 11.8"H x 10.6"W x 5.9"D



# Kimberly-Clark JRT Bath Tissue Dispenser

09602 Smoke/Grey

1 Roll Coreless. High capacity makes it ideal for high-traffic areas and reduces maintenance costs. Easy load dispenser with keyless entry.

Paper: 07006

Size: 14.25" x 9.75" x 6"



TORK

### **CLOSED - Paper Dispensers**

### **DOUBLE ROLL**



Jumbo Toilet Paper Dispenser 56TR Smoke,

See-through front reduces maintenance, allows quick and easy service checks.

Paper: TJ0922A, TJ0912A, 75004361

Size: 11.8"H x 19.3"W x 5.5"D



### **59TR** Smoke

High impact plastic and design help prevent breakage. Easy to clean and maintain

Paper: 75000284, 05485, 05144, 05705 or any other standard toilet paper rolls

. Size: 8.5" H x 12.75" W x 5.57" D



# Kimberly-Clark JRT Bath Tissue Dispenser

**09608** Smoke/Grey Capacity: 2 Roll Coreless. Dispenser is designed to minimize run-out, waste, and maintenance time. No door, no key, and no core to throw away.

Paper: 07006 Size: 20" x 11" x 6"



# TORK

# Tork "Elevation" Jumbo Roll Mini

**5555200** White **5555290** Black

Compact, high-capacity, for high-traffic washrooms. Eliminates risk of cutting or scratching hands. Protected rolls - less waste.

Paper: Use with 12024402 Size: 10" H x 17" W x 5.7" D







# toilet paper . tissue . rolls











Part #	Description	Colour	Sheet Size	Ply	Sheets/Roll	Roll/Case
05485	Toilet Paper	White	4.2" x 3.8"	2	500	48
TM1604	Toilet Paper	White	4.2" x 3.75"	2	750	48
75000284	Toilet Paper	White	4.5" x 3.8"	2	500	48

High quality at the most economical price. Ideal for all public environments. Individually wrapped roller for sanitary protection. For cost-conscious buyers while still providing standard softness, absorbency, and strength.











**Trusted by quality Hotels** 

### Classic quality, 2-ply tissue

Part #

**Purex 2 Ply Premium Bathroom Tissue** 

Description

Part #	Description	Colour	Sheet Size	Ply	Sheets/Roll	Roll/Case		
05144	Toilet Paper	White	4.2" x 3.8"	2	429	48		
Protective poly individually overwrapped rolls, hygienic, reduces risk of moisture damage,								
recyclab	le. White cores giv	e roll an upscale	look. 4.2" and wid	le sheet	fits most dispen	sers.		



05705	Toilet Paper	White	4.2" x 4"	2	506	60	
Quilted,	embossed. Individu	ally poly recycl	able wrapped. Ply	/ bonded	d to reduce r	isk of separation.	
Tail tie for roll start. Upscale white core. Made with 100% recycled fiber. Perforated overwrap for							
quick ea	sy access. Popular	choice for qua	lity hotels everywl	nere.			

**Sheet Size** 

Ply

Sheets/Roll

Roll/Case



EcoLogo



### Scott "Coreless JRT Jr." bathroom tissue - 2-ply tissue

Colour

Part #	Description	Colour	Ft./Width	Ply	Roll Dia.	Core Dia.	Roll/Case	
07006	Coreless	White	1150' x 3.78"	2	9"	Coreless	12	
Designed for Kimberly-Clark JRT Bath Tissue System. Ultra-High capacity gives you 15% more								
bath tissue than standard jumbo rolls with the elimination of the core. Enjoy efficient maintenance,								
fewer hassles, and less waste.								





### Tork "Advanced" 2.34" Core jumbo, 2-ply tissue

Part #	Description	Colour	Ft./Width	Ply	Roll Dia.	Core Dia.	Roll/Case	
12021502	Jumbo Tissue	White	1600' x 3.55	" 2	10"	2.34"	6	
High capacity, fewer refills and reduces labor. Large size is pilfer proof, hard to conceal. Can't								
use at home. R	Reduced stub roll r	means le	ss waste. Fe	ver co	res and no w	rappers leads	to source	
reduction. Less storage space is needed. Perforated. Made from 100% recycled fibre provides								
environmental	benefits, and a po	sitive im	age builder.					



# Tork "Universal" 3.3" Core, soft, absorbent 2-ply jumbo tissue

Part #	Description	Colour	Ft./Width	Ply	Roll Dia.	Core Dia.	Roll/Case		
TJ0912A	Jumbo Tissue	White	2000' x 3.55"	1	8.8"	3.3"	12		
TJ0922A	Jumbo Tissue	White	1000' x 3.55"	2	8.8"	3.3"	12		
Quality, value	Quality, value & performance. Made from 100% recycled fibres with no added dyes or fragrances. Rapid								
break-up capability is ideal for all plumbing systems. Universal core is designed to fit virtually all size jumbo									
tissue dispensers. Extra long lasting tissue, less maintenance and better control of paper waste. Smaller									



Tork Advanced	iumbo bath tissue's hid	gh capacity - 2-ply tissue

case cubes frees up about 40% more storage space vs. conventional rolls.

Part #	Description	Colour	Ft./Width	Ply	Roll Dia.	Core Dia.	Roll/Case
12024402	Mini Jumbo	White	751' x 3.55"	2	7.4"	2.3"	12
Large size is	s pilfer proof, hard	l to conceal	. Can't use at	home.	Reduced st	ub roll mean:	s less waste.
Fewer cores and no wrappers leads to source reduction. Less storage space is needed. Made from							
100% recycled fiber provides environmental benefits, and a positive image builder.							



### Prime Source 3.3" Core, Jumbo bathroom - 2 ply tissue.

Part #	Description	Colour	Ft./Width	Ply	Roll Dia.	Core Dia.	Roll/Case		
75004361	Jr. Jumbo Tissue	White	1000' x 4"	2	8.8"	3.3"	12		
High quality at the most economical price. Ideal for all public environments. A great choice to watch the									
budget without compromising quality or comfort. 3.3" Core to fit most brands of Jumbo Roll dispensers.									

# hand towels . rolls . white . natural





Towels Rolls Sheets Description Colour Ply **Towel Size** /Roll Roll Dia /Case /Case **HB1990A** Perforated Reg. White 2 11" x 9" H 4.6" 30 2520 **HB1995** 2 11" x 9" H 5.45" Perforated Jumbo White 210 12 2520 HB1995EA Perforated Jumbo White 2 11" x 9" H 210 5.45" 1 210

High-bulk, 2-ply construction that maximizes absorbency for superior spill holding power using fewer towels. It's ideal for cleaning and wiping all surfaces. This super strong towel holds together even on tough jobs. The 210 count gives you twice the toweling. Individually wrapped. Made from 100% recycled fibres.



EcoLogo

### Prime Source White, Household Roll Towels - 2 ply

					Ioweis		Rolls	Sneets		
Part #	Description	Colour	Ply	Towel Size	/Roll	Roll Dia	/Case	/Case		
75000260	Perforated Reg.	White	2	11" x 9" H	84	4.5"	30	2520		
High quality	High quality value priced towel, ideal for everyday cleaning and public area use. Soft and absorbent.									



### Swan Professional Perforated Towel Roll - 2 ply

Part #	Description	Colour	Plv	Towel Size	/Roll	Roll Dia	/Case	/Case	
01650	•		,		90	4 6"	24	2160	
<b>01650</b> Perforated Reg. White 2 11" x 9"H 90 4.6" 24 2160 Good absorbency and utility in a Professional / Kitchen Towel. Individually wrapped rolls prevent									
contamination in workplace. The right blend quality, performance and cost effectiveness.									
contamination in workplace. The right blend quality, performance and cost electiveness.									

Towels

Rolls Sheets



SWaln

### Tork "Advanced" Centerfeed Towels M2 - 2 ply

Part #	Description	Colour	Ply	lowel Size	lowels /Roll	Roll Dia /Core Dia.	/Case	Feet/Roll
120932	M2	White	2	7.6" x 11.8"	500	7.8" / 2.9"	6	492
121201	M2	White	2	9" x 11.8"	600	7.8" / 2.9"	6	590
121202	M2 Large	White	2	8.25" x 11.8"	610	7.9" / 2.9"	6	600
~ ~				~ · <del>-</del> · ·				

Offers one-at-a-time service, reduces waste. Fit M2 class Tork dispensers. High cap., reduces labor and refills. High absorbency - less towels used. Touch only dispensing towel. Made from 100% recycled fibre.



### Tork "Universal" Hardwound Roll Hand Towels - 1 ply

Part # RB206	<b>Description</b> Universal 206'	Colour Ply White 1	Towel Size 7.87"	Feet /Roll 206'	Roll Dia /Core Dia. 5" / 1.8"	Rolls /Case 24	Feet /Case 4944
RK206E	Universal 206'	Natural 1	7.87"	206'	5" / 1.8"	24	4944
RB350	Universal 350'	White 1	7.87"	350'	5.5" / 1.8"	12	4200
RK350E	Universal 350'	Natural 1	7.87"	350'	5.5" / 1.8"	12	4200
RB6002	Universal 600'	White 1	7.87"	600'	6.7" / 1.8"	12	7200
RK600E	Universal 600'	Natural 1	7.87"	600'	6.7" / 1.8"	12	7200
RB600	Advanced 600'	White 1	7.87"	600'	7.8" / 1.8"	12	7200
RK206E	Universal 206'	Natural 1 White 1 Natural 1 White 1 Natural 1	7.87"	206'	5" / 1.8"	24	4944
RB350	Universal 350'		7.87"	350'	5.5" / 1.8"	12	4200
RK350E	Universal 350'		7.87"	350'	5.5" / 1.8"	12	4200
RB6002	Universal 600'		7.87"	600'	6.7" / 1.8"	12	7200
RK600E	Universal 600'		7.87"	600'	6.7" / 1.8"	12	7200

Soft, strong, highly absorbent, quality, performance, and value. Embossing enhances hand feel and maximum absorbency, fewer towels used. Provides source reduction and less packaging. Long lasting rolls. Made from 100% recycled fibre provides environmental benefits.



### Prime Source Roll Hand Towels - 1 ply

Part #	Description	Colour	Ply	Size	/Roll	/Core Dia.	/Case	reet /Case
75000256	350'	White	1	8"	350'	5.5"/1.8"	12	4200
75000257	350'	Natural	1	8"	350'	5.5"/1.8"	12	4200
75000258	800'	White	1	8"	800'	8"/1.8"	6	4800
75000259	800'	Natural	1	8"	800'	8"/1.8"	6	4800

High quality value priced. For public environments, offices, public restrooms, lunch rooms, maintenance facilities, and schools. Economic choice of rolled hand towel without compromising quality.



### Tork "Advanced" Hand Towel Roll H1 - 1 ply

Part #	Description	Colour	Ply		Roll Dia. /Core Dia.	Towels /Roll	Feet /Roll	Rolls /Case
290089	Advantage H1	White	1	7.75"	7.25" / 1.49"	884	700	6
290088	Universal H1	Natural	1	7.75"	7.25" / 1.49"	884	700	6

Designed for Tork Matic and Tork Intuition H1 style roll towel dispensers. Soft, strong, and highly absorbent, quality, performance, and value. Embossing enhances hand feel and maximum absorbency so fewer towels are used per hand dry. Made from 100% recycled fibre. \*Note: Towels per roll will change depending on dispenser and length setting.



#### **Hand Towels**







Description Colour Ply Towel Size Roll Dia/Core Dia Feet/Roll Rolls/Case SC02001 Essential White 7.87"/1.75" 950 Designed for Scott Essential Towel Dispenser System. Hygienic. Dependable. Long-Lasting. The perfect solution for high-traffic areas. Environmentally responsible towel.







#### Tork "Universal" Singlefold Hand Towels - 1 ply

Part # Description Colour Ply Towel Size **Folded Size** Towels/Pk Packs/Case SB1840A Universal Singlefold White 1 10.25" x 9.12" 5.1" x 9.12" 250 Soft, absorbent, quality, performance and value. Embossing enhances hand feel. Reduce your overall costs and it fits all standard singlefold towel dispensers. Second fold creates 1/2" tab to aid dispensing. Towels are made from 100% recycled fibres providing environmental benefits, and a positive image builder.



#### Singlefold Hand Towels - 1 ply

Part #	Description	Colour	Ply	<b>Towel Size</b>	Folded Size	Towels/Pk	Packs/Case	
75000250	Singlefold	Natural	1	10.5" X 9.3"	5.125" X 9.125"	250	16	
75000251	Singlefold	White	1	10.5" X 9.3"	5.125" X 9.125"	250	16	
High quality, value priced single fold towel by Prime Source. Reduce costs with controlled 1 at a time								
dispensing.	Good for all fac	ilities incl	udina	offices, lunchro	oms, shops, restro	oms, etc.		



#### Tork "Advanced" Multifold Hand Towels - 1 ply

Part #	Description	Colour	Ply	<b>Towel Size</b>	Folded Size	Towels/Pk	Packs/Case		
MB550A	Advanced Multifold	White	1	9.5" x 9.12"	3.2" x 9.12"	250	16		
MK530A	Advanced Multifold	Natural	1	9.5" x 9.12"	3.2" x 9.12"	250	16		
Soft and abs	Soft and absorbent towels provide the right combination of quality, performance and value. Embossing								
	enhances hand feel and maximum performance. High wet strength provides a premium quality people								
appreciate.	appreciate. Fast absorbency helps to control usage. Towels are made from 100% recycled fibres providing								
environmen	tal benefits, and a posi	tive image	builde	er.					



#### Tork Xpress® Premium Soft Multifold Hand Towels - 1 ply

Part # Description Colour Ply **Towel Size Folded Size** Towels/Pk Packs/Case **MB574** Premium Multifold White 14.5" x 8.4" 3.6" x 8.4" 94 Larger, stronger towels don't tab or break apart, one-at-a-time dispensing. Hands dry faster, greater absorbency. High-performance towels, use fewer, resulting in greater cost savings. Maintain a high-end image with reduced waste and clutter. Contains a minimum of 50% recycled fiber content and a minimum of 40% Post Consumer fibers and is EPA compliant. FSC® Certified.

Your restroom makes an impression so make it luxurious!





#### Tork Xpressnap Dispenser Napkins - 1 ply

-				•			
Part#	Description	Colour	Ply	Napkin Size	Folded Size	Napkins/Pk	Packs/Case
908EX	Napkin	Natural	1	13" X 8.5"	6.5" X 4.25"	500	12
DX900	Napkin	White	1	13" X 8.5"	6.5" X 4.25	500	12

Tork interfold napkins are 100% recycled. One at a time dispensing ensures reduced usage. Economical yet larger than competitive napkins offering strength, absorbency and quality.

#### **Face Tissue**



#### Tork Universal, Advanced & Facial Tissue - 2 ply

Part #	Description	Ply	Size	Tissue/Pk	Packs/Case
TF6810A	Advanced Tissue	2	8-1/5" x 8"	100	30

Extra soft and absorbent facial tissue offers the right combination of performance and value. The flat box style is ideal for the vanity or in-wall dispensers. Made from 100% recycled fibres.



#### PrimeSource Facial Tissue - 2 ply

Part #	Description	Ply	Size	Tissue/Pk	Packs/Case
75000283	Tissue	2	8" x 8-1/2"	100	30

High quality value priced facial tissue. As a quality brand that delivers the same softness and construction as other brand names you can rest assured that you can achieve an economy solution without compromising quality. Suitable for all public environments.



#### 1.25" Hose Dia. Shop Vacuums

#### Shop-Vac Hang Up Mini® **Portable**



#### shop-vac

#### 202-10 1 gal, 1 H.P.

- Cord Length: 6 Feet
- Operation Sound Level: Quiet
- Hose Size: 1.25" Diameter
- Warranty: 2 Years
- Wall Mountable Design
- Hand Held Design



#### 930-0482 4 gal, 4.5 H.P.

- Cord Length: 18 Feet
- Operation Sound Level: Quiet
- Hose Size: 1.25" Diameter
- Warranty: 3 Years
- Blower Feature
- Onboard Accessory Storage

#### 1.25" Hose Dia. Accessories (fits all 1.25" Shop Vacs.)



**906-43** 3-piece set Round Brush, Gulper Nozzle and Crevice Tool



906-32 **Dual Surface Noz**zle. For both bare floors and carpets



906-14 3-piece Wand extension set



Crevice Tool. For radiators and vehicle interiors 906-15 Round Brush, For



Gulper Nozzle. The fast pick-up tool.

# 905-65

906-16

8' QSP® Hose w/handle & Airflow Control. Curved handle at the end of the hose, convenience & comfort.

<u>Adapters</u>

906-49



#### 1.5" Hose Dia. Shop Vacuums

#### Shop-Vac Heavy Duty Portable Contractor



#### shop.vac

#### 587-3000 4 gal, 6 H.P.

- Cord Length: 6 Feet
- Operation Sound Level: Quiet
- Hose Size: 1.5" Diameter
- Warranty: 3 Year
- Lock-on Hose
- Hand Held Design

#### Shop-Vac Ultra



#### 962-10 8 gal, 6 H.P.

- Cord Length: 18 Feet
- Oper. Sound Level: Quiet
- Hose Size: 1.5" Diameter
- Warranty: 3 Years
- Tank Drain
- Stainless St. Tank
- Lock-on Hose
- Blower Feature
- Onboard Accessory Storage

dry pick-up tasks

such as dirt, saw-

dust, furniture, or

venetian blinds.

#### (fits all 1.5" Shop Vacs.)





903-21-82 Master Nozzle

906-85



Adapts to 1", 1-1/4", 1-1/2"

and 2" exhaust ports.

Conversion Unit - the problem

solver will adapt a hose size

from 2 1/2" to 1 1/2".

Conversion Unit. 2-1/2" to 1-1/4".

The problem solver will adapt a hose size



#### 906-45

Crevice Tool. Vac access to all of those hard-to-reach areas where dirt and dust builds up

#### 2.5" Hose Dia. Shop Vacuums

#### Shop-Vac Ultra



#### shop-vac

#### 962-09 10 gal, 5 H.P.

- Cord Length: 6 Feet
- Oper. Sound Level: Quiet
- Hose Size: 2.5" Diameter
  Warranty: 3 Years
- Tank Drain

74

- Lock-on Hose
- Blower Feature
- Onboard Acc. Storage

#### Shop-Vac Wet/Dry Pump



#### 582-12 12 gal, 5 H.P.

- Cord Length: 12 Feet
- Oper. Sound Level: Quiet
- Hose Size: 2.5" Diameter Warranty: 3 Years
- Tank Drain
- Lock-on Hose
- Blower Feature - Onboard Accessory Storage
- Built In Water Pump

#### Hose Dia. Accessories (fits all 2.5" Shop Vacs.)



801-78 Cleaning Kit. For large dry pick-ups, 6' hose, two Extension Wands, and an 8" Utility Nozzle



906-77 14" Floor nozzle comes equipped with a built-in brush for wide area bulk dry pick-up



Utility Nozzle is ideal for most bulk dry pick-up jobs.

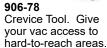


906-84 2-Piece Extension Wands



2-1/2"). Ideal for ve-

hicle interiors, boats



#### 905-03

8' Hose. Large diameter helps prevent clogs when vacuuming bulky debris.





#### Canister



#### TARGA 330 - Dry - 1.4 hp - 9 amps - 4.4 gal

#### DB28541

CFM......94

Motor type.....2 stage/Flow thru RPM......23,200

dB rating ...... 59 Cord length .... 35

Hose size...... 8' x 1-1/2"



#### SOLD SEPARATELY

#### **Tool kits:**

DB28631 Tool/Accessory Kit

DB28501 Bags 10/pk



#### TARGA 990 - Wet/Dry - 1.6 hp - 11.3 amps - 5.5 gal

#### DB28543

Water lift ......91.5" CFM.....103

Motor type......2 Stage/Bypass

RPM.....23,400 dB rating ......62

Cord length .....50' Hose size......8' x 1-1/2"



#### **SOLD SEPARATELY** Tool kits:

DB28633 Tool/Accessory Kit

Bags 10/pk DB28502





#### TARGA 660 - Dry- 1.4 hp - 9 amps - 5.5 gal

#### DB28542

CFM.....94

Motor type......2 stage/Flow Thru RPM.....23,200

dB rating ......59 Cord length ......50' Hose size.....8' x 1-1/2"





#### SOLD SEPARATELY **Tool kits:**

DB28632 Tool/Accessory Kit

DB28502 Bags 10/pk



#### Power Nozzle - 14" / 5300RPM / 1.4Amp

#### DB28392

Dustbane DB499 Professional Power Nozzle. Revolving brush includes soft horsehair bristles and a rubber tab making it highly efficient on carpet and hard surfaces. 10' cord, lightweight 6lb



#### SC3683B

Mighty Mite

At 10 lbs and less than 20" long, this canister can get into hard to reach places where almost no other cleaner can go. 2.6 gal capacity, 10 amps, 20' cord, 10" cleaning path. 60666B - Filter

60295B-6 - Dust Bags 3/pk



#### ProTeam Proguard 4 Portable Wet/Dry Vac

For emergency spills, detail cleaning and portable jobsite maintenance, there's no better choice for true wet/dry vacuum performance in an easy-to-carry package. 4 gal capacity.

107182 - Dust Bags 3/pk 107178 - Dust Filter



An ergonomic solution for greater efficiency, higher production and safety! Use with ProTeam backpack or canister vacs.



#### **ProBlade Carpet Tool Kit**

#### 107530

Improved ergonomics, more intuitive setup, boosts efficiency & worker satisfaction. Incl: 14" ProBlade Carpet Floor Tool, Straight Telescoping Wand. 17" Crevice Tool, 3" Dusting Brush, 5" Upholstery Tool



#### **ProBlade Carpet & Hard Surface Tool Kit**

#### 107532

Improved ergonomics, more intuitive setup, boosts efficiency and worker satisfaction. Incl.: 14" ProBlade Carpet and 14" Hard Surface Floor Tool, Straight Telescoping Wand, 17" Crevice Tool, 3" Dusting Brush, 5" Upholstery Tool





#### backpack. standup.upright

#### **Upright Vacuum**



#### Bissell ProBag

#### **BGU1451T**

Motor 10 amp **Dust Bag** Container Cleaning Path 13" 30' Cord Length

Warranty 1 Year U1451PK25 - Dust Bags 25/pk





#### Eon QuietClean

#### SC5500A

Motor 10 amp Container **Dust Bag Dust Capacity** 3 dry qt. Cleaning Path 12" Cord Length 40 Warranty 1 Year 68104 - Dust Bags 5/pk

Sanitaire



#### **HEPA Heavy Duty Applications**

#### SC5815D

Motor 10 amp Container Dust Bag Dust Cap. 4.5 dry qt. Cleaning Path 15" Cord Length 40' Hose 3:1 stretch 2 Years Warranty 61840-1 - HEPA Washable Filter 61820 - Dust Bags 3/pk











#### **HEPA Dirt Cup**

#### SC5845B

Motor 10 amp Container Dirt Cup **Dust Capacity** 3.5 dry qt. Cleaning Path 15' Cord Length 40' Hose 3:1 Stretch

Warranty 2 Years 61840-1 - HEPA Washable Filter











#### ProTeam ProGen 15 Upright Vacuum

#### 107330

Added performance and features for cleaning professionals. A commercial upright with increased maneuverability and animated dashboard display. 3 level filtration with HEPA

- 9.8A, 100CFM, 1100W
- 8ft hose, 50ft cord
- 3.25L capacity, 18lb
- 15" Wide, c/w upholstery & crevice tools 107377 - Dust Bags 12/pk





#### Back Vac

#### **Dustbane Fast Track Back Vac**

#### DB27100

CFM 152 Water Lift 101" db Rating 67 Cord Length 50' Capacity 1.5gal HP 1.5 Amps 11.4

- 9.8lbs Weight - Includes Standard Tool Kit
- Pivoting right and left handed hose
- Adj. straps, Cushioned antibacterial back-pad
- Integrated lumbar support DB27102 Dust Bags, 10/pk



#### Back Vac

#### Proteam Super Coach Pro w/HEPA

107310 Pro6 6qt (6.6L) 107303 Pro10 10qt(11L)

Ergo comfort design, 4 level filtration

Quiet only 66dBA Motor **Dust Bag** Container Capacity 6.6L or 11L Clean Path 14" 50' Cord Length

10lbs Weight Includes 1-1/2" hose, 2 micro filters, 14"Xover floor tool, 42-59" wand, 17" crevice tool, 3" brush, 5" upholstery tool. 3yr+ warranty.

107314 Dust bags Pro6, 10/pk 107313 Dust bags Pro10, 10/pk





#### Back Vac

#### **Betco Back Pack Vac**

#### E8590300

CFM 120 100" Water Lift db Rating 66 Cord Length 50' 1.25gal Capacity Amps 11.4 10.6lbs Weight

- Includes Multi-Task Tool Kit
- Lightweight and versatile design reduces operator fatigue.
- Quad filtration captures fine dust particles. -Ergonomic backrest and onboard tool holder. DB27102 Dust Bags, 10/pk









### bags . filters



90610B-12 3/pk Central Vacuum bags. For Beam, Eureka, Kenmore, Kelvinator, Electrolux vacs



**DB28501** 330 **DB28502** 660/990

Dustbane Targa vacuum bags, 10/pkg.



107314 Pro 6 (6.6L) **107313** Pro 10 (11L) ProTeam Backpack Vac Bags. Micro filter disposable dust



70001 QS1/QS2 - 10/pk Dustbane upright vacuum bags, micro filter

#### New!



391C 3/pk Venmar Broan Nutone central vacuum bags.



103483 10/pk Proteam intercept micro filter



87-5300 10/pk Windsor disposable vac bags



**62370-10** 10/pk Eureka/Electrolux/Sanitaire Paper Bags "BV-2" Backpack Vac. (SC412)



**68104** 5/pk Sanitaire RL Premium vac bags.





BA261 5/pk Kenmore disposable vacuum



10/37 3/pk Type "A" Top Fill Paper Bags. Fits many brands.



80-7514888 Taski OEM JAN-TABORA2-10 Non OEM Taski Paper Bags, Large, Bora 12 & Vento 15 models. 10/pk



**80-7514886** 10/pk Taski OEM Taski Paper Bags. Small. Baby Bora & Vento 8 models.



**WI1802** 10/pk Windsor & Sebo sensor plastic collar micro, 3ply plastic collar.



**BA875** 12/pk Panasonic Upright Bags. (U and U3 models)



**BA232** 5/pk Carpet Pro Bags. Model VAC5000T



**CPP-3** 3/pk Sentry Bags III



JAN-CMPRO-10 10/pk Janitized vacuum bags. For VAC5000T upright

#### New!



BA8146 5/pk Ghibli AS6 paper vacuum bags.



XQC1002 10/pk Microfiber bags for Quick Clean dry commercial canister vacuum, Fits VACD-CC200 OEM. H13 Filtration, 99.95% @ 0.3 Microns.

#### New!



3184 3/pk Hoover PB WindTunnel paper vac bags.

#### shop.vac

906-61 4-6.5 Gal 906-62 8-11.5 Gal 906-63 13-18 Gal Shop-Vac Disposable collector filter bags. For dust dirt and debris on models with side inlets only. 3/pk

#### shop.vac

906-71 4-6.5 Gal 906-72 8-11.5 Gal 906-73 13-18 Gal Shop-Vac High efficiency disposable filter bags. Specially designed for pick up of fine debris like drywall dust etc. 2/pk.



DB27102 **Dustbane Fast Track Back** Vacuum Bags 10/pk. Fits: DB27100



#### filters . belts . parts . accessories



DB28906 1-1/4" Targa 330/Enviro Floor Tool for Dustbane Targa vacuums



DB29009 1-1/4" Targa 330/Enviro DB29008 1-1/2 Targa 660/990 Eco Carpet Tool for Dustbane



80-7523260 Taski Floor Tool. For newer style Vento 8 & 15. Wand sold separate



80-8503460 Taski Floor Tool. For older style Taski Bora Models. Wand sold separate



62228-4 SC5845 SC9180 63858 Sanitaire/Electrolux/Eureka brush rollers, 62228-3 shown. Fits SC5845 and many other models.



DB28999 1-1/4" **Dusting Brush for Dustbane** Targa vacuums. Must use DB29003 reducer for Targa 660/990.



DB28997 1-1/4" Crevice Tool for Dustbane Targa vacuums. Must use DB59003 reducer for Targa 660/990



**DB29003** 1-1/2" to 1-1/4" Reducer for Dustbane Targa vacuum accessories.



80-8503280 Taski Bora 12 Replacement Hose. For older Bora 12 models only.



**DB28993 Dustbane Targa Power** Nozzle Hose Assembly



**DB26122** Dustbane Targa vacuum hose cover. 10ft length. Fits models Enviro, 330, 660 and 990.



Dustbane vacuum powerhead cable kit. For use with DB28392 499 Power Nozzle.



XSS2046 Sebo PowerBrush agitator brush strip



Len. Model Part# DB26035 35ft 330/Enviro DB26050 50ft 660/990 Dustbane Targa vacuum cord.



DB29004 Upper **DB29005** Lower Dustbane powerhead replacement wands.



DB28994 1-1/4" Pistol Grip for Dustbane Targa Enviro/330 vacuums.



61120 2/pk Eureka/Sanitaire Bravo, Victory Proline. EXT U. Fits SC5815, SC5845



XS315 Carpet Pro Belt. 5/8"x8". Fits model VAC5000T



**BF140** Panasonic Flat Upright. 1/2"x7-11/16"



**DB22306** Dustbane Targa vacuum castor wheel. Fits models Enviro, 330, 660 and 990.

#### **Filters**



**DB26018VG** 330 **DB26020VG** 660/990 Air Clean Filters for Targa vacuum models



901-07 3/pk Shop vac filter for pick up of larger debris and dry material. Must be used in combination with 905-85 foam sleeve.



903-04

Cartridge Filter for Wet or Dry Pickup. Designed to combat your toughest challenge, fits most Shop-Vac® wet/dry Vacs. Fits full size vacs.

shop.vac

903-9882



Small Cartridge Filter. Small, dry debris. Fits Hang Up Vacs, 5 Gallon Contractor Portable, Floormaster Plus, All Around Plus, and Heavy Duty Portable.



68910 SC9180 Eureka/Electrolux/Sanitaire Washable Hepa Filter





Use the Foam Sleeve for picking up wet messes when used alone. The Foam Sleeve is also required when using reusable disc style filters. Required unless you are using a cartridge filter.





Shop-Vac® with CleanStream® - Gore® HEPA Cartridge Filter. Wet & dry pick-up. Maintains suction power even when used with fine debris like drywall dust!



Size

GFM223660 36 in. x 60 in.

24 in. x 32 in

32 in. x 39 in.


**Gritstop Fingermat** 

GFM222432

GFM223239



#### **Light to Medium Traffic**







Black





BROWN



CHARCOAL

Poly Tuff

Black



GFM223672 36 in. x 72 in. Over 2700 rubber finger/ft². Rubber Thickness 5/8". Total wt.70 lbs./ft.2 Super scraper fingers and containment well. Go after the worst in heavy soil and snow, complete with bevelled edging. Custom sizes available. 5 year warranty

Poly-Tuit		
Brown	Charcoal	Size
PTF110203	PTF200203	2 ft. x 3 ft.
PTF110304	PTF200304	3 ft. x 4 ft.
PTF110305	PTF200305	3 ft. x 5 ft.
PTF110306	PTF200306	3 ft. x 6 ft.
PTF110310	PTF200310	3 ft. x 10 ft.
PTF110406	PTF200406	4 ft. x 6 ft.
PTF110408	PTF200408	4 ft. x 8 ft.
PTF110410	PTF200410	4 ft. x 10 ft.

Cut Pile, 100% Polypropylene, (PVC) Vinyl backing, Face wt.15 oz./yd.2 Total wt.70 lbs./ft.2. Roll width 3 ft., 4 ft. or 6 ft. +/. Roll length 60 ft. (+/- 5%) Poly

Tuft is a solid value in a cut pile wiper mat. A "perennial favorite", complete with edging. Custom sizes available. Other Colours available

#### **Medium to Heavy Traffic**





CHOCOLATE



CHARCOAL

#### Herringbone

Chocolate	Charcoal	Size
HBN100304	HBN200304	3 ft. x 4 ft.
HBN100305	HBN200305	3 ft. x 5 ft.
HBN100306	HBN200306	3 ft. x 6 ft.
HBN100310	HBN200310	3 ft. x 10 ft.
HBN100406	HBN200406	4 ft. x 6 ft.
HBN100408	HBN200408	4 ft. x 8 ft.
HBN100410	HBN200410	4 ft. x 10 ft.

Needlepunch, 85% Polypropylene, (PVC) Vinyl backing

Face wt. 27 oz./yd.2, Total wt. 80 lbs./ft.2

Roll width 3 ft., 4 ft. or 6 ft. +/. Roll length 60 ft. (+/- 5%)

Herringbone "V" pattern adds a dynamic look to an excellent wiper/scraper mat, complete with edging. Custom sizes available. Other Colours available

#### **Medium to Heavy Traffic**





#### Antifatique Mat - Bubble Mat

Size

**CPM012135** 21" x 35ft **CPM012120** 21" x 200ft

CPM012420 24" x 200ft

CPM013620 36" x 200ft

Black Size

**Carpet Mask** Clear

BMI220203 2 ft. x 3 ft. Individual, wt 9lbs

3 ft. x 4 ft. Individual, wt 18lbsDomed Top (Solid). BMI220304

Natural Rubber, 54% recycled, Eco Friendly, Linear connectors. Thickness 5/8". Includes an integrated bevelled edge, complete with bevelled edging affixed. 1 year warranty

Cost effective temporary protection for carpeted surfaces. Solvent based self adhesive (Use on synthetic carpet only). Easy to remove, skid



#1 choice for contractors and property managers.



#### Carpet Saver Protect your carpets.

Rubber Size BTT221632 16" x 32"

resistant surface, 2mil.

Inexpensive containment of water, snow melt, and soils. 3/4" Depth







#### **Betco Motomop**

#### #E847000

#### The Small Area Cleaning Machine

Cleans 4x faster than a mop and bucket, and is 38x more effective in picking up soils, when measured with an ATP test meter.

Engineered design leaves the floor dry reducing the potential for costly slip and fall accidents.

Versatile and compact features are perfect for schools, hospitals, retail or any institution that wants a better more cost-effective clean.



#### Air Movers





#### E8550700

FibrePRO Air Mover

Smooth quiet & dependable operation. 0.5HP, 2500CFM, 3 speeds





#### 107596

Air Mover. Powerful 2200CFM .4HP c/w handle kit for easy moving. 3 Speeds, 3 operating positions. 30ft poser cord. 28lbs. 3yr warranty.





#### 1032000

Air Mover 3 Speed air control, built in outlets, 3 operating positions for drying carpets/floors, walls, and ceilings. 10' cord len. 500CFM, 1.5A

to login to see wholesale pricing www.amresupply.com

#### **Shopping Lists**

Create and save re-usable shopping lists for your favourite products to make reordering a breeze! Bob's Plumbing Items, Lisa's Cleaning Supplies, Building A Maintenance Supplies, create and name as many lists as you want to stay organized and you can even share the lists with other users!

#### View Invoices, Backorders & **Statements**

Updated daily you can view and/or print invoices, backorders and account statements. Search by date, po#, part# or invoice # and follow eta's on your backorders.

#### **Create & Manage Users**

Add multiple users to your account and manage purchase limits, share shopping lists, review purchases and more...

#### **On-line Payment Solutions**

London















Surrey



Richmond

#### **Most Popular Items**

With a click of a button view the top items in your purchase history!





MSDS FORMS CAREERS

Enter Model #

MI

POLICIES

RETURNS

Calgary Edmonton Hamilton

Scarborough

CREDIT APPS GO »

1-800-661-989 CONTACT

Call Us Toll-Free

LOGIN O Items in Cart

Model Search LOCATIONS GO » Product Search

Keep your basement dry and your possessions safe!

Toet your sumn DUMP:

#### **Conventional and Ultra High Speed Pads**



#### **Emerald - Stripping**

Aggressive, heavy-duty pad for max wet stripping performance

#### **Black - Stripping**

Aggressive, heavy-duty wet stripping pad

#### **Green - Stripping**

Heavy-duty deep scrubbing pad. For Scrub and recoat applications

#### **Blue - Cleaner**

Moderate scrubbing pad for recoat or light spray floor cleaning

#### **Red - Buffing**

Conventional, multi-purpose pad for wet and dry buffing and light scrubbing

#### White - Super Polish

Non-aggressive pad for polishing clean, dry floors

#### Thin Maroon - DRY STRIPPING PAD

Aggressive pad designed for stripping floor finish. The fibers are coated with a high-quality abrasive for a fast, efficient job.

# ULTRA HIGH SPEED PADS

#### **Blue Ice**

Super soft for dry burnishing, for deep and lasting shine

#### **Hair Blend Light**

Combines natural hair and fiber in an advanced way, bringing out the gloss on softer, more buffable floor finish

#### **Hair Blend Heavy**

Blend of synthetic fibers and natural hair. Pads last longer

#### **Hair Blend Extra Heavy**

Made of animal hair, with a hard and aggressive binder

#### **Eraser**

Restores finishes and improves gloss on hard floor surfaces. Removes marks and scuffs quickly with minimal finish removal. Exhibits excellent durability

#### **Conventional**

	Emerald	Black	Green	Blue	Red	White	Thin Maroon
10"	-	DB42005	DB42051	DB42074	DB42097	<b>DB42143</b>	DB42823
11"	-	DB42006	DB42052	DB42075	DB42098	DB42144	DB42824
12"	DB42317	DB42007	DB42053	DB42076	DB42099	DB42145	DB42825
13"	DB42318	DB42008	DB42054	DB42077	DB42100	DB42146	DB42826
14"	DB42319	DB42009	DB42055	DB42078	DB42101	DB42147	DB42827
15"	DB42320	DB42010	DB42056	DB42079	DB42102	<b>DB42148</b>	DB42828
16"	DB42321	DB42011	DB42057	DB42080	DB42103	DB42149	DB42829
17"	DB42322	DB42012	DB42058	DB42081	DB42104	DB42150	DB42830
18"	DB42323	DB42013	DB42059	DB42082	DB42105	DB42151	DB42831
19"	DB42324	DB42014	DB42060	DB42083	DB42106	DB42152	DB42832
20"	DB42325	DB42015	DB42061	DB42084	DB42107	DB42153	DB42833
21"	DB42326	DB42016	DB42062	DB42085	DB42108	DB42154	DB42834
22"	-	DB42017	DB42063	DB42086	DB42109	DB42155	DB42835

#### **Ultra High Speed**

	Blue Ice	Hair Blend Light	Hair Blend Heavy	Hair Blend Extra Heavy	Eraser
17"	DB42408	-	DB42284	DB42301	DB42447
18"	DB42409	-	DB42821	DB42302	DB42448
19"	DB42410	DB42344	DB42286	DB42303	DB42449
20"	DB42411	DB42345	DB42287	DB42304	DB42450
21"	DB42412	DB42346	DB42288	DB42305	DB42451
22"	DB42804	-	DB42289	DB42306	DB42452
24"	DB42413	DB42348	DB42291	DB42308	DB42454
27" 1/4"	-	DB42339	DB42337	DB42309	DB42455
27" 3-1/4"	DB42414	DB42353	-	DB42338	DB42456

Please contact our Customer Care Team for other sizes and styles that are quickly available

PH: 1.800.661.9891 customercare@ amresupply.com



#### walk behind, auto scrubber



#### **Auto Scrubber**



#### Floor Machine



#### (BETCO.

#### E8303900 Genie B Auto Scrubber

Genie B brings the benefits of automatic scrubbing to small and congested areas that are hard to clean with traditional equipment. Battery operated and compact this machine can virtually replace the mop and bucket to provide more effective and efficient cleaning.

#### BETCO.

#### E8301007 Foreman 20DS

**Dual Speed Floor Machine** 

Betco floor machines are engineered for easy use rugged durability and long lasting reliability. Each model comes standard with a heavy duty 1.5HP motor to take on all cleaning jobs from scrubbing to stripping or carpet bonnet cleaning.

#### Floor Machine





#### DB19918 Integra TX UHS

Creates a brilliant gloss surface. The result is a spotlessly clean floor which leaves even small areas looking clean and bright.



#### **SPECS**:

O. 200.			
	Genie B Autoscrubber	Foreman 20DS	TX UHS
	E8303900	E8301007	DB19918
Productivity	11,300 sq.ft/hr	2,400 sq.ft/hr	3,000 sq.ft/hr
	(1050sq.m/hr)	730sq.m/hr	914sq.m/hr
Scrubbing Width	14" (35cm)	20" (51cm)	20" (51cm)
Squeegee Width	17" (44cm)	-	2000RPM
Number of Brushes	1 x 14"	1 x 20"	1 x 20"
	(1 x 35cm)	1 x 51cm	1 x 51cm
Brush / Pad Speed	140RPM	175-300RPM	2000RPM
Brush Motor Power	1/3HP	1.5HP	1.5HP
Water Lift (Squeegee)	45"	-	-
Solution Tank Cap	3 Gal (11L)	-	-
Recovery Tank Cap	3 Gal (11L)	-	-
Power Supply	1 x 12V	120V Corded	115V Corded



#### **Auto Scrubbers**



#### (BETCO.

#### E2993500 Stealth ASD20B - Walk Behind Auto Scrubber

New and innovative design with an extreme noise reduction system to make this the most quiet machine in it's class. The brush assist traction reduces operator fatigue and increases productivity.



#### E2996200 Stealth DRS21BT MicroRider Auto Scrubber

From the pioneers in Stealth cleaning technology, Betco's

latest innovation lowers cleaning costs by 36% and delivers the quietest machine ever! Operating at only 54 dBA, the Stealth MicroRider makes day cleaning a reality, only faster and more cost effective than ever before.





# E2993600

#### Crewman AS20B- Auto Scrubber

The Crewman<sup>™</sup> auto scrubber is a unique combination that brings a lot of value while helping you spend money wisely. When looking for you next scrubber, the Crewman is a simple, reliable, affordable machine for your facility.



#### DB19362-C-AGM Hurricane 450XTT

An innovative design that ensures maximum productivity within the most compact size possible.



SPECS:	Stealth ASD20B <b>E2993500</b>	Stealth DRS21BT <b>E2996200</b>	Crewman AS20B <b>E2993600</b>	Hurricane 450XTT DB19362 -C-AGM
Productivity	20,000 sq.ft/hr	31,000 sq.ft/hr	15,000 sq.ft/hr	18,836 sq.ft/hr
	(1858sq.m/hr)	(2880sq.m/hr)	(1393sq.m/hr)	(1750 sq.m/hr)
Scrubbing Width Squeegee Width	20" (51cm)	21" (53cm)	20" (51cm)	20" (51cm)
	30" (76cm)	28" (71cm)	26" (66cm)	24" (61cm)
Number of Brushes	1 x 20"	1 x 21"	1 x 20"	1 x 20"
	(1 x 51cm)	(1 x 53cm)	(1 x 51cm)	(1 x 51cm)
	140RPM	140RPM	140RPM	140RPM
Brush / Pad Speed Brush Motor Power Motor Type	1 x 0.55HP	1 x 0.60HP	1/2HP	350W
	2-Stage (480W)	2-Stage (480W)	3-Stage (650W)	3-Stage (550W)
Water Lift at Squeegee Solution Tank Capacity	76" (193cm)	45"	45"	44" (112cm)
	10 Gal (40L)	17 Gal (65L)	9 Gal (34L)	11 Gal (40L)
Recovery Tank Cap. Power Supply	13 Gal (50L)	20 Gal (75L)	11 Gal (42L)	12 Gal (45L)
	2 x 12V	2 x 12V	2 x 12V	2 x 12V
Unit Size (LxWxH)	46" x 21" x 39"	52" x 26" x 47"	43" x 22" x 38"	22" x 33" x 48"
	116 x 53 x 99cm	132 x 66 x 119cm	109 x 55 x 96cm	(56 x 84 x 122cm)
Weight	154 lbs (70kg)	240 lbs (109kg)	200 lbs (91kg)	154 lbs (70kg)
Run Time	3 Hours	4 Hours	2.5 Hours	2 Hours
Noise Level	54 dB	54 dB	65 dB	68 dB



# riding. auto scrubber



#### **Auto Scrubbers**



#### DB19366-C-AGM DB19368-C-AGM Hurricane Rally

The Hurricane Řally is designed to clean the areas that are inaccessible with larger riders. It is small and easily maneuverable, but yet offers a wide cleaning path for maximum productivity in your larger cleaning areas.





#### DB19326-C-AGM DB19328-C-AGM Hurricane 900XTT

Our largest scrubber for your bigger jobs. It is designed to tackle the most extreme washing project. It's equipped with a large capacity tank to keep you working longer and efficiently.





#### DB19360-C-AGM Hurricane 900XTT Cylindrical

Our largest scrubber for your bigger jobs. It is designed to tackle the most extreme washing project. It's equipped with a large capacity tank to keep you working longer and efficiently.

SPECS:	Rally 21 <b>DB19366-C-AGM</b>	Rally 28 <b>DB19368-C-AGM</b>	900XTT 28" DB19326-C-AGM	900XTT (Cylin.) 30" <b>DB19360-C-AGM</b>	900XTT 36" <b>DB19328-C-AGM</b>
Productivity	34,229 sq.ft/hr	43,788 sq.ft/hr	49,514 sq.ft/hr	52,743 sq.ft/hr	64,584 sq.ft/hr
	(3180 sq.m/hr)	(4068 sq.m/hr)	(4600 sq.m/hr)	(4900 sq.m/hr)	(6000 sq.m/hr)
Scrubbing Width	21" (53cm)	28" (71cm)	28" (71cm)	30" (75cm)	36" (92cm)
Squeegee Width	28" (71cm)	37" (94cm)	33" (83cm)	40" (101cm)	43" (110cm)
Number of Brushes	1 x 21"	2 x 14"	2 x 14"	2 x 6" Rollers	2 x 18"
	(53cm)	(2 x 36cm)	(2 x 36cm)	(2 x 15cm)	(2 x 46cm)
Brush / Pad Speed	215RPM	285RPM	200RPM	1000RPM	200RPM
Brush Motor Power	400W	2 x 400W	2 x 400W	1 x 1000W	2 x 500W
Motor Type	2-Stage (480W)	3-Stage (550W)	3-Stage (650W)	3-Stage (650W)	3-Stage (650W)
Water Lift at Squeegee	48" (122cm)	48" (122cm)	65" (165cm)	65" (165cm)	65" (165cm)
Traction Motor	Yes	Yes	Yes	Yes	Yes
Solution Tank Capacity	21 Gal (80L)	21 Gal (80L)	38 Gal (145L)	38 Gal (145L)	38 Gal (145L)
Recovery Tank Cap.	22 Gal (83L)	22 Gal (83L)	45 Gal (170L)	45 Gal (170L)	45 Gal (170L)
Power Supply	4 x 6V	4 x 6V	6 x 6V	6 x 6V	6 x 6V
Maximum Speed	6 km/hr	6 km/hr	6 km/hr	6 km/hr	6 km/hr
Unit Size (LxWxH)	52" x 26" x 41"	52" x 26" x 41"	68" x 33" x 54"	68" x 35" x 54"	77" x 46" x 58"
	(132 x 66 x 104cm)	(132 x 66 x 104cm)	(173 x 84 x 137cm)	(173 x 89 x 137cm)	(196 x 117 x 147cm)
Weight	260 lbs (118kg)	401 lbs (182kg)	838 lbs (380kg)	838 lbs (380kg)	838 lbs (380kg)
Run Time	3.5-4 Hours	3.5-4 Hours	5 Hours	5 Hours	5 Hours
Noise Level	65 dB	65 dB	70 dB	70 dB	70 dB





#### **Extractor**

## Esteam Ninja Extractors Save Time. Money. Hassles. Headaches.

Put The Industry's Leading Portable Extractor To Work For You!
Leading the pack, the Esteam CSA-US approved NINJA CLASSIC™ portable extractors offer convenience and reliability like no other. Rely on the world's most popular extractors to save you time and money!

#### **Ninja Classic Portable Extractors**

#EST-NJA150 150PSI

#EST-NJA150-10 150PSI With Heater

**#EST-NJA200** 200PSI

**#EST-NJA200-10** 200PSI With Heater **#EST-NJA500** 500PSI

#EST-NJA500-10 500PSI With Heater

40 Litre (10 Gallon) Solution and 40 Litre (10 Gallon) Recovery Capacity: allows for maximum efficiency in time and labour costs, allowing you to work longer without any downtime. The dual 2-stage motor is hooked up in series to give you great airflow and sealed suction. Models with heater include 1850 watt/200 °F heater.













#EST-250-008 1-1/2" Dual Jet S-Bend Wand

**#EST-255-080** 3" Hand Tool

**#EST-260-038-25** Vacuum Hose With Cuffs 1-1/2" x 25'

#EST-261-042-25 Solution Hose With Quick Connect 1/4" x 25'



#### (BETCO)

#### E8730300

FiberPro 20 - Self-Contained Extractor Highly productive, professional carpet

cleaning. Sleek simply design with a large

20 gallon capacity you achieve maximum productivity in large areas. Ergonomically designed handle, quick-change spray jets, high performance vacuum shoe and self propelled variable speed.



DB19384 Power Clean 900XT

Operator-friendly control panel makes it easy to operate. The Power Clean 900XT's easy glide vacuum shoe moves across the carpet effortlessly

Steam Cleaner

Cleaning with the Magic Vapor is almost like...magic!

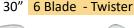


Intersteam Magic Vapor Steam Cleaning System

Easily melt grease, remove dirt and deep clean surfaces with this super powerful steam cleaner. A unique construction featuring a copper boiler and external heating bands takes the heating power of this machine to the max. Includes complete accessory package









PART# COLOUR REVERSE BLADES CF3230651S **Brushed Pewter** white or grey CF3230611S White white or bleached oak Hugger mount, 1 X 60W, 30", 6 blade, Twister - complete with globe

#### 42" 4 Blade - Neptune Hugger



PART# CF15542411S CF42NEP4BN CF42NEP4ORB COLOUR White **Brushed Nickel** Oil Bronze

**REVERSE BLADES** white or bleached oak maple or cherry walnut or medium

Hugger Mount, c/w schoolhouse globe light kit, max. 1 X 60W medium base bulb (not included).

#### 5 Blade - Tradition / Seymour



**REVERSE BLADES** PART# COLOUR CF42TRA5ORB Oil Rubbed Brz. walnut or natural oak CF42SEY5WH White pine or white blades Dual mount, c/w light kit. Bulb: 3 x 60W

#### 5 Blade - Rue



COLOUR CF42RUE5BN Brushed Nickel Dual mount, 3 x 60W, flat opal glass

**REVERSE BLADES** Walnut or Cherry

#### 4 Blade - Catalyst VI



**REVERSE BLADES # BLADES CATALYST VI** White white only 4 CATALYSTII Brsh. Pewter white or grey Dual mount, 3 X 50W, PAR20 OR R20, remote control adaptable, 42", c/w ring head light kit.

#### 5 Blade - Eclipse



PART# COLOUR **REVERSE BLADES** CF9042551S Brushed Pewter bleached oak or white Dual mount, 2 X 60W, remote control adaptable, 42", 5 blade - Eclipse, complete with single dome glass light kit

#### 42" 5 Blade - Omni



PART# COLOUR **REVERSE BLADES** CF10242551S Brushed Pewter gray/white Frosted Swirl Glass Light Kit. Dual Mount, remote control adaptable. Requires 3 x 50W R20 medium base lamps

#### 42" 5 Blade - Rex



PART# **REVERSE BLADES** COLOUR CF42REX5ORB Oil Bronze Walnut/Med Oak CF42REX5BN Brush Nickel Walnut/Cherry Dual mount, Flat opal glass, LED 15W 1000 Lumens 3000K,

25,000hr, dimmable



#### interior. flush mount





Swirl Glass, 11"D x 4-3/4"H, 2/A/40W

IFM211-WH white IFM211-BPT br. pewter 13"D x 4-7/8"H, 2/A/60W IFM213-WH IFM213-BPT br. pewter

2/pk Swirl Glass IFM211T-BPT IFM211T-WH

11"D x 4-3/4"H ceiling fixtures, 1/A/75W





Melon Glass 11"D x 4-3/8"H, 2/A/40W 625021WH

625021PTR pewter 13"D x 5"H, 2/A/60W 635022WH white

**635022PTR** pewter 15"D x 5-1/4"H, 2, 2/A/60W 635023WH white 635023PTR pewter



Alabaster (Marble) Glass 11"D x 4-5/8"H, 2/A/40W

625031WH 625031PTR pewter 13"D x 5"H. 2/A/60W 635032WH white 635032PTR pewter









680112MB-PTR



12-1/4"D x 4"H - 2/A/60W 16"D x 4-7/8"H - 3/A/60W 20"D x 5-3/4"H - 4/A/60W

White Size Pewter 12" 680112MB-PTR 680112MB-WH 680116MB-PTR 680116MB-WH 16" 680120MB-PTR 680120MB-WH 20"

12" L680112MP010A1 12W LED/1140lumen/3000K L680116MP016A1 16W LED/1520lumen/3000K



Check your local government incentive programs for energy saving rebates!


680116MB-WH



#### Twin Pack







Alabaster Glass 12"D x 4-1/2"H, 2/A/60W, Brushed pewter, clip light





Satin White Glass 12"D x 3-3/8"H, 2/A/40W 612392BN Brsh. Nickel **612392CH** Chrome 15-1/4"D x 4-1/8"H, 2/A/60W 612394BN Brsh. Nickel **612394CH** Chrome





Mushroom Light 810208WH 810208PTR 810208PB 7-1/2"D x 4-3/4"H 1 x 60W/A19 810210WH 810210PTR 810210PB

9-1/2"D x 5"H.

1 x 100W/A19



**Dual Mount Options,** Adapter Included





Part # Colour Lumen 62-962 3000K 820 62-963 4000K 860 62-964 5000K 950

LED Utility Fixture 7-5/8"D x 3-3/4"H, White, 50,000 HR, 13.5W LED, Dimmable, 65W equivalent



IFM9213BPT Brushed Pewter with Alabaster Glass 2/A15/60W 12-3/4"D x 4-1/2"H







#### interior. flush mount

Easy Install, mounts directly to 3"/4" junction boxes





Blink Slim Series LED Flush Fixtures
3000K, 50,000 hrs, 5yr warranty, die cast aluminum, damp location rated, dimmable with compatible dimmers, 120-277V, 90CRI, Only 1/2"H

7" 12W/960 Lumen

**S9882** White

\$9883 Brush Nickel

9" 16W/1300 Lumen

**S9886** White

\$9887 Brush Nickel

Other colours available



Extra High Lumen Output!



<u>L.E.D. Disk Light. Acrylic Lens</u> 11"D x 1"H, 35,000hr, 3000K, **22W,** 1540 Lumen

LED-SM11DL-BN-C Brush Nickel LED-SM11DL-WT-C White

"22 WATTS"

15"D x 1"H, 35,000hr, 3000K, 30W, 2100 Lumen

LED-SM15DL-BN-C Brush Nickel

LED-SM15DL-WT-C White

"30 WATTS"









LED Blink Series

13"D x 1"H, Dimmable 25W, 1180 Lumens,

3000K, 40,000 HR **S9650** White

S9651 Brushed Nickel





Brushed Nickel with Acrylic Lens 12-1/2"D x 3"H, 3000K, 18W/1300 Lumens/36,000 Hours







L614573CH010A1 Pol. Chrome L614573BN010A1 Brushed Nickel

Square fixture with frosted glass. 9"W x 9"L x 3"H, 3000K, 12W LED, 1140 lumens.



L612314BN010A1 Brushed Nickel 12Watt L612314CH010A1 Chrome 12Watt

L612314BN016A1 Brushed Nickel 16Watt

L612314CH016A1 Chrome 16Watt

LED Ceiling light with satin white glass. 3000K, 11"Dia x 3-1/4"H





Watt Lumens Part # Dia L650900BN010A1 12" 12 1140 L650901BN016A1 13" 16 1520 L650901BN024A1 13" 2280 24 L650902BN024A1 2280 15" 24



Brush Nickel steel trim with white acrylic lens. 12" and 13" are 3-1/2"H, 15-1/4" is 4-1/4"H, 3000K

3135

33





11" Diameter (3-3/8"H) CFL 13W TT Lamp

650100-113

1/13WTT 650100-213 2/13WTT

650100-G Lens Only

14" Diameter (3-3/8"H) CFL 13W TT Lamp

650102-213 2/13WTT

650102-G Lens Only Also available in GU24 CFL version







11" Diameter (3-1/2"H) CFL 13W TT Lamp

L650902BN031A1 15"

650200-113WH 1/13WTT 650200-213WH 2/13WTT

650200-G Lens Only

13-3/4" Diameter (3-1/2"H) CFL 13W TT Lamp

650202-213WH 2/13WTT

650202-G Lens Only Also available in GU24 CFL version CFL





ST\_NDARD

# 



Order#		Initial Lumens
<u>6" - 10 Wa</u>		
64154	3000	600
64155	4000	600
<u>8" - 12 Wa</u>	<u>att</u>	
64156-ST	TD 3000	800
64157	4000	800
<u>11" - 15 V</u>	<u>/att</u>	
65598	2700	1050
63298	3000	1050
63299	4000	1000
14" - 25 V	<u>Vatt</u>	
65599	2700	1700
63302	3000	1700
63303	4000	1650
16" - 26 V	<u>Vatt</u>	
85665	3000	2000
65666	4000	2100
Also avail	able in 18", 2	20" and 22



Round with brush nickel trim Order # Color Initial							
	Temp K	Lumens					
<u>6" - 10 V</u>	<u>/att</u>						
64247	3000	550					
64248	4000	550					
<u>8" - 12 V</u>	<u>/att</u>						
64249	3000	750					
64250	4000	750					
<u>11" - 15 \</u>	<u>Watt</u>						
64095	3000	1200					
64096	4000	1200					
<u> 14" - 25</u>	<u>Watt</u>						
64099	3000	2000					
64100	4000	2000					



Rou	nd with double
bru	sh nickel trim
10"	20 Mott

Order #	Color	Initial
	Temp K	Lumens
65605	3000	1525
65606	4000	1531
14" - 25 V	<u>Vatt</u>	
65607	3000	1875
65608	4000	1931
16" - 26 V	<u>Vatt</u>	
65611	3000	2000
65612	4000	2200



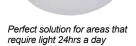


Tri-level Dimming Technology to Maximize **Energy Savings** 

Fully programmable to customize a perfect solution

- Daylight sensor
- Adjustable hold-time
- Adj. detection area
- Stand by dimming level and period

- 4000K, 50,000hrs, 120v, 80CRI, 1020 lumens



All above fixtures include a tough frosted acrylic lens that can withstand most abuse. Sleek design will match almost any decor.

120v, 60hz, 50,000hr rated, 80CRI, dimmable.

These quality LED commercial rated fixtures are the perfect solution for hallways, stairways, walls, bedrooms and much more.

#### Compatible with Round 11" 65598 series or 14" 65599 series traditional ceiling luminaires.

#### **Shades**

12"	15"	Colours
65681	65688	Linen/White
65682	65689	Linen/Beige
65683	65690	Linen/Black
65684	65691	Linen/Gray
65685	65692	Wood/Natural
65686	65693	Cork/Natural
65687	65694	Silk/Frosted white
66044	66045	Barn Wood/Natura





# downlight . recessed . ceiling



LED DOWNLIGHT - AVG. LIFE: 50,000 - DIMMABLE - Surface Mounted									
PART#	WATTS	COLOUR	LUMENS	SIZE	TRIM				
LED-SM4D-WT-C	12	3000	900	4"	White				
LED-SM4D-BN-C	12	3000	900	4"	Brushed Nickel				
LED-SM6D-WT-C	15	3000	1095	6"	White				
LED-SM6D-BN-C	15	3000	1095	6"	Brushed Nickel				
Adapts to any existing	Adapts to any existing electrical box.								



Sauare - Silver

Mount



LED DOWNLIGHT - Wall or Ceiling Surface Mount							
PART#	WATTS	COLOUR	LUMENS	SIZE	TRIM		
LED-SM55DL-WT-C	12W	White	660	5.5"	Round		
LED-SM55DL-BN-C	12W	Brush Nickel	660	5.5"	Round		
LED-SM7DL-WT-C	15W	White	850	7"	Round		
LED-SM7DL-BN-C	15W	Brush Nickel	850	7"	Round		
LED-SM63DL-WT-C	13W	White	720	5.5"	Square		
LED-SM63DL-BN-C	13W	Brush Nickel	720	5.5"	Square		
LED-SM8DL-WT-C	18W	White	1000	7"	Square		
LED-SM8DL-BN-C	18W	Brush Nickel	1000	7"	Square		
Low profile flushmount	LED dow	nlights. 3000K	color, 35,0	00hr, 5yr	warranty, dimmable, acrylic		
lens. Also available in	ORB						



Square - White

#### LED DOWNLIGHT - AVG. LIFE: 25,000 - DIMMABLE - Recessed Mounted \$\int\sum\_{\text{supplies}} \text{LIFE: 25,000 - DIMMABLE - Recessed Mounted }\text{\$\text{supplies}} PART# WATTS COLOUR LUMENS SIZE DIA. TRIM S9598 8.5 2700 510 5-1/8" White S9599 12 2700 800 7-1/2" White Adapts to any existing recessed can. Adj. length 3-13/16" - 5-3/8" for 4" and 4-1/2" - 6-5/16" for 6"

#### STANDARD\*

#### 4" & 6" Downlight Kits

- Easily converts most 4", 5" and 6" recessed downlights into more energy efficient solutions\*\*
- · Quick and easy installation

PART# DESCRIPTION

65947

63866

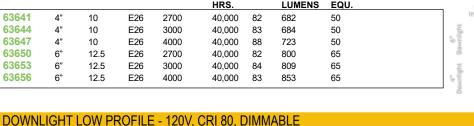
63869

- IC rated when used in an approved IC rated recessed housing
- Suitable for use in damp locations



The look of traditional recessed lights at a fraction of the energy and maintenance costs

LED DO	WNLIG	SHT - 12	0V - DI	IMMABLE	: - Energ	gy Sta	r Qualified	do-17/2-2 BORD-THA BORDER	BRIGHTER
PART#	SIZE	WATTS	BASE	COLOUR	AVG HRS.	CRI	INITIAL LUMENS	WATT EQU.	Bicio
63641	4"	10	E26	2700	40,000	82	682	50	
63644	4"	10	E26	3000	40,000	83	684	50	
63647	4"	10	E26	4000	40,000	88	723	50	
63650	6"	12.5	E26	2700	40,000	82	800	65	
63653	6"	12.5	E26	3000	40,000	84	809	65	
63656	6"	12.5	E26	4000	40,000	83	853	65	





				TEN	P	HRS.	LUMENS
63891	LPDL4/SQR/9W/30K/WH/STD	4" SC	Չ. 9	3000	WHITE	40 000	530
63893	LPDL4/SQR/9W/30K/SLV/STD	4" SC	ე. 9	3000	BRUSH. ALU.	40 000	530
65936	LPDL4/S2/RND/9W/27K/WH/STD	4" RI	0. 9	2700	) WHITE	50 000	520
65937	LPDL4/S2/RND/9W/30K/WH/STD	4" RI	D. 9	3000	WHITE	50 000	550
65938	LPDL4/S2/RND/9W/30K/BN/STD	4" RI	0. 9	3000	BRUSH. ALU.	50 000	550
65941	LPDL4/S2/RND/9W/40K/BN/STD	4" RI	D. 9	4000	BRUSH. ALU.	50 000	580
65946	LPDL6/S2/RND/12W/30K/WH/STD	6" RI	D. 1	2 3000	WHITE	50 000	780

12

12

SIZE SHAPE WATTS COL. COLOUR



These low profile downlights are perfect for all types of small spaces and suitable for almost any residential or commercial indoor lighting applications.

4000

3000

4000

WHITE

BR. NICKEL

BR. NICKEL

· Great for limited ceiling space as they are only 1" thick

RD.

RD.

RD.

· Easy installation, excellent light output

LPDL6/S2/RND/12W/40K/WH/STD 6"

LPDL6/RND/12W/30K/SLV/STD 6"

LPDL6/RND/12W/40K/SLV/STD 6"

5yr Warranty, Dimmable, 120V, 40,000 HR rated, 80CRI



90

AVG

50 000

40 000

40 000

INITAL

800

780

820

adapter

#### semi-flush . pendant

#### Semi Flush



Marbled Glass 15"D x 9-7/8"H 3/A/100W 660480PT 660480ORB



Chrome with White Fabric Shade & Glass Diffuser 3 1/4"H X 15"W 20W/1200 Lumens 25,000 Hours LFM101A13CH



Brushed Nickel with Off-White Shade & Acrylic Lens 14"D x 8-1/2"H 3/A/60W 613048BN



Brushed Nickel with Frosted White Glass 13"D X 9-1/4"H 2/GU24/23W Lamp Inc. ES601322BN



#### **Pendant**



Faux Glass 16"D X 11"H 1/A/100W 811871PT



Faux Glass 18"D X 12-1/2"H 1/A/100W 811870PTR



Pendant 15-5/8"D X 8-1/2"H 1/A/100W 805849WH



Don't miss out! **Energy Efficient** lighting!

Sove Money!



Clear Ribbed Glass 17-1/2"D X 9-1/4"H 1/A/100W 811331WH



Rowan Pendant. Brushed Nickel with Flat Opal Glass. 17-1/2"D X 14-1/2"H X 62-1/2"W 1/A/100W Medium base IPL177B01BN18



Marble Glass 15"D X 18"H - 3/A/100W 811480PT 19-1/8"D X 19-1/2"H 811481PTR





Sussex Black Metal Pendant 12"D x 12-3/4" - 60-3/4"H, 12W/840 Lumens/25,000 Hours LPL103A01BK 



Polo Pendant. Brushed Nickel with Painted White Interior. Requires 1/A/100W Medium Base 16"D X 14-1/2"W X 62-1/2"H IPL222B01BN16 16" IPL222B01BN18



Esma Pendant. Brushed Nickel & Faux Wood with Painted White Interior, Requires 1/A/100W 14"W x 12"-60"H IPL449B01BNW



Juno Oil Rubbed Bronze Pendant, Watermark Glass 5-1/2"D x 18-3/8" - 66-3/8"H, 12W/840 Lumens/25,000 Hours LPL104A01ORB



#### **Families**



All Fixtures come with Marbled Glass

Pewter **Dimensions** 815116PTR

15-3/4" D X 22" H 815120PTR 20" D X 21-1/4" H Lamps

3 X A19 Med. Base 60W 3 X A19 Med. Base 100W



#### New Yorker Series







ISF256A03BPT



ICH256A03ORB



ICH256A05ORB



Brushed Pewter or Oil Rubbed Bronze Flat Opal Glass - Med Base

**Brushed Pewter** IWF256A01BPT ISF256A03BPT ICH256A03BPT ICH256A05BPT

Oil Rubbed Bronze IWF256A01ORB ISF256A03ORB ICH256A03ORB ICH256A05ORB

**Dimensions** Lamps 8"H X 5"W X 7"E 1/A/60W 12"H X 15"W 3/A/100W 21"H x 18"W 3/A/100W 21-1/2"H X 21"W 5/A/100W



Call us today for a Reno quote and take advantage of great savings!

# **Crawford**



IFM256A13BPT







ICH625A03BN





IPL625A01BN

Rue

ICH625A05BN

IPL625A01BN

Part #



IFM587A14BN





IVL587A01BN



IVL587A02BN





ICH587A03BN17



**Brushed Nickel with Flat Opal Glass** Part # Dimensions

Dimensions

23-1/2"W x 22"H

**IFM256A13BPT** 13"W x 6"H

ICH625A03BN 21"W x 22"H

ICH587A05BN 24"H X 25"D ICH587A03BN17 24"H X 17"D ISF587A02BN 13"H X 15"D

Lighting

IPL587A01BN 12-1/5" - 60-1/5"H X 6-1/8"D IFM587A14BN 7"H X 13-3/4"D IVL587A01BN 7-1/2"H X 6"W X 7"E IVL587A02BN 8"H X 15"W X 6-1/2"E IVL587A03BN 8"H X 24"W X 6-1/2"E



ISF587A02BN Lamp

5 X 60W Med Base 3 X 60W Med Base 2 X 60W Med Base 1 X 60W Med Base 2 X 60W Med Base 1 X 60W Med Base 2 X 100W Med Base 3 X 100W Med Base



IPL587A01BN



#### Wall Hung



213140BN 1 x 100W Med Base

L213140BN012A1 12W LED Satin white glass wall sconce with brushed nickel trim. 5-3/4"W x 11-3/4"H x 4"E. LED is 3000K, 1140 lumen.



213130BN 2 x 60W Med Base L213130BN012A1 12W LED

Satin white glass wall sconce with brushed nickel trim. 8"W x 12"H x 4"E LED is 3000K, 1140 lumen.



L212430BN012A1

Brushed Nickel with Frosted Glass 10-1/4"W x 11-1/4"H x 4"E 12W / 3000K / 1140 Lumen



#### New!

**Suitable for Outdoor** Use!\* BZ and BK only

1 LIGHT 2 LIGHT COLOUR 215670BN 215661BN **Brushed Nickel** 215670BZ 215661BZ Bronze 215670BK 215661BK Black

With Satin White Cylinder Glass. 1 or 2/A15/60W

1 light 4-1/4"W x 9-3/4"H x 3-3/4"D 2 light 4-1/4"W x 15-1/4"H x 3-3/4"D Brushed nickel indoor use only



211690BN 1 x 100W Med Base L211690BN012A1 12W LED Brush Nickel, frosted white glass



9"W x 12"H x 5"D 300K, 1140 lumen



208612PTR 1 x 100W Med Base L2018612PT012A1 12W LED

12W/3000K/1140 Lumen Faux Glass 12"W x 6-1/4"H x 3-3/4"D LED is 3000K, 1140 lumens Also Available in 16" and other colours.



250480PTR Pewter 250480ORB **Bronze** Alabaster Style 13-1/2"W x 5"H x 6-3/4"D

1/A/100W





Polished Chrome with Etched Opal Glass, 3000K Dimmable 5"W x 13"H x 3-1/2"D, 10W LED, 800 Lumens







724131BN Brushed Nickel **724131CH** Chrome 4-1/2"W X 8"H X 6-3/4"D **Barclay Collection** White Satin Glass. 1/A/100W. Also available in Oil rubbed Bronze.



**IWL92BPT** Brushed Pewter with Alabaster Glass 12-1/2"W x 4-1/2"H x 6"D 1/A/100W





Great for hotel guests



**LWF141A01BK** 

Matte Black. 3000K with On/Off Switch. 4-3/8"W x 8"H x 15-3/4"D 11.5W LED, 200 Lumens. 36,000



# **Renovating?**

#### Renovating your hallways or common areas?

With a wide variety of manufacturers and hundreds of fixture choices, AMRE can help narrow down the search and save you money, call us for more information or a quote today!









#### vanity . strip lighting



A. 18" Wide Vanity 3/60W

> 713618 Chrome 713200 White 713318 Pewter

B. 24" Wide Vanity 4/60W

> 714624 Chrome 714200 White **714324** Pewter

C. 36" Wide Vanity 6/60W

> 716636 Chrome 716200 White **716336** Pewter

D.48" Wide Vanity 8/60W

> 718648 Chrome 718200 White 718348 Pewter

E. 24" Round Vanity 4/60W

730624 Chrome 730224 White

F. 36" Round Vanity 6/60W

730636 Chrome 700736 Pewter







Cydney LED Vanity Light 19"W x 4-3/8"H x 3-3/4"D 26.5W, 1600 Lumen, 3000K, 36,000hrs LVL135A19BK Black LVL135A19BN Br.Nickel 36"W x 4-3/8"H x 3-3/4"D 42W, 2368 Lumen, 3000K, 36,000hrs LVL135A36BK Black

White Acrylic Lens 24-3/4"L X 6"H X 4-3/8"E 2 X 17W T8 - Fluorescent

EFV824217

36-3/4"L X 6"H X 4-3/8"E 2 X 25W T8 - Fluorescent

EFV836225

49-1/4"L X 6"H X 4-1/2"E 2 X 32W T8 - Fluorescent ES921248BN



White Acrylic Lens 24-1/4"L X 6"H X 4-1/2"E 2x12W LED, 2280 Lumens, 3000K L921224BN022A1 24-3/4"L X 6"H X 4-3/8" 20W LED, 1700 Lumens, 3000K LVL113A24BN 36-3/4"L X 6"H X 4-3/8"E 32W LED, 2400 Lumens, 3000K LVL113A36BN 36-1/4"L X 6"H X 4-1/4"E 3x12W LED, 3420 Lumens, 3000K L921236BN033A 49-1/4"L X 6"H X 4-1/2"E 4x12W LED, 4560 Lumens, 3000K L921248BN044A1

(Also available in 3500K and dimming) Extra High Lumen Output!\*



#### **Locations Across Canada**

Stop in one of our Amre store locations to see our great selection of products.

**Edmonton S** 5020 - 75 St (780) 461-2929 Fax: 780-465-4271

LVL135A36BN Br. Nickel

Winnipeg 1370 Sargent Av (204) 775-8409 Fax: 204-786-5718

**DMONTON D/T MegaCenter** 11413-120 St (780) 426-2673 Fax: 780-784-1222

**Hamilton 16 Brockley Drive** (905) 560-2673 Fax: 905-560-2405

<u> PALGARY</u> MegaCenter #101. 5760 - 9th Street SE (403) 243-6662 Fax: 403-243-9368

HARBURUUHI MegaCenter 2161 Midland Ave. (416) 412-7278 Fax: 416-412-7890

MegaCenter 7671 Alderbridge Way (604) 273-7377 Fax: 604-279-2310

London 1761 Oxford St. East (519) 451-2300 Fax: 519-451-3361

Saskatoon 411A - 50th St. E. (306) 955-2673 Fax: 306-955-3992

Windsor Unit 1, 5900 Rhodes Dr. (519) 250-0000 Fax: 519-250-8621

Surrey #101, 5433 - 152 Street (604) 575-9727 Fax: 604-575-5077

MegaCenter Unit 5-4800 Eastgate Parkway (905) 625-1267



#### vanity . strip lighting



#### **Geneva II Collection**

Brushed Nickel with Frosted Glass, 3000K L710737BN022A1 24-1/2"W x 3"H x 4"E

24-1/2"W x 3"H x 4"E 2x12W, 2280 Lumens **L710738BN033A1** 36-3/8"W x 3"H x 4"E 3x12W, 3420 Lumens





#### **Omni Collection**

Frosted Checkered Glass. Pewter

#### L790505PT024A1

24"W x 6-3/4"H x 4-3/8"E 2 x 12W, 3000K, 2280 lumen

#### L790507PT036A1

32-5/8"W x 6-3/4"H x 4-3/8"E 3 x 12W, 3000K, 3420 lumen





# New!

#### **Cyrus Collection**

Brushed Nickel with White Glass, 3000K Dimmable L719452BN

18-1/4"W x 5"H x 2-1/4"E, 20W LED, 1600 Lumens L719453BN

25"W x 5"H x 2-1/4"E, 37.5W LED, 3000 Lumens L719454BN

32-1/2"W x 5"H x 2-1/4"E, 47.5W LED, 3800 Lumens



#### **Ambrose Collection**

Polished Chrome with Satin White Glass, 3000K Dimmable L719461CH

19-1/4"W x 4-1/2"H x 3-1/2"E, 20W LED, 1600 Lumens L719462CH

25-1/4"W x 4-1/2"H x 3-1/2"E, 37.5W LED, 3000 Lumens L719463CH

33-1/2"W x 4-1/2"H x 3-1/2"E, 47.5W LED, 3800 Lumens







#### **Bryant Collection**

Chrome finish with acrylic lens, 41.5W, 2600 Lumens, 3000K, Dimmable, 36,000hr

**LVL114A36CH** 36"W x 4-3/8"H x 3-1/2"D



#### Brady Collection

Chrome with acrylic lens, 3000K, Dimmable, 36,000hr LVL115A18CH 18"W x 4-3/8"H x 4"D

27W, 1620 Lumens

LVL115A36CH 36"W x 4-3/8"H x 4"D

41.5W, 2600 Lumens



# 1000's of lights to choose from www.amresupply.com

Full line distributor for: www.galaxy-lighting.com www.standardpro.com www.canarm.com





# **Don't forget to Login to** see Wholesale Pricing!

-Wholesale Pricing -Shopping Lists -Create & Manage Users -View Invoices, Backorders, & **Statements** 





Crawford Collection

Brushed Nickel with flat opal glass

IVL625A02BN

14"W x 8"H x 7-1/4"D

IVL625A03BN 3/A/100W

22"W x 8"H x 7-1/4"D

IVL625A04BN 4/A/100W

30-1/2"W x 8"H x 7-1/4"D







**Hampton Collection** 

Brushed Pewter with Painted Glass Also Available in Chrome and Oil Rubbed Bronze.

Part # Lamp

IVL370A02BPT 2/A/100W 18"W X 8-1/2"H X 6-1/2"E

IVL370A03BPT 3/A/100W 24"W X 8-1/2"H X 7"E

IVL370A04BPT 4/A/100W

32"W X 8-1/2"H X 7"E













Adelaide Collection - Pewter Faux Alabaster Frosted Glass

783002PTR

18"W X 9-1/8"H X 8-3/4"E, 2/A/60W

783003PTR

24"W X 9-1/8"H X 8-3/4"E, 3/A/60W

783004PTR

30"W X 9-1/8"H X 8-3/4"E, 4/A/60W

**Belfast Collection** 

Faux Alabaster Frosted Glass

**702606CH** 2/A/60W Chrome 702606BN **Brsh Nickel** 2/A/60W

14"W X 7"H X 7"E

703606CH 3/A/60W Chrome

703606BN 3/A/60W Brsh Nickel 24"W X 7"H X 7"E







White Satin Glass.

Also available in Oil rubbed Bronze.

724131BN 1/A/100W Brsh Nickel 1/A/100W 724131CH Chrome 4-1/2"W X 8"H X 6-1/2"E

724132BN 2/A/100W **Brsh Nickel** 724132CH 2/A/100W Chrome 14"W X 6-3/4"H X 6-1/2"E

24"W X 6-3/4"H X 6-1/2"E

724133BN 3/A/100W Brsh Nickel 724133CH 3/A/100W Chrome

Brsh Nickel 724134BN 4/A/100W 724134CH 4/A/100W Chrome 30"W X 6-3/4"H X 6-1/2"E









**Chatham Collection** 

Chrome with Flat Opal Glass

Part #

IVL220A02CH

13-3/4"W X 8-1/4"H x 7-1/4"E 2/A/100W

IVL220A03CH

22"W X 8-1/4"H x 7-1/4"E 3/A/100W

IVL220A04CH

30-1/2"W X 8-1/4"H x 7-1/4"E 4/A/100W







#### fluorescent . LED . strip lights





greenchoice

#### T8 Wrap around fixtures

Thermally protected electronic ballast also rated for cold temps. 2-1/2"D **EFW824217** 24-3/4"L x 6-5/8"W, 2/F17W, T8, max. (sold sep.)

**EFW848232 48-3/4"L** x 6-5/8"W, 2/F32W T8 (sold sep.) EFW848432 48-3/4"L x 10-3/4"W, 4/F32W, T8 max (sold sep.)

#### Why switch to LED?

Making the switch to LED fixtures and lamps offers significant energy savings over fluorescent tubes.

LEDs contain no mercury and use less energy to produce the same light output. LEDs long life means fewer bulb changes saving you time and money.







#### **LED Wrap Fixture**

4000K, 50,000 hrs, Non-Dimmable, Integrated LED, 5yr warranty, acrylic lens, 2-5/8" H

65-1081 24-1/4"L x 5-1/2"W 20W/1600 Lumens **65-1082** 47-3/8"L x 5-1/2"W 40W/3200 Lumens



#### **LED Wrap Fixture**

4000K, 36,000 hrs, acrylic lens, Integrated LED, 82CRI, 2-1/2"H LW12A19 24-1/4"L x 5-3/8"W 19W/1230 Lumens

LW14A40 46-5/8"L x 5-3/8"H 40W/2650 Lumens

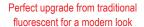












#### Low Profile LED Flat Panels

4000K, 50,000 hrs, 80CRI, White with acrylic lens, Integrated LED, Dimmable with compatible dimmers, Surface, wire or recessed mount, 7/8"H

LPL22A48WH 23-3/4"L x 23-3/4"W 48W/3840 Lumens LPL14A48WH 47-1/2"L x 12"W 53W/3840 Lumens **LPL24A58WH** 47-1/2"L x 23-3/4"W 58W/4640 Lumens



#### **LED Blink Series Low Profile Strip Lights**

3000K, 50,000 hrs, 90+CRI, White, 5yr warranty, Dimmable with compatible dimmers, damp location rated, 120-277V, 3/4"H

62-1055 24"L x 5"W 22W/1600 Lumens 62-1056 36"L x 5"W 30W/2100 Lumens 62-1057 48"L x 5"W 40W/2800 Lumens







## **T8 Fluorescent Cloud**

White acrylic UV rated lens - will not yellow electronic thermally protected ballast (Bulb sold sep.)



greenchoice

#### EFV848232C Brushed Nickel 48-1/2"L x 9-1/2"W x 4-1/4"H

2/F32W T8 max. (sold sep.)

Decorative fluorescent fixture will save energy and add a high end look for an economical price. Acrylic lens will not yellow.



#### EFU848232

50-1/2"L x 12-1/2"W 3-1/2"H 2/F32W T8 max.

EFU848432

50-3/4"L x 12-1/2"W x 3-1/2"H 4/F32W T8 max.



WCANARM'



#### Perfect for Parking Garages



4100K, 36,000 hrs, White acrylic lens, Dimmable, Integrated LED, 80CRI, 3-1/2"H

LU14A42 50-1/2"L X 12-1/2"W 42W/3100 Lumens LU24A63 51-1/2"L X 18"W 63W/5000 Lumens



#### **LED Vapour Fixture**

5000K, 50,000 hrs, PC body and diffuser, Integrated LED, IP 65 damp location rated, 5yr warranty, corrosion proof. 47-7/8"W x 3-1/8"H x 4-5/8"H

LP848220-DB5K 40W/4200 Lumens LP848230-DB5K 60W/6600 Lumens



#### fluorescent . LED . strip lights





#### **T8 Troffers**

Thermally protected electronic ballast, rated for cold temps.

EFR848232 4"D x 48"L x 11-5/8"W

2/F32W T8 max. (sold sep.) replacement lens: RLFR8482

3-1/2"D x **48"L** x 23-5/8"W EFR848432

4/F32W T8 max. (sold sep.)



#### **LED Shop Light**

Fully assembled, just plug in, no wiring required, pull-chain. 4000K, 40W, 4000 lumen high light output, 54,000hr 47-1/4"L x 5"W x 1-1/2"H





T8 Single strip lights. Thermally protected electronic ballast, reg. or side

mounted (Bulb sold sep.). 3-1/8"D

FT8151 15"L x 2-3/4"W, 1/F14W T8orT12 max. FT8181 18"L x 2-3/4"W, 1/F15W T8orT12 max. EFT824117 24"L x 2-3/4"W, 1/F17W T8 max. **EFT836125 36"L** x 2-3/4"W, 1/F25W T8 max. EFT848132 48"L x 2-3/4"W, 1/F32W T8 max.





T8 Double strip lights. Thermally protected electronic ballast, rated for cold temperatures. 3-1/8"D

EFT824217 24"L x 4-1/2"W 2/F17W T8 max. (sold sep.)

EFT848232 48"L x 4-1/4"W 2/F32W T8 max. (sold sep.)

EFT896432TD 2/48"L x 4-1/4"W

4/F32W T8 max. (sold sep.)



WCANARM'





#### LT848218-B4K

2x18W LED Lamps Included 48"L x 3-1/8"H x 4-1/4"D, 4000K, 3800 Lumen, No ballast, 30,000hr



**LED Striplights** 

4000K, 36,000hrs, Dimmable, White acrylic lens, Linkable (connector included) On/Off switch, Integrated LED.

12.5W/1000 Lumens LT11A12 12-3/8"L LT12A20 23-3/4"L 20W/1700 Lumens LT14A24 46-1/2"L 26W/2500 Lumens LT14A37 46-1/2"L 40.5W/3500 Lumens







#### **LED LSS Series Striplight**

Integrated solution for quick and easy installation. Keyhole opening, easy access to wiring, no need to remove the lens or open and all units have knock outs

- L70 of 100,000 hours
- Ceiling wall or suspended mount
- 0-10V dimmable, 5yr warranty

Order#	Size	Watt	Lumens
65034	24"L	20	2600
65035	48"L	41	5330
65036	96"L	78	10,140

Lighting



#### TRI-Proof LED Luminaire

Industrial sites, commercial and public lighting, Reduce energy consumption up to 59%.

- 50 000 hours, 4 000K, 80CRI
- 5 year warranty, Wet location rated
- Surface or suspended mounting options
- Resists to impacts up to IK10
- Operating temperature -20 to 40°C (-4 to 104°F)

Order #	Size	Watt	Lumens	Voltage
64922S	24"L	20	1900	120-277
64923	48"L	40	3800	120-277
64924	48"L	40	3800	347



#### STANDARD's LED PANEL Series

These edge-lit LED flat panels provide an optimal alternative to traditional fluorescent luminaires. Totally uniform, smooth and visually comfortable lighting with low glare. Sleek aluminum housing with frosted lens for even light distribution. Perfect for offices, educational and medical facilities or commercial buildings.





Spec's: Maintenance free, 50,000hr rated, 80+CRI, ultra thin and lightweight, easy install, edge-lit technology, integrated driver, dimmable 0-10V, Broad light distribution and glare-free

LED Pan	nel Series						
PART#	DESCRIPTION	WATTS	VOLTS	LUMENS	LUMENS	BEAM	COLOUR
					PER/WATT	ANGLE	TEMP
<b>PANELS</b>	<u>1' x 4'</u>						
64697	LED/PANEL/1X4/120-347V-DIM/40W/35K/STD	40	120-347	4177	104	120	3500
64698	LED/PANEL/1X4/120-347V-DIM/40W/40K/STD	40	120-347	3981	100	120	4000
64699	LED/PANEL/1X4/120-347V-DIM/40W/50K/STD	40	120-347	4373	109	120	5000
<b>PANELS</b>	<u>2' x 2'</u>						
65542	LED/PANEL/2X2/120-347V-DIM/40W/35K/STD	40	120-347	4872	130	120	3500
65543	LED/PANEL/2X2/120-347V-DIM/40W/40K/STD	40	120-347	4926	130	120	4000
65544	LED/PANEL/2X2/120-347V-DIM/40W/50K/STD	40	120-347	5034	130	120	5000
<b>PANELS</b>	2' x 4'						
65545	LED/PANEL/2X4/120-347V-DIM/50W/35K/STD	50	120-347	5559	130	120	3500
65546	LED/PANEL/2X4/120-347V-DIM/50W/40K/STD	50	120-347	5607	130	120	4000
65547	LED/PANEL/2X4/120-347V-DIM/50W/50K/STD	50	120-347	5705	130	120	5000

#### **LED ECO High Bay**

Perfect solution for high bay applications and with its low profile and durable design panels, mount from 10 to 50 feet. Reduce energy and maintenance costs, It is easy to retrofit your commercial or industrial application.

- Up to 42 000 Lumens
- L70 122 000 hour life
- Warranted lifetime 50 000 hours
- 0-10 V dimming, Included diffuser
- Surface, pendant or hanging mount
- Operating temperatures: -20 to 50°C (-4 to 122°F)

Order#	Watts	Initial Lumens	Color Temp K	Voltage			
2 Foot 65515	110	14,300	4000	120-277V	Accesso	ories	
65516	162	21,060	4000	120-277V	64614	Hanger Kit 110W-220W	
65518	162	21,222	5000	120-277V	64615	Hanger Kit 160W	
65561	162	21,060	4000	347V	64616	Pendant Mount	
4 Foot					64617	Wireguard 110W	
65517	223	28,990	4000	120-277V	64618	Wireguard 160W	
65519	223	29,213	5000	120-277V	64619	Wireguard 220W	
65559	321	42,051	5000	120-277V	64620	Surface Mount 110W-220W	
65560	321	42,051	5000	347V	64621	Surface Mount 160W	
65562	223	28,990	4000	347V			

#### **Bell Shape LED High Bay**

Designed for all rugged applications, perfect option for new or retrofit applications.

One-for-one replacement of 400 W HID Luminaires. Reduce loads on cooling systems with less heat and virtually maintenance free. Designed for high ceiling application, beam angle

options from 60° to 120°.

80CRI, Dimmable / 4000K colour temp / 130 lumen per watt

OUCIN, DI	Illiliable / -	+000IX COIDE	ii terrip / 130	iumen per watt
Order#	Watts	Voltage	Initial	Life Hours
			Lumens	L70
65388	150	120-277	19,323	87,000
65389	150	347-480	19,323	87,000
65791	200	120-277	26,062	72,000
65796	200	347-480	26,080	72,000
Reflectors	s Beam	Angle		
64201	60°			
64202	90°			
64203	70°			





65389





99

#### **Bullet Style**







- A. Single Bullet Canopy 1/75W/PAR20/R20 or A19 766101WH White 766101PTR Pewter
- B. Two Bullet Canopy 2/75W/PAR20/R20 or A19 766102WH White 766102PTR Pewter
- C. Three Bullet Canopy 3/75W/PAR20/R20 or A19 766103WH White 766103PTR Pewter
- D. Two Bullet Track 2/75W/PAR20/R20 or A19 766302WH White 766302PTR Pewter
- E. Three Bullet Track 3/75W/PAR20/R20 or A19 **766303WH** White 766303PTR Pewter
- F. Four Bullet Track 4/75W/PAR20/R20 or A19 766304WH White 766304PTR Pewter







A. Single Head, Brushed Nickel Frosted Glass, 1/60W/A15 or

#### 754181BN/FR

B. Double Head, Brushed Nickel Frosted Glass, 2/60W/A15 or

#### 754182BN/FR

C. Triple Head, Brushed Nickel Frosted Glass, 3/60W/A15 or R20

754183BN/FR



D. Double Head, Brushed Nickel Frosted Glass, 2/60W/A15 or

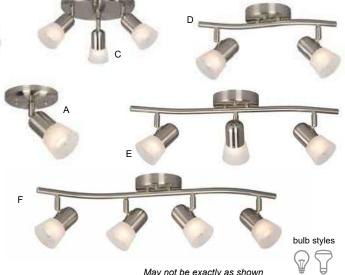
#### 754172BN/FR

E. Triple Head, Brushed Nickel Frosted Glass, 3/60W/A15 or

#### 754173BN/FR

F. Quad Head, Brushed Nickel Frosted Glass, 4/60W/A15 or R20

#### 754174BN/FR



May not be exactly as shown

#### Newburn

- A. Single Head, Brushed Nickel White Glass, 3.5W LED/3000K, 300 Lumens, Dimmable L753197BN
- B. Double Head, Brushed Nickel White Glass, 2x3.5W LED/3000K, 600 Lumens, Dimmable L753198BN
- C. Triple Head, Brushed Nickel White Glass, 3x3.5W LED/3000K, 900 Lumens, Dimmable L753199BN
- D. Double Head, Brushed Nickel White Glass, 2x3.5W LED/3000K, 600 Lumens, Dimmable L753192BN
- E. Triple Head, Brushed Nickel White Glass, 3x3.5W LED/3000K, 900 Lumens, Dimmable L753193BN
- F. Quad Head, Brushed Nickel White Glass, 4x3.5W LED/3000K, 1200 Lumens, Dimmable L753194BN



#### **Outdoor Lights**



**Round Marine** 7"D x 3-3/4"E 1/60W 305012WH 305012BK 305012SA

10-1/4"W X 5-1/2"E 1/100W

305011WH 305011BK 305011SA





**Oval Marine** 4-3/8"W X 8-3/4"H X 4-1/2"E 1/60W

305014WH 305014BK 305014SA

6-1/2"W X 11-1/8"H X 5"E 1/100W

305013WH 305013BK 305013SA







"Ublo" LED Outdoor Fixture Black with acrylic lens 6-1/4"Dia x 4-1/8"D 8.5W LED, 200 Lumens, 2700K LOL272BK



**LED Outdoor Fixture** 7W, 500 Lumens, 3000K, 30000hrs, Acrylic lens, plastic body 4-1/4"W X 9-1/2"H X 3-1/4"D **BRWL-SQ6W-N-BK** 





"Fidjy" LED Outdoor Fixture Black with acrylic lens 4-3/4"W x 10-1/4"H x 3-1/2"D 2x6W LED, 160Lumens, 2700K LOL271BK



"Haika" LED Outdoor Fixture Black with acrylic lens 4-3/4"W x 10-1/4"H x 4-1/2"D 12W LED, 400 Lumens, 2700K LOL273BK



"Leland" LED Outdoor Fixture Matte Black with frosted glass 4-1/4"W x 13"H x 6-1/2"D 15W LED, 435 Lumens, 3000K LOL306BK



LED Outdoor Fixture 7W, 500 Lumens, 3000K, 30000hrs, Acrylic lens, plastic body 6-1/2"W X 8-1/2"H X 4-3/4"D **BRWL-GBB6W-N-BK** 



**Outdoor Cast Lantern** 6-1/4"W X 12-1/2"H X 7-1/4"E 1x100W 301090WH



**Outdoor Cast Lantern** 6-1/4"W x 11-1/2"H x 7-1/2"E 1x100W 301830WH 301830BK



Outdoor Cast Lantern 6"W x 16"H x 7"E 1x100W 301020WH

301020BK



**Outdoor Cast Lantern** 6"W X 15-3/8"H X 6-3/4"E 1x100W





Dusk-til-dawn

301090BK



LED Dusk 'Til Dawn Security Light. Black with clear lens. 18W LED, 1500 Lumens included. 50,000 hours. LED-SL18BK-C



**Porch Fixture** 4-1/2"W X 7-1/2"H X 5-1/2"E 1/60W

C102-1-B Black Fitter C102-1-WH White Fitter 61035GW 6" Glass Globe Only



Porch Fixture 6"W X 8-1/2"H X 6-1/4"E 1/60W

C102-1-B Black Fitter C102-1-WH White Fitter 12301-GC Jam Jar Glass Only



**Porch Fixture** 8-1/2" X 6" X 6-1/2"E 1/60W G style lamp IOL143TBK-C Black







#### STANDARD









**64602S** Bronze

64603S White

LED Security Light. 50,000hr, 24watt, 180deg 65ft motion sensor, adjustable, 4000K 2058



180° Motion Activated Floodlight with Bulb Shields. Adjustable settings. Dusk to dawn feature. 2 x 75w PAR max sold separate, medium bulbs sold separate

FSS1530LPCES Bronze w/photocell

All-Pro LED Security Light

- 1900 Lumens, 30W
- Perfect for wall or eave mount
- Heavy Duty die-cast aluminum
- 35.000hr life
- 21W/1350 lumen with dusk to dawn photo control

#### **MINI LUX CUBE**





Residential and commercial. Tough weather resistant polycarbonate housing with die cast aluminium base. Primsatic reflector. Easy lamp replacement. Lamp included. SIZE: 6-3/4" x 11" x 5-1/4", 120 volts.

Part#	Mini Lux Wall Cube	Watts/Lamp
WPI-S0050-A	Cube	50W HPS
WPI-S0050-AP	Cube c/w photocell	50W HPS
WPI-S0070-A	Cube	70W HPS
WPI-S0070-AP	Cube c/w photocell	70W HPS

#### **LUX CUBE**



Tough die cast aluminium housing. Moisture and dust proof. Dark bronze powder cost finish, it blends w/any surrounding. Lamp is included White finish available, special order. Alternative voltages and wattages also

Watts/Lamp/Volts Part# WPS-S0070-A 70W HPS/120

Wall mounted luminaire, best suited for entrances, underpasses or anywhere security lighting is required.



L.E.D. Outdoor Ceiling Light



**OLCFM-15-WH** White **OLCFM-15-DDB** Dark Bronze

LED 15W Outdoor general purpose ceiling mount light.

- Perfect for porches, covered walks and entrances
- 70% output at 50,000hrs
- 15 watt, 1077 Lumens, 4000K
- Cast aluminum w/ acrylic diffuser
- 120V, -30C to 40C



STANDARD



Part# Watts Volts Lumen 64841 45 120-277 4100 64842 45 347 4100 64843 65 120-277 6450 **64844** 65 347 6450



**LED Canopy and Garage Light** 

Equivalent replacement for 100-175w metal halide luminaires. -40 to 40C rated. Low profile. 50,000hr, 4000K, 160deg beam angle





102

Lighting

# commercial . flood . wall pack



Wall Pack Square - Integrated Dusk to Dawn Photocell - LED									
PART#	WATTS	VOLTS	COLOUR	CRI	AVG. LIFE	INITIAL	HID		
						LUMENS	EQU.		
65570S	20	120-277	4000	80+	50,000	2100	70		



Sleek Wall Pack Round - LED											
PART#	WATTS	VOLTS	COLOUR	CRI	AVG. LIFE	INITIAL	HID	FINISH			
<b>.</b>						LUMENS	EQU.				
63772	18	120	4000	83	50,000	1750	70	BLACK			
63776	30	120	4000	82	50,000	2800	70-100	BLACK			
63774	18	120	4000	83	50,000	1750	70	BRONZE			
63778	30	120	4000	82	50,000	2800	70-100	BRONZE			
	Other Colours Available! White & Silver										



Wall Pack Classic - LED											
PART#	WATTS	VOLTS	COLOUR	CRI	AVG. LIFE	INITIAL	BEAM	HID			
						LUMENS	ANGLE	EQU.			
65579	30	120-277	4000	70+	50,000	2778	n/a	70-100			
65580	50	120-277	4000	70+	50,000	5110	n/a	150-175			
65581	60	120-277	4000	70+	50,000	7456	n/a	200-250			
65582	40	347	4000	70+	50,000	4654	n/a	100-175			
*65580 and 655	*65580 and 65581 are dimmable										

LED Wall Pack luminaires are ideal replacements for traditional High Pressure Sodium & Metal Halide fixtures, while offering a similar design with significant reduction in energy and maintenance costs. Bronze die cast aluminum heat sink. Exceptional performance in cold climates. Round Wall Packs have integrated dusk to dawn photocell incl. Classic Wall Packs use corrosion resistant stainless steel bolts and screws.



Wall Pack Classic - Full Cut-off - LED										
PART#	WATTS	VOLTS	COLOUR	CRI	AVG. LIFE	INITIAL	HID			
						LUMENS	EQU.			
65566	50	120-277	4000	<del>80+</del>	50,000	5826	150-175			
65568	80	120-277	4000	+08	50,000	9053	200-250			
65568 is dimmable	•									



Outdoor Slim Wall Pack - LED (Bronze)											
PART#	WATTS	VOLTS	COLOUR	CRI	AVG. LIFE	INITIAL	BEAM	HID			
						LUMENS	ANGLE	EQU.			
65572	30	120-277	4000	+08	50,000	3337	Adj.	100			
65574	50	120-277	4000	+08	50,000	5349	Adj.	150-175			
65576	80	120-277	4000	+08	50,000	9328	Adj.	200-250			
65578	40	347	4000	+08	50,000	4204	Adj.	100-150			

Slim wall pack luminaires offer a sleek design with adjustable tilt to ensure light is being directed where needed. They are perfect for a variety of applications such as entrances, walkways or building perimeter in residential or commercial applications.



PART#	WATTS	VOLTS	COLOUR	CRI	AVG. LIFE	INITIAL	BEAM	MOUNTING	HID
						LUMENS	ANGLE	TYPE	EQU.
65589	30	120-277	4000	70+	50,000	3400	n/a	Knuckle	50
65592	50	120-277	4000	<del>80+</del>	50,000	6000	n/a	Knuckle	150-175
65591	30	120-277	4000	<del>80+</del>	50,000	3400	n/a	Yoke	70-100
65593	50	120-277	4000	+08	50,000	6000	n/a	Yoke	150-175
65594	100	120-277	4000	+08	50,000	12,468	n/a	Slip Fitter	250
65596	150	120-277	4000	+08	50,000	18,852	n/a	Slip Fitter	250-400
65601	150	347	4000	+08	50,000	18,383	n/a	Slip Fitter	250-400
65597	220	120-277	4000	+08	50,000	28,362	n/a	Slip Fitter	400
65602	220	347	4000	+08	50,000	27,252	n/a	Slip Fitter	400
65569S	50	120-277	4000	+08	50,000	5500	n/a	n/a	100-150

LED Flood Light Series are designed for use in commercial, difficult to reach areas that typically house traditional energy consuming fixtures. Versatility in mounting options allows for installation in a variety of applications. Bronze die cast aluminum heat sink. Exceptional performance in cold climates. Corrosion resistant stainless steel bolts and screws Perfect for use for wall washing, lighting pathways, and signage lighting.

# glass . fitters . replacement glass

wall mount

#### Replacement Parts 4-3/4 3-1/4 **61035-W** White 3-1/4" Fitter, 60W Max. 61035GW White 3-3/4 5-3/4 1-1/2 8-1/2 61038-W White 61038GW 3-3/4" Fitter 60W Max. 8" White Globe, 4" Neck 5" 8-1/4 61008H-CH Chrome 61008G A = 8" 61008H-WH White **61010G** A = 10" Swedish Globe, White No Neck 5" Swedish Globe Holder, 100W Max. 3-1/4 Poly 3-1/4





Jam Jar, Clear, 3 1/4" Neck



2 Hole Mount, White

#### **GLOBES**

JAM605W

Plastic Globe White Globe 3-1/16" Threaded Neck

Custom Sizes Available!											
Globe		Max	White	Neck	White	Hole					
Dia.	Watts	HID	W/Neck	Dia.	No/Neck	Dia.					
6"	60	-	ACWG6N	4"	ACWG6	3.5"					
8"	100	75	ACWG8N	4"	ACWG8	3.5"					
10"	100	75	ACWG10N	4"	ACWG10	3.5"					
12"	100	50	ACWG12N	4"	ACWG12	3.5"					
14"	100	50	ACWG14N	4"	ACWG14	5.25"					
16"	150	75	ACWG16N	6"	ACWG16	5.25"					
18"	200	100	-	-	ACWG18	Spec					
20"	300	175	ACWG20N	6"	ACWG20	Spec					
Available in clear and white, acrylic remains the strongest industry seller.											



no neck

#### wraps . eggcrate . globes . lamp holders



Property Performance Centres

Measure carefully before ordering, custom cut are special order and non returnable.

Basic

We highly recommend sending us a sample to ensure correct ordering.



#### **Quick Custom** & Other Styles Available

35253

Part #	Size	Ref#
59899	7-5/8"W x 2-3/4"H x 47-3/16"L	F38 / SF252
35298	7-1/4"W x 2-1/2"H x 47-1/4"L	F41 / SF232
35277	9"W x 2-1/4"H x 47-1/4"L	F8 / SF132
F25	6-3/8"W x 2"H x 47-3/4"L	No Ref
E50	8-3/4"W x 2-3/4"H x 47-1/4"L	E50 / SF112
35274	14-1/2"W x 2-1/4"H x 47-1/4"L	F12 / SF114
35253*	11-1/16"W x 1-11/16"H x 47-15/16"L	E2 / SM192

P12 Wrap around clear acrylic lenses for fluorescent light fixtures. Many other sizes and styles available as well as custom jobs. (.110" thickness)

#### Quick Custom & Other Styles Available


Standard .110" Thick

P12-14-AF-STD 11-3/4" x 47-3/4" P12-22-AF-STD 23-3/4" x 23-3/4" P12-24-AF-STD 23-3/4" x 47-3/4" P12-24-AF-STDF 24" x 48"

Commercial .125" Thick

P12-24-AF-125 23-3/4" x 47-3/4"

Flat P12 pattern acrylic clear prismatic lenses. Available is standard thickness or commercial .125". Custom sizes available.



#### Quick Custom & Other Styles Available

White Styrene Premium Plastic 35444 (ECS-14) 11-3/4" x 47-3/4" (1/2")

**ECS-24** 23-3/4" x 47-3/4" (1/2")

ECS-24-3 23-3/4" x 47-3/4" (3/8")

Aluminum (Mill Finish)

**AL500-24-MF** 23-3/4" x 47-3/4" (1/2")

Eggcrate louvers. Other sizes, styles as well as custom available.



#### LEVITON

#### Great for Closets, Basements, & Attics



Leviton Compact Fluorescent Lampholder with Occupancy Sensor 13W 2700K compact fluorescent bulb, 900 lumens, 10,000 hours. Clear polycarbonate lamp guard. Indoor use only. Lamp included.



8827-CW1 Plastic 29816-C Porcelain

Pull chain incandescent lamp holder. Medium base, one piece, top wired. 660W/250V rated.



8829-CW4 Plastic 49875 Porcelain

Keyless incandescent lamp holder. Medium Base, one piece, top wired, 660W/250V rated.



3152 Medium Keyless Lampholder



Medium - Medium Plastic Lampholder



2005

Medium - Medium Porcelain Lampholder



1406-W

Medium - Medium Pull Chain Lampholder with 2 Outlets



#### Wrap Lenses

Amre Supply carries a variety of acrylic wrap lenses for all brands and makes of surface mount fluorescent fixtures.

Send us your exact measurements or provide a sample to ensure the right replacement.



#### **Diffusers**

Simple residential fluorescent hallway lighting, outdoor canopy drop pan diffusers for service stations, HID lighting diffusers in commercial

parking lots. Let us know what you need and we can find it!



#### Globes

Commercial, Residential, Municipal applications. We stock and carry white and clear indoor and outdoor acrylic globes for many applications. Coloured globes for specific applications available



Eggcrate style for both lighting and HVAC applications are in stock at most locations



#### **Lenses and Louvers**

From simple K12 flat sheet prismatics to paracube louvers, paracircle or hexalite lenses. We can assist you with simple replacements to more effective light distribution. Custom sizes are available from supplier. Call us or visit one of our locations for details!





#### fixtures . emergency lights

Dual LED display, Quick test push button For typical emergency lighting needs. Heads can be fitted, top, sides or front of the unit. 120 or 347 volt battery is included.

#### **Emergency Light Series**

#### **EMERGENCY LIGHT PACKS**

PART#	VOLTS	WATTS	#OF HEADS	TYPE
SLA06036-2N09T	6	36	2	SLA*
SLA06050-2N09T	6	50	2	SLA*
SLB06072-2N09T	6	72	2	SLB
SLA12036-2N09T	12	36	2	SLA*
SLA12072-00	12	72	0	SLA*
SLA12072-2N09T	12	72	2	SLA*
SLB06100-2NT9	6	100	2	SLB
SLB12100-00	12	100	0	SLB
SLB12100-2NT9	12	100	2	SLB
SLC12160-00	12	160	0	SLC
SLC12160-2N09T	12	160	2	SLC
SLC12200-00	12	200	0	SLC
SLC12250-2N09T	12	250	2	SLC
SLC12360-00	12	360	0	SLC
SLC12360-2N09T	12	360	2	SLC
Other models and 24V	′ available	on reques	st. *c/w cord	l installed

#### **REMOTE HEADS**

N SERIES	VOLTS	#OF HEAD	s 🔊
N1-06V09WT	6	1	
N1-12V09WT	12	1	and the same of th
N1-24V09WT	24	1	-
N2-06V09WT	6	2	N Carias
N2-12V09WT	12	2	N Series Thermoplastic PAR18
N2-24V09WT	24	2	s/moplactic 17title

Thermoplastic remote heads, Adjustable locking tilt and swivel. Designed for use with 6, 12 or 24V emergency lighting circuits. 5" canopy mounts directly to a standard electrical boxes. White, 9 watts.

#### N1-06-12V3WLJ 6or12 1

N2-06-12V3WLJ 6or12 2

LED remote heads will work on 6 or 12V systems. 3 watt/head



#### **DECORATIVE THERMOPLASTIC EMERGENCY LIGHT SERIES** STANPRO)

#### PART#

SLE-2

Slim line decorative emergency light which will fit well in any commercial application. Impact, heat and scratch resistant, thermoplastic and universal mounting plate
- Use on 120 or 347 volt circuits

- 6V maintenance free, sealed lead acid battery is included
- Provides 30 watts for 30 minutes of emergency lighting.
- LED display - Quick test, push button

These new style running man signs cannot be combined with regular exits in a building. If 1 is changed all must be changed to qualify for code.

#### **Plastic**

#### RMPN0WH-IB

Running man exit sign. Plastic

- LED ultra bright light source

  120/347VAC Input, field selectable

  Sealed Ni-Cad battery, 2.2W Single or double sided

  90 minutes emergency duration (120 available)

  Light inputs Livy etablized the conditions of the side of the conditions of the side of the
- · High impact, UV stabilized, thermoplastic construction
- 12.5" x 8.5", white, c/w 3 pictogram legends
- Universal mount and knockouts

#### **EXIT SIGNS**

**Commercial Thermoplastic Exit Series** 

**SLEXPCOWH** 

SLEXPCOWH/IB with internal backup

- high impact thermoplastic commercial exit signs
- long-life, high brightness LEDs
- consumption as low as just 1.8W AC
- quick-snap faceplates, backplate and universal canopy
- stamped with a universal mounting pattern
- 120/347VAC dual input voltage

#### **Commercial Steel Exit Series**

#### PART#

**SLEXSCOWH** SLEXSCOWH-IB with internal backup

- Commercial, slim line steel signs
- Long-life, high brightness LED Consumption as low as 1.2W
- Multiple conduit knockouts
- Universal mounting canopy kit complete each model
- White baked powder coat finish 120/347VAC dual input voltage

#### **Commercial Steel Combination Exit Series** PART# SPEXS60360-2N09T

#### **FEATURES:**

- Commercial, slim line steel signs (white)
- Long-life, high brightness LED
- Multiple conduit knockouts Universal mounting canopy kit
- **Dual LED display**
- Quick test, push button, backup 1/2 hr. battery included
- 6V, 36 watts, 2 head (9WPAR18) 120/347V

Also available in other wattages and voltages on request.





G-112 Exit 12" x 8" **G-113** Arrow 8" x 5" Self-Adhesive Glow-in-the-dark flexible vinyl signs. Glows up to 8hrs. Visible in normal lighting. Will not wear out. Adheres to non-porous surfaces





SIG32A Exit 12" x 8" SIGA37 Arrow 14" x 3.5" High Quality Glow-in-the-dark Plastic Sign. Exit model Includes (2) self-adhesive arrow stickers. Durable, Easy installation. Two-sided tape on reverse. 5 minutes of light exposure on the face will provide 26+ hours of illumination.

#### RMS0WH-IB

Running man exit sign - Steel

- LED ultra bright light source
- 120/347VAC Input, field selectable
- 2.0W power consumption single or double face
- Ni-Cad battery, 90 minute emergency duration
- Steel, 7.74" x 12", white
- · Comes with 3 pictogram legends









# emergency lamps . exit . type A

#### Wedge Base

#### **Emergency Lamps**

T-5 EMERG	ENCY LA	MPS, 6V	- 24 VOLI	S - CLEAR	۲
		****	1/01 =0		

PART#	TYPE	WATTS	VOLTS	BASE	AVG. LIFE/HRS.
927	T-5	7.2	6	W2.1X9.5d	50
908SL	T-5	9	6	W2.1X9.5d	50
915	T-5	9	12	W2.1X9.5d	50
EMS-2409W	T-5	9	24	W2.1X9.5d	75



ST\_NORRD\*

PART#	WATTS	BASE	VOLTS	COLOUR	AVG. LIFE (HOURS)	LUMENS	LEN. (INCHES)
27115-2	1.2	E12/E17/DC	120	Red	100000	-	5-1/8"





PART#	WATTS	BASE	VOLTS	COLOUR	AVG. LIFE (HOURS)	FILAMENT	LUMENS	LEN. (INCHES)	me Tibe, on a con-
15T6/CL/E12	15	E12	145	Clear	7500	C-7A	90	3.0"	





TO EXIT - ETT	IIA I LIZIVI		INOL						The same of the same
PART#	WATTS	BASE	VOLTS	COLOUR	AVG. LIFE (HOURS)	FILAMENT	LUMENS	LEN. (INCHES)	
15T6/CL/E17	15	E17	145	Clear	7500	C-7A	90	3.0"	



T6.5 - E12

16.5 EXII - E1	2 CANDLE BASE
----------------	---------------

10.0 L/(11	L 12 0/ 11 12	/LL D/ (O)	-						CONTROL ON DESCRIPTION
PART#	WATTS	BASE	VOLTS	COLOUR	AVG. LIFE (HOURS)	FILAMENT	LUMENS	LEN. (INCHES)	
25T6.5/CL/E1	<b>2</b> 25	E12	145	Clear	7500	C-8	180	5.5"	



ST\_NORRO\*

STANDARD

PART#	WATTS	BASE	VOLTS	COLOUR	AVG. LIFE (HOURS)	FILAMENT	LUMENS	LEN. (INCHES)
25T6.5/CL/E17	25	E17	145	Clear	7500	C-8	180	5.5"
40T6.5/CL/E17	40	E17	130	Clear	5000	C-8	280	5.4"



A15

A15							
DADT#	WATTS	BASE	VOLTS	COLOUR	AVG LIFE	FILAMENT LUME	NS I





LED A15 - 120	OV - DIMMABLE	- APPLI	ANCE/FAN	I LAM	PS - M.O.L	. 3-7/16"		STANDARD SSATCO
PART#	WATTS	BASE	COLOUR	CRI	AVG. HRS.	INITIAL LUMENS	INCAND. EQU. (W)	
S9030	5.5	E26	2700/Frost	80	25,000	450	40	
S9031	5.5	E26	3000/Frost	80	25,000	450	40	
S9032	5.5	E26	4000/Frost	80	25,000	450	40	
S9033	5.5	E26	5000/Frost	80	25,000	450	40	
Approved for totall	ly enclosed fixtures, d	amp location	on, 3yr warran	ty				









# type A



PART#	DESCRIPTION	WATTS	BASE	VOLTS	COLOUR	LUMENS	LEN. (INCHES)	TIP!
S3941	40A19CL	40	E26	130	Clear	300	4.125	These vibration
S3951	40A19F	40	E26	130	Frost	300	4.125	service lamps are
S3942	60A19CL	60	E26	130	Clear	580	4.125	approved to replace
S3952	60A19F	60	E26	130	Frost	580	4.125	A19 for government legislation!
100A19RS	100A19F	100	E26	130	Frost	1050	4.25	legisiation:



LED OMNI A19 - 120V AVG. LIFE 15,000 - NON-DIMMABLE								E-Lumer
PART#	DESCRIPTION	WATTS	BASE	COLOUR	CRI	INITIAL LUMENS	INCAND. EQUIV.(W)	
64931	Omni A19	9.5	E26	2700	80	750	60	
64932	Omni A19	9.5	E26	3000	80	750	60	
64970	Omni A19	9.5	E26	4000	80	750	60	
64971	Omni A19	9.5	E26	5000	80	750	60	



PART#	DESCRIPTION	WATTS	BASE	COLOUR	CR	I INITIAL LUMENS	INCAND. EQUIV.(W)	
66267	Omni A19	6	E26	2700	80	500	40	
66268	Omni A19	6	E26	3000	80	550	40	
66269	Omni A19	9.5	E26	2700	80	900	60	
66270	Omni A19	9.5	E26	3000	80	850	60	
S8765	Omni A19	11	E26	2700	80	1100	75	
S8766	Omni A19	11	E26	3000	80	1100	75	
S8767	Omni A19	11	E26	4000	80	1100	75	
S8768	Omni A19	11	E26	5000	80	1100	75	
S28787	Omni A19	15.5	E26	4000	80	1600	100	
LED Omni A19 a	are the perfect replacemen	nt for traditio	nal lamps.	Medium E26 E	Base.	Damp location a	appr. and 80CRI	



ART#	DESCRIPTION	WATTS	BASE	COLOUR	CRI	INITIAL LUMENS	INCAND EQU. (W)	
64809	Omni A19	5.5	E26	2700	81	455	40	
64810	Omni A19	5.5	E26	3000	83	521	40	
64811	Omni A19	5.5	E26	4000	83	563	40	
64812	Omni A19	5.5	E26	5000	86	545	40	
64805	Omni A19	9.5	E26	2700	81	832	60	
64807	Omni A19	9.5	E26	4000	83	881	60	
64808	Omni A19	9.5	E26	5000	85	861	60	
S9810	Omni A19	11.5	E26	2700	80	1100	75	
S9811	Omni A19	11.5	E26	3000	80	1100	75	
S29812	Omni A19	11.5	E26	4000	80	1100	75	
S9813	Omni A19	11.5	E26	5000	80	1100	75	
S29815	Omni A19	15	E26	2700	80	1600	100	
S29816	Omni A19	15	E26	3000	80	1600	100	
S29817	Omni A19	15	E26	4000	80	1600	100	
S29818	Omni A19	15	E26	5000	80	1600	100	



LED A19 - 120V	AVG. LIFE 15,	000 - SPE	ECIALT	Y COLOUF	RS - M.O.L 4-3/16"	SSATCO"
PART#	DESCRIPTION	WATTS	BASE	COLOUR	INITIAL LUMENS	
S9642	A19	2	E26	Red	200	
S9643	A19	2	E26	Green	200	Check local government
S9644	A19	2	E26	Blue	200	incentive programs for
S9645	A19	2	E26	Yellow	200	
Approved for totally er	nclosed fixtures, dar	np locations	, 3yr warra	inty		energy saving rebates!



PART#	DESCRIPTION	WATTS	BASE	COLOUR	CRI	INITIAL LUMENS	INCAND. EQUIV.(W)	
S9317	Omni A19	3/9/12	E26	3000	80	280/950/1200	30/70/100	
S9318	Omni A19	3/9/12	E26	4000	80	280/950/1200	30/70/100	
S9319	Omni A19	3/9/12	E26	5000	80	280/950/1200	30/70/100	



ST NORRO







PART#	WATTS	BASE	COLOUR	CRI	AVG. HRS.	INITIAL LUMENS	INCAND EQU. (W)	
S8786	16	E26	3000	80	15000	1600	100	
S8788	16	E26	5000	80	15000	1600	100	
Approved	for totally end	closed fixtur	es, damp location	on, 3yr waı	ranty			

SPIRAL CFL										2 (TANNAMO)
PART#	SHAPE	BASE	WATTS	INCAN EQU.	VOLTS	COLOUR	AVG. LIFE (HOURS)	INITAL LUMENS	M.O.L. (INCHES)	
CF13/27K/4PK	SPIRAL	E26	13	60	120	2700	10000	900	4.4"	
CF13/30K/4PK	SPIRAL	E26	13	60	120	3000	10000	900	4.4"	
CF13/41K/4PK	SPIRAL	E26	13	60	120	4100	10000	880	4.4"	
CF13/50K/4PK	SPIRAL	E26	13	60	120	5000	10000	880	4.4"	

45	
	120
8	

Med. Base E26

**MEDIUM BASE** 

Med	Base	F26

PART#	SHAPE	BASE	WATTS	INCAN EQU.	VOLT	SCOLOUR	AVG. LIF (HOURS)	E INITAL LUMENS	M.O.L. (INCHES)
S7227	SPIRAL	E26	23	100W	120	2700K	12000	1600	4.88"
S7228	SPIRAL	E26	23	100W	120	4100K	12000	1600	4.88"
S7229	SPIRAL	E26	23	100W	120	5000K	12000	1600	4.88"
S7231	SPIRAL	E26	26	100W	120	2700K	10000	1750	5.07"
S7232	SPIRAL	E26	26	100W	120	4100K	10000	1750	5.07"
S7233	SPIRAL	E26	26	100W	120	5000K	10000	1750	5.07"



Med. Base E26

	HI-PRU	- ואובטוטוא	IDASE	nigne	K LUIVIEIN	PERF	OKIVIANUE	FOR GR	CALER LIGE	II OUTPUT	S (S) (S)
P	ART#	SHAPE	BASE	WATTS	INCAN EQU.	VOLT	SCOLOUR	AVG. LIFE (HOURS)	INITAL LUMENS	M.O.L. (INCHES)	
S	7331	SPIRAL	E26	32	100W	120	2700K	10000	2000	6.73"	
S	7332	SPIRAL	E26	32	100W	120	4100K	10000	2000	6.73"	
S	7333	SPIRAL	E26	32	100W	120	5000K	10000	2000	6.73"	
S	7334	SPIRAL	E26	40	150W	120	2700K	10000	2600	7.28"	
S	7335	SPIRAL	E26	40	150W	120	4100K	10000	2600	7.28"	
S	7336	SPIRAL	E26	40	150W	120	5000K	10000	2600	7.28"	
S	7337	SPIRAL	E26	55	300W	120	2700K	10000	3700	9.64"	
S	7338	SPIRAL	E26	55	300W	120	4100K	10000	3700	9.64"	
S	7339	SPIRAL	E26	55	300W	120	5000K	10000	3700	9.64"	



PART#	DESCRIPTION	WATTS	BASE	COLOUR	CRI	AVG. HRS.	INITIAL LUMENS	INCAND. EQUIV.(W)
S9840	Omni A19	9.5	GU24	2700	80	25000	800	60
S9841	Omni A19	9.5	GU24	3500	80	25000	845	60
S9814	Omni A19	11.5	GU24	2700	80	25000	1100	75
S9819	Omni A21	15.5	GU24	2700	80	25000	1600	100



GU24									2 (Sherieser)	Barri CO
PART#	SHAPE	BASE	WATTS	INCAN EQU.	VOLTS	COLOUR	AVG. LIFE (HOURS)	INITAL LUMENS	M.O.L. (INCHES)	
CF13/27K/GU24	SPIRAL	GU24	13	60	120	2700	10000	900	3.6"	
CF13/35K/GU24	SPIRAL	GU24	13	60	120	3500	10000	880	3.6"	
CF13/41K/GU24	SPIRAL	GU24	13	60	120	4100	10000	880	3.6"	
CF18/27K/GU24	SPIRAL	GU24	18	75	120	2700	10000	1150	4.05"	
S8209	SPIRAL	GU24	18	75	120	4100	10000	1200	4.05"	
CF23/27K/GU24	SPIRAL	GU24	23	100	120	2700	10000	1600	4.4"	
S8232	SPIRAL	GU24	23	100	120	3500	10000	1600	4.96"	
S8210	SPIRAL	GU24	23	100	120	4100	10000	1600	4.41"	
S8207	SPIRAL	GU24	26	120	120	2700	10000	1750	5.16"	
S8233	SPIRAL	GU24	26	120	120	3500	10000	1750	5.16"	
Contact your local Amre	Sales Rep to	inquire	on the la	test watt	ages and	colours ava	ilable, as the	y are releas	ed!	



GU24 SQL	JAT SHAPE							
PART#	SHAPE BASE	WATT	S INCAN EQU.	VOLTS	COLOUR	AVG. LIFE (HOURS)	INITAL LUMENS	M.O.L. (INCHES)
S8227	SPIRAL GU24	13	60	120	2700	10000	850	2.28"
S8228	SPIRAL GU24	18	75	120	2700	10000	1100	2.60"







#### B10 - E12 CANDLE BASE, 130V, 3000 HR., 3.9"L

PART#	WATTS	COL.	FILAMENT	LUMENS	STANDARD
CTC15/32	15	Clear	C-7A	75	
CTC25/32	25	Clear	CC-2V	165	
CTF25/32	25	Frost	CC-2V	165	
CTC40/32	40	Clear	CC-2V	280	
CTF40/32	40	Frost	CC-2V	280	
CTC60/32	60	Clear	C-7A/3	430	
CTF60/32	60	Frost	C-7A/3	430	

#### B10 - E26 - MEDIUM BASE, 130V, 3000 HR., 3.5"L

PART#	WATTS	COL.	FILAMENT	LUMENS	STANDARD
ETC15/32	15	Clear	C-7A	75	
ETC25/32	25	Clear	CC-2V	165	
ETF25/32	25	Frost	CC-2V	165	
ETC40/32	40	Clear	CC-2V	280	
ETF40/32	40	Frost	CC-2V	280	





1		
310		
	-	

Candle - LED DECO	ORATIVI	E LAMF	PS - 12	0V - D	IMMAE	LE		5	SATCO
PART#	WATTS	BASE	COL.	CRI.	AVG. HRS.	FINISH	INITIAL LUMENS	INCAND EQU. (W)	
S8950	2.8	E12	3000	80	25000	CLEAR	165	25	
S8951	4.5	E12	2700	80	25000	CLEAR	300	40	
S8952	4.5	E12	3000	80	25000	CLEAR	300	40	
S8953	4.5	E26	3000	80	25000	CLEAR	300	40	
Approved for totally enclo	sed fixture	s, damp l	ocations,	3yr war	ranty				



G16.5 E12 CANDLE BASE



G16.5 - E12 C	ANDLE BASE	E, 130V, 3000 HR., 3"	L
PART#	WATTS COL.	FILAMENT LUMENS	

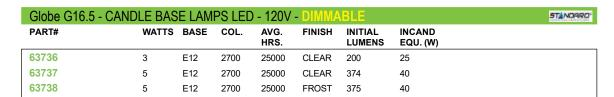
1 7111111	***	OOL.	I ILMINEIT I	COMICIAL	,
					STANDARD
15G16.5CC	15	Clear	C-7A	70	
15G16.5CW	15	White	C-7A	60	
25G16.5/CND/CL	25	Clear	CC-2V	135	
25G16.5/CND/WH	25	White	CC-2V	120	
40G16.5/CND/CL	40	Clear	CC-2V	250	
40G16.5/CND/WH	40	White	CC-2V	230	
60G16.5/CND/CL	60	Clear	CC-2V	440	
60G16.5/CND/WH	60	White	CC-2V	400	

#### G16.5 - E26 MEDIUM BASE, 130V, 3000 HR., 3"L

PART#	WATTS	COL.	FILAMENT	LUMENS STANORRO
25G16.5/MED/CL	25	Clear	CC-2V	135
25G16.5/MED/WH	25	White	CC-2V	120
40G16.5/MED/CL	40	Clear	CC-2V	250
40G16.5/MED/WH	40	White	CC-2V	230

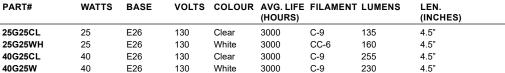
ST\_NORRO\*







G25 - E26	MEDIUM BA	ASE (3-1	/8"Dia)
PART#	WATTS	BASE	VOL





Globe G25 (E26)

Lighting

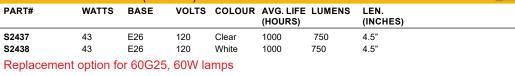
Globe - LED G	TYPE E26 B	ASE LA	AMPS -	120V -	DIMMAB	LE		%SATCO	5TANDARD
PART#	WATTS	BASE	COL.	AVG. HRS.	FINISH	INITIAL LUMENS	INCAND EQU. (W)		
S9200	6	E26	2700	25000	FROST	450	40-60		
S9201	6	E26	3000	25000	FROST	470	40-60		
S9202	6	E26	4000	25000	FROST	490	40-60		
S9203	6	E26	5000	25000	FROST	510	40-60		



## type G. lamp exchangers



## G25 - E26 MEDIUM BASE (3-1/8"Dia) - HALOGEN





G30 - E26 N	MEDIUM BA	ASE (3-3	/4"Dia)						STANDARD
PART#	WATTS	BASE	VOLTS	COLOUR	AVG. LIFE (HOURS)	FILAMENT	LUMENS	LEN. (INCHES)	
25G30CL	25	E26	130	Clear	3000	C-9	115	5.4"	
25G30WH	25	E26	130	White	3000	C-9	100	5.4"	
40G30CL	40	E26	130	Clear	3000	C-9	230	5.4"	
40G30W	40	E26	130	White	3000	C-9	215	5.4"	



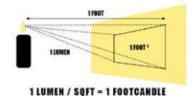
G40 - E26 N	G40 - E26 MEDIUM BASE (5"Dia)										
PART#	WATTS	BASE	VOLTS	COLOUR	AVG. LIFE (HOURS)	FILAMENT	LUMENS	LEN. (INCHES)			
40G40CL	40	E26	130	Clear	3000	C-9	230	6.9"			
40G40W	40	E26	130	White	3000	C-9	215	6.9"			
60G40CL	60	E26	130	Clear	3000	C-9	465	6.9"			
60G40W	60	E26	130	White	3000	C-9	365	6.9"			



## What Are Lumens?

Lumens measure the total amount of visible light emitted. It's the physical count of how much light you get from a lamp. This is why lumens are more important than wattage.

#### **FOOTCANDLE**



#### Lamp Exchangers

## New!



#### 3 Piece 46710AG 10'

#### 4 Piece 46716AG 16'

Extension Pole. Constructed of lightweight fluted aluminum to reduce user fatigue.



#### S70-3001

Light Bulb Changer removes and installs PAR type lamps. Simply attach the suction cup to the center of the bulb, unscrew the bulb and remove it from the socket. 3-1/4" width. Extension poles sold separate.



#### S70-3002

Light Bulb Changer removes and installs R type lamps. Simply attach the suction cup to the center of the bulb, unscrew the bulb and remove it from the socket. 2-1/2" width. Extension poles sold separate.



#### S70-0101

Bulb Changer assists in removing and installing A or PS shaped incandescent lamps. Simply push the "fingers" of the changer over the center of the bulb until it is grasped properly. Unscrew the bulb and remove it from the socket. Extension poles sold separate.





R16 - E26 MEDIUM BASE (1-7/8"Dia)											
PART#	WATTS	BASE	VOLTS	COLOUR	BEAM	AVG. LIFE (HOURS)	FILAMENT	LUMENS	LEN. (INCHES)		
40R16/FL/RP	40	E26	120	Soft Wh.	FLOOD	1000	CC-6	472	3.5"		
60R16/E/SW	60	E26	130	Soft Wh.	FLOOD	1000	CC-6	730	3.5"		



R20 - E26 MEDIUM BASE (2-1/2"Dia)										
PART#	WATTS	BASE	VOLTS	COLOUR	BEAM	AVG. LIFE (HOURS)	FILAMENT	LUMENS	LEN. (INCHES)	
30R20/FL 45R20/FL	30 45	E26 E26	130 130	Frost Frost	FLOOD FLOOD	5000 5000	C-9 CC-6	135 225	3.9" 3.9"	



LED R20 FLOOD - MED DIMMABLE											
PART#	DESCRIPTION	WATTS	BASE	COLOUR	CRI	AVG. HRS.	INITIAL LUMENS	INCAND EQU. (W)			
S9630	R20 Flood	6.5	E26	2700	80	25000	525	50			
S9631	R20 Flood	6.5	E26	3000	80	25000	525	50			
S9632	R20 Flood	6.5	E26	4000	80	25000	525	50			



BR30 (3-3/4"Dia)										
PART#	WATTS	BASE	VOLTS	COLOUR	BEAM	AVG. LIFE (HOURS)	FILAMENT	LUMENS	LEN. (INCHES)	
65BR30/FL55	65	E26	130	Clear	FLOOD	5000	CC-6	470	5.1"	



LED BR30	LED BR30 - 120V - DIMMABLE											
PART#	DESCRIPTION	WATTS	BASE	COLOUR	CRI	AVG. HRS.	INITIAL LUMENS	INCAND EQU. (W)				
S9620	BR30 Flood	9.5	E26	2700	80	25000	750	65				
S9621	BR30 Flood	9.5	E26	3000	80	25000	750	65				
S9622	BR30 Flood	9.5	E26	4000	80	25000	750	65				
S9623	BR30 Flood	9.5	E26	5000	80	25000	750	65				



BR40 (4-3/4"Dia)											
PART#	WATTS	BASE	VOLTS	COLOUR	BEAM	AVG. LIFE (HOURS)	FILAMENT	LUMENS	LEN. (INCHES)		
65BR40FL/ES	65	E26	130	Clear	FLOOD	5000	CC-6	470	6.6"		



LED BR40	LED BR40 - 120V - DIMMABLE										
PART#	DESCRIPTION	WATTS	BASE	COLOUR	CRI	AVG. LIFE (HOURS)	INITIAL LUMENS	INCAND. EQUIV.(W)			
S9639 S9640 S9641	BR40 BR40 BR40	16.5 16.5 16.5	E26 E26 E26	3000 4000 5000	80 80 80	25000 25000 25000	1200 1200 1200	85 85 85			



PART#	WATTS	BASE	VOLTS	COLOUR	AVG. LIFE (HOURS)	FILAMENT	LUMENS	LEN. (INCHES)	
R40/BR40									
125BR40/10	125	E26	120	Clear	5000	C-9	1200	6.6"	
250BR40HCL	250	E26	120	Clear	5000	C-9	2400	6.6"	
250R40/10	250	E26	120	Red	5000	C-9	N/A	6.6"	
375R40/IR/CL	375	E26skt	120	Clear	5000	C11-3	N/A	7.6"	





## plug-in . magnetic ballast

#### PLUG-IN FLUORESCENT LAMPS FOR **MAGNETIC BALLAST FIXTURES**

Plug-in lamps provide even light distribution and stay brighter longer

**Features** 

• 2 pin designation

• Starting temperature: -26 °C / -14 °F

with a life of 12 000 hours. They are ideal for interior lighting. **Benefits** 

• Save on maintenance cost

**Applications** 

 Recessed cans • Wall + Ceiling Fixtures

Longe 12,00	<sub>er</sub> Life 10 hrs.
U	E. James
G23	GX23

MAGNETIC	BALLAST -	2 PIN -	TWIN T	UBE						ST_NDRRD
PART#	SHAPE	BASE	WATTS	INCAN EQU.	VOLTS	COLOUR	AVG. LIFE (HOURS)	INITAL LUMENS	M.O.L. (INCHES)	
CF5DS/827	TWIN TUBE	G23	5	25W	120	2700	12000	250	4.1	
CF5DS/841	TWIN TUBE	G23	5	25W	120	4100	12000	250	4.1	
CF7DS/827	TWIN TUBE	G23	7	30W	120	2700	12000	400	5.3	
CF7DS/835	TWIN TUBE	G23	7	30W	120	3500	12000	400	5.3	
CF7DS/841	TWIN TUBE	G23	7	30W	120	4100	12000	400	5.3	
CF9DS/827	TWIN TUBE	G23	9	40W	120	2700	12000	600	6.5	
CF9DS/835	TWIN TUBE	G23	9	40W	120	3500	12000	600	6.5	
CF9DS/841	TWIN TUBE	G23	9	40W	120	4100	12000	600	6.5	
CF9DS/850	TWIN TUBE	G23	9	40W	120	5000	12000	600	6.5	
CF13DS/827	TWIN TUBE	GX23	13	60W	120	2700	12000	900	7.1	
CF13DS/830	TWIN TUBE	GX23	13	60W	120	3000	12000	900	7.1	
CF13DS/835	TWIN TUBE	GX23	13	60W	120	3500	12000	900	7.1	
CF13DS/841	TWIN TUBE	GX23	13	60W	120	4100	12000	900	7.1	
CF13DS/850	TWIN TUBE	GX23	13	60W	120	5000	12000	900	7.1	



LED MAGNE	TIC BALLAS	ST-2PIN	N-VERTOR	HORZ	<b>OPERATION</b>	I - 50,000HR - NON DIMMABLE 7-3/32" MOL	ST_NDARD
PART#	WATTS	BASE	COLOUR	CRI	INITIAL	FLUOR.	
					LUMENS	EQUIV.(W)	
65366	6	GX23	2700	83	525	13	
65367	6	GX23	4000	83	550	13	



LED MAGNET	FIC BALLAS	ST-2PIN	N-HORIZON	ITAL OF	PERATION - :	50,000HR - NON DIMMABLE 5-1/2" MOL	5T NORRO
PART#	WATTS	BASE	COLOUR	CRI	INITIAL LUMENS	FLUOR. EQUIV.(W)	
65371	6	GX23	2700	83	500	13	
65372	6	GX23	4000	83	525	13	









MAGNETIC BA	MAGNETIC BALLAST 2-PIN - DOUBLE TUBE												
PART#	SHAPE	BASE	WATTS	INCAN EQU.	VOLTS	COLOUR	AVG. LIFE (HOURS)	INITAL LUMENS	M.O.L. (INCHES)				
CF9DD/827	DBL TUBE	G23-2	9	40W	120	2700	12000	600	4.3				
CF9DD/841	DBL TUBE	G23-2	9	40W	120	4100	12000	600	4.3				
CF13DD/827	DBL TUBE	GX23-2	13	60W	120	2700	12000	900	4.7				
CF13DD/830	DBL TUBE	GX23-2	13	60W	120	3000	12000	900	4.7				
CF13DD/835	DBL TUBE	GX23-2	13	60W	120	3500	12000	900	4.7				
CF13DD/841	DBL TUBE	GX23-2	13	60W	120	4100	12000	900	4.7				
CF18DD/827	DBL TUBE	G24D-2	18	75W	120	2700	12000	1200	6.0				
CF18DD/835	DBL TUBE	G24D-2	18	75W	120	3500	12000	1200	6.0				
CF18DD/841	DBL TUBE	G24D-2	18	75W	120	4100	12000	1200	6.0				
CF26DD/827	DBL TUBE	G24D-3	26	100W	120	2700	12000	1800	6.8				
CF26DD/835	DBL TUBE	G24D-3	26	100W	120	3500	12000	1800	6.8				
CF26DD/841	DBL TUBE	G24D-3	26	100W	120	4100	12000	1800	6.8				



Magnetic ballast lamps have 2 pins and electronic have 4 pins. Check before ordering!



## plug-in . magnetic ballast . electronic ballast



LED MAGN	ETIC BALL	LED MAGNETIC BALLAST - 2 PIN - HORIZONTAL OPERATION  ART# WATTS BASE COLOUR CRI AVG. LIFE INITIAL FLUOR.											
PART#	WATTS	BASE	COLOUR	CRI	AVG. LIFE (HOURS)	INITIAL LUMENS	FLUOR. EQUIV.(W)						
S9854	9	G24D	3000	82	50000	850	26						
S9855	9	G24D	3500	82	50000	850	26						
S9856	9	G24D	4000	82	50000	900	26						
S9857	9	G24D	5000	82	50000	900	26						



LED MAGN	LED MAGNETIC BALLAST - 2 PIN - VERTICAL OPERATION PART# WATTS BASE COLOUR CRI AVG.LIFE INITIAL FLUOR.											
PART#	WATTS	BASE	COLOUR	CRI	AVG. LIFE (HOURS)	INITIAL LUMENS	FLUOR. EQUIV.(W)					
S9862	9	G24D	3000	82	50000	850	26					
S9863	9	G24D	3500	82	50000	850	26					
S9864	9	G24D	4000	82	50000	900	26					
S9865	9	G24D	5000	82	50000	900	26					



Plug-in lamps provide even light distribution and stay brighter longer with a life of up to 12 000 hours. They are ideal for interior lighting.

#### **Features**

4 pin designation

• Starting temperature: -26 °C / -14 °F

#### **Benefits**

· Save on maintenance cost

#### **Applications**

- Recessed cans
- Wall + Ceiling Fixtures





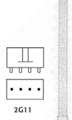
ELECTRONIC BALLAST - 4-PIN - TWIN TUBE											
PART#	SHAPE	BASE	WATTS	INCAN EQU.	VOLTS	COLOUR	AVG. LIFE (HOURS)	INITAL LUMENS	M.O.L. (INCHES)		
CF13DS/E/827 CF13DS/E/830 CF13DS/E/841	T4 T4 T4	2GX7 2GX7 2GX7	13 13 13	60W 60W 60W	120 120 120	2700 3000 4100	12000 12000 12000	900 900 900	6.2" 6.2" 6.2"		





2G11

ELECTRONIC BALLAST 4-PIN - TWIN TUBE LONG										ST_NORRO
PART#	SHAPE	BASE	WATTS	INCAN EQU.	VOLTS	COLOUR	AVG. LIFE (HOURS)	INITAL LUMENS	M.O.L. (INCHES)	
FT18DL/830	T5	2G11	18	75W	120	3000	12000	1250	9"	
FT18DL/835	T5	2G11	18	75W	120	3500	12000	1250	9"	
FT18DL/841	T5	2G11	18	75W	120	4100	12000	1250	9"	
PL24/35K/L/4P	T5	2G11	24	90W	120	3500	12000	1800	12.9"	
FT24DL/841	T5	2G11	24	90W	120	4100	12000	1800	12.9"	
FT36DL/830	T5	2G11	36	150W	120	3000	12000	2900	16.6"	
FT36DL/835	T5	2G11	36	150W	120	3500	12000	2900	16.6"	
FT36DL/841	T5	2G11	36	150W	120	4100	12000	2900	16.6"	
FT40DL/830/RS	*T5	2G11	40	175W	120	3000	12000	3150	22.6"	
FT40DL/835/RS	*T5	2G11	40	175W	120	3500	12000	3150	22.6"	
FT40DL/841/RS	*T5	2G11	40	175W	120	4100	12000	3150	22.6"	
FT55DL/830	T5	2G11	55	300W	120	3000	20000	4800	21.1"	
FT55DL/835	T5	2G11	55	300W	120	3500	12000	4800	21.1"	
FT55DL/841	T5	2G11	55	300W	120	4100	12000	4800	21.1"	
*RS models for rap	id start									



LED High Lumen CFL FT40DL (PL-L) Replacement Lamps. Damp Location - Instant On									STANDARD
PART#	SHAPE	BASE	WATTS	COLOUR	CRI	AVG. LIFE (HOURS)	INITAL LUMENS	M.O.L. (INCHES)	
S9730	T5	2G11	23	3500	82	50000	2600	22.5"	
S9951	T5	2G11	23	4000	82	50000	2800	22.5"	

No re-wiring, electronic ballast dependent





## plug-in . electronic ballast



	ELECTRONIC	BALLAS	ST 4-PIN	- DOUB	LE TWIN 7	TUBE	STAN	ORRO ALL M	ODELS ARE	82 CRI RATED
٦.	PART#	SHAPE	BASE	WATTS	INCAN EQU.	VOLTS	COLOUR	AVG. LIFE (HOURS)	INITAL LUMENS	M.O.L. (INCHES)
	CF13DD/E/827	T4	G24Q-1	13	60W	120	2700	12000	900	5.2"
	CF13DD/E/830	T4	G24Q-1	13	60W	120	3000	12000	900	5.2"
	CF13DD/E/835	T4	G24Q-1	13	60W	120	3500	12000	900	5.2"
	CF13DD/E/841	T4	G24Q-1	13	60W	120	4100	12000	900	5.2"
	CF18DD/E/827	T4	G24Q-2	18	75W	120	2700	12000	1200	5.8"
	CF18DD/E/830	T4	G24Q-2	18	75W	120	3000	12000	1200	5.8"
	CF18DD/E/835	T4	G24Q-2	18	75W	120	3500	12000	1200	5.8"
	CF18DD/E/841	T4	G24Q-2	18	75W	120	4100	12000	1200	5.8"
	CF26DD/E/827	T4	G24Q-3	26	100W	120	2700	12000	1800	6.5"
	CF26DD/E/830	T4	G24Q-3	26	100W	120	3000	12000	1800	6.5"
	CF26DD/E/835	T4	G24Q-3	26	100W	120	3500	12000	1800	6.5"
	CF26DD/E/841	T4	G24Q-3	26	100W	120	4100	12000	1800	6.5"



LED ELEC	SATCO"							
PART#	WATTS	BASE	COLOUR	CRI	AVG. LIFE (HOURS)	INITIAL LUMENS	FLUOR. EQUIV.(W)	
S9850	9	G24Q	3000	82	50000	850	26	
S9851	9	G24Q	3500	82	50000	850	26	
S29852	9	G24Q	4000	82	50000	900	26	
S9853	9	G24Q	5000	82	50000	900	26	



LED ELEC	SATCO'							
PART#	WATTS	BASE	COLOUR	CRI	AVG. LIFE (HOURS)	INITIAL LUMENS	FLUOR. EQUIV.(W)	
S29858	9	G24Q	3000	82	50000	850	26	
S9859	9	G24Q	3500	82	50000	850	26	
S9860	9	G24Q	4000	82	50000	900	26	
S9861	9	G24Q	5000	82	50000	900	26	



GX24Q-3

GX24Q-4

ELECTRONIC BALLAST 4-PIN - TRIPLE TWIN TUBE										STANDARD.	
	PART#	SHAPE	BASE	WATTS	INCAN EQU.	VOLTS	COLOUR	AVG. LIFE (HOURS)	INITAL LUMENS	M.O.L. (INCHES)	
	CF26DT/E/IN/835	T4	GX24Q-3	26	100W	120	3500	12000	1800	5.2"	
	CF26DT/E/IN/841	T4	GX24Q-3	26	100W	120	4100	12000	1800	5.2"	
	CF32DT/E/IN/835	T4	GX24Q-3	32	140W	120	3500	12000	2400	5.8"	
	CF32DT/E/IN/841	T4	GX24Q-3	32	140W	120	4100	12000	2400	5.8"	
2	CF42DT/E/IN/830	T4	GX24Q-4	42	170W	120	3000	12000	3200	6.5"	
Ĭ	CF42DT/E/IN/835	T4	GX24Q-4	42	170W	120	3500	12000	3200	6.5"	
1	CF42DT/E/IN/841	T4	GX24Q-4	42	170W	120	4100	12000	3200	6.5"	

# Did you know?

NEW LED versions last 4x as long as traditional CFLs Make the switch today!

**Contact AMRE for an on-site audit!** 



## electronic. magnetic



#### T5 - ELECTRONIC LINEAR FLUORESCENT BALLASTS - Program Start

PART#	LAMP	LAMP TYPE	VOLTS
E221T5PS120-277/N	1 or 2	F21T5, F14T5	120-277
E224T5PS120-277/N	1 or 2	F24T5	120-277
E22835T5120-277	1 or 2	F28T5, F35T5	120-277
E22835T5-347	1 or 2	F28T5, F35T5	347

#### T5 Extreme Temperature Ballast.

XTRM = work in extreme temperatures. -30°C to +90°C. Good for warehouse, parking lots, hot or cold environments.

E454T5PS120-277	1 to 4	F54T5, PLL55W, F39T5, PLL50W	120-277
E454T5PS347/XTRM	1 to 4	F54T5, PLL55W, F39T5, PLL50W	347



#### T8 - ELECTRONIC LINEAR FLUORESCENT BALLASTS - Instant Start

PART#	LAMP	LAMP TYPE	VOLTS
E132PI120L	1	F17T8, F25T8, F32T8	120
E232PI120G01	1 or 2	F17T8, F32T8, F25T8, F40T8(10nly), LED18T8, LED22T8	120
E232Pl347G01	1 or 2	F17T8, F32T8, F25T8, F32T8ES, F40T8(1only)	347
E332T8IS120  Best	2 or 3	F32T8, F25T8, F17T8, F32T8ES, F40T8(2only)	120
E332Pl347G01	2 or 3	F17T8, F32T8, F25T8, F32T8ES, F40T8(2only)	347
E432PI120G11	1 to 4	F17T8, F32T8, F25T8, F32T8ES, F40T8(3only), LED18T8, LED22T8	120
E432PI347G01	1 to 4	F17T8, F32T8, F25T8, F32T8ES, F40T8(3only), LED18T8, LED22T8	347



#### T8 - 8 FT LAMP BALLASTS (\* Extreme temperature ballast)

PART#	LAMP	LAMP TYPE	VOLTS	BALLAST TYPE
E296T8IS120/N	1 or 2	F40T8, F72T8, F96T8/ES, F96T8	120	Instant Start
E296FOPI347G01	1 or 2	F40T8, F72T8, F96T8/ES, F96T8	347	Instant Start
E296T8PRS120/N/HO*	1 or 2	F48T8HO, F60T8HO, F72T8HO, F96T8HO	120-277	Program Start
E296T8PRS347/N/HO*	1 or 2	F48T8HO, F60T8HO, F75T8HO, F96T8HO	347	Program Start



#### T12 - ELECTRONIC (Replaces old NLA magnetic ballasts)

Ī	PART#	LAMP	LAMP TYPE	VOLTS	SBALLAST TYPE
7	E240SR120G01	1 or 2	F40T12, F34T12, F30T12, F40T12 (25W shop light)	120	Rapid Start
	E240SR347G01	1 or 2	F40T12, F34T12, F30T12	347	Pro Rapid
1	E296PI120G11	1 or 2	F96T12, F96T12/ES, F72T12, F84T12, F60T12, F48T12 ×2 F48T12/ES ×2	120	Instant Start
	E296T12IS347/N	1 or 2	F96T12, F72T12, F96T12/ES, F84T12, F64T12, F60T12, F48T12	347	Instant Start
	E296T12PRS120/HO	1 or 2	F96T12HO, F96T12HO/ES, F72T12HO x2, F60T12HO x2, F48T12HO x2	120	Rapid Start
	E296T12PRS347/N/HC	1 or 2	F96T12HO, F96T12HO/ES, F72T12HO x2, F60T12HO x2, F48T12HO x2	347	Pro Rapid

# **Convert from fluorescent to LED tubes!**

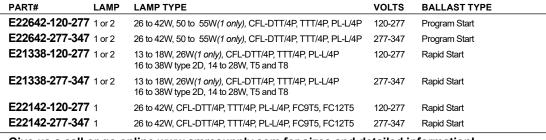


## sign . cfl . compact . HID . linear

TIRED OF GUESSING WHICH MODEL OF CFL BALLAST YOU NEED? High Power Factor . Flicker Free . Auto Restart All lighting applications and inventory requirements from 120 to 347 volts are covered with FLEXCONNECT's 6 models.







Give us a call or go online www.amresupply.com for sizes and detailed information!



#### COMPACT FLUORESCENT ELECTRONIC BALLAST (Match Box)

PART#	LAMP	LAMP TYPE	VOLTS	BALLAST TYPE
E528-120-SL	1	5 to 28W type 2D, PL, PLT, T5, T8, T12	120	Instant
E528-347-SL	1	5 to 28W type 2D, PL, PLT, T5, T8, T12	347	Instant

Give us a call or go online www.amresupply.com for sizes and detailed information!



#### T9 CIRCLINE PREHEAT CORE & COIL, ENCASED MAGNETIC BALLASTS

PART#	LAMP	LAMP TYPE	DIMENSIONS	VOLTS	BALLAST TYPE
SSN2PWS	1	FC6T9, FC8T9	2.75"L X 1.89"W X 1.42"H	120	PH encased w/socket



#### COMPACT FLUORESCENT MAGNETIC BALLASTS

PART#	LAMP	LAMP TYPE	WATTS	VOLTS	BALLAST TYPE
FP90103	1	PL7-TT/2P, PL9-TT/2P, PL9-DTT/2P (NPF)	7 or 9	120	CFL
SP2RC	1	PL13-TT/2P, PL13-DTT/2P (NPF)	13	120	CFL



#### HIGH INTENSITY DISCHARGE BALLAST (HID)

#### **METAL HALIDE BALLAST**

PART NUMBER	VOLTAGE	WATTS/ANSI	TYPE
BALM0050TCL	120/277/347V 60 Hz	50 Watt (M110)	Core & Coil HX-HPF
BALM0070TCL	120/277/347V 60 Hz	70 Watt (M85/M98)	Core & Coil HX-HPF
BALM0100TCL	120/277/347V 60 Hz	100 Watt (M90)	MH/MV Core & Coil
BALM0150TCL	120/277/347V 60 Hz	150 Watt (M81/M102)	MH/MV Core & Coil
BALM0175TCA	120/277/347V 60 Hz	175 Watt (M57 or H39)	MH/MV Core & Coil
BALM0250TCA	120/277/347V 60 Hz	250 Watt (M58 or H37)	MH/MV Core & Coil
BALM0400TCA	120/277/347V 60 Hz	400 Watt (M59 or H33)	MH/MV Core & Coil

Pulse Start and Post Line ballasts available, special order, call for price and availability



#### HIGH PRESSURE SODIUM

PART NUMBER	VOLTAGE	WATTS/ANSI	TYPE	
BALS0035ACR	120V 60 Hz	35 Watt (S76)	Core & Coil	
BALS0050ACR	120V 60 Hz	50 Watt (S68)	Core & Coil	
BALS0070ACR	120V 60 Hz	70 Watt (S62)	Core & Coil	
BALS0100ACR	120V 60 Hz	100 Watt (S54)	Core & Coil	
BALS0150ACR	120V 60 Hz	150 Watt-55V ARC (S-55)	Core & Coil	



#### HALOGEN TRANSFORMERS - SIGN

The light weight, compact electronic transformers for 12V Halogen lamps offer high efficiency, low installation and running costs. Short circuit protection, overload protection, automatic restart and dimmable



PART#	WATTS	LAMP LENGTH	INPUT VOLTS	OUTPUT VOLTS	TEMP RANGE	
31015STD	60	65L X 35W X 23H	120V	12V	10°C to 40°C	
31016STD	80	90L X 35W X 23H	120V	12V	10°C to 40°C	
31017STD	150	109L X 36W X 29H	120V	12V	10°C to 40°C	



#### **EARTH SAVER T5**

#### Benefits

- Operates on programmed start electronic ballast only, unless otherwise identified
- · High system efficiency
- Low mercury content and TCLP compliant
- Energy savings and reduced maintenance cost
- · High colour consistency
- · Limited 2 year warranty
- · One System extended lamp / ballast warranty

#### System comparison

A typical 400 watt metal halide system uses an average of 460 watts of energy. Replacing this system with a 6 lamp, T5HO 54 watt lamp / ballast combo, reduces the energy consumption to 360 watts, representing an instant savings of 100 watts

#### T5 FLUORESCENT - 0.63 dia.

_	PART#	WATTS	BASE	COLOUR	CRI	AVG. LIFE (HOURS)	INITIAL LUMENS	MEAN LUMENS	NOM. LEN (INCHES)
	F4T5/CW	4	Min Bipin	4100	85	8000	140	130	6
	F6T5/CW	6	Min Bipin	4100	85	8000	280	265	9
7	F6T5/DL	6	Min Bipin	6500	82	8000	240	230	9
	F8T5/CW	8	Min Bipin	4100	85	8000	420	400	12
	F13T5/CW	13	Min Bipin	4100	62	7500	740	695	21
	FP14/830/ECO	14	Min Bipin	3000	85	30000	1350	1280	22
	F14T5/35K/8	14	Min Bipin	3500	85	30000	1350	1280	22
	F14T5/41K/8	14	Min Bipin	4100	85	30000	1350	1280	22
	F21T5/41K	21	Min Bipin	4100	85	30000	2100	2000	34
	F21T5/50K	21	Min Bipin	5000	85	24000	2100	2000	34
	F28T5/30K/8/PS	28	Min Bipin	3000	85	30000	2900	2755	46
	F28T5/35K/8/PS	28	Min Bipin	3500	85	30000	2900	2755	46
	F28T5/41K/8/PS	28	Min Bipin	4100	85	30000	2900	2755	46
	F28T5/50K/8/PS	28	Min Bipin	5000	85	30000	2750	2610	46



#### T5 - HIGH OUTPUT (Sold each, 25/pk)

Min Bipin 4100

Min Bipin 5000

85

30000

30000

13-11101100	IFUI	(Solu e	3011, ZJ/	pr)							THE PERSON NAMED IN
PART#	WATTS	BASE	COLOUR	CRI	AVG. LIFE (HOURS)	INITIAL LUMENS	MEAN LUMENS	NOM. LEN (INCHES)	NOM. DIA (INCHES)	EFFICACY	
F24T5/30K/8/HO	24	Min Bipin	3000	85	30000	2000	1900	22	0.63	83	
F24T5/35K/8/HO	24	Min Bipin	3500	85	30000	2000	1900	22	0.63	83	
F24T5/41K/8/HO	24	Min Bipin	4100	85	30000	2000	1900	22	0.63	83	
F24T5/50K/8/HO	24	Min Bipin	5000	85	30000	1900	1805	22	0.63	83	
F39T5/30K/HO	39	Min Bipin	3000	85	30000	3500	3325	34	0.63	90	
F39T5/35K/HO	39	Min Bipin	3500	85	24000	3500	3325	34	0.63	90	
F39T5/41K/HO	39	Min Bipin	4100	85	30000	3500	3325	34	0.63	90	
F39T5/50K/HO	39	Min Bipin	5000	85	24000	3500	3325	34	0.63	90	
F54T5/30K/HO	54	Min Bipin	3000	85	30000	5000	4750	46	0.63	93	
F54T5/35K/HO	54	Min Bipin	3500	85	30000	5000	4750	46	0.63	93	

5000

5000



F54T5/41K/HO

F54T5/850/HO

T5 - LEI	T5 - LED - 4' Lamps - 50,000hrs (Sold each, 25/pk)												
PART#	WATT	BASE	TEMP	CRI	INITIAL LUMENS	NOM. LEN (INCHES)							
S9912	25	MINI BI-PIN	3500K	82	3300	48							
S9910	25	MINI BI-PIN	4000K	82	3500	48							
S9911	25	MINI BI-PIN	5000K	82	3500	48							

46

46

0.63

0.63

93

93



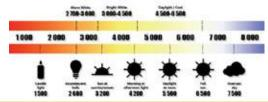
Direct replacement for F54T5 lamps in existing fixtures, no re-wiring required. All glass tube, 5yr warranty, damp location. Ballast bypass version also available

4750

4750

# COLOUR SPECTRUM

# **Colour Temperature**



## linear. T8. lampholders. circline



T5- 5/8" DIAMI	ETER PE	NTRON (	CIRCLIN	IE LAMPS	5 5	NDANO.	DEDICATED PROGRAMMED RAPID START BALLASTS
PART#	WATTS	BULB	CRI	COLOUR TEMP	AVG. LIFE (HOURS)	LUMENS	LEN. (INCHES)
FC9T5/30K/8/PS	22	T5	82	3000	10000	1900	8.66-9.06"
FC12T5/830	40	T5	82	3000	10000	3350	11.54-12.01"
FC12T5/840	40	T5	82	4000	12000	2815	11.54-12.01"







T9 - CIRCLIN	IE - 10	,000 AVG	LIFE HR	S. 1.1	18" DIA. (	operates on	electromagne	etic rapid start ballasts)	ST_NORRO*
PART#	WATT	BASE	COLOUR	CRI	INITIAL LUMENS	MEAN LUMENS	NOM. LEN (INCHES)	EFF.	
FC6T9/CW/RS	20	4-Pin G10q	4100	82	890	710	6.5	45	
FC8T9/CW/RS	22	4-Pin G10q	4100	82	1350	1110	8.25	61	
FC8T9/WW/RS	22	4-Pin G10q	3000	82	1300	995	8.25	55	
FC8T9/DL/RS	22	4-Pin G10q	6500	82	1210	1150	8.25	55	
FC12T9/CW/RS	32	4-Pin G10q	4100	82	2300	1880	12	72	
FC12T9/DL/RS	32	4-Pin G10q	6500	82	2000	1640	12	82	
FC16T9/CW/RS	40	4-Pin G10q	4100	82	2750	2393	16	79	



#### EARTH SAVER T8

#### Benefits

- Direct replacement for conventional 32 watt lamps except where otherwise identified
- Compatible with all T8 electronic ballasts
- Excellent colour rendering
- High system efficiency
- Low mercury content and TCLP compliant
- Energy savings and reduced maintenance cost
- Reduction in lamp-end blackening
- Limited 2 year warranty
- One System extended lamp/ballast warranty

T8 - 17 WA	ATTS - AV	G LIFE HI	RS 2	4000 - 1	NOM.DI	IA 24" NOM. LEN.	5T_NDRRD
PART#	BASE	COLOUR TEMP	CRI	INITIAL LUMENS		EFFICIENCY	
F17T8/30K/8	Med Bipin	3000	85	1400	1330	82	
F17T8/35K/8	Med Bipin	3500	85	1400	1330	82	
F17T8/41K/8	Med Bipin	4100	85	1400	1330	82	

(Sold each, 25/pk)

PART#	BASE	COLOUR TEMP	COLOUR	CRI	INITIAL LUMENS	NOM. LEN (INCHES)	
F14T8/CW	Med Bipin	4100	COOL WHITE	62	685	15"	
F14T8/D	Med Bipin	6500	DAYLIGHT	62	575	15"	
F15T8/CW	Med Bipin	4100	COOL WHITE	62	610	18"	
F15T8/D	Med Bipin	6500	DAYLIGHT	76	800	18"	
F17T8/CW/28	Med Bipin	4100	COOL WHITE	62	1350	28"	
F18T8/CW/K24	Med Bipin	4100	COOL WHITE	62	1225	24"	
F18T8/CW/K26	Med Bipin	4200	COOL WHITE	62	1079	26"	
F18T8/CW/K30	Med Bipin	4100	COOL WHITE	62	1400	30"	

T8 - 25 WA	TTS - AV	G LIFE H	RS 3	6000 HR				STANDARD				
PART# BASE COLOUR CRI INITIAL MEAN NOM.LEN EFFICIENCY TEMP LUMENS LUMENS (INCHES)												
F25T8/30K/8	Med Bipin	3000	85	2150	2040	36	89					
F25T8/35K/8	Med Bipin	3500	85	2150	2040	36	89					
F25T8/41K/8	Med Bipin	4100	85	2150	2040	36	89					

(Sold each, 25/pk)





	(0014 04011, 20/	PI()							
١	T8 - 800 S	SERIES -	32 WATT	S - A	/G LIFE I	HRS 42,0	00 HR.		ST_NDRRO
l	PART#	BASE	COLOUR TEMP	CRI	INITIAL LUMENS	MEAN LUMENS	NOM. LEN (INCHES)	EFFICIENCY	
	F32T8/830	Med Bipin	3000	85	3050	2900	48	92	
	F32T8/835	Med Bipin	3500	85	3050	2900	48	92	
	F32T8/841	Med Bipin	4100	85	3050	2900	48	92	
	F32T8/850	Med Bipin	5000	85	3050	2900	48	92	
	F32T8/865	Med Bipin	6500	85	2950	2800	48	92	

(Sold each, 25/pk)

## **T8** . linear. lamp holders



#### LED Retrofit T8 Linear Lamp - 50,000 hrs. - 1" Nom. Dia. Dimmable (Sold each, 25/case)

PART#	WATT	BASE	COLOUR	CRI	INITIAL LUMENS	NOM. LEN (INCHES)	STINOGRO
65473	9	Med Bipin	4000 8	80	1350	24	
64663	13	Med Bipin	4000	93	1600	36	
65474	13	Med Bipin	3500	80	1800	48	
65475	13	Med Bipin	4000	80	1900	48	
65476	13	Med Bipin	5000	80	2000	48	
65477	15	Med Bipin	3500	80	2000	48	
65478	15	Med Bipin	4000	80	2100	48	
65479	15	Med Bipin	5000	80	2200	48	

(Also Available: Safety Max - shatterproof eliminates flying glass, metal, and mercury/phosphors)

#### T8 - LED -50,000 hrs. - 1" Nom. Dia. 120-277 Volts (Sold each, 10/pk)



LED T8 Lamp direct replacement for T8 with instant or rapid start ballast, no re-wiring required, Instant on to full brightness, 120-277v, 5yr warranty. Also available in 3000, 3500 and 5000K temp.

#### LED FLUORESCENT REPLACEMENT LAMPS

PART#	WATT	BASE	TEMP	CRI	INITIAL LUMENS	NOM. LEN (INCHES)
S9934	11.5	MED BI-PIN	3000K	82	1700	48
S9935	11.5	MED BI-PIN	3500K	82	1700	48
S9936	11.5	MED BI-PIN	4000K	82	1800	48
S9937	11.5	MED BI-PIN	5000K	82	2100	48
S9975	15	MED BI-PIN	3000K	82	2100	48
S9976	15	MED BI-PIN	3500K	82	2100	48
S9977	15	MED BI-PIN	4000K	82	2200	48
S9978	15	MED BI-PIN	5000K	82	2200	48
1						

#### T8 - LED - 2', 3' Lamps - 50,000 hrs (Sold each, 10/pk)

LED FLUORESCENT REPLACEMENT LAMPS PART# WATT BASE NOM. LEN INITIAL LUMENS (INCHES)





						•	-,
2' LED T8							
S9946	8	MED BI-PIN	3000K	82	1200	24	
S9947	8	MED BI-PIN	3500K	82	1200	24	
S9948	8	MED BI-PIN	4000K	82	1250	24	
S9949	8	MED BI-PIN	5000K	82	1250	24	
3' LED T8							
S9990	10.5	MED BI-PIN	3000K	82	1400	36	
S9991	10.5	MED BI-PIN	3500K	82	1400	36	
S9992	10.5	MED BI-PIN	4000K	82	1450	36	
S9993	10.5	MED BI-PIN	5000K	82	1450	36	



For GX23 and GX23-2 Lamp Bases - Rating: 75 Watt 600V Mounting Lamp Base Part# Fig. 7218 Horizontal Snap-In GX23 / GX23-2 6573 Horizontal Screw-Down - 2 hole Α G23 / GX23 7206 Vertical Screw-Down - 4 hole В GX23 / GX23-2 Vertical Snap-In GX23

Most Common versions listed, we have access to over 80 different compact fluorescent lampholders.



**SATCO** 

FS2 10-20 Watts FS4 30-40 Watts FS5 4-8 Watts FS25 18-25 Watts

Fluorescent Starters

2-1/4'

1-11/16"



Shunt for **T8 Retrofits** 

1-11/16



#### 38241

T8 Fluorescent Lampholder, Slide-on, Low Profile with Internal Shunt for T8 Retrofits, 660W/600V



SK1126RW (Old Style) T8/T12 Fluorescent Lampholder, with hardware, 660W/600V

slide on, Standard Profile, Captive Nut, 660W/600V

#### SK1226SW

T8/T12 Fluorescent Lampholder, Low Profile, Captive Nut, 660W/600V

## **SK1126SW**

120

T8/T12 Fluorescent Lampholder,



#### **EARTH SAVER T8 - U BENT**

- Excellent colour rendering
   Low mercury content and TCLP compliant
- Energy savings, reduced maintenance cost
  Limited 2 year warranty\*
- · One System extended lamp / ballast warranty\*



19 - O BEN1 -	31 watts"	1-5/8 spac	ing - 1	dia. 24,000	avg. iite nr	S. (operates on	preheat ballasts)	5T2NORRO
PART#	BASE	COLOUR	CRI	INITIAL LUMENS	MEAN LUMENS	NOM. LEN (INCHES)	EFF.	
FB31T8/35K/8/U1	Med Bipin	3500	82	2750	2600	22.5	89	
FB31T8/41K/8/U1	Med Bipin	4100	82	2750	2600	22.5	89	

(Sold each, 20/pk)



T8 - U BENT - 6" spacing - 1" dia. 20,000 avg. life hrs. (operates on electronic ballasts)													
PART#	WATTS	BASE	COLOUR	CRI	INITIAL LUMENS	MEAN LUMENS	NOM. LEN (INCHES)	EFF.					
FB28T8/35K/U6	28	Med Bipin	3500	85	2550	2330	22.5	88					
FB28T8/41K/U6	28	Med Bipin	4100	85	2550	2330	22.5	88					
FB32T8/30K/U6	32	Med Bipin	3000	85	2800	2220	22.5	80					
FB32T8/35K/U6	32	Med Bipin	3500	85	2800	2220	22.5	80					
FB32T8/41K/U6	32	Med Bipin	4100	85	2800	2220	22.5	80					
FB32T8/50K/U6	32	Med Bipin	5000	86	2800	2220	22.5	80					

(Sold each, 20/pk)



T8 - LED	- 6" U-be	nd Lamps - 50	0,000 hrs	(Sold	each, 12/p	ok)	%SATO	30.
LED FLUO PART#	RESCENT WATT	REPLACEMEN BASE	IT LAMPS TEMP	CRI	INITIAL	NOM. LEN		
U-BEND 6	" LED T8				LUMENS	(INCHES)		
S9994	11.5	MED BI-PIN	3000K	82	1700	22.5		
S9995	11.5	MED BI-PIN	3500K	82	1700	22.5		
S9996	11.5	MED BI-PIN	4000K	82	1800	22.5		
S9997	11.5	MED BI-PIN	5000K	82	1800	22.5		

Direct replacement for linear or U-bend T8 fluorescent lamps in existing fixtures with instant or rapid start ballasts. No rewiring required\*\* Over 40% energy savings vs. standard T8 systems. All glass tube - eliminating the possibility of yellowing. Direct replacement solution allows the fixture to maintain the Original UL and CSA Compliance. Long life-50,000 hours. Instant on to full brightness / no flicker. 2 ft. DLC - listed. U-bend - NSF certified, shatterproof coated. 5 yr. warranty

#### **T12 FLUORESCENT LAMPS**

• Traditional 1-1/2" diameter • Available in preheat or rapid start depending on application • Specialty models available on request

T12 - PREH	T12 - PREHEAT LAMPS (STARTER REQUIRED)												
PART#	WATTS	BASE	COLOUR	COLOUR TEMP	CRI	AVG. LIFE	INITIAL LUMENS	NOM. LEN (INCHES)	NOM. DIA. (INCHES)				
F15T12/CW	15	Med. Bipin	COOL WH.	4200	62	7500	750	18"	1-1/2"				
F20T12CW	20	Med. Bipin	COOL WH.	4200	62	9000	1200	24"	1-1/2"				
F20T12/WW	20	Med. Bipin	WARM WH.	3000	52	9000	1250	24"	1-1/2"				
F20T12/D	20	Med. Bipin	DAYLIGHT	6500	76	9000	1075	24"	1-1/2"				

(Check website for package sizes.)



					-		(	,	r /		
	PART#	WATTS	BASE	COLOUR	COLOUR TEMP	CRI	AVG. LIFE	INITIAL LUMENS	NOM. LEN (INCHES)	NOM. DIA. (INCHES)	
Г	STANDARD LAMPS	S									
ł	F30T12CW/RS	30	Med. Bipin	COOL WH.	4100	62	18000	2250	36"	1-1/2"	
	F30T12/D/RS	30	Med. Bipin	DAYLIGHT	6500	76	18000	1950	36"	1-1/2"	
1	F34T12/CW/ES	40	Med. Bipin	COOL WH.	4100	90	24000	2500	48"	1-1/2"	
	F40/DX	40	Med. Bipin	DAYLIGHT	6500	90	24000	2250	48"	1-1/2"	
	F34CW/SS1160	40	Med. Bipin	COOL WH.	4100	62	20000	3070	1160mm	38.1mm	

**Important!** 

T12 - SUPER SAVER & STANDARD LAMPS - RAPID START (Sold each, 30/pk)

Some lamps, due to provincial legislation, may not be available for sale in all provinces. Contact your *Amre Representative* for more information.



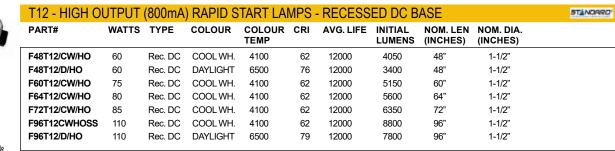


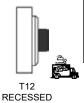
T12 - SLIM L	INE INS	TANT STA	ART (SUPI	ER SAVE	R LA	MPS) - SI	NGLE PI	N BASE (	Sold each,	15/pk)	ST_ND9RD
PART#	WATTS	TYPE	COLOUR	COLOUR TEMP	CRI	AVG. LIFE		NOM. LEN (INCHES)	NOM. DIA. (INCHES)	PKG	
F96T12/CW/SS F96T12/DX	75 75	Ü	COOL WH.		89 84	12000 12000	5000 4500	96" 96"	1-1/2" 1-1/2"	15 15	



T12

RECESSED







T12 - U BENT - 6" spacing (Sold each, 12/pk)											
PART#	WATTS	BASE	COLOUR TEMP	COLOUR	CRI	AVG. LIFE	INITIAL LUMENS	NOM. LEN (INCHES)	NOM. DIA. (INCHES)		
FB34T12/CW/U6	40	Med. Bipin	COOL WH.	4100	90	24000	2500	22.5	1-1/2"		



#### **Great NEW design!**

- Quality Glass casing
- Metal traditional ends
  - 360° Beam angle



40% Brighter and uses

40% LESS energy than T8's!



#### MINI HALOGEN LAMPS

Available in a variety of base sizes and shapes for designated applications

Features

6V to 130V

Bright crisp white light
 Some models equipped with UV stop quartz

#### GY6.35 - JCD Bipin - 120 VOLTS, 6.35mm, pin to pin, clear AVG. INITIAL NOM. LEN PART# WATTS BASE LIFE LUMENS (INCHES) JCD120V20W/G2 GY6.35 2000 180 JCD120V35W/G2 GY6.35 2000 380 2.09 JCD120V50W/G2 50 GY6.35 2000 600 2.09 JCD120V75W/G2 75 GY6.35 2000 1050 1.93 JCD120V/100W/G2 100 GY6.35 2000 1500 2.76

PART#	WATTS	BASE	AVG. LIFE		NOM. LEN (INCHES)						
10T3Q/BL	10	G4	2000	130	1.30						
20T3Q/BL	20	G4	5000	300	1.30						
50T4Q/BL	50	GY6.35	4000	900	1.73						
Also available: JC – EYE - PREMIUM - higher quality . long life . precise beam . constant crisp white light											

PART#	WATTS	BASE			NOM. LEN (INCHES)	
JCD120V20W/G8	20	G8	2000	200	1.81	
JCD120V35W/G8	35	G8	2000	380	1.81	
JCD120V50W/G8	50	G8	2000	600	1.81	
JCD120V75W/G8	75	GY8	2000	1300	1.88	
JCD120V/100W/G8	100	GY8	2000	1900	1.88	

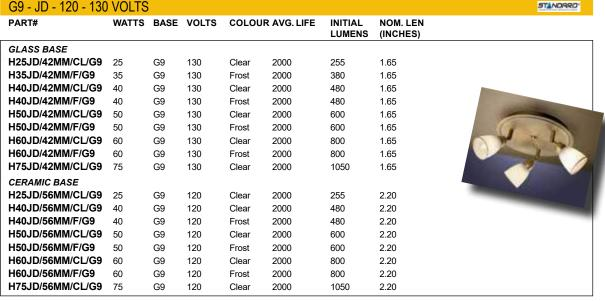


LED JO	LED JC G4 - 12V													
PART#	WATTS	BASE	COLOUR	MOL	AVG. HRS.	INITIAL LUMENS	HALOGEN EQU. (W)							
S9542	1.6	G4	3000	1-7/16"	25000	200	18							
S9543	1.6	G4	5000	1-7/16"	25000	200	18							



LED JC G6.35 - 12V - DIMMABLE											
PART#	WATTS	BASE	COLOUR	CRI	AVG. LIFE (HOURS)	INITIAL LUMENS					
S9544	3	G6.35	3000	80	25000	300					
S9545	3	G6.35	5000	80	25000	300					





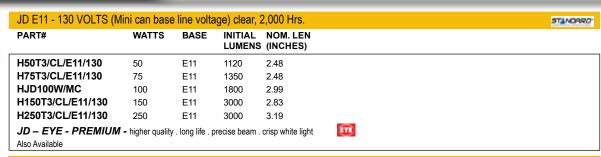


LED JD G9 - 120V, DIMMABLE													
PART#	DESCRIPTION	WATTS	BASE	COLOUR	MOL	AVG. HRS.	INITIAL LUMENS	HALOGEN EQU. (W)					
63444	LED/G9/3.5W/27K/STD	3.5	G9	2700	1-7/8"	30000	225	18	PR				
63445	LED/G9/3.5W/30K/STD	3.5	G9	3000	1-7/8"	30000	225	18					
63446	LED/G9/3.5W/40K/STD	3.5	G9	4000	1-7/8"	30000	245	18	FLOW				





## mini. T3. MR16. GU10





T3 - REG. VOLTAGE	<b></b>								STANDARD*
PART#	WATTS	BASE	VOLTS	COLOUR	AVG. LIFE	INITIAL LUMENS	NOM. LEN (INCHES)	NOM. LEN (MM)	
HJ75W/S/130V	75	R7S	130	Clear	2000	792	3.11	79	
H100T3/79MM	100	R7S	130	Clear	2000	1300	3.11	79	
H100T3/119MM	100	R7S	130	Clear	2000	1300	4.69	119	
H150T3/79MM	150	R7S	130	Clear	2000	2400	3.11	79	
H150T3/119MM	150	R7S	130	Clear	2000	1800	4.69	119	
H200T3/79MM	200	R7S	130	Clear	2000	3400	3.11	79	
H200T3/119MM	200	R7S	130	Clear	2000	3400	4.69	119	
H300T3/119MM	300	R7S	130	Clear	2000	5950	4.69	119	
H500T3/119MM	500	R7S	130	Clear	2000	10500	4.69	119	
<b>EYE - PREMIUM -</b> high	er quality . I	ong life . p	recise bea	m . constant	crisp white light	also available	9.		



LED R7S - 120V, T3 Replacements (Non-Dimmable)												
PART#	DESCRIPTION	WATTS	BASE	COLOUR	MOL	AVG. HRS.	INITIAL LUMENS	HALOGEN EQU. (W)				
64466	R75, 78mm	5	R7S	3,000	78 mm	15,000	450	50				
64467	R75, 118mm	8	R7S	3,000	118 mm	15,000	650	100				

#### ES16/MR16 - GU10

- · Lamps can be dimmed without the need for special dimmers
- Aluminized reflector keeps fixtures cool

- No fixture design constraints
- "Twist-lock" base

H50GU10/CG/UFR

50

GU10

130

Frost

- Do not require transformers
- Many models with UV stop quartz



The frosted lens on the ICE lamp series provide soft no glare illumination, eliminating dark lines and shadows.







**UNI-FROST** 

PART#	WATTS	BASE	VOLTS	COLOUR	R BEAM ANGLE <sup>0</sup>	AVG. LIFE	INITIAL LUMENS	NOM. LEN (INCHES)	
S3500	20	GU10	120	Clear	36	2000	120	2.17	%SATCO
S3501	35	GU10	120	Clear	36	2000	280	2.17	<b>#SATCO</b>
S3502	50	GU10	120	Clear	36	2000	500	2.17	#SATCO
H20GU10/NFL/CG	20	GU10	120	Clear	25	2500	120	2.17	
H35GU10/NFL/CG	35	GU10	120	Clear	25	2500	280	2.17	
H50GU10/NFL/130	50	GU10	130	Clear	25	3000	375	2.17	
GU10 - ICE - frosted le	ens . soft n	o glare il	lumination	. eliminate:	s dark lines	and shadows	s. ICE		
H20GU10/CG/ICE	20	GU10	120	Frost	40	2500	130	2.17	
H35GU10/CG/ICE	35	GU10	120	Frost	40	2500	280	2.17	
H50GU10/CG/ICE	50	GU10	130	Frost	40	3000	375	2.17	
GU10 - UNI-FROST	fully frost	ed reflec	tor . spills l	ight in all d	irections . u	sed in glass p	pendants and	d track heads	
H35GU10/CG/UFR	35	GU10	120	Frost		2500	300	2.17	



PART#		WATTS	BASE	COLOUR	CRI	AVG.	INITIAL	BEAM	HALOGEN	
FARI#		WAIIS	BASE	COLOUR	CKI	HRS.	LUMENS		EQU. (W)	
64634	E. Jumo	7	GU10	3000	84	25000	563	25	50	
64636	C. PHILID	7	GU10	3000	84	25000	553	38	50	
S9384		6.5	GU10	4000	80	25000	500	40	50	
S9385		6.5	GU10	5000	80	25000	500	40	50	LECT

3000

390

2.17



#### **MR16**

- Available in 12 volts and 120 volts
- · With or without a cover glass.
- · Also with specialty glass

#### **Features**

- High quality white light
- Long life
- Beam angle offered: 13° 38°
- Available in specialty EYE and Coloured back, extra long life and Coloured glass





MR16 - E26 BASE (COVER GLASS)											
PART#	WATTS	BASE	VOLTS	COLOUR	R BEAM ANGLE <sup>o</sup>	AVG. LIFE	INITIAL LUMENS	NOM. LEN (INCHES)			
H35MR16/FL/E26	35	E26	120	Clear	38	2000	240	2.17			
H50MR16/FL/E26	50	E26	120	Clear	38	2000	420	2.17			



LED MR16 - E26 BASE - 120V - DIMMABLE										
PART#	DESCRIPTION	WATTS	BASE	COL.	CRI	AVG. HRS.	INITIAL LUMENS	BEAM ANGLE	HALOGEN EQU. (W)	
63854	MR16 FL	7	E26	3000	80	30000	500	38	50	



MR16 - 12 VOLTS									STANDARD*
PART#	WATTS	BASE	VOLTS	COLOUR	BEAM ANGLE <sup>o</sup>	AVG. LIFE	INITIAL LUMENS	NOM. LEN (INCHES)	
(COVER GLASS 12V)									
20MR16FL	20	GX5.3	12	Clear	38	4000	260	1.78	
35MR16FL	35	GX5.3	12	Clear	38	4000	530	1.78	
50MR16FL	50	GX5.3	12	Clear	38	4000	850	1.78	
(OPEN 12 V)									
H20MR16FL/12V	20	GX5.3	12	Clear	36	4000	260	1.78	
H35MR16FL/12V	35	GX5.3	12	Clear	38	4000	530	1.78	
H50MR16FL/12V	50	GX5.3	12	Clear	38	4000	850	1.78	
JR1502	50	GX5.3	12	Clear	24	4000	850	1.78	





PART#	WATTS	BASE	COLOUR	CRI	AVG. HRS.	INITIAL LUMENS	BEAM ANGLE	HALOGEN EQU. (W)	
63605 E-LUME	7	GU5.3	3000	80	40000	520	25	50	
63606	7	GU5.3	3000	80	40000	520	40	50	
S9491	6.5	GU5.3	3000	80	25000	500	25	50	
S9493	6.5	GU5.3	4000	80	25000	500	25	50	
S9494	6.5	GU5.3	5000	80	25000	500	25	50	PICK
S9496	6.5	GU5.3	3000	80	25000	500	40	50	
S9498	6.5	GU5.3	4000	80	25000	500	40	50	
S9499	6.5	GU5.3	5000	80	25000	500	40	50	

# What is CRI?

Colour Rendering Index (CRI) is a measure of a light's ability to show object colours realistically or naturally.

CRI Between 0 to 70 - alter our colour perception CRI Between 70 to 90 - display colours satisfactory CRI Between 90 to 100 - display colours more true to life









#### **PAR HALOGEN LAMPS**



PAR16 (1-3/4"Dia)										ST_NDRRD*
PART#	WATTS	BASE	VOLTS	COLOUR	BEAM	BEAM ANGLE <sup>0</sup>	AVG. LIFE		NOM. LEN (INCHES)	
60PAR16/CAP/NFL30	60	E26	130	Clear	N. FLOOD	30	2500	650	3.23	



LED PAR16 - 1	20V - DIMMABLE								SSATCO"
PART#	DESCRIPTION	WATT	S BASE	COL.	CRI	AVG. HRS.	INITIAL LUMENS	BEAM ANGLE	HALOGEN EQU. (W)
S9388	PAR16	6.5	E26	3000	80	25000	520	40	60
S9389	PAR16	6.5	E26	5000	80	25000	520	40	60



PAR20 (2-1/2"Dia)										STANDAR
PART#	WATTS	BASE	VOLTS	COLOUR	BEAM	BEAM ANGLE <sup>0</sup>	AVG. LIFE		NOM. LEN (INCHES)	
35PAR20CAPNF	35	E26	130	Clear	N. FLOOD	28	5000	235	3.12	
50PAR20/CAP/NFL30	50	E26	130	Clear	N. FLOOD	28	5000	410	3.27	
Colour models also a	available	on req	uest.							

## Same look and feel as traditional PAR lamps!



LED PAR2	20 - 120V - DIMI	MABLE -	SILVER	R BACK - A	WG LI	FE: 25,000			SATCO"
PART#	DESCRIPTION	WATTS	BASE	COLOUR	CRI	AVG. LIFE (HOURS)	INITIAL LUMENS	BEAM ANGLE	HALOGEN EQUIV.(W)
25° Beam									
S9401	PAR20	7	E26	3000	80	25000	525	25	50
S9403	PAR20	7	E26	4000	80	25000	525	25	50
S9404	PAR20	7	E26	5000	80	25000	525	25	50
40° Beam									
S9406	PAR20	7	E26	3000	80	25000	525	40	50
S9408	PAR20	7	E26	4000	80	25000	525	40	50
S9409	PAR20	7	E26	5000	80	25000	525	40	50

Other Colour Temps Available! Silver Back Looks Like An Traditional Bulb!



LED PAR20 - 120\	/ - DIMMABLE					40	HOOO!	RLOOT	34404	STANDARD"
PART#	DESCRIPTION	WATT	S BASE	COL.	CRI	AVG. HRS.	INITIAL LUMENS	BEAM ANGLE	HALOGEN EQU. (W)	
63952	PAR20 NFL	7	E26	3000	93	40000	502	25	50	
63955	PAR20 FL	7	E26	3000	93	40000	502	40	50	
63956	PAR20 NFL	7	E26	4000	94	40000	551	25	50	
63957	PAR20 FL	7	E26	4000	94	40000	551	40	50	

**Beam Angles** Narrow Flood - 25° Flood - 30-40° Wide Flood - 40°+



Beam apreads at 45°. Concentrated lighting best used in task & track. ighting.



diffused lighting best used in

recessed ceiling & track lighting.

Beam spreads at 901, Good diffusion

of light for softer spotlight lighting.

WIDE BEAM ANGLE

EXTRA WIDE BEAM ANGLE

Beam spreads at 120°, very good diffusion of light for bright whole room. spotight lighting.





PAR30SN SHORT NECK (3-3/4"Dia)											STANDARD*
	PART#	WATTS	BASE	VOLTS	COLOUR	BEAM	BEAM ANGLE <sup>0</sup>	AVG. LIFE		NOM. LEN (INCHES)	
	75PAR30CAPFL	75	E26	130	Clear	FLOOD	40	5000	825	3.50	



LED PAR	30SN SHORT N	NECK- 1	20V - 📙	IMMABLE	- SIL	VER BACK -	· AVG LIFE	: 25,000	SATCO'
PART#	DESCRIPTION	WATTS	BASE	COLOUR	CRI	AVG. LIFE (HOURS)	INITIAL LUMENS	BEAM ANGLE	HALOGEN EQUIV.(W)
25° Beam									
S9411	PAR30SN	13	E26	3000	80	25000	1000	25	50
S9413	PAR30SN	13	E26	4000	80	25000	1000	25	50
S9414	PAR30SN	13	E26	5000	80	25000	1000	25	50
40° Beam									
S9416	PAR30SN	13	E26	3000	80	25000	1000	40	50
S9418	PAR30SN	13	E26	4000	80	25000	1000	40	50
S9419	PAR30SN	13	E26	5000	80	25000	1000	40	50

**Other Colour Temps Available!** 



LED PAR	30SN SHORT NE	ECK - 120	OV - DIV	IMABL	E		4	ֈֈֈ	RLongLife	5T_NDRRO
PART#	DESCRIPTION	WATTS	BASE	COL.	CRI	AVG. HRS.	INITIAL LUMENS	BEAM ANGLE	HALOGEN EQU. (W)	
63970	PAR30NFL Short N.	10	E26	3000	94	40000	830	25	75	
63972	PAR30FL Short N.	10	E26	3000	94	40000	830	40	75	
63973-STD	PAR30NFL Short N.	10	E26	4000	94	40000	904	25	75	
63974	PAR30FL Short N.	10	E26	4000	94	40000	904	40	75	



	PAR30LN - LONG NECK (3-3/4"Dia)											
	PART#	WATTS	BASE	VOLTS	COLOUR	BEAM	BEAM ANGLE <sup>o</sup>	AVG. LIFE		NOM. LEN (INCHES)		
	50PAR30LN/CAP/NFL	50	E26	130	Clear	FLOOD	40	5000	495	4.53		
è												



LED PAR30LN LONG NECK- 120V - DIMMABLE - SILVER BACK - AVG LIFE: 25,000											
PART#	DESCRIPTION	WATTS	BASE	COLOUR	CRI	AVG. LIFE (HOURS)	INITIAL LUMENS	BEAM ANGLE	HALOGEN EQUIV.(W)		
25° Beam											
S9426	PAR30LN	13	E26	3000	80	25000	1000	25	75		
S9428	PAR30LN	13	E26	4000	80	25000	1000	25	75		
S9429	PAR30LN	13	E26	5000	80	25000	1000	25	75		
40° Beam											
S9433	PAR30LN	13	E26	4000	80	25000	1000	40	75		
S9434	PAR30LN	13	E26	5000	80	25000	1000	40	75		

**Other Colour Temps Available!** 



LED PA	R30LN - 120V -	<b>DIMMA</b>	BLE - I	LONG N	NECK			40,		ST NORRO
PART#	DESCRIPTION	WATTS	BASE	COL.	CRI		INITIAL LUMENS	BEAM ANGLE	HALOGEN EQU. (W)	
63962	PAR30 NFL Long N	. 10	E26	3000	94	40000	848	25	75	
63963	PAR30 FL Long N.	10	E26	3000	94	40000	848	40	75	
63964	PAR30 NFL Long N	. 10	E26	4000	94	40000	929	25	75	
63965	PAR30 FL Long N.	10	E26	4000	94	40000	929	40	75	

Ţ





	PAR38 (4-5/8"Dia)										ST_NORRO*
	PART#	WATTS	BASE	VOLTS	COLOUR	BEAM	BEAM ANGLE <sup>0</sup>	AVG. LIFE		NOM. LEN (INCHES)	
	39PAR38/HAL/NFL25	39	E26	120	Clear	N. FLOOD	25	1500	550	5.31	
8	60PAR/CAP/FL30	60	E26SKT	130	Clear	FLOOD	36	5000	585	5.31	
	75PAR38HFL	75	E26SKT	130	Clear	FLOOD	36	5000	825	5.31	
	90PAR38HFL	90	E26SKT	130	Clear	FLOOD	36	5000	950	5.31	
Colour models also available on request.											



LED PAF	R38 - 120V - DIM	IMABLE -	SILVE	R BACK - A	AVG L	IFE: 25,000			SSATCO"
PART#	DESCRIPTION	WATTS	BASE	COLOUR	CRI	AVG. LIFE (HOURS)	INITIAL LUMENS	BEAM ANGLE	HALOGEN EQUIV.(W)
25° Beam	1								
S9441	PAR38	15	E26	3000	80	25000	1200	25	90
S9443	PAR38	15	E26	4000	80	25000	1200	25	90
S9444	PAR38	15	E26	5000	80	25000	1200	25	90
40° Beam	1								
S9446	PAR38	15	E26	3000	80	25000	1200	40	90
S9448	PAR38	15	E26	4000	80	25000	1200	40	90
S9449	PAR38	15	E26	5000	80	25000	1200	40	90

**Other Colour Temps Available!** 



LED P	AR38 - 120V - 🛚	IMMABI	L <mark>E</mark>		40,000 IR Long Life stand					
PART#	DESCRIPTION	WATTS	BASE	COL.	CRI		INITIAL LUMENS	BEAM ANGLE	HALOGEN EQU. (W)	
63979	PAR38 NFL	15	E26	3000	94	40000	1115	25	100	
63980	PAR38 FL	15	E26	3000	94	40000	1115	40	100	
63981	PAR38 NFL	15	E26	4000	94	40000	1215	25	100	
63982	PAR38 FL	15	E26	4000	94	40000	1215	40	100	



L	LED PAR38 HI PRO- 100-277V - NON-DIMMABLE - AVG LIFE: 50,000										
P.	ART#	DESCRIPTION	WATTS	BASE	COLOUR	CRI	INITIAL LUMENS	BEAM ANGLE	HID EQUIV.(W)		
S	9760	PAR38	18	E26	3000	83	1950	25	70		
S	9761	PAR38	18	E26	4000	83	2000	25	70		

Save time and energy and switch to LED!
With longer life spans than traditional incandescent
or halogen, you won't have to change as often!

NEW LEDs can even be used outdoors!







## High Pressure Sodium & Metal Halide-Bulbs/Ballasts



#### SUNLUX® - HIGH PRESSURE SODIUM LAMPS - MEDIUM BASE

Burning Docition: Universal Medium Pace



Burning Position. Universal - Medium Base										
PART#	BULB	DES.	WATTS	AVG. LIFE	LUMENS	ANSI				
LU35/MED	ED17	Clear	35	16000	2250	S76HA-35				
LU50/MED	ED17	Clear	50	24000+	4000	S68LP-50				
LU70/MED	ED17	Clear	70	24000+	6300	S62LG-70				
LU100/MED	ED17	Clear	100	24000+	9500	S54SG-100				
LU150/MED	ED17	Clear	150	24000+	15800	S55RN-150				

#### COMPACT METAL HALIDE LAMPS - MEDIUM BASE - ENCLOSED FIXTURES


Burning Position:	Burning Position: Universal - Medium Base								
PART#	BULB	COLOUR	WATTS	AVG. LIFE	LUMENS	ANSI			
MH50/U/MED	ED17	Clear	50	10000	3400	M110TM-50			
MH70W/U/PS	ED17	Clear	70	15000	5600	M98SJ-70			
MH100/U/MED	ED17	Clear	100	15000	9000	M90TW-100			
MH150/U/MED	ED17	Clear	150	15000	14000	M107TS-150			
MH175/U/MED	ED17	Clear	175	10000	14000	M57-175			

Must be installed in enclosed fixtures

#### STANDARD METAL HALIDE LAMPS - MOGUL BASE - ENCLOSED FIXTURES

	Durning Fositi						
_	PART#	BULB	COLOUR	WATTS	AVG. LIFE/HRS.	LUMENS	ANSI
	MH175/U	ED28	Clear	175	10000	14400	M57PF-175
	MH250/U	ED28	Clear	250	10000	21000	M58PH-250
	MH400/U	ED28	Clear	400	20000	36000	M59PK-400

Must be installed in enclosed fixtures



There are now <u>affordable LED</u> energy saving solutions for <u>most HID light</u> <u>fixtures!</u>

- Save more than50% on energy
- Save labor on lamp changes
- Direct replacements
- New LED lamp replacement options

# Upgrade to affordable LED replacement fixtures or lamps today!

Call AMRE for an onsite energy audit





## hi-pro wall packs. LED

#### **Hi-Pro Wall Pack Series**

For use in wall pack, canopy, shoebox or cobra head fixtures

- Replaces HID, 180° Beam
- Direct wire range voltage 100-277V
- Approved for totally enclosed fixtures
- IP64 rated
- · Horizontal operation
- 5 Year limited warranty



SATCO

Hi-Pro LED WALL PACK SERIES	- E26 Medium or E39 Mogul Base Options

PART#	WATTS	BASE	COLOUR TEMP.	AVG. LIFE/HRS.	LUMENS	REPLACES	M.O.L
S8905	20	E26	5000K	50000	2800	100w	7-1/8"
S8907	30	E26	5000K	50000	4300	150w	8-1/8"
S8909	30	E39	5000K	50000	4300	150w	8-11/16"
S8925	40	E26	5000K	50000	5600	175w	9-7/8"
S8927	40	E39	5000K	50000	5600	175w	10-5/8"

#### **Hi-Pro LED**

High lumen, omni-directional lamps for industrial and commercial applications

- Replaces HID, CFL, and Incandescent
- Direct wire range voltage 100-277V
- · Approved for totally enclosed fixtures
- IP65 rated
- Base up, base down or horizontal operation
- 5 Year limited warranty



When replacing HID 100-270V a ballast bypass is necessary.





#### High Lumen Industrial/Commercial LED Lamps, 100-277 Volts

PART#	WATTS	BASE	COLOUR TEMP.	AVG. LIFE/HRS	LUMENS	REPLACES	M.O.L
S9390	18	E26	5000K	50000	2400	70-120	6-7/8"
S9391	22	E26	5000K	50000	2950	100-150	7-11/16"
S29392	36	E26	5000K	50000	4800	150-200	9-1/4"
S9393	45	EX39	5000K	50000	6000	175-300	10-3/4"
S9394	54	EX39	5000K	50000	7200	250-300	10-3/4"
S9395	80	EX39	5000K	50000	10640	320-400	9-1/4"
S9396	100	EX39	5000K	50000	13300	400-500	9-5/8"
S9397	120	EX39	5000K	50000	16000	600-750	10-3/8"

Also available in 277-347V

Save energy and money! Check your local government incentive programs for energy saving rebates!

#### Features

- Replaces HID, CFL, and Incandescent
- Direct wire range voltage 100-277V
- Approved for totally enclosed fixtures
- Hi bay, low bay and post top
- Light panels lock into place creating 3 separate beam angle options
- IP65 rated
- 5 year limited warranty





LED HID RE	EPLACEMENT H							
PART#	DESCRIPTION	WATTS	BASE	COLOUR	CRI	INITIAL LUMENS	BEAM ANGLE	HID EQUIV.(W)
S9750	HID	30	E26	5000	+08	3900	180/270/360	200
S9751	HID	40	EX39	5000	+08	5200	180/270/360	300
S9752	HID	60	EX39	5000	+08	7800	180/270/360	500

**Light Panels Move Creating 3 Beam Angle Options!** 





#### Fuses - NRN. GP. S / Photocells / Timers

#### NRN Fuses - Class H/250 Volts A.C. / Fast Acting

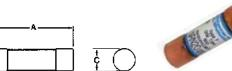


Fast Acting

NRN30

- Ampere Ratings 1-600 Amps
- Interrupting Rating 10ka RMS Sym.
- CSA certified to Standard 248.6

<b>Part#</b> 250V	AMP	Body Size	l <del>-</del>
NRN10	10	30A	<u> </u>
NRN15	15	30A	
NRN20	20	30A	
NRN25	25	30A	Body S

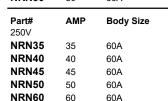


P Rating for NRN 15/20/25/30/35/40/45/50/60

NON-Buss, NLN-Littlefuse, EON-Reliance



Size 30A A = 2" (51mm)**C** = 9/16" (14mm)



30A

30

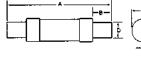






**Body Size 60A A** = 3" (76mm) **C** = 13/16" (21mm)

Part#	AMP	Body Siz			
250V					
NRN70	70	100A			
NRN80	80	100A			
NRN90	90	100A			
NRN100	100	100A			



UI Listed to Standard 248.6

Replaces following



**Body Size 100A** 

C

D

5-7/8" (149mm) 1" (25mm) 1-1/16" (27mm)

3/4" (19mm)

1/8" (3mm)

Range Fuses Sold GOULD Individually **SHAWMUT** 

**GP Appliance Fuses** Gould Rating Per. Carton G3 50

**GP15** 15 50 GP20 20 50 **GP25** 25 50 **GP30** 30 50



GOULD SHAWMUT

Sold Individually

Fusestats (Type S) Gould Rating

626-10S 10A **S15** 15A 4 626-20S 20A





과 GOULD SHAWMUT

GGC2 2 amp GGC3 3 amp GGC5 5 amp GGC10 10 amp Other fuses available on our website.

**GGC15** 15 amp Fast acting glass tube fuses, 250v.

WG02F05535 15 amp WG02F00096 20 amp

250V Ceramic fast acting glass fuses, most commonly used in microwaves



ATM-3 3A - Violet Fast acting blade Mini-Fuse.





Check out our website for a full line of Breakers and Panels! or give us a call! www.amresupply.com

OT/OTS Fus General Purpose **Fast Acting** OT - 250V A.C. OTS - 600V A.C. Features: Amp ratings 1 - 600 amps

· Interrupting rating 50 kA RMS Sym



Time Delay - SmartSpot Tri-onic Type TR - 250V A.C Tri-onic Type TRS - 600V A.C **General Application:** Class RK5 fuses are rejection fuses used to give better protection in existing Class H

& K5 fuse equipment. Safely handles harmless starting currents and inrush currents associated with today's motors and transformers.

AJT Fuses

Time Delay SmartSpot Indicator AMP-TRAP 2000 **General Application:** 

Class J fuses provide both overload and short circuit protection. Time delay Class J is more universal. Used for IEC Type 2 "no damage" motor protection.



ATO-3 3A - Violet ATO-5 5A - Tan Standard blade fuse. Used in many furnaces.







#### connectors . cable ties . wire nuts



P-RBS 22-18 (100/pkg) 16-14 (100/pkg) P-BBS P-YBS 12-10 (75/pkg) Butt connector, vinyl



**P-HS-RBS** 22-18 (25/pkg) P-HS-BBS 16-14 (25/pkg) **P-HS-YBS** 12-10 (25/pkg) Heat shrinkable step down butt connectors.



P-COM-12/8 12-8 (25/pkg) Compressor Terminal.



P-COM-LEADS-8 10 AWG 8" Compressor Hook Up Lead Kit.





P-HT-BFF-250 Flag P-HT-BQDF-250 Straight High Temperature quick disconnect. Female. 16-14, .250" (100/pkg)



P-RQDF-187 22-18, .187" (100/pkg) P-RQDF-250 22-18, .250" (100/pkg) P-BQDF-187 16-14, .187" (100/pkg) **P-BQDF-250** 16-14, .250" (100/pkg) **P-YQDF-250** 12-10, 250" (75/pkg) Female insulated quick disconnect terminals.



P-RQDM-250 22-18 (100/pkg) P-BQDM-250 16-14 (100/pkg) **P-YQDM-250** 12-10 (75/pkg) Male quick disconnect terminals.



P-NBQDM-FI-250 16-14 Male .250" (40/pkg) P-NBQDF-FI-250 16-14 Female .250" (40/Pkg) Quick disconnect terminals, nylon, fully insulated.



P-RS6 22-18, #6 (100/pkg) P-RS10 22-18, #10 (100/pkg) 16-14, #6 (100/pkg) P-BS6 P-BS10 16-14, #10 (100/pkg) P-YS10 12-10, #10 (75/pkg) Block spade tongue terminals. Vinyl insulated.



P-RQDF/M 22-18 (30/pkg) P-BQDF/M 16-14 (30/pkg) Multi-Stack Disconnect Terminals. .250"



P-NRF-FI-250 22-18 .250" (50/pkg) **P-NBF-FI-250** 16-14 .250" (50/pkg) **P-NYF-FI-250** 12-10 250" (30/pkg) Nylon fully insulated female quick disconnect flag terminals.



P-RR6

P-RR10

P-BR6



Piggy Back

22-18, #6 (100/pkg)

22-18, #10 (100/pkg)

16-14, #6 (100/pkg)

16-14, #10 (100/pkg)

16-14, 1/4" (75/pkg)

12-10, #10 (75/pkg)

12-10, 1/4" (60/pkg)

P-DMF-F Flat (60/pkg) P-DMF-PB Piggy back (40/pkg) Double Male-Female adapter terminals, .250".



25-002 Solderless Terminal Kit 450 pcs. of most popular spade, ring, butt, male and female 22-10 sizes.



P-WC-GREY 22-14 Grey (100/pkg) P-WC-BLUE 22-14 Blue (100/pkg) P-WC-ORANGE 22-14 Orange (60/pkg) P-WC-YELLOW 22-10 Yellow (50/pkg) P-WC-RED 22-8 Red (35/pkg) Twist-On wire connector. Sure grip 600V

**Large Jars** 

WCB-J300 22-14 Blue (300/jar) WCO-J300 22-14 Orange (300/jar) WCY-J200 22-10 Yellow (200/jar) WCR-J125 22-8 Red (125/jar)



P-TEW16/26-R 16/26 - Red P-TEW16/26-B 16/26 - Black P-TEW14/41-W 14/41 - White P-TEW14/41-R 14/41 - Red P-TEW14/41-B 14/41 - Black P-TEW12/65-B 12/65 - Black

Thermoplastic equipment wire. PVC 600V, 105°C (221°F), 100ft/pkg. insulated.



P-CES22/14 22-14 (100/pkg) 16-10 (60/pkg) P-CES-16/10 Closed End Connector.



P-CCB1/4 1/4" (100/pkg) P-CCB3/8 3/8" (100/pkg) Nylon cable clamp, Black.

132



CTMBR3/4-0-Q .74", #4 Screw (25/pkg) CTMBR1-0-Q .99", #6 Screw (25/pkg) Rubber adhesive cable tie

mounting base, .20" slot, natural.



CT0850MH-0-C Natural (100/pkg) CT0850MH-X-C Black (100/pkg) Cable ties with mounting hole. 8" 50 lb



25-010 22-8 AWG Twist on Wire Connector Kit 375 pcs.



Natural (100/pkg each) CT0540ST-0-C 5.8" 40 lb CT0750ST-0-C 7.5" 50 lb CT1150ST-0-C 11.2" 50 lb CT1450ST-0-C 14.5" 50 lb Black (100/pkg each) CT0540ST-X-C 5.8" 40 lb CT0750ST-X-C 7.5" 50 lb CT1150ST-X-C 11.2" 50 lb CT1450ST-X-C 14.5" 50 lb Black (1000/pkg each) CT0750ST-X-M 7.5" 50 lb CT1150ST-X-M 11.2" 50 lb Cable ties

40lbs or 50lbs strength

#### **Pro Quality**



AT-RACT

22-10 AWG Ratchet action crimp tool for insulated terminals

#### **Pro Quality**



AT-RACT-F

22-14 AWG Ratchet action crimp tool for insulated flag terminals

#### **Pro Quality**



AT-WS

24-10 AWG Heavy duty wire stripper & cutter

#### **Pro Quality**



MG-1400

18-250LB Cable tie removal tool & wire stripper

#### NMD90 - Loomex (Romex) Cable

Residential wiring used for outlets, switches and other loads in exposed and concealed work in dry locations.

14/2 per/M 14/2 75M roll 14/2NMD7P75 14/3NMD7 14/3 per/M 14/3 75M roll 14/3NMD7P75 14/2BLUENMDX150 14/2 150M roll 12/2NMD7 12/2 per/M 10/3NMD7 10/3 per/M 8/3NMD7 8/3 per/M



#### **GS-366**

Crimping Tool Cuts Wire -Strips Wire -Cuts Bolts Crimps Terminals. Insulated/Non-Insulated, Cushioned Handles





1011K

Multi-Purpose Wire Stripper/Cutter



P-SC2038 (L51) 3/8" 14/2-10/2, 14/3-10/3 CI806 (L104) 3/4" 8/2-6/2, 14/3-8/3

Loomex NMD90 Connector, 2 screws

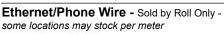
L16

Box Clamp 3/8" One Screw Connector, Loomex or AC90 14/2-10/2, 14/3-12/3 NMD90, 14/4-12/4 AC90



AC90 Armoured Cable (BX) - Copper building wire with Aluminium interlocking armour. Used as feeder and service power

12/2AC90 12/2 per/M 12/3AC90 12/3 per/M 10/2AC90 10/2 per/M 10/3AC90 10/3 per/M









CI2210 3/8"

14/2-10/2, 14/3-10/3, 14/4-12/4

CI2214 3/4"

6/2-4/2, 8/3-3/3, 8/4-6/4 AC90 armoured cable connector, 90°, 2 screws



Anti-oxidant and anti-seizing compound improves efficiency and service life of aluminium electrical applications. Suspended zinc particles penetrate and cut aluminium oxide.



Part# Description 24/4CAT5E Ethernet/Phone 24 AWG, 4 pr 24/4CAT6 Ethernet/Phone 24 AWG, 4 pr RG6U-FT4 Coax video cable RG6



90001-WH 4" Round cover plate, white

Thomas@Betts

3" Deep



BC1004-LH 3" X 2" X 3"D P Tabs Gangable Armoured and Non-Metallic cable



Car Plug Double Head 2" Hub Open 4 1/8" X 4 3/8" X 3 5/8"

3" Deep

Size

305M

305M

305M



3" X 2" X 3"D Flush Mount Gangable Armoured and Non-Metallic cable



Single Car Plug 2" Hub Closed 4 1/8" X 4 3/8" X 3 5/8"

2 1/2" Deep



**BC1104-LHT** 3" X 2" X 2-1/2"D P Tabs Gangable Armoured and Non-Metallic cable



BC52151-K 1 1/2" Deep BC52171-K 2 1/8" Deep 4" Square Box, Concentric Knockouts



BC777-LRB Raintight while-in-use. Easy Box, Rectangular Rework Box Switch or Plug 2-1/2"D



BC53151-K 1 1/2" D BC53171-K

2 1/8" D 4" Square Box Extension Concentric Knockouts



**CISBEX** 2" X 3" Switch Box Extension. Max. Adjustable Depth is 7/8"





1/2" Deep



BC56111 4" Ceiling pan, 1/2" D



BC54151-K 1-1/2" D BC54171-K 2-1/8" D Raintight while-in-use. 4" Octagon Box, 1/2" & 3/4" Concentric Knockouts



BC54151-L 4" Octagon box 1/2" Concentric Knockouts.

2-1/8" Deep



BC54151-LD 4" Octagon box with rework brackets. 1/2" Concentric Knockouts



have over 25 yrs. experience in providing energy efficient light solutions. Call us today for a free on-site consultation!





**OBEX** 4" Octagon Box, Extension ring, 1/2" D



1-1/2"Deep BC55171-K 2-1/8"Deep Raintight while-in-use. 4" Octagon Box extension



BC72171-K 4-11/16" Square. Range & Dryer Box, 2-1/8"D



BC73151-K 1-1/2" D BC73171-K 2-1/8" D Raintight while-in-use. 4 11/16" Extension Ring for 72171K Box



**BC1110** Raintight while-in-use. 4" X 2 3/8" X 1-7/8"D Utility Box, raised grnd screw





BC54-C-6 4" Box cover



BC52-C-6 Knockout BC52-C-1 Blank 4 " Box Cover



BC11-C-4 Blank Plate for 1110 Box



BC11-C-5 Single Switch Plate for 1110 Box



BC11-C-1 Duplex Plate for 1110 Box

## **USB Chargers**



# Less Time Charging. More Time Connected!

Charge multiple devices easily with Leviton's New Receptacles! USB Ports are controlled by a smart chip which recognizes and optimizes the charging power of your device. Spend less time charging and more time enjoying your device!



#### T5631-2W Decora 2 USB/1 Receptacle

- 15A/125V Receptacle
- 3.6A ground-breaking USB charging power Smart-chip optimizes charge power for safe
- fast charging of any USB device
- Tamper resistant, wallplate sold sep.



#### T5632-W Decora 2 USB/2 Receptacle

- 15A/125V Receptacles
- 3.6A ground-breaking USB charging power Smart-chip optimizes charge power for safe fast charging of any USB device
- Tamper resistant, wallplate sold sep.





#### T5832-HGW **Hospital Grade** Tamper-Resistant. Decora 2 USB/2 Receptacle

- 20A/125V Receptacles
- Impact and chemical resistant PBT face provides longer service life
- Smart-chip optimizes charge power for safe fast charging of any USB device
- -Compact design fits in a standard wallbox



## Receptacles

## receptacles . switches







Standard 5320-I Ivorv

5320-W White Tamper Resistant

T5320-I Ivory T5320-W White

Aluminium Wire Only 12650-I Ivory 12650-W White Side Wired & Quick Wire 15A/125V NEMA 5-15R



RESI RESIDENTIAL





Commercial Specification grade





Standard

5325-I Ivory 5325-W White

Tamper Resistant T5325-I Ivorv T5325-W White

Decora Side Wired & Quick Wire 15A/125V NEMA 5-15R



Standard DR20-I Ivory **DR20-W** White

Tamper Resistant T5825-I Ivorv T5825-W White

Decora Side Wired & Quick Wire 20A/125V NEMA 5-20R



**LED Guide** 

Light! Sensor LED turns off and on automatically for <u>safety in</u> the dark!



**LED Guide** Light!

Sensor LED turns off and on automatically for safety in the dark!



Grade

RESI RESIDENTIAL

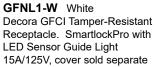



COMMERCIAL SPECIFICATION GRADE



GFI

T6525-W White Decora Tamper-Resistant Receptacle with LED Sensor Guide Light 15A/125V





AFRBF-W White



Standard GFNT1-I Ivory GFNT1-W

Tamper Resistant GFTR1-I GFTR1-W White Decora GFCI Receptacle, with LED indicator light 15A/125V, NEMA 5-15R, cover included. 20Amp feed through. SmartLock

White



GFNT2-I Ivory GFNT2-W White

Tamper Resistant GFTR2-I Ivory **GFTR2-W** White

Decora GFCI Receptacle, with LED indicator light 20A/125V, Nema 5-20R, cover included. 20Amp feed through. SmartLock Pro self testing



GFSW1-W White Decora Combo GFCI and Switch Tamper-Resistant 15A/125V





Ū

Arc Fault Circuit Interrupter Decora,



Pro self testing



C Commercia







Flush mount Dryer Receptacle, 3 pole, 4 wire grounding 30A/120-240V NEMA 14-30R



5225-I Ivorv 5225-W White Combination Switch, 15 Amp 120V, 1/2 H.P.@ 120V Switch, 15A/125V Grounding Receptacle

5625-I Ivory 5625-W White Decora Combination Single Pole Switch & Receptacle 15A/125V. C/W cover.



Flush Mount Range Receptacle, 3 pole, 4 wire, grounding 50A/120-240V NEMA 14-50R



#### electrical. dimmers. controls

## COMMERCIAL SPECIFICATION GRADE



5224-l 5224-W White Combination Switch, 2 single Pole 15 Amp 120/277V AC 1/2 H.P.@ 120V, 2 H.P. @ 240V





Standard Single Pole 1451-I 1451-W Ivory White

For Aluminium Wiring Single Pole 2651-2I Ivory 2651-2W White Single Pole Quickwire and Side Wired Framed Toggle, 15A/120V Quiet Switch





Standard 3-Way 1453-l Ivorv 1453-W White

For Aluminium Wiring 3-Way **2653-2I** Ivorv 2653-2W White 3-Way Quickwire and Side Wired Framed Toggle, 15A/120V Quiet



1201-2IL Ivory 1201-2L Brown Locking Single Pole Switch, Side Wired 120/277V AC, 15 Amp

#### 55500-PRT

Key for Locking Switch

#### RESI RESIDENTIAL illuminated

Perfect for hospitality suites

Standard Single Pole 5611-2I Ivorv

5611-2W White

<u>3-Way</u> 5613-21 Ivorv 5613-2W White

Decora AC Quiet Quickwire and Side Wired 120/277V AC, 15 Amp Single Pole, Lense illuminated when off



Standard Single Pole 5601-I Ivory 5601-W White

3-Way

5603-I Ivory 5603-W White

4-Way

5604-21 Ivorv 5604-2W White

Decora AC Quiet quickwire Pushin & Side Wired 120/277V AC, 15 Amp Single Pole



For Gas Fireplaces



5691-21 Ivory 5691-2W White Decora AC Quiet Back and Side Wired 120/277V AC, 15 Amp Single Pole

#### COMMERCIAL SPECIFICATION CHANGE



5634-I Ivorv 5634-W White Decora Combination Single Pole & Single Pole 15A/120/277V

#### **LED Guide** Light!

Sensor LED turns off and on automatically for safety in the dark!



**6526-W** White Decora Single Pole Switch with LED Sensor Guide Light 15A/120V

## COMMERCIAL SPECIFICATION GRADE



6633-PLI Ivory 6633-PLW White Single Pole or 3 Way Slide Dimmer, illuminated with preset on/off switch, incandescent, 600W/120V

## COMMERCIAL SPECIFICATION GRADE



**6681-W** White Single Pole Push-On/Push-Off, Full Range Rotary Dimmer, 600W/120V



26115-I Ivorv 26115-W White Replacement Rotary Dimmer Knobs. For 6681-W

ST\_NDARD

#### LEVITON



6674-P0W White Leviton SureSlide Dimmer. Single Pole or 3 Way Slide Dimmer, 600W Incandescent, 150W LED/CFL, 120VAC. Wide dimming range.

Good for these bulbs!



#### LEVITON

DSL06-1LZ 1/pk

DSL06-PK2 2/pk

Leviton RockerSlide Dimmer. Single Pole or 3 Way Slide Dimmer, 600W Incandescent, 300W LED/CFL, 120VAC. Wide dimming range. Includes white, ivory, and light almond color kits.

Good for these bulbs!



# LEVITON



RockerSlide Dimmer. Single Pole or 3 Way Slide Dimmer, 1000W Incandescent, 450W LED/CFL, 120VAC. Wide dimming range. Includes white, ivory, and light almond color kits.

Good for these bulbs!



# **Wireless Control**

Ask us today how we can help review your facility and provide a now easier than ever energy saving solution!



136

**Electrical** 





# The Leader in **Smart Home**







#### Wifi enabled models have unlimited range

Works with Amazon Alexa, Google Assis-







WIFI)





**Automated Home** Lighting Made Easy.



tant, & Nest WIF)

**DW15S-1BZ** 15A **Decora Smart Wifi** Switch. Control your lights from anywhere using the My Leviton app, no hub required. 1800W Incandescent, 600W LED/CFL, 120VAC. Incl. white & light almond color kits

DH15S-1BZ 15A **Decora Smart Wifi Switch** w/ HomeKit Technology Apple iOS enabled. Control your lights from anywhere

using the Smart Home app, no hub required. 1800W Incandescent, 600W LED/ CFL, 120VAC. Includes white and light almond color

DW6HD-1BZ **DW1KD-1BZ** 1000W Decora Smart Dimmer.

Schedule lights and connected loads to turn on/ off at specific times or based on sunrise/sunset. 1000W Incandescent, 450W LED/ CFL, 120VAC. Incl. white and light almond color kits



DW3HL-1BW Smart Wifi Plug-In Dimmer, 2 Prong. Control plugged in fixtures easily from anywhere. 300W Incandescent, 100W LED/CFL, 120VAC. For use with 2 prong plugs

WIF



Automate and control small appliances, fans, and motors. Rated for motor loads up to 1/2 HP including appliances, lamps, fans, fountains and more. 300W Incandescent, 100W LED/ CFL, 120VAC. For use with 3 prong plugs

**BLUE** TOOTH

#### Bluetooth enabled models have 30-foot range





**Dual Voltage** 

DDS15-BDZ







DD710-BDZ **Decora Digital Fluor Ballast & LED Power** Supply Dimmer. Electronic 0-10VDC Fluorescent and 0-10VDC LED Power Supply. 8A (120V) 950VA, 5A (277V) 1350VA. Includes white, ivory, and light almond color kits

#### DDL06-BLZ **Decora Digital Dimmer** & 24 Hour Timer.

Astronomical clock adjusts to sunrise/sunset. Single pole/3-way. 300W LED and CFL, 600W Incandescent. Includes white, ivory. and light almond color kits



Incandescent. Includes white, ivory, and light almond color kits

24 Hour Timer. Flexibility to program timed events. Single pole/3-way control. 1800W Incandescent, 15A Fluor (120V), 6A Fluor (277V), 600W LED/CFL, 15A Resistive, 1/2 HP Motor. Includes white and light almond color kits

**Decora Digital Switch &** 



Adding convenience, energy savings and safety to your home or business is EASY with Decora Digital.

Engineered with advanced technology to function with low wattage LED's



## motion sensors . outdoor . plates

#### Motion Sensors





Part# Incan. LED CFL Ballast Motor Watts

IPS02-1LW\* 300W 150W 150W 1/6hp 200VA IPS06-1LW 600W 150W **IPS15-1LZ** 1800W 600W 600W 1/2hp 1800VA

Motion Sensor, single pole & 3-Way, 30s - 30m adjustable time delay, 180°. field, 900 sq. ft. coverage, white and 120VAC, 60Hz. Resistive 2.5 amps. \*Single pole only.

#### LEVITON "Humidity Sensor"



IPHS5-1LW **Humidity Sensor and Fan Control** Adjustable Humidity, sensitivity and time-out control. Single pole, 1/6HP motor, 120V, 400VA, 600W-INCAN, 150W-LED/CFL

"Oversized" Perfect for covering up imperfections



86601 Ivorv 88601 White

Decora 1 gang oversized cover plate. 3-1/2"W x 5-1/4"H



"Nylon"



80405-I Ivory 80405-W White Decora GFCI and toggle switch wallplate, standard size

#### C COMMERCIAL SPECIFICATION GRADE



4976-GY Grev Thermoplastic Weather Resistant Cover Duplex Receptacle or Combination Device, 2 Independent Self Closing Lids, Horizontal

#### RESI RESIDENTIAL



80409-I Ivory 80409-W White Decora plastic standard size wallplate 2 Gang

80455-I Ivory 80455-W White 2 gang combo cover. 1 duplex and 1 decora

#### Honeywell



#### HVC0001

Honeywell Digital Bath Fan Control, White. Timer made up to 60 min or program to come on and off at certain times of day. replaces normal switch operations manually or programming

#### C COMMERCIAL SPECIFICATION CHARGE



4996-GY Grey Thermoplastic Weather Resistant Cover Decora/GFCI 1 gang Self Closing Lid, Horizontal

#### RESIDENTIAL



80411-I Ivorv 80411-W White Decora plastic standard size wallplate 3 gang

## C COMMERCIAL SPECIFICATION CANDS



80414-I Ivory 80414-W White Decora blank wallplate adapter

#### Honeywell



#### PLS730B1003

Honeywell EconoSwitch Programmable Timer. White. 7-day program. Control incan., halogen, fluorescent, ballasts, and motors.

#### RESI RESIDENTIAL



80401-I Ivorv 80401-W White Decora plastic standard Size Wallplate 1 Gang

#### RESI RESIDENTIAL



80412-I Ivory 80412-W White Decora plastic standard size wallplate 4 gang



6198-W White 6198-CR Chrome Steel razor to GFCI plug outlet conversion plate. 4-1/2" x 4-1/2"



138

**Grade Specifications** 

Leviton: Industrial, Commercial and Residential. The groups represent their amperage and voltage from highest to lowest N INDUSTRIAL (some product classes may have slight differences).



## Cover Plates

## electrical . plates . jacks

#### COMMERCIAL SPECIFICATION GRADE



86014 Ivorv 88014-W White 84014 S. Steel 1 Gang/1 Blank

## C COMMERCIAL SPECIFICATION CHARGE



86001 Ivory 88001 White 1 Gang/1Toggle

## COMMERCIAL SPECIFICATION GRADE

"Oversized" Perfect for covering up imperfections



86101 Ivory 88101L White 1Gang/1 Toggle Oversized Plate 3-1/2"W x 5-1/4"H

86009 Ivory 88009 White 2 Gang/2 Toggles

## C COMMERCIAL



86011 Ivory 88011 White 3 Gang/3 Toggles

#### C COMMERCIAL SPECIFICATION CONDOC



86012 Ivory 88012 White 4 Gang/4 Toggles

#### COMMERCIAL SPECIFICATION GRADE



86005 Ivory 88005 White 2 Gang/1 Toggle-1 Duplex

## COMMERCIAL SPECIFICATION GRADE

COMMERCIAL SPECIFICATION CHARGE



Œ

86003 Ivory 88003 White 84003 S.Steel 1 Gang/1 Duplex

## C COMMERCIAL SPECIFICATION GRADE

"Oversized"



86103 Ivory 88103 White 1 Gang/1 Duplex Oversized Plate 3-1/2"W x 5-1/4"H

#### Commencial Specificación grada



86016 Ivory 88016 White 2 Gang/2 Duplex

## C Commercial Specification graps



86006 Ivory 88006 White 2 Gang combo cover. 1 Toggle and 1 blank

#### C COMMERCIAL SPECIFICATION GRADS



86008 Ivory 88008 White 2 Gang combo cover. 1 Duplex and 1 blank

#### COMMENCIAL SPECIFICATION GRADE



86018 Ivory 88018 White 1 Gang/Phone-Cable .406" hole, Strap Mount with knockout to enlarge hole to .625"

#### phone covers



40249-I Ivory/4 conductor 40249-W White/4 conductor Standard Flush Mount Telephone Wall jack Smooth Finish



Remodel cover only covers "old style" Nortel wall jacks

DP440-02 White Remodeling cover only

#### cable covers



40981-I Ivory 40981-W White Standard Flush mount F-Connector cable Jack



40681-I Ivory 40681-W White Decora single F-Connector cable for CATV or other video applications





P010752 Heavy Duty Triple Cord Adapter. 15A, 125V, 60HZ, 1875W



101-EP Male, Black 101-WP Male. White 102-EP Female, Black Cord Caps 2 Prong Plug End







515AN White 15 Amp/125V, PVC Angle Grounding Plug, 2 pole-3 wire Grounding .245"-.655" cord dia. 18-3 to 12-3 wire gauge Nema 5-15P

515PV-LIT Male 515CV-LIT Female Lighted Cord Ends. 15 Amp Commercial Grade. PVC

# Straight blade, 125V, NEMA 5-15P/R, 245-655 18-12 AWG

## C COMMERCIAL SPECIFICATION GRADE







515PV Male 515CV Female 15 Amp Commercial Grade. PVC Straight blade, 125V, NEMA 5-15P/R .245-.655 18-12 AWG





5259-VY

**5256-VY** Male 5259-VY Female 15 Amp Python Industrial Grade. Nylon Straight blade, 125V, NEMA 5-15P/R .245-.700 18-10 AWG Hinged Design

N Industrial

Impact/Chemical/ Wet/Dust Protection!







**5266-C** Male 5269-C Female 15 Amp Industrial Grade. Nylon Straight blade, 125V, NEMA 5-15P/R .245-.700 18-10 AWG

M Industrial

COMMERCIAL SPECIFICATION GRADE

**Lighted Cord Ends** 



**5356-VA** Male 15 Amp Python Industrial Grade. Nylon, Angle End. Straight blade, 125V, NEMA5-20P, .245-.700 18-10 AWG



P010772SL 6 Outlet Grounded Cord. 120V, 15Amp Circuit Breaker



P010760W 6 Outlet wall mount converter

New!





WD-541388 Trouble Light. 15M, 18/2, double hook system, 100W max, metal cage.

Woods

P011000 3M (10ft) P011010 4.5M (15ft) Shopro Light Duty Block Heater Cord. With lighted plug in block. 16/3 gauge, 3 outlet

P010802 5M / 16ft P010803 8M / 25ft P010804 15M / 50ft P010805 23M / 75ft

Outdoor extension cord with single outlet. 16-3 Gauge, SJTW, 13A, 125V, 1625W, 3 conductor

P010812 5m (16ft) Outdoor extension cord. with single outlet. 16/3 gauge, SJTW, 13A, 125V, 1625W, 3 conductor



WD-541564 30M (100ft) Outdoor orange extension cord. 1 outlet/3 cond. 10 amp

WD-545332 3M (10ft) WD-545340 5M (16ft) Great for block heaters, battery blankets, car warmers, etc. Durable - certified weatherproof, resists UV ravs.Flexible to -40°C





WD-545528 15M (50ft) Outdoor orange extension cord. 3 outlet/3 cond. 16 gauge, 13 amp

# Want to upgrade your building to

**Contact AMRE today for** an onsite energy audit. Available in most major cities



Save up to 85% on your energy bill by making the switch today!



# Flashlights

## flashlights . headlamps



24-458 Black 24-460 Camo

Multi-Function LED Work Light.

Amazing versatility. Use magnetic base or use hook when steel is not available! 28 LED Pivoting Work Light 5 LED Flashlight Magnetic Base Pivoting Light 360 deg Swivel Hook Batteries Included



- 120 Lumens

- -18 LED worklight and 3 LED top flashlight
- Magnetic, folding, and pivoting hook Includes 3xAAA batteries





**6WORKLIGHT** 

High Intensity LED Worklight. Compact, pocket-sized and produces a powerful floodlight to let you see your work. Water resistant with a magnetic swivel clip and magnetic base. 3 AAA batteries included.







#### **6VERSA-LITE**

MegaPro Versa Lite LED

- Folding/Hanging Flashlight. - 10 White LED's, 250 lumen
- 3 modes, Bright, scattered and spotlight
- Pivoting hanging hook, Magnet back
- 2 xAA included





#### EPMZH21E

Vision HD LED Flashlight

- 300 Lumens
- 115 Meter Beam Distance
- Bright Neutral White LED bulb
- -Commercial grade aluminum construction Includes 2xAA Energizer Max batteries





#### EPMHH61E

Vision HD LED Flashlight

- 900 Lumens
- 195 Meter Beam Distance
- Bright Neutral White LED bulb
- -Commercial grade aluminum construction Includes 6xAA Energizer Max batteries



#### 1251L **Eveready Industrial LED Flashlight**

- Bright LED bulb
- Water resistant and drop tested for reliability
- Resistant to oil and solvents

2xD Batteries required





#### EVFL45SH

Eveready ReadyFlex Floating LED Lantern

- 50 Lumens
- 100 Meter Beam Distance
- Readyflex Technology (2 or 4 D batteries)
- Economical solution for storms, camping, and boating.

Includes 2xD Energizer batteries





#### **HCAL41E**

Hard Case LED Worklight

- 350 Lumens
- 4 Meter Beam Distance
- Water resistant, 23ft drop resistant
- Retractable hook and strong magnet for different applications

Includes 4xAA Energizer Max batteries

Energizer



#### HDDIN32E

#### Vision HD LED Headlight

- 250 Lumens
- 80 Meter Beam Distance
- Dual-button configuration offers a variety of light modes including red LEDs for night-time illumination
- Silicone beading on strap for added grip Includes 3xAA Energizer Max batteries





#### **TUF2AAPE**

#### Hard Case I FD Tasklight

- 250 Lumens
- 105 Metre Beam Distance
- Water resistant, 22ft drop resistant, and shatterproof lens
- Large push button switch can be operated while wearing gloves

Includes 2xAA Energizer Max batteries





## 111116

#### LED Clip Strip Pocket Light

- 140 Lumens
- Strip array LED technology
- 180° swivel magnetic clip Includes 3xAA batteries



Extending Work Light & Flashlight

- 140 Lumens Front Work Light.
- 120 Lumens Top Flashlight.
- 4 AAA batteries included.





#### 111118 Mini LED Pocket Flashlight

- 140 Lumens
- Strip LED in a fist-sized light
- Magnetic swivel clip Includes 3xAAA batteries





**LED Spotlight** 

- 1200 Lumens - Includes 2 adjustable joints on magnetic stand for different angles
- 3-level brightness settings with dimmer 4000 mAh Lithium Ion Rechargeable battery



## alkaline . lithium . sealed lead



#### **Energizer Industrial Alkaline Batteries**

Part#	Pkg.	Code
EN22	12	9V
EN91	24	AA
EN92	24	AAA
EN93	12	С
FN95	12	D











EN95

The longest lasting power source, no mercury added so special disposal is not required, excellent shelf life use even after 10 years of storage (5 on 9V)

**EN92** 





1209

Industrial 6V battery.



#### **Energizer Max** Alkaline batteries

Part#	Pkg.	Code
E91BP-4	4	AA
E92BP-4	4	AAA
E96BP-2	2	AAAA
E93BP-2	2	С
E95BP-2	2	D
522BP	1	9V





EN92BP-4



FN93BP-2



FN95BP-2

357BPZ **377BPZ** 

Silver oxide specialty battery. 1.5V for use in watches, calculators, etc.



EN91BP-4

522BP

Our # 1 longest-lasting  $MAX^{TM}$ , hold power for up to 10 years in storage (5 on 9V)



EL123APBP 3V **EL223APBP EL2CR5BP** 

Photo battery for optimal performance in cameras. Lithium



Part #

L522BP

L91BP-2

L92BP-2

temperatures

#1 longest lasting battery.



Pkg. Code

2

2

9V

AA

AAA



Energizer Ultimate Lithium Batteries. Long life. Performs in extreme



L92BP-2

Energizer.



ECR1616BP ECR1620BP ECR1632BP ECR2016BP ECR2025BP ECR2032BP

ECR2450BP

Lithium specialty batteries, 3V for use in keyless entry, watches, calculators, remotes. medical devices and more



EL123APBP



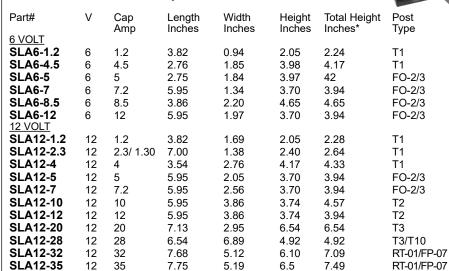
**A23BPZ** 12V Specialized battery for keyless remotes, remotes, garage openers etc...



**DW-4-4** 4/pk Distilled Water. Commonly used to top off lead acid batteries. 4 x 4L jugs

#### **Sealed Lead-Acid Batteries**

#### Checkout www.amresupply.com for many other in-stock sizes and styles!



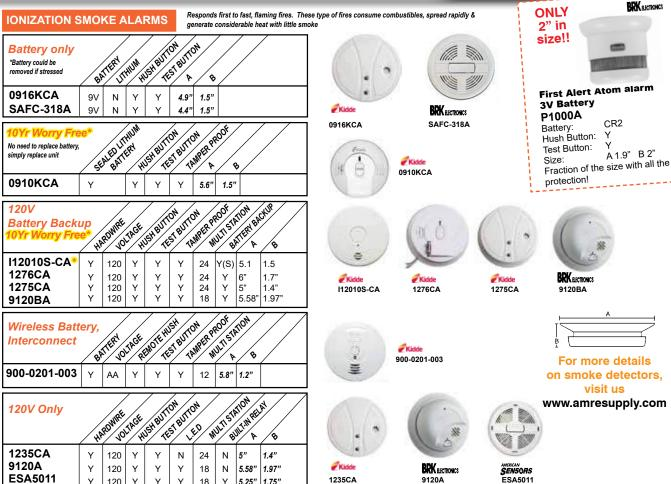


Includes terminals in measurement.



#### Alarms/Detectors

## smoke . ionization . photoelectric

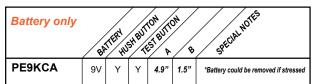


PHOTOELECTRIC SMOKE ALARMS

120 Υ

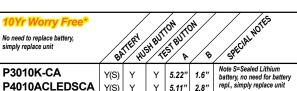
> Respond first to slow smouldering fires which produce thick black smoke with little heat before bursting into flames


1235CA











18

5.25" 1.75"

120V Battery Backup		ROWRE	HBUT	ON IT	ON A	JP /	SPECIAL NOTES
PPE120CA	120V	Y	Y	Y	6"	1.5"	*Battery could be removed if stressed.
7010A	120V	Y	Y	Y	5.0"	2.1"	





9120A



**BRK** ELECTRONICS 7010A



on smoke detectors.





#### Things to know:

The three types operate on different principles and therefore may respond differently to various conditions.

Ionization models are best suited for rooms that contain highly combustible materials that can create flaming fires. These types of materials include flammable liquids, newspapers, and paint cleaning solutions.

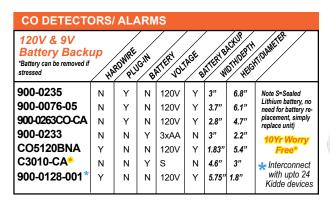
Photoelectric models are best suited for living rooms, bedrooms and kitchens. This is because these rooms often contain large pieces of furniture, such as sofas, chairs, mattresses, counter tops, etc. which will burn slowly and create more smouldering smoke than flames.

Carbon Monoxide models detect an invisible, odourless, poisonous gas that can be fatal when inhaled. It is the #1 cause of unintentional poisoning deaths in North America.

As noted at one manufacturer website, "It's impossible to say one sensor - photo or ion - is universally better at detecting all types of fires.

Why? Because both sensors are designed to respond to combustion particles produced by smouldering or flaming fires, and because fires themselves are different.

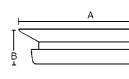












900-0235

900-0076-05

900-0263CO-CA



900-0233



**CO5120BNA** 





COMBINATION SMOKE & CO DETECTORS/ ALARMS								
Voice messages w/warnings  Library 101 John Held Held Held Held Held Held Held Held								
CO/lonization 900-0220* 900-0119* SC9120A SC9120BA CO/Photoelectric 900-0213*	N Y Y Y	2xAA 120V 120V 120V 120V		Y Y Y Y	Y Y Y Y	N Y N Y	4.8" 4.8" 5.58" 5.58"	 w/voice message warning







900-0220 900-0119

SC9120A SC9120BA

900-0213

#### COMBO SMOKE & CO DETECTORS/ALARMS 10yr 10 Yr Worry Free 10yr Worry Free, no need





900-0113-05

SLED177I



New!

P4010ACLEDSCOCA With LED strobe light!

**CFSMOKE** Smoke detector tester, 60 x 30 second tests

**Testers! Test Your Smoke Detectors Regularly** 



72105 Smoke Detector Tester (177mL)



Introducing a totally new concept



in smoke detector testing!



SABRE 150ml Extending smoke detector tester. Just a flick of the wrist.

- More tests per can
- Faster detector activation and clearing
- No residue, silicone free





If using different brand detectors order SL177 and SM120X relay.

#### **SM120X**

144

Relay module

Activates or deactivates auxiliary devices such as bells, lights and ventilation systems. For use with all interconnected installations that contain smoke alarms and smoke / CO combo units and heat detectors.



LIFESAVER & US







#### NTERMATIC\*



#### **K4000 Series Fixed Position Photo Control**

K4021 1800W

Thermal-type photo control that fits into a standard outlet box, post lamp, or wall pack. The photo controls provide dusk-to-dawn lighting control along with a delay action, which eliminates loads switching OFF due to car headlights and lightning. 38"-18 NPSM, ¾" long stem with locking nut and washer gasket 1000W Ballast / 15 Amp Tungsten / 8.3 Amp Ballast / 120V

#### NTERMATIC\*

## K4200 Series Stem and Swivel Mount Photo Control

Other voltages available

**K4221C** 1800W

Stem and swivel mounting, with thermal-type controls. The photo controls provide dusk-to-dawn lighting control along with a delay action, which eliminates loads switching OFF due to car headlights and lightning. Swivel with 1/2"-14 NPSM threaded stem. 1000W Ballast / 15 Amp Tungsten / 8.3 Amp Ballast / 120V

## NTERMATIC\*

## **K4100 Series Stem Mount Photo Control**

Other voltages available



Stem mounting, thermal-type control. The photo controls provide dusk-to-dawn lighting control along with a delay action, which eliminates loads switching OFF due to car headlights and lightning. 1/2"-14 NPSM threaded stem. 1000W Ballast / 15 Amp Tungsten / 8.3 Amp Ballast / 120V



## **Decorator Spring Wound Timers**

Designed to replace any standard or decorator style wall switch, single- or multi-gang. Mechanical timers do not require electricity to operate. They automatically limit the ON times for fans, lighting, motors, heaters and other energy consuming loads.

SPST, 7 Amp Tungsten, 125VAC



Time Cycle	lvory With Hold	White With Hold
15 minute	FD15MC	FD15MWC
30 minute	FD30MC	FD30MW70
60 minute	FD60MC	FD60MWC

#### XNTERMATIC:



#### 156T1978A

Time Clock Trippers, On/Off, use with T100, T100-20, T7400B, T7800B, WH10, 30, 40

#### NTERMATIC\*

**146MT494A** White **146MT573** Almond

Intermatic Time Switch Replacement Knobs Used on FD Series Timers



#### NTERMATIC

# 24 Hour Electronic (28 set points)

An easy way to upgrade from a basic mechanical time switch to an electronic time switch. Allows up-to-the-minute programming, battery backup for power loss, up to 28 events total, and automatic daylight saving time corrections without the need of user interaction.

Schedule a different operation everyday! Single pole, single throw

ET8015C 120-277V

Two circuit SPST or One circuit DPST

ET8215C 120-277V



\*Astrononical Series allows dusk/ dawn settings without photocell.

#### NTERMATIC\*

#### 24 Hour Dial

Dependable time switches can handle electrical loads up to 40 A per pole and allow for up to 12 ON/OFF operations per day. A manual override switch provides added convenience. Designed for industrial, commercial and residential applications.

Single pole, single throw T101-70 125V, 2 HP T102-70 208-277V, 5 HP Double pole, single throw T103-70 125V, 2 HP



#### LEVITON

#### LTB15-1LZ

Decora Preset 15 Minute Countdown Timer - 120VAC, 60Hz, 1800W Incandescent, 20A Resistive/Inductive, 1HP, single pole 3-way or more locations, four preset buttons for 2-5-10-15 minutes, neutral required. White assembled on device, ivory and light almond included.



## **Locations Across Canada**

Stop in one of our Amre store locations to see our great selection of products.



www.amresupply.com 1.800.661.9891





#### **MOTOROLA**

#### **More Power Than Family Radios**

#### UP TO 32KM

#### T200

Motorola 2-Way Radio. 32km range, 22 channels, dual power, keypad lock, accessory jack and much

more. Compatible with any radio. Incl: 2 radios, 1 wall charger with Y cable & 2 NiMH battery packs, 2 belt clips.





#### **RDU4163D**

Motorola Onsite Business Radio Up to 4 watts of power, 2 out of box 2UHF frequencies w/39 analog/83digital codes

- Up to 16 channels Preprogrammed channels 18.5 hours battery life w/battery save
- Advanced voice activation 3 Audible call tones
- Includes battery, drop-in charger and spring belt clip



#### 30 Floor/350,000sqft Coverage!

#### RDU4103

- Motorola Onsite Business Radio
  \* Up to 4 watts of power, 2 out of box
  \* 2UHF frequencies w/39
- analog/83digital codes
- Up to 10 channels
- \* Preprogrammed channels
- 18.5 hours battery life w/battery save



UP TO 8KM



#### **CLS1413**

Motorola 2-Way Business Radio. 8km 200 000sqft or 15 floors range, 4 channels, LCD display and many more features. Incl: Lithium ion battery, charger and swivel holster



#### 20 Floor/250,000sqft Coverage!

#### RMU2043

Motorola Two-Way Business Radio

- 1-4 channels up tp 250,000 sq ft/20floor coverage
- 2 Watt UHF frequencies 219 PL/DPL codes
- Channel announcement with voice
- Up to 15 hours battery life w/battery save mode
- \* Includes battery, drop in charger, swivel belt holder



**IS-401B** 4-Wire **IS-400B** 5-Wire

Low profile 3 button intercom. 3.5" speaker. 450hm, IB-10A plaster ring or IB-2A Backbox sold separate.

8-1/16"x5-5/16". IS-401B uses MA-485A amp, IS-400B uses MA-210 amp. Used most commonly with G series or M3000 lobby panel.

# Order by 4pm for 24-48hr shipping to almost anywhere in Canada!

#### MIRCOM

1150 Call Tone IS-92BZ Buzzer

Handset comes with buzzer and release button mounts on standard electrical box. Lift the handset to communicate then press a button to permit entry. See website for specs.





SW-065 White MIRCOM Intercom Push-Button



#### **BK120NBWH**

Door bell chime kit. Dimensions: 5" x 9" x 2". \* Two unlighted buttons, chime and transformer.



## existing wiring!

#### DCAM100

146

bell Camera. Motion-sensing camera works day or night, speak to anyone who rings the doorbell or convenient do-not disturb feature.



#### SL-6151-C

Plug-in

Wireless Plug-in door chime kit. White, Up to 75ft, 2 note, c/w 1 push button



## 667-1

715W-1-C White Door bell pushbutton only, un-





#### SL-6150-C

Wireless Battery operated door chime kit. White, Up to 100ft, c/w 1 push button



#### SL-6144-A

Wireless Plug-In door chime kit with strobe light. For hearing impaired or noisy environments. White, Up to 75ft, c/w 1 push button

# Works with

Nutone Knock Smart Video Door



## Black

lighted, for wired door chimes





PB-01L White AirKing lighted doorbell push button for wired door chimes



#### SL-6197-B

Wireless Push button only. Off-White, Up to 150ft, Surface mount. Use with wireless chimes



#### **Urinals**



**6590001.020** Washbrook™ flowise® universal urinal. Ultra High Efficiency, Low Consumption 0.10 to 0.8gpf (0.5 to 3.8L.pf). Flushing rim. 3/4" inlet spud, outlet 2" (NPTF) 2 Wall hangers and meets ANSI. Universal top spud



#### 6550001.020 White

Allbrook Flowise Urinal Ultra High Efficiency (1.9-3.8 lpf), Flushing rim, Siphon jet flush action, 3/4" inlet spud, Outlet connection threaded 2" inside (NPTF). Wall hanger, Meets ANSI requirements



#### 6042001EC.020 White

Decorum Urinal (0.125gpf (0.47Lpf) High Efficiency. Sleek, modern, compact vitreous china design. Deep sump reduces splashing. EverClean surface, 3/4" inlet spud. Wall hangers included



#### 6002001.020 White

AmStd Pintbrook Urinal. Ultra high efficiency (0.47 Lpf/1.9 Lpf) powerful washdown, superior splash protection, 3/4" top spud, outlet 2" NPT, hangers included.

#### **Toilets - Commercial**











#### Madera FloWise

3451001.020 15" Rim Height

3461001.020 16.5" Rim Height (ADA)

Elongated floor mount flushometer valve toilet, 1-1/2" top spud

- High Efficiency 0.9 to 1.6gpf (4.2 to 6.0Lpf)
- EverClean Surface.
- Fully glazed 2-1/8 trapway
- 10" or 12" rough-in
- Condensation channel

Rapidway 3 Bolt **3445J101.020** Top Spud

unique 3 bolt design

- Seat sold separate

- Powerful direct-fed siphon jet action
- 10" x 12" water surface area



#### **Afwall Millennium FloWise** 3351101.020

American Standard Elongated wall-mounted toilet, 1-1/2" top spud, HET when used with HE flush

- High Efficiency 0.9gpf to 1.3gpf (4.2lpf to 6.0lpf)
- Condensation channel
- Powerful direct-fed siphon jet action
- Fully glazed 2-1/8" trapway
  10"x12" water surface area
- Seat sold separate
- 26" x 15" x 14"
- 1000g MAP

American Standard



Unique 3-Bolt Re-launched!





## 034638-0070A

AmStd Conical Sponge Urinal Washer. 2" diameter.



#### 047068-0070A

AmStd Urinal Strainer. Stainless Steel. For Washbrook urinal.



# - 2-1/2" Trapway, condensation channel - 25" x 14" x 15-1/2" Elongated Bowl

- 1-1/2" spud, 10"x12" water surface - Low consumption 1.6gpf/6.0Lpf



**ULN220** ULN220A 2" x 1-1/2" ULN220C 1-1/4" x 1-1/4" ULN220BC 1-1/2" x 1-1/2" ULN220D 1" x 3/4" Water Closet and Urinal Spuds

Complete Brass **ULN231** ULN231A 2" X 1-1/2" ULN231B 1-1/2" x 1-1/2" ULN231C 1-1/4" x 1-1/4" ULN231D 3/4" X 1"

Spud Gaskets only



American Standard elongated wall mount toilet,



#### WES-150

Sloan/Falcon Waterfree Urinal Cartridge Kit.

Lasts approx 7000 uses. Includes 1 each Cartridge, Key, Sealant Package, Glove and Disposal Bag



#### 7501-006

Harveys No.6 Urinal Wax Ring. Fits



Urinal wax ring, urethane sponge to provide resiliency. Fits 2"



Wax Free Urinal Seal. Fast, easy installation, long term solution even reusable on the same urinal during service. Strong, flexible adhesive creates a positive seal



with the urinal, fits 2" drain

## Trust Amre for all of your commercial washroom solutions!

- Quotes Available on All Brands
- Waterless Urinals & Water Saving Solutions
- Fixtures & Repair Parts















American Standard

# American Standard

#### Colony

- 12" rough-in
- 2" flush valve & 2" trapway
- PowerWash rim scrubs bowl w/each flush
- Seat not included
- Also available in Bone

#### Bowl:

3251D101.020 Round 3251C101.020 Elongated 3251A101.020 Elongated RH

Tank:

4192A004.020 6L/Unlined

4192A104.020 4.8L/Unlined

4192A154.020 4.8L/Lined



#### **Cadet Pressure Assisted**

- Pressure assisted siphon-jet flush
- 12" rough-in

- Seat not included

3481001.020 Elong, REG, 15"H

3483001.020 Elong. RH 16.5"

Tank:

4142100.020 4.2L



#### Vormax Flush system! Perfect for hospitality

#### VorMax flushing technology cleans 2X better

- 12" rough-in
- EverClean® Antimicrobial Surface CleanCurve™ rim eliminates area
- where dirt hides
- 2-1/16" trapway
- Dual injection flush valves
- Seat sold separate

#### **Bowl**

3870A101.020

Elong. Right Ht. 16.5"

Tank 4270A104.020

Unlined - 4.8L

- Fully glazed 2-1/8" trapway
- ADA approved
- Sanitary bar on bowl10"x12" water surface

- Also available in locking lid

4142016.020 6L



#### **Evolution 2**

- 12" rough in
- Fully glazed 2" trapway
- 2" flapper flush valve
- Seat not included
- Siphon action bowl with direct fed jet and excellent rim wash
- 9" x 8" water surface area
- Sanitary bar on bowl

#### Bowl:

3061001.020 Round

3068001.020 Elong. Right Ht.

Tank<sup>•</sup>

4061016.020 Unlined - 61

4061128.020 Unlined - 4.8L

## PRO Advantage



## **Pro Series Advantages**

- Exclusive to trade industry
- EZ Install tools included
- Metal trip lever and metal fill valve shank
- Not available in box stores



#### Champion 4 Pro

- 12" rough in
- Fully glazed 2-3/8" trapway
- Low consumption 1.28gpf/4.8Lpf
- 4" piston action Accelerator™ flush valve
- seat not included
- PowerWash Rim scrubs bowl
- EverClean Surface
  1000g MaP Score



#### Bowl:

3195B101.020 Round Right Ht.

3195A101.020 Elongated Right Ht.

Tank:

4225A104.020 Unlined - 4.8L

4225A154.020 Lined - 4.8L



#### Cadet Pro 6L and 4.8L Flowise

- Fully glazed 2-1/8" trapway
- 9" x 8" water surface area
- 3" flush valve w/chemical resist. flapper
- seat not included
- PowerWash Rim scrubs bowl
- EverClean Surface 1000g MaP Score



Bowl: 3517D101.020

3517B101.020 Round Front Right Ht.

3517C101.020 Elongated

3517A101.020 Elongated Right Ht.

Tank 12" Rough-In:

4188A004.020 Unlined - 6L

4188A104.020 Unlined - 4.8L

4188A054.020 Lined - 6L

4188A154.020 Lined - 4.8L

4188B104.020

Tank 10" Rough-In

4188B004.020 Unlined - 6L

Unlined - 4.8L







A Self-cleaning toilet that cleans and removes stains with a simple press of a button! #714AA154.020 at AmreSupply.com

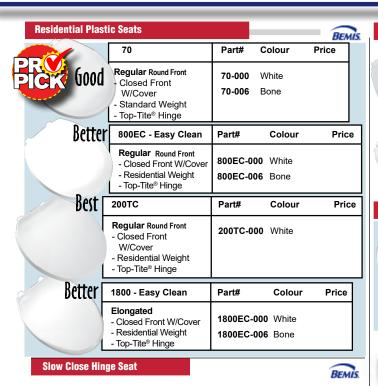






## Toilets

## seats . commercial . residential





#### Whisper · Close®

Slowly and quietly closes with a tap, eliminating slamming and pinched fingers. EasyClean & Change. Seat removes easy for cleaning and replacement

Resilient plastic, solid molded-in color resists chips, wear and stains.



	Part#	Price
Round - Plastic Seat - Easy-2-Clean - Lift-Off - Slow Close Hinge Seat - Heavy Weight	730SLEC-000 White	



	Part#	Price
Elongated - Plastic Seat - Easy-2-Clean - Lift-Off - Slow Close Hinge Seat	7300SLEC-000 White	
- Heavy Weight		



	Part#	Price
- Easy•Clean &	200E3NL White Round 1200E3NL White Elongate	d



iLumaLightTM - 8-hour night light provides the perfect amount of illumination.

Precision Seat FitTM - 1/2" front to back adjustability provides the perfect bowl fit

STA-TITE® Seat Fastening SystemTM - Never loosensTM

Super Grip BumpersTM - Prevents the seat from shifting on the toilet bowl, providing greater stability

Recidential Mo	Ided Wood Seats			
nesidentiai wo	lucu woou scals			ВЕМІ
	500PRO - Easy Clean	Part#	Colour	Price
	Regular Round Front - Closed Front W/Cover - Top-Tightening Ultrahinge™	500EC-000	White	
	1500PRO Easy Clean	Part#	Colour	Price
	Elongated - Closed Front W/Cover - Top-Tightening Ultrahinge™	1500EC-00	<b>00</b> White	
Commercial Pla	stic Seats			BEMI
		1		
	1955C	Part#	Colour	Price
	- Open Front Less Cover - Heavy Weight	1955C-00 1955CT-0	00 White	
	- Stainless Steel Com Sta-tite fastening sys		l Front <b>00</b> White	
-	1950	Part#	Colour	Price
	- Open Front With Cover - Heavy Weight - Non-Corrosive	Elongat 1950-000 1950SS-		
	Hex-Tite™ Bolts and Wing Nuts - *300 Series stainles steel hardware	950-000		
2	1240 - Eljer	Part#	Colour	Price
	- Fits Eljer Emblem bowls - Top-Tite® Hinges	Elongat 1240205	White	
	- Non-Corrosive Bolts and Wing Nut	Rounded 124-020	d Front 0-000 White	
Duille in Date.				

#### **Built-in Potty Seat**<sup>T</sup>



#### Great for daycares, schools and home! Built-in Potty Seat™

Secures magnetically into cover when not in use

to reduce clutter. Child seat removes when no longer needed or for easy cleaning.

Accommodates both adult and child users.



	Part#	Price
Round WhisperClose slow close design Sta-tite fastening EasyClean & Change hinges for easy clean- ing and changing.	483SLOW-000 White	



	Part#	Price
Elongated WhisperClose slow close design Sta-tite fastening EasyClean & Change hinges for easy clean- ing and changing.	1483SLOW-00 White	0



## flanges . wax rings . bolts

#### 42443

SetFast Self Adjusting Closet Bolts.

- No cutting
- Solid brass/S.S.
- Slotted design for no spinning
- 5/16" x 2-1/4
- Adjust. no-tip nylon lock washer May not be suitable for raised or repaired flanges



#### **ULN206**

caps

5/16" X 2 1/4" Solid Brass Closet Coupled Bolts C/W Nuts, Washers (Pair)

No more lost bolt

**ULN258S** 2/pk

fit different bolt sizes.

602292



#### ULN206L

Length

5/16" x 3" extra length solid brass closet bolts, c/w nuts & washers (Pair)



**84** 5/16" x 2-1/4" Closet Plastic Bolt, Molded Pyramid Shaped Base and "Ears" Lock Bolt Into Flange Tracks. Sold in





5/16" x 2-1/4" closet screws, solid brass, c/w nuts & washers (pair)



GREAT PRODUCT

**ULN258** 

White, American Standard Snap-on Plastic Bolt Cap Cover C/W Flange



ULN259S Toilet shims 4/pk



**300J** Hard Clear **7300J** Soft White Toilet shim (wedge). Hard or soft available.



#### 1012

Toilet Cover Plate (Shoe). White plastic, Saves removing damaged flooring. Caulk & seal design. 13" x 23-1/2"



**603019** Flush **602250** Adj.

ABS toilet floor flange.



Off-set 4" x 3" ABS toilet

Deluxe thread on toilet floor

bolt caps. Includes inserts to

21013

Quick Ring, Unique Screw Hole Tabs Allow the Quick Ring To be Attached to Wood or Concrete Sub Floors



1018K

Toilet Bowl extension kit, Includes 3 self sealing rings, 1/4" x 3-1/2" closet bolts, nut and washers.





**43651** 4" **43654** 3"

PVC Twist-N-Set closet flange. Replaces broken cast iron closet flanges, installs without tools and no need to tear up existing floor.



**43650** 4" **43655** 3"

Installs easily without tools No need to tear up the existing floor Gasket expands to fit service weight, heavy weight and no hub soil pipe



386-080 Light 386-140 Heavy

4" Brass toilet floor flange, 4 hole



ULN288 ABS toilet floor flange



#### SF-100

Fix-a-flange. repairs broken toilet flange, simply place under broken area and tighten nut.



007070

Perfect for use while changing toilets!

Solidifies water for

Spills Gel formed

Non-toxic, Lo-V.O.C.

in 4 minutes

31418



FTS-3 3" FTS-4 4"

Fernco's Wax-Free Toilet Flange. Fits inside of plastic, copper or cast iron drain pipe.



001035

No Seep No.1 Standard Wax, fits 3" & 4" lines, with horn



## 31188

Max-Wax wax seal with horn, fits 3" to 4" waste lines 40% thicker wax ring with a polyethylene sleeve to assure a tight seal



Bol-Wax No.1 Standard 8

ZURN

easy toilet removal Prevents Water



#### Z-1210-57

Zurn Neo-Seal closet gasket kit. Closed-cell Neoprene resistance to water, petroleum products, similar chemicals, excellent resiliency to rotting. Dual sided peel and stick adhesive backing for clean and efficient installation.



#### **3270-001** 12"

Toilet Installation Kit.

Includes 12" stainless steel supply line, wax gasket with flange and closet bolts



## plumbing . gaskets . tank bolts





#### C7715-5

Water Matrix Toilet Tank Bolt Assembly Kit. c/w 2 bolts - 5/16", 2 rubber washers, 2 brass washers, and 2 nuts. For use with N7715 tanks.





Water Matrix Proficiency Toilet Tank To Bowl Gasket. For use with N7715 tank



#### **ULN209**

5/16" X 3" Tank To Bowl Kit Includes: 2 Solid Brass Bolts, 2 Solid Brass Nuts, 4 Solid Brass Washers, 4 Laminated Washers & 1 Sponge Gasket MP19



#### ULN209A

5/16" X 3" Tank To Bowl Kit With Extra Heavy Crane Type Sponge Gasket MP20



For 4" American Standard



#### 738756-0070A

American Standard Toilet Tank Gasket and Bolt Kit. For 2pc 4" Champion models.



#### 2116

5/16" X 3" Solid Brass Closet Coupled Tank Bolts 2/pk. Larger diameter washers



#### ULN209BF W/Wing Nuts 5/16" x 3" Solid Brass toilet tank bolts c/w additional wing nuts, 2/pk



**ULN234** 

Extra Heavy Tank To Bowl Gasket



#### ULN234A

3" Sponge rubber toilet tank to bowl gasket, fits Am.Std and many other 3"



**ULN226** 1/2" X 4" **ULN227** 3/4" X 4"

Sponge Rubber Closet Gaskets



**ULN233** 

Sponge Rubber Tank To Bowl



9BU062E

Toto Aquila Tank to Bowl Gasket.



**ULN209KH** (GP51487) Kohler Tank to Bowl Gasket kit



C2216-28

Niagara Toilet Tank to Bowl Gasket.































www.amresupply.com



**Parts Distributor for** most major brands of toilets

Any Brand . Any Model . Any Job Call us with your toilet model# today!





## gaskets . flappers . plumbing



For 3" Cadet Pro Toilets



7381193-200.0070A

American Standard 3" flapper. Fits most Cadet Pro models. (540A)



#### 738920-0070A

American Standard 3" Flapper White, 1.6 GPF. Chemical Resistant Flapper. For Tank 4021, 4019, 4021 500 and 4027



#### ULN214AL

Long Life rubber snap on seat disc for American Standard No.5 flush valve, Non OEM, 1/pk.





5103

American Standard seat Disc, Fits All American Standard -. Actuator Flush Valves, Snap on or thread. type actuators, & chlorine-resistant material



ULN214G (O.E.M.)

American Standard Snap-On Disc Premium quality



ULN230AS (7301111-0070A)

American Standard Champion 4 flapper seal. Non O.F.M. 4"





ULN213L

Hornet Long Life vinyl/rubber flapper with chain and hook.. New Style Crane, Non OEM, 1/pk



**ULN213** 

Crane New Style, Crane Replacement Flapper with Chain and. Hook Fits ULN218



10090

Coast Blue toilet flapper, universal with rubber strap



ULN213A (53206)

Coast Blue Vinyl, chlorine resistant, Crane Replacement Flapper with Chain and. Hook Fits ULN218



11345

Eljer white plastic stainless steel chain Fits ELJER - LOW BOY, WINDSOR, CANTERBURY Styrofoam ball



#### ULN212EL (495-6036-00)

Eljer flapper and chain with counter balance for insulated tanks





10156LC

Korky/**Kohler** 2" Hinge Style Toilet Flapper. Fits some 1pc models. Premium Chlorazone rubber. Fits OEM 84995 & 1000490



#### 10155LC

Korky/**Kohler** one-piece toilets Premium red Chlorazone rubber resists chlorine Embedded styrofoam float Replaces **KOHLER** #83064





**GP87449** 

Kohler 2 Piece Toilets, 2" Flushvalves





GP1059291

Kohler Toilet Flush Valve Seal. For all class 5 and 6 canister flush style toilets. 3-1/2"D





GP85160

Kohler 2 Piece Toilets, 2" Flushvalves





GP1078440

Kohler 1 Piece Toilets, 2" Flushvalves



152

www.amresupply.com



**ULN213KH** (GP1078441) Kohler Class 5 flapper, 3-1/4"

**Toto Universal 3" Flapper** 

Includes instructions for settings and install per Toto model to insure perfect flush. Adjustable chain and arrow for volume/closing speed.

Replaces THU138S, THU175S, THU331S, THU140S, THU299S, THU253S, THU277S, THU347S, THU275S, THU332S and THU369S

**THU499S** 

#### Hornet For 3" toilets



ULN213HL 3" Long Life Vinyl Hornet™ Flapper, Long life vinyl 3" flapper with chain and hook. Fits American Standard, Toto, Jacuzzi, and most 3" flush valves

Improved design

# **PREMIUM**



ULN214L Long Life vinyl Hornet universal flapper with chain

#### Fluidmaster





555CC

Fluidmaster Flush Valve Repair Kit. 5 minute install, no tank removal. Fits on existing valve seat. Adjustable

## Long Life **PREMIUM**





55K

Korky universal flapper, premium red chlorazone rubber resists chlorine

## **THU257**

Toto OEM 2" Toilet Flapper





ULN214E Fits All Replacement Flapper With Rubber Strap (Fits Most Flush Valves)



**ULN214** Fits All Replacement Flapper with chain (Fits Most Flush Valves)



3" Universal flapper restores the original performance of all major brands and models, including Toto, Kohler, Eljer, American Stan-dard, Gerber, and Mansfield.



Replaces old tank ball or worn flapper. Easy to install, fits most



501C Fluidmaster, Bullseye Super Flapper. Thermoplastic flapper, won't rot, Outlast Vinyl or Rubber, Attached to a rigid frame for better alignment



Fluidmaster Universal PerforMAX High Performance Toilet Flapper. Adjustable for max performance and water savings. best for 1.28-3.5gpf toilets



503C Fluidmaster Universal Toilet Flapper. Works on most toilets with or without mounting ears



Fluidmaster universal long life toilet flapper with chain and hook



7381129-200.0070A American Standard 2" Flapper



Frugal flush toilet flapper, with chain and hook.



ULN230A Mansfield 211 Flush Valve Seal



**FLAPPER-2** Western Pottery Toilet Flapper. 2.5" (2-1/2")



FLAPPER-3 Western Pottery Toilet Flapper, 3"



5100 Fluidmaster Universal Tank Ball Flapper. With brass rod.



C7715-1 Water Matrix Proficiency BSB Kit. Older style



C7715-3 Water Matrix Proficiency Air Tube, works with older style BSB Kit only.





## flush valves . buckets

#### **Flush Valves**





**ULN218A** Tall American Standard Short Flush. Valve Assembly C/W Actuator. (QH-3161/QH-3165)





**ULN214B** (QR-9350) #5 American Std. Flush Valve Actuator Assembly Only. With premium flapper disc



**3174.002-0070A**American standard champion flush valve assy, 4"



**3280.040-0070A**American Standard 4" flush valve for 1pc Champion 4 and Porcher 1 pc toilets



For 3" toilets



**ULN218PL** (738921-101.0070A) American Standard 3" Flush Valve Assembly. Fits Cadet 3 & Jacuzzi Perfecta models.



**ULN218D**OEM 210 (13L) **ULN218E**OEM 211 (6L)
Mansfield Flush Valve



mansfield



2255907 Mansfield Flush Valve Stop



**507AK**Fluidmaster Universal Complete
Flush Valve Kit. For 2" flush
valves. Includes flush vale, gasket,
locknuts, brass bolts, ss washers/
nuts, and rubber washers



**507A**Fluidmaster Universal Toilet Flush Valve. Fits 3.5gpf toilets



**ULN218**Plastic Flush Valve w/Flapper
Unit (CSA) 3903



**C4416-2** 4.8L **C2216-2** 6.0L Niagara Dump Bucket



**THU224**Toto Aquia Dual Flush Valve Assembly



V221 Vortens Toilet Dual Flush Valve Assembly. Fits Rhodas ADA DF, Vienna EL DF, Vienna RF DF 3436 & 3437





**C7715-6**Water Matrix Proficiency Flush Valve. Old style.



C7715-10 Water Matrix Proficiency Flush Valve. Newer style. N7



FV-REG Western Pottery Toilet Flush Valve. Fits models T8, T5, LP, HP Tanks



## ballcocks. fill valves

NIAGARA

#### **Ballcocks (fill valves)**





ULN228MT 11.5" (88)
Mansfield Plastic, anti-siphon
Adjustable water lever Unified
construction. Includes 8" float rod,
8" refill tube, acetal locknut and
coupling nut





C2216-9 Niagara fill valve kit, fits model 2216, 6L



C2216-RK2 Niagara copper supply kit



**528C**Korky QuietFill Fill Valve.
Extremely quiet, fits all brands, easy to install and adjust, no tools required



Pro Grade Most Universal Fill Valve!



**528PRO**Korky Pro Grade fill valve. Adjustable refill delivers the right amount of water to the bowl to provide OEM performance. Fits Kohler, Toto, AmStd etc. 1.28/1.6/3.5GPF, quiet & Pro construction



**400A**FluidMaster Adjustable Ballcock
Assembly Complete, Anti-Siphon



PRO45 Standard
PRO45B Brass Shank
Fluidmaster Pro Series fill valve. Ultra quiet operation is the quietest on the market and minimalizes water hammer



Toilet Tank Fill Valve. Most quiet and powerful on the market. 2X greater refill rate. Perfect for any toilet including HET models

Fluidmaster



**400LSCPRO** 10" to 14" Prevents damage from broken tanks. Leak Sentry Pro Ballcock stops noise & dripping, won't overfill toilet bowl



**400AK**Fits most 2 and 3-bolt tanks. Includes 400A fill valve, chrome tank lever (universal) 3 bolts + tank gasket, dial-a-flapper flush valve.



400CC
Features the proven 400A Fill
Valve and the rugged Bull's Eye®
Super Flapper (501). Flapper is
chlorine-resistant for harsh water
regions



M5350
Moen M-Line Universal Toilet Fill Valve. Handles inflow water of any speed and pressure.



**ULN228E**Hush Flo Short Ballcock with
Adjusting Screw-Saves Water.



**TSU99A**Toto Universal Fill Valve Assembly. Adjustable style, for use with all TOTO toilets.



RV-10 T8, T8-HP, T8-HET RV-12 T5, T8-LP Western Pottery Toilet Fill Valve.



**A60**Anti-Syphon 9"-13" adjustable ballcock float not included

## handles . ballcocks . repair kits

## **Ballcock Repair**



**ULN237** Hoover Ballcock repair kit



**ULN239** Coast ballcock repair kit



**ULN244**Complete Repair Kit For. American Standard Plastic. Ballcock QR9506



**242C**Diaphragm For Fluidmaster Ballcock



**THU123**Toto Lavelle Fill Valve Cap With Diaphragm



**ULN229T**Hoover 4 screw toilet ballcock top assembly



**ULN222** 4" X 5" Poly Tank Float P83



ULN265 9" Brass float rod

Fluidmaster

## Handles



1082W White 1082 Chrome American Standard replacement plastic tank lever, fits 4"-6". QH3987, Unique 45degree angle. White



ULN201BK White ULN201AK Chrome ULN201CK Bone 4-1/2" Plastic, Short Lever common for American Standard



ULN201T OEM 1063W Non OEM 6" Plastic, long lever for American Standard, 45 degree angle



ULN201A Short 5-1/2" ULN201 Long 8" Galtmaster C.P. Deluxe Tank Lever,



**ULN201MC** 10-1/2" Mansfield #41 toilet tank lever, chrome



**ULN200MW** White **1045** Chrome Mansfield tank lever, 9"



**N2201** Chrome Niagara handle repair kit



Order by 4pm for 24-48hr shipping to almost anywhere in Canada!



**681C** Chrome Sure-Fit Toilet Tank Flush Lever, Trims/Bends to fit most front, side and angle mount tanks. Self tightening lock-nut won't loosen over time. 4" - 8"



ULN200W White
ULN200CP Chrome
ULN200FK Bone
8-1/4" Plastic Long Lever, common for Crane

Western



**ULN200**Chrome Plated single lever tank lever Approx. 8"



**ULN201TL**Chrome Plated single lever tank lever.
Approx. 8"



1051

Kohler WellWorth II Side mounted plastic tank lever. Chrome plated



H-T8W White. Fits T8ULF
H-T8HPW White. Fits T8HP
H-T5W White. Fits T5
H-T8TU White. Fits T8ULF-TU
Western Pottery Toilet Flush Handle.



ULN200EL

Eljer side mount tank lever. Chrome-plated. For Emblem tanks



## levers . push buttons

# Toilet Repair





416283

Caroma Dual Flush Push Button. White finish. Use with Sydney tank.



TOTO

## THU225#CP

Toto Soiree Trip Lever, Polished Chrome Plated

TOTO



#### THU068#CP

Toto Drake Trip Lever, Polished Chrome Plated. (Use 1059 for Non Oem version)

TOTO



Toto tank lever side mount

#### TOTO



#### THU061#CP

Toto Carusoe Side Mount Trip Lever, Polished Chrome Plated



#### THU004#CP

Toto Trip Lever, Polished Chrome Plated

#### TOTO



#### THU164#CP

Toto Nexus Trip Lever, Polished Chrome Plated

TOTO



#### THU141N#CP

Toto Trip Lever, Polished Chrome Plated

#### TOTO



#### **THU191#CP**

Toto Lloyd Trip Lever, Polished Chrome Plated

#### TOTO



#### THU340#CP

Toto Dual Flush Push Button, Polished Chrome Plated

#### TOTO



#### THU314#CP

Polished Chrome Plated

Vortens



Toto Dual Flush Push Button,

# ULN201VW White

Vortons toilet tank lever. 8" plastic. Fits Vienna RF, Vienna ELX, and Rhodas ADA 3464, 3465, 3466 toilets





V189 Chrome, 9-1/2" Vortens Metal Tank Lever. Right Hand. Fits Palermo, Regency RF. Genova, and Velezza 3126. 3450, 3450-L, 3421, 3416.



V227 White, 7-1/2" Vortens Plastic Tank Lever. Side Mounted. Fits Forza ADA, Forza EL, Forza RF, Loretto ADA, Loretto EL, and Loretto RF 3469, 3475

## PATRIX





#### C7715-9

Water Matrix Proficiency Toilet Tank Push Button. Use with N77



# Order by 4pm for

24-48hr shipping to almost anywhere in Canada!

## Locations

#### Edmonton S 5020 - 75 St. (780) 461-2929 Fax: 780-465-4271

Winnipeg **1370 Sargent Ave.** (204) 775-8409 Fax: 204-786-5718

#### legaCenter 11413-120 St

(780) 426-2673 Fax: 780-784-1222

## Hamilton **16 Brockley Drive** (905) 560-2673 Fax: 905-560-2405

## MegaCenter #101. 5760 - 9th Street SE

(403) 243-6662 Fax: 403-243-9368

## MegaCenter 2161 Midland Ave.

(416) 412-7278 Fax: 416-412-7890

## MegaCenter 7671 Alderbridge Way

(604) 273-7377 Fax: 604-279-2310

#### London **1761 Oxford St. East** (519) 451-2300 Fàx: 519-451-3361

Saskatoon 411A - 50th St. E. (306) 955-2673 Fax: 306-955-3992

#### Windsor Unit 1, 5900 Rhodes Dr. (519) 250-0000 Fax: 519-250-8621

Surrey #101, 5433 - 152 Street (604) 575-9727 Fax: 604-575-5077

## MegaCenter Unit 5-4800 Eastgate Park

(905) 625-1267

## bathroom vanity

## Bathroom Sinks



0222000.020 White 0222000.021 Bone

Vinyl Sealing Rim Pull Down Clamps Included. 4" centerset. Front Overflow & Soap Dish Depression. 20.5" x 17". Faucet Not Included





0496221.020 White

American Standard Ovalyn Undermount Sink. China, unglazed rim, front overflow, c/w mounting kit, Bowl size 19" x 16"





0643001.020 White American Standard Studio Drop-In China Sink. Front overflow, self rimming. Single hole faucet. 21" x 17-3/4"

contrac. **CURTIS Semi Oval** 



4140BEW White Drop-in and Front overflow. 4" centerset. Replacement for the Crane Coronette 21" x 17-3/4" Faucet not included



0203000.020 White 0203000.021 Bone

Self Rimming, Vinyl Sealing Rim & Pull Down Clamps Included. 4" centerset. Front Overflow & Soap Dish Depression. 21" x 17". Faucet Not





1630004.020 White 1630004.021 Bone

D-shaped drop in lavatory basin with vinyl cush'n'seal ring, soap depression and pivot clamps, front overflow, 4" centers. 21" x 17" Faucet not included





0642001.020 White Drop-in with rear overflow, self-rimming, 4-3/4" deep curved bottom bowl, single hole faucet mount. 16-3/8" x 16-3/8"

contrac **CATALINA Oval** Vitreous China



4140BGW White Drop-in and Front overflow. 4" centerset. Great value replacement for most Oval drop-in sinks 20" x 16-7/8" Faucet not included

Colony Vitreous Čhina



0346403.020 White

American Standard Colony Vitreous china Lav Sink. Self rimming, 4" centerset. Front overflow, c/w template. 20-1/2" x 17-5/8" Faucet not included

American Colony II Fnamelled Steel



0202004.020 White

Self rimming countertop sink. 4" centerset. Front overflow. Clamps Included. 2 soap depressions. Front Overflow. 20" x 17". Faucet Not Included

**LOLAND Square** contrac. Vitreous China





4440BST White

Drop-in china sink with front overflow. 4" centerset. Template included. 21" x 18"

Faucet not included



**CAILYN Round** Vitreous China

FOREMOST.



4140BRW White

Drop-in and Front overflow. 4" centerset. Great value replacement for most Round drop-in sinks! 19" x 19" Faucet not included



#### American Lucernce



**0355012.020** 4" centers AmStd Lucerne Wall Hung Lavatory Sink. Front overflow, D shape bowl, self draining deck, back and side shields, Barrier Free. (Avail. in 8" or single hole) 20-1/2"W x 18-1/4"L

#### Kitchen Sinks

#### KINDRED



PSL2020/3 3 hole, Centre drain QSL2020/7/3\* 3 hole, Rear drain Single Sink. 20 gauge, 18-8, satin or mirror\* deck, brushed bowl. 20-1/2" X 20" X 7"

#### KINDRED



RD1831/7 Rear drain Double Sink. No ledge. 20 gauge, 18-8, mirror deck, brushed bowls, with spillway, 18-7/16" X 30-1/4" X 7

#### Service Sinks



14K White Utilatub Single Laundry Tub With Legs, 23" x 25" x 33". 20 gallon capacity. Leakproof, integrally molded-in drain with stopper. Includes finished steel legs with adjustable levelers. 4" center set faucet holes

## Declyn



**0321026.020** 4" Centers AmStd Declyn Wall Hung Lavatory Sink. Rear overflow, soap depression, faucet ledge, Barrier Free, with wall hanger, faucet not incl. 18-1/2"W x 17"L

#### KINDRED



PDL2031/3 3 hole. Centre drain RDL2031/3\* 3 hole, Rear drain Double Sink. 20 gauge, 18-8, satin or mirror\* deck, brushed bowls, with spillway, 31-1/4" X 20-1/2" X 7

#### KINDRED



RCM1826/3 3 Hole Sink and a half. 20 gauge, 18-8, mirror deck, brushed bowls. 18-1/8" X 26-1/2" X 7"

## American Murro





0955001EC.020 1 hole 0059020EC.020 Knee Guard **0062000EC.020** Lg. Acrylic Gd. American Standard Murro wall hung lavatory sink. Vitreous china with everclean, mount kit included, knee guard sold sep. Bowl Size 21-1/4"W x 20-1/2"W. White

0954004EC.020 4" centers

#### KINDRED



Centre drain Single Sink. No ledge. 20 gauge, 18-8, mirror rim, brushed bowl. 18" X 20" X 7"

#### KINDRED



RDU1831/7 Rear drain Kindred Double bowl, undermount sink, 20 gauge, 18-8 s.s.. Silk finish rim, brushed bowls. Sink has sound dampening pads. 17 3/4" x 30 7/8" x 7"

## FIAT.



FLTD-II White Fiat Double Laundry Tub With Legs, 40" x 24" x 33-3/4". In-cludes integral drain with stopper. Includes baked enamel steel legs with leveling devices.

#### FIAT



MSB2424100 24X24X10 MSB3624100 36X24X10

Fiat Molded Stone Service Mop Basins. Installed drain body with joint connector for a 3" drain pipe. Includes dome strainer and stainless steel lint basket.



**ULN1650** Lavatory Legs adjustable to fit a variety of china & enamel lavatories, chrome plated, 2" adjustment, 30" long overall

## kitchen/bathroom drains . P.O. plug . waste kits


#### **Waste kits**



3265-SJ Slip Joint 3265-DC Direct Con. OS&B 20 gauge brass continuous waste kit for 1-1/2" sinks (Kitchen), single outlet \*SJ shown in imagè



3267-SJ Slip Joint 3267-DC Direct Con. OS&B 20 gauge brass continuous waste kit for 1-1/2" sinks (Kitchen), dual outlets \* SJ shown in image





812-4RB 1-1/2" X 4" 812-6RB 1-1/2" X 6" 1-1/2" X 8" 812-8RB 812-10RB 1-1/2" X 10" 812-12RB 1-1/2" X 12" 22 Gauge Rough Brass Sink Tailpiece



6267-DC **Direct Connect** 

6267-SJ Slip Joint 1 1/2" Continuous Waste, Plastic, Center Outlet. \*DC shown in image



6265-DC **Direct Connect** 6265-SJ Slip Joint 1 1/2" Continuous Waste, Plastic, End Outlet. \*DC shown in image

3832-6CP 1-1/4" X 6" 3832-8CP 1-1/4" X 8" 3832-10CP 1-1/4" X 10" 3832-12CP 1-1/4" X 12" 3836-12CP 1-1/2" X 12"

20 Gauge chrome plated brass extension tubes with threaded ends





3850A-6 6" 1 1/2" X 6" X 20 Ga. 3850A-8 8" 1 1/2" X 8" X 20 Ga. Rough Brass Dishwasher Branch Sink Tailpiece (Connection For 1/2" Nominal Copper)



1 1/2" X 8" Dishwasher Tailpiece. Universal C/W Washers







3600Q-CP 1-1/4" X 6-3/4", Pop Up, Chrome plated, with Clicker Stop Top



**ULN672** 1 1/4" x 8" P.O. Plug with grid strainer, chrome





3697A 1 pc. 1 1/4" X 8" Brass Chrome plated P.O. Plug with Plug &





33W570 . po. 1 1/4 x 8" Brass Chron plated P.O. Plug with Plug & Chain 1 pc. 1 1/4" X 8" Brass Chrome



3600 2 pc. 1 1/4" X 6" Brass Chrome plated P.O. Plug with Plug & Chain



**ULN671** 1 1/4" x 11" Vanity drain plug, offset, cast brass grid strainers and elbow - commercial strainer



33W540 1 1/4" X 8" P.O. Plug With Mechanical Pop-Up Stopper. 1 Piece. Chrome Plated



Hybrid Mechanical, two piece. Pop-up 1-1/4" X 8"



3698P-CP 1-1/4" X 8", 1 piece Brass body Pop Up, Chrome plated.



1-1/4" X 8", 3 piece Brass body Pop Up, Chrome plated



## p-traps. washers



ULN437 1-1/2"/100PKG Q437 1-1/2"/ea.

Tailpiece washers Poly flanged



ULN438 1-1/4"/100PKG Q438 1-1/4"/ea.

ULN439 1-1/2"/100PKG Q439 1-1/2"/ea.

Q434

Q433 1-1/4"/ea. ULN434 1-1/2"/100PKG 1-1/2"/ea. Slip joint washers Rubber

ULN433 1-1/4"/100PKG



ULN317 1-1/4" R.B ULN318 1-1/4" C.P.

ULN449 1-1/2" R.B. ULN450 1-1/2" C.P.

Slip Joint Nuts





110BRBLF 1 1/4" Rough Brass P Trap, less flange



Slip joint washers tapered Poly

114BRBLF 1 1/2" Rough Brass P Trap, less flange



110XBDCP 15" Extra Long 1 1/4" X 20 Ga. C.P. P-Trap With Deep Flange & Brass Nuts



114BDCP 1 1/2" X 20 Ga. C.P. P Trap With Deep Flange & Brass Nuts



FT-150 Flexible Drain Trap There's no faster, easier way to replace 1-1/4" or 1-1/2" plastic or metal drain traps than with Fernco's Qwik Trap.



10227 **Ground Joint** 10227-1 Washer joint 1-1/2" J Bends with captured nut



10140-CP Chrome 10140-RB Rough Brass 1-1/2" Ground joint, J Bends



10100-CP Chrome 10100-RB Rough Brass 1-1/4" Ground joint, J Bends





1-1/4" 10R 1-1/2" 14R

20 Gauge chrome plated brass repair P Traps. Shorter length to slip onto existing extension





602391 1-1/4" 1-1/2" 602409 ABS Schedule 40 P-Trap with adjustable union H x H



Adjustable Swivel P-Trap



103231E 1-1/2" without cleanout

The Canplas PermOseal® P Trap is unlike any other P Trap. Features a gasket, ball joint, union connection makes it easier for the installer to overcome installation problems, such as pipe misalignment and offset fittings.





ABS Schedule 40 P-Trap with adjustable union with cleanout  $H \times H$ 

#### **B**€BOW



602326 1-1/2" Solid ABS P-Trap solvent cement



860 1-1/4" 1-1/2"

Chrome plated brass slip joint



864 1-1/2"

Chrome plated brass slip joint couplings, 45 degrees



Chrome plated brass slip joint couplings, 90 degrees



# Sink Repair

## plugs . basket strainers . stoppers



209-801

Turn & seal style, stainless steel body & threads, brass nuts & brass tail piece incl. Replaces strainers found in most "KIL" sinks c/w ULN420B



ULN426C

Sink strainer w/tail 4", plastic arrow head basket. 2 step closure w/brass thread and cast





**ULN308** 

**ULN415** Laundry Tub ULN415A 1-1/2"

**ULN415B** 2"

Chrome plated shallow crumb cup



ULN420A

Stainless Steel Replacement Basket with Arrowhead Clip



**ULN418** 

Stainless Steel Shallow Crumb Cup Strainer 31-0017



Stainless Steel Replacement Basket with Large Neoprene Seal. Used as a Fit-All Replacement



**ULN420** 

Stainless Steel Replacement Basket w/Neoprene Push Down Seal



**ULN420B** 

Non O.E.M., Easy Seal Crumb Cup For KIL Strainer 980-1



11-0908

Kindred 1135b replacement basket strainer w/ball bearing



1-1/2"

1-3/4"

ULN420C

**ULN537** 

**ULN539** 

White Basin Plug

Strainer replacement basket, w/plastic arrowhead



31-0512C

Novanni conical replacement



**ULN502** 

ODELTA

**ULN347** 

80194923 OEM

5" Rubber sink stopper

Delta Pop-Up Stopper 5468.



ULN501B 1" - 1 3/8'

ULN501C 1" - 1 3/8" w/chain

White Fits All Basin Plug 0492





3698-1

3698-1 Kit 3698-2 Nut

3698-CLIP Clip Only Fits OS&B brand Pop-Up Rod & Strap with "V" Clip. For Most Popular Pop-Up Drains. 3 Pc.



14005LC

Delta replacement mechanical PO Plug stopper. 5.09" L x 1.35" Dia



Moen replacement mechanical PO Plug stopper. 5" L x 1.23" Dia



OS&B Drop Plug, drop stopper

**ULN532** 

162

Neoprene backwater preventer for sinks



Small 5" L x 1.22" Dia 14015LC Large 5.09" L x 1.35" Dia Universal replacement mechanical PO Plug stoppers.

ULN307A



ULN307C

C.P. Basin Plug Ring. (25/pkg.) 1135

Chain. Coupler (ea.)



**ULN307** ULN307D

**ULN357** per foot N.P. Brass Bead Chain. w/couplings. Per foot includes connectors



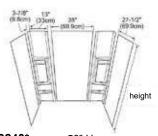
ULN307B

N.P. Brass Type "B" Bead. Chain Couplers (50/pkg.). 1133A



## spouts . tubs . surrounds





#### <mark>New!</mark> Thicker Walls





The Elite bathtub surround. Polycomposite, attractive and affordable, ideal for improving the look of any bathroom. 5-piece design. 6 shelves and 2 towel bars. White

\* Fits alcoves 49"-60.5" wide x 28"-31" deep \*\*Fits alcoves 49"-60" wide x 28"-31" deep





0184000.020 Left Hand
0182000.020 Right Hand
American Standard - Colony
60"L x 30"W x 16-1/4"H - White
Porcelain on steel construction. Recess Bath
with integral apron and tiling flange. End drain
outlet and above floor rough-in. Also Available in Linen, Bone or Silver Grey







**AM00495400.213** Tub Doors, Chrome **2530102.020** Tub, Right Hand **2530202.020** Tub, Left Hand

American Standard white acrylic tub with optional door and wall kit.

Tub:

60"W x 30"L x 18.5"H Acrylic high gloss finish, textured bottom, 3 sided tiling flange, curved apron design

Doors:

Chrome 60"W bypass, 1/4" glass, for use only with 2530 series tub

Walls:

60"W x 30"L x 58"H, direct to stud install, acrylic high-gloss everclean finish, 6 deep shelves



Designed for easy Retrofits to steel tubs



**1752102.020** Right Hand **1752202.020** Left Hand

American Standard Evolution II Acrylic Tub. High gloss tough acrylic surface with fiberglass reinforcement. Integral apron for alcove install, tiling flange, standard sized drain location for easy retrofit, contemporary design. 60-1/4"L x 30-1/4" W x 15"H



1113 Chrome Universal tub spout. Fits 3/4" or 1/2" thread, 1/2" slip fit and 1/2" nose thread. c/w wrench, teflon & adapters.



**ULN195F** Chrome With diverter, can be used as slip fit or 1/2" & 3/4", universal fit



**ULN197**Telephone shower diverter spout (top outlet) C.P. Threaded at wall



**ULN197A**C.P. Telephone Shower Diverter.
Spout (Side Outlet) 10-4014-8.
Threaded at wall end. 1/2" or 3/4"
threads





**2004-TP**Delta Slip-on non-diverter tub spout. Chrome Finish. 1/2" IPS



**ULN196D**Waltec tub spout, 3/4" coarse thread with 1/2" fine thread bushing threaded at nose end, chrome plated



2001-TP



**3931** Moen diverter tub spout 1/2" slip fit



**3142-095** Diverter spout, 1/2" threaded at nose end

**⊕**DELTA



U1072-PK
Delta Tub Spout Add-A-Shower
Extra-Long 5-1/4" Diverter Tub
Spout Slip-Fit and Threaded
1/2" and 3/4" Connections
Hose to Hand Shower



**ULN195**Diverter spout, pull up diverter with 1/2" or 3/4" thread fitting



Pull Up Diverter
2003-TP
Pull Down Diverter
Delta tub spouts with diverters,
½" Slip Fit connection





2002-TP
Pull Up Diverter
2005-TP
Pull Down Diverter
Delta tub spouts with diverters,
½" Threaded IPS connection

163

## Flashing Your Tub Surround





## drains . waste overflows . plugs







6040QK-CP Chrome OS&B ABS Offset waste and tub drain kit with clicker, pipe not





**6040CS**A.B.S. waste & overflow kit, Plug & Chain, Large strainer, with new slide on faceplate. pipe included





314CS-S Plug & Chain OS&B Brass Offset waste and tub drain kit.

**B**€BOIII



571711 Lift & Turn ABS Waste Elbow 1 1/2" Kit. less pipe, two hole chrome. plated finish, pull and turn. stopper, pipe not included

OS8B



URTKCLQ-CP





**URTKCLQ-CP** Chrome **URTKCLQ-BN Brushed Nickel** 

OS&B Tub Drain Update Kit. Change the look and finish of your Tub Drain in minutes & at a fraction of the cost of a full replacement. Incl. Screwless SlideOn faceplate & Clicker plug. \*Not for use with Lift & Turn closure, Trip Lever or Cable drains.

129-501

Bathtub Trim Kit gives a new look, includes faceplate with 1 or 2 hole mounting screw, fits most 1-1/4" and 1-1/2" thread size bath wastes

320CP-S 320CP-L 5/16" Post OS&B Push Pull cartridges, plastic chrome top, tub drain stopper, note post sizes

343CP-S



Commercial Grade Solid Brass

338CP-S



Chrome



1-5/8" X 16TPI 343CP-L 1-7/8" X 11.5TPI OS&B lift and turn drain assemblies, please note size of strainer and threads per inch, chrome top,

330BCP-S 1/4" Post 330BCP-L 5/16" Post OS&B Clicker cartridge, brass top chrome plated, used in tubs and lavs, note post sizes

Waste and overflow trim kit universal fit for 1-1/2" and 1-3/4" tip toe style

341CP 5/16" Post chrome, gasket available sepa-



tub drain stopper





OS&B Tip Toe Tub Drain Stopper, rately order 415OSB

338CP-L

164

Large Strainer. Brass. Accepts Large (5/16") Clicker® and Push-Pull. Coarse - 11-1/2 threads (per inch). Trade designation 1-1/2



Small Strainer. Brass. Accepts Small(1/4") Clicker® and Push-Pull. Fine - 16 threads (per inch). Trade designation 1-3/8".

**ULN501** 1 1/2" - 2" Bath plug





ULN199C Bevelled **ULN199TW** Tapered Tub Overflow gaskets

ULN199D Flat Tub Drain gasket for shoe strainer









ULN199B 1 Hole





324CP 2 Hole Waste & Overflow Plate, Chrome finish

350P Bar Only ULN198C Bar & Screw White plastic overflow tie bar with or without screw



Waste & Overflow Plate, Chrome

## hand showers . shower heads

# Tub Repair



2002 1.5 GPM P2001 2.5 GPM

Sure flow adjustable showerhead, brass ball joint

#### MOEN



12894 Chrome Moen Commercial Showerhead, arm and plate. 2.5gpm, vandal resist, adj spray, chrome plated brass

# ULN505L

ULN505LF 1.75GPM/Brass Ball ULN505B

2.5GPM/Plastic Ball Chrome A.B.S. Showerhead, High Strength

#### BrassCraft



**BC2102MB** Chrome Multiple spray: full, massage, combination & pause control. Finger touch adjusting ring.



RAI130-31 Chrome RAI130-32 White Showerhead 1 1/4 " Concentrated Fine Spray, 2.5 GPM

#### **⊘**DELTA



4141-TP Delta Shower head and arm kit. Chrome, 2.0 gpm

#### MOEN



6300EP Chrome 1.75gpm Moen Showerhead. 2-1/2" diameter, Easy clean

#### ◆ DELTA



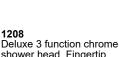
**675CPK** Chrome 675PK White Delta Showerhead. 3 setting, full cross, full body and massage. 2.5gpm



20D330 Delta Waltec FloTrol OEM shower head 2.2 GPM, solid brass, chrome plated

## 2036

Solid brass adjustable shower head. Chrome fin-ish. 1-3/4"dia. 2.0 GPM



shower head. Fingertip control. 1.5 GPM, chrome

#### 1204

Speakman style shower head. Chrome plated brass, 6 jet adjustment, 2.5 GPM





**52653-PK** Chrome Water Efficient 1.50 gpm WaterSense®

#### 



52634-20-PK Chrome 5-Settings. Delta Premium Touch-Clean® Water pause 2.0 gpm WaterSense®

## ◆ DELTA



52636-PK Chrome Delta 5-Settings, Touch-Clean® 2.0 gpm, Water-

#### ♠ DELTA



4900PK Delta Vacuum Breaker. Shower arm mount, chrome plated brass shield



**ULN503** 1/2" I.P.S. X 6" Brass Shower Arm With C.P. Flange 189



RAI033-42 White Rodam Economic Hand shower kit, 2.5gpm, w/ pause button, nylon reinforced hose & wall bracket.



BC2202 Chrome BC2201 White Brass Craft shower head. Anticlog rubber tips for easy cleaning. Tangle free hose design. Four settings. Includes 60" hose and mounting bracket.



RAI010-42 White RAI010-43 Chrome JUPITER Kit 4 Settings, Soft Spray, Massage, Soft Spray + Massage, Hose. White nylon reinforced hose w/brass & plastic fitting, and white shower arm

## 



59202-PK Universal Showering Fundamentals™ 4-Setting Touch-Clean®, 2.5 gpm, ADA compliant

#### **⚠**DELTA



54424-PK Universal Showering ActivTouch® 9-Settings Pause feature, 2.5 gpm, ADA compliant

## hoses . brackets

#### Head/Bracket Only



**ULN511SH** Standard White economy plastic personal shower head and bracket. Hose sold separately.



**Bungy Stretch** 

**Head Only** 



RAI252-31 59" to 78" RAI254-31 78" to 110" S.S. Bungy hose chrome, unique stretch capability and high quality. **⊙**DELTA Head Only



59462-B-PK\* Chrome 59462-WH-PK White 462PBPK\* White TouchClean, Flow Rate: 2.5 gpm, 1 setting, w/pause\* ODELTA
Head Only



59465-WH-PK White 59465-PK Chrome Delta Handshower Replacement Head. 4 Setting cross full, full, massage and cross/massage, 2.5gpm ODELTA
Head Only



**59434-20-PK** Chrome 5 Settings, Pause feature, ADA compliant 2.0 gpm



**58569-PK** Chrome Delta In2ition 2-in-1 showerhead and hand shower. 5-settings. w/ mount and hose

@DELTA

U495D-60-PK\* 60" to 82"
U494R-70-PK 70"
U494R-84-PK 84"
Delta UltraFlex® hose
White/Chrome Ribbon Hose
Two chrome metal conical
hose nuts. (Stretchable
metal)\*.

RAI139-32 White flexible 59" hose



RAI139-30 White nylon 59" hose



**ULN511E** 72" Chrome stretchflex pvc shower hose.



ULN511C 59" ULN511CS 72" Stainless Steel metal stretchflex shower hose.



**ULN511WBC**Hand Shower, Swivel Connector and Wall Bracket C.P. Metal with screws and plugs



RAI527-31 Universal swivel in solid brass chrome finish. Heavy Duty Quality



4002CPK Plastic U5002-PK Metal Delta solid brass handshower holder for pin mounts, chrome



RAI526-31 Solid Brass wall hook. chrome finish. Heavy Duty Quality @DELTA

10

**U5001-PK**Delta Handshower Wall
Pin Mount. Chrome with
clear pin.



RAI175-31 Chrome RAI175-32 White Wall Bracket. 3 positions ABS .



RAI170-31 Chrome RAI170-32 White Shower arm, ABS





**U6300-WH**ADA Compliant Grab
Bar Hand Shower
Mount. White. Fits
1-1/2" and 1-1/4" grab
bars.



**U4922-PK** Chrome Delta Universal Shower Arm Diverter for Hand Showers.

**ODELTA** 



U3401-PK Chrome Delta Adjustable Hand Shower Arm Mount. Mounts hand shower to shower arm **ODELTA** 



U4980-PK Chrome Delta Hand Shower Wall Supply Elbow. Replaces standard shower arm. Brass construction **⊘**DELTA



**U3001-PK** Chrome Delta Hand Shower Wall Mount.



ABS Fittings   ABS Schedule 40 Copper Adaptors HUB X SLIPJOINT For Waste Copper   Size   1-1/4"   1-1/2"   2"   601872   601898   601880   601906	ABS Trap Adaptor (female) HUB X SLIPJOINT For Sink Tailpipes   1-1/4"   1-1/2" x 1-1/4"   1-1/2" or 1-1/4"   601922   601948   601930   601963	SIZE 1-1/4"   1-1/2"   2"   3"   602961   602979   602987   602995	SIZE 1-1/2" 2" 3" 4" 4" X X 3" X X 3" X X 3" X X 3" X 3"	SIZE 1-1/4" 1-1/2" 2" 3" 4" 500882 600816 600932 600940	Size 1-1/4"   1-1/2"   2"   3"   4"   5"   5"   5"   5"   5"   5"   5	SiZE 1-1/4"   2"   2"   4"   4"   600718   600726   600742   600759   600767	SiZE 1-1/2" 601096 8 Schedule 40 1/4 Bend 22.5° SPIGOT X HUB	ABS Schedule 40 1/8 Bend 45° ELL SPIGOT X HUB   SIZE   1-1/4"   1-1/2"   2"   3"   4"   600965   600973   600999   601005   601013
ABS Fittings  ABS Schedule 40 Coupling H X H (Hub x Hub)  SIZE	SiZE 1-1/4" 1-1/2" 2" 4" 4" 601385 601393 601401 601419	SIZE 1-1/4" 1-1/2" 2" 3" 4" 601260 601286 601294 601302 601310	ABS Union SPIGOT X FPT   SIZE   11/2"   2"   602110   602128	SIZE 1 1/4" 1 1/2" 2" 4" 600049 600031 600049	ABS Schedule 40 90° Line Cleanout H X H (Hub x Hub)   SIZE   11/2"   2"   3"   4"   602854   602862   602870   600270	C B ABS Double Wye HXHXHXH AXBXCXD SIZE 11/2" 2" 3" 4" 600528 600536 600544 600551	Size 11/2" x 11/2" 600809	Don't to login to see wholesale pricing www.amresupply.com

## abs . hose clamps



112ABSP 1112"
2ABSP 2"
3ABSP 3"
AABSP 4"
ABS Plpe Sold by Foot, comes in 12 foot Lengths, we do not ship 12ft lengths, Not stocked at all locations

Size 1 1/4" 1 1/2"

SE BOW ABS FITTINGS

adjustable union H x H

Schedule 40 P-Trap with

602417

602409

1-1/4" **602391** 

a vent for plumbing. 20DFU rated. Ideal venting for island sinks, remode bathrooms and remodeling and more. ABS Schedule 40 fits 1-1/2" or 2" ABS. **39018** 1-1/2" or 2" Oatey Sure-Vent. Air admittance valve (AAV) Eliminate the need of

V-200 1-1/2"
OS&B Automatic Plumbing Vent.
Designed to prevent backflow of sewer gases and trap siphonage at the fixture.

3" X 1 1/2 **601575** 

3" × 2" **601583** 

2" × 1 1/4" **601559** 

2" X 1 1/2" **601567** 

601542

4" X 2" **601609** 

4" X 3" **601617** 

ж Ж

Bushing SPIGOT X HUB

Schedule 40 Flush 1 1/2" X 1 1/4"

FPW248CS 2" x 48"
FPW313CS 3" x 132"
FPW425CS 4" x 252"
Water Activated Fiberglass is a strong, permanent and economical repair. Works on virtually every kind of pipe and hose. Alternative to cementing, soldering, welding, sleeving and replacement. Works on wet, dry, clean, dirty or corroded pipes. Even works under water...salt or fresh.

24 gauge

**617-025** Copper **613-025** Galvanized Pipe Strapping. 25' roll.

600429

600411  $(A \times B \times C)$ 

600403

600395

1-1/4" **600387** 

Hose Clamps

Standard Gear design, 1/2" wide stainless steel

oand with plated screw

If You Can WRAP IT... You Can REPAIR IT!

POW-R WRAP REPAIR

**601799** 1-1/2" x 1-1/2"
1-1/2" ABS HxH Backwater Valve or Sewage Check Valves - ABS DWV Schedule 40.
Prevents back flow of sanitary sewer, storm sewer or septic systems. With access cover

1-1/4" 1-1/2" 1-3/4" 2"

2-1/4" 2-1/2"

Min 3.8°° 7/16°° 11/2°° 11/16°° 1-1-1/16°° 1-1-1/16°° 1-1-1/16°° 3-1/16°° 3-5/16°° 2-1/2°°

Park HNSGF HNSCF H

3-1/2" 4 4-1/4" 4-1/2"

Thin Band Gear design, 5/16" wide stainless steel

Max 5/8" 7/8" Min 5/16" 7/16"

band with plated screw

Part# HC6-4TB HC6-6TB

1 1/2" X 1 1/2" OR 1 1/4" **602011** 

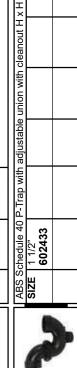
o, Hub			
Socket Cap	2" 602557	100700	
chedule 40 Socket Cap, Hub	1-1/2" 602540	0100	

ABS Schedule SIZE









602433



4" **602359** 

3" 602342

602334

602326

Schedule 40 P-Trap, solvent cement joint









601203

601211

601195

601179

4" X 2" **601245** 

4" X 3" **601252** 





4" × 3" **601773** 

601781

601757

601740

Schedule Adaptor to MJ Cast Iron

ABS



ABS Schedule 40 45° Wye H X H X H





SIZE

1-1/2" **6300** 

ABS/DWV Schedule 40 Dishwasher Bushing



SLIPJOINT [for sink tailpipes]

SPIGOT X

rap Adaptor

1 1/2" X 1 1/4" **601989** 

601997

601971

SIZE









**ABS Fittings** 

## rubber . clamps . pipe connectors

#### FERNCO.



QC-101 1-1/2" QC-102 2"

Fernco Qwik Cap, to cap pipe ends, cap for testing and for clean outs

#### FERNCO.



#### **DWC-100**

Dishwasher Drain Connector A = 1", B = 2-3/4", C = 1-1/4"

#### FERNCO.



QL-150 1-1/2" X 1-1/2" QL-200 2" X 2"

QL-300 3" X 3"

QL-400 4" X 4" Fernco Quick Elbow

#### FERNCO.



TC-150

Tubular Drain Pipe Connector. Fits both



FT-150

Qwik Trap, fast & easy way to replace 1-1/4" or 1-1/2" plastic or metal drain traps

#### FERNCO.



DTC-150 1-1/2" X 1-1/2" or 1-1/4" DTC-215 2" X 1-1/2" or 1-1/4"

Tubular traps to all common 2" drain piping.

1-1/2" and 1-1/4" both ends



tubular drain pipe

**QT-150** 1-1/2" x 1-1/2" x 1-1/2" QT-200 2" x 2" x 2"

**1279001** 1-1/2"

Adjusts for misalignment's

Flexitrap Flexible Rubber P-Trap. Will

replace all kitchen and bathroom sink traps.

Qwik Tees let you connect common household drain, waste and vent pipes without using special tools or fittings.

Used For: Cast Iron, Plastic. Copper, Steel or



	JJ
1056-100	1" X 1"
1056-125	1-1/4" X 1-1/4"
1056-150	1-1/2" X 1-1/2"
1056-150/125	1-1/2" X 1-1/4"
1056-215	2" X 1-1/2"
1056-22	2" X 2"
1056-32	3" X 2"

3" X 3"

4" X 4"

#### FERNCO.

Other sizes available! SEE WEBSITE



Couplers for Cast Iron or schedule 40 plastic pipe

NH-150 1-1/2" NH-22 2" NH-33 3" NH-44 4" NH-215 2" X 1-1/2"





1056-33

1056-44

Truehugger Repair Clamp. Twin gear clamps open completely for easy install, neoprene rubber

#### FERNCO.

Expansion joints. Allow for thermal expansion and contraction of drain, waste and vent pipes.





Pipe Repair Cla	imps	
Part#	Part#	IPS
3" Length 1 Bolt	6" Length 2 Bolt	
2660	2674	1/2"
2661	2675	3/4"
2662	2676	1"
2663	2677	1-1/4"
2664	2678	1-1/2"
2665	2679	2"
2666	2680	2-1/2"
	2681	3"
2669	2683	4"

## For Copper Pipe



Stainless steel band, Neoprene gaskets, Plated Steel bolt nut & washer. Temporary repairs for split pipes.

		1		, , , , , , , , , , , , , , , , , , ,	1 <del></del>	ı — —	1			
	oling   11/4"X1"   11/2" X 11/4"   470310   470351	1" X 1/2" 475731	1" 11/4" 11/2" 2" 473595 473603 473611 473629	4	14E	-14E		Copper Pipe Type M (Pipe I.D. color red) (Commonly used for potable water) Part # Size Wall Size	12CPTM 1/2"028 34CPTM 3/4"032 1CPTM 1"035 114CPTM 1-1/4"042 2CPTM 1-1/2"049	Sold by the foot We do not ship, comes in 12 ft lengths, not stocked at all locations
	SIZE   34" X 1/2"   1" X 3/4"   1 1/4	Fitting X C Copper Bushings   SIZE   3/4" × 1/2"   1" × 3/4"   477075   470567	SizE 1/2" 3/4" 477166 477174	SizE 1/2" 3/4" 425W-10 425W-14	FIP X C Brass Fittings   3/4"   46SW-14E   46SW-14E	SIZE 1/2" 3/4" 48SW-10D 48SW-14E	Copper Type L 1/2" to 2" Copper Type M 1/2" to 2"	Copper Pipe Commercial Grade, Type L (Pipe I.D. color green) (Commonly used for heating systems) Part # Size Wall Size 12CPT	3.4	<b>3CP IL</b> 3"072 Sold by the foot. We do not ship, comes in 12 ft lengths, not stocked at all locations
COPPER								Copper Pipe Commercial Grade, Ty green) (Commonly used for hy Part # Size Wall Size 11CPT 1/2"	14CPTL 114CPTL 112CPTL 2CPTL 212CPTL	Sold by the for 12 ft lengths,
	Slort 90° Elbow C X C  SIZE 1/2" 3/4" 1" 11/4" 1 1/2"  477109 477117 471771 471789 471797	Copper 90° Street Short Turn, Elbow FT X C   SIZE   1/2"   3/4"   1"   477125   477133   471961	Drop Ear 90° Elbow C X FIP   SIZE   1/2"   9440-030	90° Drop Ear Elbow C X C   SIZE   1/2"   474049	45° Elbow Copper C X C   1/4"   1/1/2"   2"   2"   477091   477216   471664   471672   471680   471698	45° Elbow Copper F X C   SIZE	Copper Tee C X C X C (A x B x C)	Reducing Tee C X C X C (A x B x C)   SIZE   1/2" X 1/2" X 3/4"   3/4" X 1/2"   3/4" X 1/2" X 3/4"   477232   477232   477232   477232   477232   47768   4776938   474932	C X C Copper Coupling           SIZE         1/2"         3/4"         1"         1 1/2"         2"           477042         477059         470062         470070         470088         470096	Check our website for many more instock specialty fittings! www.amresupply.com
COPPER	3	6	(Vol.)		<b>B</b>		υ <b>Γ</b>	° ••••	6	



# easy to use, - For a fast solution to working with Pex! of Check our website for a

www.amresupply.com

**9285-100**Pex Pocket Crimper. Crimp using your own 10" Vice Grips! One tool for 3/8", 1/2" & 3/4" sizes. Includes tool, pouch and "Go/No-Go" U860R5 Red 5ft
U860W5 Blue 5ft
U860W5 White 5ft
SharkBite PEX is a cross-linked
polyentylene tubing best suited for
potable water supply application.
Short lengths are perfect for easy
transport and small jobs. Tee Brass, Barb(Pex) X Barb(Pex) X Barb(Pex) - (A x B x C) 1 1/2" 1 1/2" 3/4" **542043** 1 1/4" 1/4" 1/2" 3/4" 540195 S40195 A 20195 A 2019 3/4" × 1/2" ) **542068** 1/2" X 1/2" X 3/4" **542050** potable plumbing (Sold EA. not/ft.) PEX Hot/Cold Tubing for water Length 10ft 20ft 100ft 10ft 10ft 10ft 3/4" **540435** 90° Brass Wing Elbow **1592306** 1/2" or 3/4" Pex Combo Crimping Tool. 14" length 542035 3/4" X 3/4" 542084 1/2" **540427** 540112 3/8" **540757** Barb X FP Pex Brass Plug SIZE 1/2" Part # 588822 588707 588855 588806 588798 588898 588898 588898 588898 588998 Pex C SIZE SIZE SIZE SIZE (Pex) PEX MOSUN 3/4" X 1/2" **540294** 1/2" × 3/4" **540237** Female Adaptor Brass Barb(Pex) X SWIVEL 3/4" × 1/2" **540229** 3/4" × 1/2" **540146** 540286 Coupling Brass Pex Barb X Poly B Barb SIZE | 1/2" | 3/4" | Female Adaptor Brass Barb(Pex) X Hub Male Adaptor Brass Barb(Pex) X Fitting 542027 Coupling Brass Barb(Pex) X Barb(Pex Male Adaptor Brass Barb(Pex) X MP Barb(Pex) X Elbow Brass Barb(Pex) X MPT SIZE 1/2" x 1/2" MPT 1/2" × 3/4" **540260** 3/4" **51015**6 3/4" **542019** 3/4" **540153** 3/4" **541672** 540385 540211 Brass Barb(Pex) X Female Adaptor Brass 1/2" **541490** 540252 1/2" **540138** 1/2" **540245** 1/2" **510131** 540203 540369 542001 Elbow I SIZE SIZE SIZE SIZE

## sharkbite . hoses . repairs . brass





**Straight Connector U072** 1/2" X 1/2" FNPT

**U088** 3/4" X 3/4" FNPT **U094** 1" X 1" FNPT U120 1/2" X 1/2" MNPT **U134** 3/4" X 3/4" MNPT **U140** 1" X 1" MNPT **Reducing Connector** 

**U068** 1/2" X 3/4" FNPT **U116** 1/2" X 3/4" MNPT **U118** 3/8" X 1/2" MNPT



**Elbow** 

**U246** 3/8" X 3/8" U248 1/2" X 1/2"

U256 3/4" X 3/4" U274 3/4" X 1/2" U260 1" X 1"

1/2" X 1/2" MNPT U280 U308 1/2" X 1/2" FNPT



Tee

**U360** 3/8" X 3/8" X 3/8" **U362** 1/2" X 1/2" X 1/2"

**U370** 3/4" X 3/4" X 3/4" **U374** 1" X 1" X 1"

Reducing Tee

**U412** 3/4" X 3/4" X 1/2" **U444** 3/4" X 1/2" X 3/4" **U454** 3/4" X 1/2" X 1/2"

**U416** 1" X 1" X 3/4"



172

Sharkbite Safe Seal Tool- Deburring and depth gauge all in one. For 1/4", 3/8", 1/2", 5/8', 3/4" and 1" PEX, copper and CPVC pipe.



**Drop Ear Elbow** U249 1/2" X 1/2" Non-threaded



Straight Coupling U006 3/8" X 3/8' **U008** 1/2" X 1/2" 3/4" X 3/4" U016 U020 1" X 1"





U3008 1/2 U3016 3/4" U3020 1" Slip Coupling



U3362 1/2" U3370 3/4' Slip Tees



24983CA 1/2" X 1/2" X 1/4"COMP 24984CA 1/2" X 1/2" X 3/8"COMP

Sharkbite Tee Stop. Simple installation for icemakers, humidifiers, dishwashers and more. Copper, CPVC, PEX to Compression fitting



**Drop Ear Elbow** 

Straight Stop

**U332** 3/8" X 1/2" FNPT U334 1/2" X 1/2" FNPT **U340** 3/4" X 3/4" FNPT

**23049** 1/2"X1/4"(3/8"OD) **23337** 1/2"X1/4"(comp)

23037 1/2"X3/8" (comp)

**23036** 1/2"X3/8" (comp)

Angle Stop (Lead Free)

Threaded



"Water Heater Flex Line"



U3088FLEX12 12" len. U3088FLEX18 18" len. U3088FLEX24 24" len. The 3/4" X 3/4" FIP, stainless steel braided flexible hose and the rotatability of the SharkBite fitting



U3088FLEX18BV 18" len. 3/4" X 3/4" FIP. stainless steel braided flexible hose with ball valve.



**End Stop** 

U520

U060

U512 U514 1/2" 3/4" U518

**Reducing Coupling** U009 3/8" X 1/2" U058 3/4" X 1/2"

1" X 3/4"

1"



U3523LF

Stop Valve Connector Converts 3/8" compression to Sharkbite 1/4" (3/8" OD) X 3/8" compression nut 1/4" X 9/16"- 24 UNEF Thread

U2276LF 1/4" X 3/4" Garden hose nut dishwasher elbow, push on

2/PK

22604 1/2" X 3/4"FNTP 22441 3/4" X 3/4"FNTP Hot Water Tank Install Kit, c/w 2 fittings and disconnect clip





**22222-0000** 1/2" **22185-0000** 3/4" 22223-0000 1"

Full port ball valve now comes w/integral connectors for easy installation





#### Sharkbite Eats the Competition

Solid forged brass defends against chemicals

Higher quality steel grab ring Meets lead-free initiative .24% Higher o-ring chloramine resistance

- Higher o-ring stress test score
- Certified to 200PSI and 200°F (93°C)
- Push fit onto copper, CPVC or Pex
- No soldering, clamps or tools required

#### Hoses

#### **Toilet Supply**



PART# LEN. 70606 55513 9" 55510 12" 55511 16" 55512 20'

Plastic ballcock nut, Chrome brass,

#### Dishwasher Supply



**3241-480** 48" **3241-600** 60" 3241-720 72"

Stainless steel braided dishwasher supply line. Comes complete with both old

#### Sink Supply



PART# LEN. 70206 55503 9" 55500 12" 55501 16" 55502 20" 230-300 30" 70248 48"

Brass nuts, chrome plated

#### Extension



PART# LEN. 55507 12" 55509 20" Extension supplies,

3/8" X 3/8", Brass nuts, chrome plated

#### Extension



PART# LEN. 70712 12" 70720 20"

Extension supplies, 3/8" O.D. COMP X 3/8" COMP, Brass nuts, chrome plated



and new style elbow fittings



VI3460

3/4" x 3/8" elbow hose fitting for dishwasher installation.



BRASS 90° 3/8" Comp x 3/8" MIP



228-600 228-120 120'

Stainless steel braided icemaker/humidifier supply lines. 1/4" comp. x 1/4"comp.

#### **Install Kits**





3270-002 w/angle valves 3270-102 w/straight valves Faucet Installation kit. Includes 2 ea 20" stainless steel supply lines, push-fit shut-off valves, push-fit removal tool (1), escutcheon plates & teflon (1), push-fit fits copper/CPVC and pex





3270-600 60" 3270-720 72" Dishwasher Installation Kit.

Includes 1 stainless steel supply line, ABS DW "Y", push-fit shut-off valve, 2 elbows, 3/8"MIP and 3/4" GDN hose, teflon and removal tool, push-fit fits copper/CPVC and pex

#### **Icemaker Parts**



3993-001

Icemaker/Humidifier installation kit. Includes 25' x1/4" plastic tubing, saddle valve and fittings.





# **Proud supplier of Viega ProPress fittings**

- Make secure connections in under 7 seconds!
  - Smart Connect technology helps identify unpressed connections
    - Available in sizes 1/2" to 4"
  - Over 600 different fitting configurations!



#### Check our website for a full selection of fittings in stock. www.amresupply.com



ULN342 3/8", 2/pkg 62R-106 5/8" X 3/8" Brass Compression Union, many other sizes available



ULN280 3/8" ferrules, 3/pkg ULN281 3/8" nut C.P. Brass Compression hex nuts



**ULN337** 5/8" X 3/8" C.P. Brass Compression Union, pkg 2



65-6 3/8" 65-10 5/8" Brass Compression Elbows, many other sizes available





ULN282 ULN282B Split Chrome plated plates, ½" pipe, other sizes available



 202873
 1/2" Chrome

 202873W
 1/2" White

 202874
 3/4" Chrome

 202874W
 3/4" White

 Split flange, easy fit plastic, fits 1/2" or 3/4" copper



**1101R** Escutcheon with rubber inlet, Chrome with rubber center, 1/2"



1119 Chrome plated, plastic sleeve, 1/2" split, 4/pk





**121-04-04F-14WHA** 2/pk Integral Water Hammer Arrester. Compact design, prevents banging pipes, Installs in seconds, Hose X Female Swivel Hose, Straight, Rough Brass. 2/pk



1102-043 1/2" 102-044 3/4" Sediment Faucet angle mount MIP threaded/Sweat



1102-003 1/2" 102-004 3/4" Brass Boiler Drains, Compression valve, MIP threaded/Sweat



1102-053 1/2" 1102-054 3/4" Brass Boiler Drains, 1/4 Turn, ball type, quarter turn, MIP threaded/ Sweat

#### 1/4 Turn



**1103-053** 1/2" **1103-054** 3/4" Hose Bibb, **1/4 Turn**, ball type, quarter turn MIP threaded/Sweat



Easy-to-install push on Sharkbite connection to Copper, PEX, CPVC, or PE-RT!



**24630LF** 1/2" **24631LF** 3/4"
Sharkbite Hose Bibb, 1/4 Turn, 45deg. 3/4" MHT outlet



1/4 Turn



**231661** 3/4" High quality 25yr ltd warranty. Dahl Sediment Faucet. Angle Mount. MIP threaded/sweat.

## **■**dahl

174



9990 1/2" 9991 3/4" Dahl Stop repair stem and





**121-04-04F** 3/4"Male Gdn x 3/4"Female Gdn Hosemate hose adapter shut-offs. Female ends have swivel for easy connection



1108-904
Brass hose bibb vacuum breaker



231640 1/2"

1/4" OR 3/8"

ULN299A 3/8" X 3/8" ULN299 3/8" X 1/4" EZ-Connect Adapters, Makes Water appliance hook-up easy. Use when installing an icemaker, dishwasher.

## compression . straight . lead free . access doors



**611-33-31** 5/8"OD Comp X 3/8"OD Comp - 90°



**511-33-31** 5/8" OD Comp x 3/8" OD Comp, Straight



**511-13-31** 1/2" Solder by 3/8" Compression. Straight shut off.



**611-13-31** 1/2" Solder by 3/8" Compression. Angle shut off.



3325 90° 3326 Straight Piggyback 3/8" x 3/8" female x compression retro-fit shut-off comp.



**511-41-31** 3/8" F Comp X 3/8" OD Comp Retrofit Dahl Mini-Ball Valve



**611-41-31** 3/8" F Comp X 3/8" OD Comp Retrofit Dahl Mini-Ball Valve



23037 Straight
23036 Angle
1/2"X3/8" comp, slip onto 1/2" pex, cpvc or copper



Dual Outlet shut off **511-33-31-30** 5/8" OD Comp x 3/8" OD Comp x 1/4" OD Comp, Icemaker

**511-33-31-31** 5/8" OD Comp x 3/8" OD Comp x 3/8" OD Comp, Dishwasher







 511-31-31
 3/8"Comp x 3/8"Comp (C.P.)

 521-31-31
 3/8"Comp x 3/8"Comp

 521LB-33-33
 5/8"Comp x 5/8"Comp (L. Bore)

 521-31-30
 3/8"Comp x 1/4"Comp

 521-30-30
 1/4"Comp x 1/4"Comp

## **UNIVERSAL ACCESS DOORS**

#### **Plastic Access Door**



Part# Door Size Wall Opening **PA8X8** 8" X 8" 8-3/8" X 8-3/8"

611-PX3-31

**PA14X14** 14" X 14" 14-3/8" X 14-3/8"

Access Doors Made from UV stabilized high-impact ABS, the textured panel surface can be painted, wallpapered or tiled to match any decor and are approved for indoor or outdoor use. Panels fasten on all four sides to prevent sagging

Panels can be flush or surface mounted

#### **Metal Access Door**

1/2"Pex x 3/8"Comp

611-PX3-31



Part#	Door Size	Wall Opening		
UA8X8	8" X 8"	8-3/8" X 8-3/8"		
UA10X10	10" X 10"	10-3/8" X 10-3/8"		
UA12X12	12" X 12"	12-3/8" X 12-3/8"		
UA14X14	14" X 14"	14-3/8" X 14-3/8"		
UA16X16	16" X 16"	16-3/8" X 16-3/8"		
UA18X18	18" X 18"	18-3/8" X 18-3/8"		
UA24X24	24" X 24"	24-3/8" X 24-3/8"		
UA30X30	30" X 30"	30-3/8" X 30-3/8"		
Access Doors Non-Rated Flush Door For Dry-				
wall, Masonry, & Tile, Door: 14 Gauge Steel				
(0.078 inch thick) Frame: 16 Gauge Steel				

(0.060 inch thick), 1" WideGrey Prime Coat,

Wall Opening: Allow additional 1/8" - 3/8" for

rough wall opening

Insulated Fire Rated Access Door



Part# Door Size Wall Opening MPFR88 8-1/2" X 8-1/2" 361212 12" X 12" 12-1/2" X 12-1/2" MPFR1818 18" X 18" 18-1/2" X 18-1/2" MPFR2424 24" X 24" 24-1/2" X 24-1/2" Access Doors The MIFAB® MPFR fire rated access door is approved by Underwriters Laboratories Inc., for 1 1/2 hours, "B" label in walls and is approved by Warnock Hersey for 2 hours in ceilings and 3 hours in walls. The door meets ANSI-UL 10B standards. The same door can be used in walls and ceilings. Tests were conducted using mild steel and type 304 stainless steel.

### WATTS'



Part# Door Size **APU9** 9" X 9" **APU15** 15" X 15"

Access Doors The Watts SpringFit Access Panel offers a convenient and attractive means to hide unsightly wires, cables and pumps while maintaining their accessibility. No cutting is required to fit the SpringFit Access Panel - white.

## shutoffs . frost free . ball . handles

#### **PREMIUM SERIES**





FORGED BRASS BALL VALVE • FULL PORT • 600 PSI

#### Threaded (Female)

D4 N -	D + O:	0:
Part No.	Port Size	Size
1107-821	.315"	1/4"
1107-822	.394"	3/8"
1107-823	.590"	1/2"
1107-824	.787"	3/4"
1107-825	.984"	1"
1107-826	1.260"	1-1/4"
1107-827	1.575"	1-1/2"
1107-828	1.968"	2"
Solder		
1197-503	.590"	1/2"
1107-844	.787"	3/4"
1107-845	.984"	1"
1107-846	1.260"	1-1/4"
1107-847	1.575"	1-1/2"
1107-848	1.968"	2"

BALL VALVE WITH DRAIN 500 psi Female Thread



Part No. Size 1197-753 1/2" 1197-754 3/4" 1197-755 1"

1107-555 1"



BALL VALVE WITH DRAIN 500 psi c x c (solder) Part No. Size 1197-553 1/2" 1197-554 3/4"



BALL VALVE (WITH DRAIN) comp x comp

Part No. Size 1197-023 1/2" 1197-024 3/4" 1197-025 1"



176





Replacement parts for 2300 series

**9951** 6" access key **109130** 9" access key



**BRONZE • IN LINE CHECK VALVE** 

- Rated at 200 PSI Spring loaded bronze poppet
- · Can be used horizontally or vertically
- Threads comply with ANSI B1.20.1

Threaded

Part No. Size
1191-303 1/2"
1191-304 3/4"
1191-305 1"
1191-307 1-1/2'
1191-308 2"



FORGED BRASS • GAS BALL VALVE • ONE PIECE BODY

- AGA 3-88 (5PSIG) certified
- · Chrome plated forged brass ball
- Threaded ends comply with ANSI B1.20.1

Lever Handle

Part No. Type Size 1110-523 AGA/UL/CGA 1/2" 1110-524 AGA/UL/CGA 3/4"



9992 1/2" 9994 3/4"

Stem assembly for 2300 series partition stops. excluding plate and key.





#### **Partition Stops**

Key Operated Straight
Part# Size

**2310-K12** 1/2°C x 1/2°C **2310-K34** 3/4°C x 3/4°C



#### **ULN514**

Lawn Faucet/Frost Free Hydrant Handle. Square Stem.





#### **ULN517**

Lawn Faucet/Frost Free Hydrant Handle. 16 broach round hole.





BRASS BALL VALVE • FULL PORT

PEX BARB 400 PSI Part No. Type

**1197-343** Barbed 1/2" **1197-344** Barbed 3/4"



Easy-install push connection compatible with Copper, PEX, CPVC, or PE-RT!

**24629LF** 10" **24636LF** 12"

Sharkbite Frost-Free Wall Hydrant. 1/2" push-fit inlet x 3/4" MHT outlet. Multi-turn shut off. Anti-siphon





**1104-555** 8'

**1104-557** 10" **1104-559** 12"

**1104-561** 14"

**Quarter Turn** Washerless Non-Freeze Hydrant, Anti Siphon. 1/2" Male Thread or 1/2" solder.



**1395-100** 10"

**1395-120** 12"

**1395-140** 14"

Non-Freeze Wall Hydrant. 1/2" Male Thread or 1/2" solder connection. *Note: No Anti Siphon* 



Part Size **1392-080** 8"

**1392-100** 10" **1392-120** 12"

**1392-120** 12" **1392-140** 14"

Non freeze wall hydrants – **anti siphon**, 1/2" Male Thread X 1/2" Solder





#### ULN514A

Lawn Faucet/Frost Free Hydrant Handle. 12 broach round hole.

#### **ULN515**

Lawn Faucet Loose Key For Square Stems. .325 Square.





## Faucets



#### 192-417 Chrome

**ODELTA** 

B&K single lever kitchen faucet, washerless, 3 hole 8" install, c/w braided stainless steel connections - Lead Free



#### 4205000.002 Chrome

AmStd Reliant kitchen faucet. Ceramic disc valve, 8" install, cast brass construction, metal handle, higher longer spout, 1/2"male thread



**Features** 



7074000.002 Chrome AmStd Colony Pro single lever kitchen faucet. 3 hole, 8" install, 24" colour coded s.s. flex lines, metal handle, Ceramic cartridge, 1.5gpm - Lead Free

#### DEEDLE !!



## 10900LF Chrome

Delta Foundations Single Lever Kitchen Faucet - 3-hole 8" installation, ADA Compliant

- 1/2" threaded male inlet connectors
- Standard spout swivels 360degrees
- 1.80 gpm (6.8 L/min), washerless



**67425** no spray

67434 w/side spray

Moen "Chateau" chrome single lever kitchen faucet, washerless, 3 hole 8" install, c/w flexible 3/8" supply connections and 9-1/8" spout

#### P88200LF Chrome

Peerless single lever kitchen faucet, washerless, 3 hole 8" install, 1/2" threaded inlets, 9-1/2" spout

- Lead Free



## aqua-dynamic



192-608 Chrome

B&K two handle kitchen faucet, acrylic handles, 3 hole, washerless - Lead Free

Obelanger



#### 3065 Chrome

Belanger 8" swivel spout, 8" centers, 1/2" IPS connections, Brass waterways and ceramic cartridge



2381-216 Chrome

Emco Replacement two handle kitchen faucet, chrome plated metal handles, compression cartridge



77924 Chrome

Moen II Series, two handle kitchen faucet.

MOEN



small lever handles, washerless, Quick Connect

77925 Chrome

Moen II Series, two handle kitchen faucet, Quick Connect, chrome handles, washerless



"metal lever handles



82004LF Chrome, Washerless

Waltec two handle kitchen faucet, c/w chrome metal lever handles, 3 hole - Lead Free



MOEN



25F641LF Compression 82006LF Washerless

Waltec two handle kitchen faucet, c/w chrome plated fluted handles, 3 hole, Chrome Lead Free

WALTEC



25F643LF Compression 82009LF Washerless

Waltec two handle kitchen faucet, c/w chrome plated lever handles. 3 hole, Chrome (Spray models avail.) - Lead Free

## Faucets

## kitchen . residential . bar . pull out







Features



New Pro Model **Features** 



P188103LF Chrome
Peerless Pull-Down Kitchen Faucet

- 1 or 3 hole installation, ADA Compliant

- 1/2" threaded male inlet connectors
- 2 Function pull down sprayer 1.80 gpm (6.8 L/min), ceramic valve

4175300.002 Chrome

AmStd Colony Pro pull-down kitchen faucet. 1 or 3 hole install, 24" colour coded s.s. flex lines, ceramic cartridge, adjustable spray and pause, 2.2gpm - Lead Free



**7074100.002** Chrome AmStd Colony Pro pull-out kitchen faucet. 1 or 3 hole install, 24" colour coded s.s. flex lines, ceramic cartridge, adjustable spray, 1.5gpm

- Lead Free

MOEN



**ODELTA** 



**⊕**DELTA



**67315C** Chrome

Moen Integra Pull-Out Kitchen Faucet. 1 or 3 hole mount, Duralock quick connect install system, ADA compliant, 1.5gpm, 3/8" flexible supplies

470-DST Chrome

Delta Signature Pull-Out Kitchen Faucet. 1 or 3 hole mount, 3/8" supply lines, Diamond Seal technology, ADA compliant, 1.8gpm

469LF Chrome

Delta Pull-Out Kitchen Faucet. 1 or 3 hole, 8" centers, washerless ball valve, stream or spray, integrated supply lines





WALTEC



2125-503 Chrome

B&K two handle bar/prep faucet, metal handles, washerless, 4" centers, brass waterways, metal housing, 6" spout c/w aerator and threaded hose adapter

82904 Chrome

Waltec two handle bar/prep faucet, metal lever handles, 4" faucet w/hose end, flexible supply inlets, 6" swing spout

WALTEC



27W411LF Chrome

Waltec two handle bar/prep faucet, 6" spout, w/chrome handles, compression - Lead Free



**Basket Strainers** 



Faucet Repair Parts pg. 189



**Don't forget** 

to login to see wholesale pricing

www.amresupply.com



## bathroom . residential

## **Faucets**





www.amresupply.com

Check out our full selection of faucets!



#### 7385000.002 Chrome

AmStd Reliant 3 single lever lavatory faucet. 4" centers, braided flex supply hoses, metal lever handle, Speed connect pop up drain included



#### **7075005.002** Chrome

AmStd Colony Pro single lever lavatory faucet.
4" install, ceramic disc, 24" colour coded s.s.
flex lines 1.2gpm, Pop-up sold separate.

Lead Free





#### 2192-330 Chrome

B&K single lever lavatory faucet, 4" centers, c/w braided steel connections, ceramic cartridge, washerless, and metal handle. Pop-up sold separately

- Lead Free





**L64601** Less pop-up **L64621** w/pop-up

Moen "Chateau" Single Lever Lavatory Faucet, w/solid lever, chrome, 1/2" connections, washerless. 1.5gpm





P88620LF Chrome
P88620LF-BN Brushed Nickel
Peerless single lever lavatory faucet, 4"
centers, 2.2gpm, 1/2" threaded inlets Plastic
Pop-up included - Lead Free

\_\_\_\_





#### 7075104.002 Chrome

AmStd Colony Pro single lever 1 hole monoblock lavatory faucet. Ceramic disc, 24" colour coded s.s. flex lines 1.2gpm, Pop-up sold separate. - Lead Free





#### **6190** Chrome

Moen Align Single Lever Handle High-Arc Lavatory Faucet. Flexible supply lines with 3/8" compression fittings. Includes metal pop-up waste assembly, 1 or 3 hole. 1.2 gpm

PEERLESS



**P188620LF** Chrome Peerless Single Lever Lavatory Faucet

- 3 Hole 4" Centerset, ADA Compliant
- 1/2" threaded male inlet connectors
- Pop-up drain assembly included
- 1.5 gpm, washerless

# P.O. Plugs & Drains pg. 160



# Supply Lines pg. 173



# ABS Fittings



online: www.amresupply.com, or call 1.800.661.9891

## **Faucets**

# **Bathroom**Two handle faucets

## bathroom . residential . two handle

**⊕**DELTA



**B2510LF-PPU** Chrome Delta Foundations 2 Handle Lavatory Faucet

- 3 Hole 4" Centerset, ADA Compliant
- 1/2" threaded male inlet connectors
- Pop-up drain assembly included
- 1.2 gpm (4.5L/min), washerless





#### P99628LF-W Chrome

Peerless 2 handle lav faucet, 1.5gpm, 3 hole 4" install, washerless, incl. pop-up drain assembly. - Lead Free

MOEN



#### **74961** Chrome

Moen II, two handle lavatory faucet, with clera actylic fluted handles, 4" centers,





#### 191-604 Chrome

B&K two handle lavatory faucet, acrylic handles, 1/4 turn washerless, 4" centers, metal housing Pop-up sold separately - Lead Free





#### **3063** Chrome

Belanger, 4" centers, 1/2" IPS connections, Brass waterways. Faucet designed to accommodate a P.O. plug lift rod and compression cartridge.



#### 2381-210 Chrome

Emco Replacement two handle lavatory faucet, metal handles, 4" centers, and compression cartridge. *Pop-up sold separately* 





#### **74960** Chrome

Moen II, two handle lavatory faucet, with chrome plated fluted handles, 4" centers, washerless





#### **74962** Chrome

Moen II, two handle lavatory faucet, with chrome plated lever handles, 4" centers, washerless





#### 21F141LF Compression 82231LF Washerless

Delta/Waltec two handle lavatory faucet, 4" centerset, chrome plated fluted handles.

- Lead Free. Pop-up sold separately





#### 21F143LF Compression 82339LF Washerless

82339LF vvasneriess
Delta/Waltec, two handle lavatory faucet, 4" centerset, chrome plated lever handles. *Pop-up sold separately* - *Lead Free* 



"metal lever handles"



#### 82234LF Chrome

Delta/waltec two handle lavatory faucet, 4" centerset, with metal lever handles, washerless. Pop-up sold separately - Lead Free



Order by 4pm for 24-48hr shipping to almost anywhere in Canada!









healthcare . education . public facilities . hospitality
Why Delta? Delta offers innovative solutions with
excellent quality and value for your needs!



# tub . shower . remodeling plates

# Tub/Shower



14F525 Chrome Waltec Surface/facemount Tub & Shower Trim 6" Centers for 1/2" Connections, compression

## 14F501

Facemount Trim Kit, no showerhead/arm

## 14WF324

Rough-In Sold Separately



## 14F625-1

Waltec tub/shower trim with hand shower. Rough-in sold separate 14WF324



**14F115** Chrome Waltec Tub & Shower Concealed trim and In Wall Diverter Only, Compression

## 14WF144

Rough-In Sold Separately



**B114900** Chrome **Delta Foundations** Single Lever Shower Faucet. Incl. R10000-UNBX universal rough-in assembly. Slip on tub spout. Pressure balanced, 2.0 gpm shower head

## **Colony Pro Series**



T075500.002 Handle Trim only T075507.002 Shower Trim Kit T075508.002 Shower/Tub Kit R111 Rough-in

## Colony Pro Tub/Shower Kits

Metal lever handle, easy clean shower head, red/blue indicator escutcheon, 1.75gpm, pressure balancing and safety stop, rough-in has universal inlet/outlets. Chrome















T13220-CDN Handle/Trim & Shower Head



**T13420-CDN** Handle, Shower and Tub Spout Trim Delta Classic pressure balanced tub and shower faucet. Chrome. Monitor 13 series mixing valve. Solid brass body. T13420 model comes with 1/2" slip-on spout. Rough-in Sold

## ◆ DELTA



R10000-UN

### R10000-UN R10000-UNWS w/stops Delta multi-choice rough-in. 1/2" universal inlets/outlets. Solder or threaded for convenience. Model R10000-UNWS has screwdriver

## **Posi Temp Chateau Series**

TL181



Valve sold sep

MOEN



TL183 Lever Handle Moen Chateau trim kit, with showerhead, slip on spout. pull up diverter, chrome, posi temp



MOEN

62320 Moen Posi Temp rough in valve. 1/2"c sweat connections.

62370 w/stops



MOEN

## **Moentrol Series** Adjustable volume & temperature

Moen Chateau trim kit, no spout or

showerhead, chrome, posi temp



Valve sold sep.

MOEN

kit with lever handle,

Tub/Shower Trim Only

**Moentrol Series** 

TL172



### 63170

Moen Moentrol rough in valve with integral stops.1/2"c sweat connections

181

#### TL170 Lever handle Moen Moentrol trim builders kit with, Valve Trim Only, chrome

# It's Easy with **Remodeling Cover Plates**

Moen remodeling cover plate, allows you to convert 2 or 3 handle faucet to a one handle faucet Mstr. Dimensions: 12" X 10" X 16"







# electronic . commercial . proximity



American Commercial Faucets
Engineered to perform under tough conditions.

American Standard

## 605XTMV1070

AmStd Thermostatic Mixing Valve. 20" S.S. flex hoses with 3/8" compression fittings, integral check valves, anti-scald protection.







6053205.002 0.5gpm PWRX 10yr 6053202.002 1.5gpm PWRX 10yr

6055205.002 0.5qpm 6055202.002 1.5qpm

AmStd Innsbrook Battery Operated Commercial Lavatory Faucet.

- Adjustable sensor
- Lithium battery included
- Vandal resistant
- 15" Single inlet S.S. hose 3/8"comp
- Mixing valve sold separate 605XTMV1070
- Also avail in AC, Multi AC and hardwire





0.5gpm PWRX 10yr 7053215.002

1.5qpm PWRX 10yr 7055205.002 0.5gpm

7055215.002 1.5gpm

AmStd Selectronic Battery Operated Commercial Lavatory Faucet - Adjustable sensor

- Above deck mixing valve w/removable
- handle
- Dual water supply hot/cold
- Lithium battery included
- Vandal resistant
- 4" deck plate sold sep. 705P400.002 Also avail in AC, multi AC and hardwire
- Also avail less mixing valve







6055163.002 1.5gpm AmStd Selectronic Battery Operated Commercial Lavatory Faucet.

- 6" Gooseneck Spout (5" model also avail)
- Adjustable sensor
- Lithium battery included

6055165.002 0.5gpm

- Vandal resistant
- 15" Single inlet S.S. hose 3/8"comp
- Mixing valve sold separate 605XTMV1070
- Also avail in AC, Multi AC and hardwire

available in PWRX 10yr **Option** 

**Deck Mount** 





2064155.002 0.4gpm 2064153.002 1.25gpm Wall Mount\* T064355.002 0.5gpm

T064353.002 1.5gpm Serin Proximity Battery Lavatory Faucet - CR-P2 lithium battery incl. lasts approx

- 4yrs (200,000 uses)
- Self adj. hidden sensor w/safety timer
  Mixing valve sold separate 605XTMV1070
- Also avail in AC, Multi AC and Hardwire \*Requires rough in R350 Sold Sep.



AmStd Selectronic Battery Operated Commercial Lavatory Faucet.

- Single hole mount - Adjustable sensor
- Lithium battery included
- Vandal resistant solid brass construction
- 15" single inlet S.S. hose 3/8" comp
- Mixing valve sold separate 605XTMV1070 - Also available in AC, Multi-AC and hardwire





830AA000

Fiat Service Sink Faucet. Commercial duty chrome plated, 8" centers, vacuum breaker, integral stops, 3/4" hose thread on spout, pail hook, adju. wall brace.

## Electronic Faucet



## **Electronic Lavatory Faucets**

- 0.5 gpm vandal resistant aerator, 0.6 on DEMD-611LF
- DEMD-101/320/301 for one temp water or req. mixing valve sold sep
- DEMD-111/321/311/611 temp can be adjusted above deck w/side mixer
- Adj run time and sensor with optional remote 060967A
- Other accessories available



**DEMD-101LF** Mix valve required **DEMD-111LF** w/side mixer\* Delta battery operated single hole sensor

- Above deck solenoid and 9V battery incl. - \* shown

182



**DEMD-301LF** Mix valve required **DEMD-311LF** w/side mixer\* Delta battery operated single hole sensor faucet.

- 6 x AA batteries incl.
- 4" or 8" coverplate available separate
- \* as shown



**DEMD-611LF** 

Delta battery operated single hole sensor faucet.
- 6 x AA batteries incl., ASSE1070
- 4" or 8" coverplate available separate

- New style above deck integral mixing valve
   All components fully contained within body





**DEMD-320LF** Mix valve required **DEMD-321LF** w/side mixer Delta battery operated single hole sensor faucet.

- 4 x AA batteries incl.
- 4" or 8" coverplate available separate
  - \* as shown





## **H2Optics** sensor faucets

Infrared H2Optics® electronic handwash technology One of the most advanced sensing technology in the industry!



**591T1250** Battery 0.5 gpm Delta Sensor Faucet. 4" Centers.



Delta Commercial Faucets come with 5 year warranty on most installations.



590LF-LGHGMHDF 1 Hole\* 591LF-LGHGMHDF 4" Center Delta Sensor Faucet.

- Battery operated, 4 x AA included
- 0.5gpm vandal resistant aerator
- \* as shown

Cast brass body, Surface mounted control box. Hardwire transformer sold separate, Battery versions supplied, w/4xC batteries. Adjustable sensing range and timeout. Mixing valve sold separately

R3070-MIXLF

3/8" COMPRESSION









1501T3370 1 Hole 1501T3470 4" 1501T3570 8"

**Delta Electronic Basin Faucet with** Gooseneck Spout.

- 1.5gpm/5.7lpm
- Single inlet, mixing valve required
- Battery Operated 4xC
- Adjustable H2Optics Sensor
- 6"Radius/12"H Spout



**⊕**DELTA



**⊕**DELTA



27C4842

Delta Sink Faucet Deckmount 4" deck LESS pop-up - CER-TECK® ceramic structures. 102mm (4") centers, two handle. Chrome. Spout#: 8 - Gooseneck spout-4.5" radius - 10.5" height



Delta Service Sink faucet, HD cartridges, 8" center, with integral stops, 8" rigid vacuum breaker spout, top brace, cross handles,

Lead Free 

R2910-MIXLF

3/8" COMPRESSION

Delta mechanical mixing valve.



1.5gpm Vandal Resistant Aerator

22C151 No Pop up hole 1.9L/M 22C101 No Pop up hole 5.7L/M 22C051 Pop up hole 1.9L/M 22C001 Pop up hole 5.7L/M

Delta TECK Commercial 4" centreset lavatory faucet, cast brass body, vandal resistant lever handle and outlet.

Does NOT include metal pop-up

integral check valves. Lead Free **⊕**DELTA

Delta Thermostatic mixing valve

for ASSE 1070 applications - 5.0

gpm (19 L/min) maximum flow rate



1.5gpm Vandal Resistant Aerator

22C651 No Pop up hole 1.9L/M 22C601 No Pop up hole 5.7L/M 22C851 C/W Pop up 1.9L/M **22C801** C/W Pop up 5.7L/M Delta TECK Commercial single hole lavatory

faucet. Cast brass body, Vandal resistant lever



1.5gpm Vandal Resistant Aerator

21C132 4" Hooded Blade Handle

21C133 3" Lever Handle 21C134 4" Blade Handle

Standard 1.5gpm Aerator

21C142 4" Hooded Blade Handle

21C143 3" Lever Handles

Delta TECK Commercial 4" Centreset lavatory faucet. Cast brass body. Vandal resistant blade

handles. No pop-up or pop-up hole



8" Wallform Spout

26C3132 4" Hooded Blade Hdle\* 26C3133 3" Lever Handle

8" Tubular Spout

26C3232 4" Hooded Blade Hdle\*

26C3233 3" Lever Handle

Delta TECK Commercial Sink Faucet. 8" centers, heavy duty cast brass, metal hold downs, CER-TECK ceramic cartridges, 1.5gpm vandal resistant aerator. \*shown



86T1153

Delta Teck Commercial 4" Lavatory Faucet. No pop-up hole, ADA compliant, 0.5 gpm vandal resistant outlet, factory set for 9-16 second cycle at 50psi, metering slow close cartridges

**⊕**DELTA





87T104 Push Button 87T105 ADA Push Lever

Delta Teck Commercial Single Hole Faucet. Metering slow close cartridge, vandal resistant, total flow not to exceed 0.25gal per activation

# metering . commercial . parts . kitchen . vanity



Gommercial Faucets
Providing superior performing products that exceed the end-users' needs, while delivering COMMERCIAL lower lifetime costs for today's facilities.

#### 104451

Moen Thermostatic mixing valve with adj. temperature control

cartridge, vandal resistant, 1/2" FNPT connections with 3/8" compression adapters.







#### 8230

MOEN

Moen M-DURA rough two-handle



## MOEN



### 104424

Manual mechanical mixing valve, 3/8" compression, inline backchecks included

service sink faucet. Solid cast brass, 3/4" garden hose threaded spout, wall mounting bracket, vacuum breaker, 1/2"IPS connections, service stops, 1/4 turn ceramic disc cartridges.



Moen M-DURA two-handle pantry faucet. Solid brass construction, 1/2"IPS connections, lever handles, 1/4 turn ceramic disc cartridges, ADA compliant, vandal resistant aerator and screws, 4" centers, 1.2gpm





MOEN

MOEN



## **8278** Chrome

Moen M–DURA two-handle pantry faucet. Solid brass construction, 1/2"IPS connections, 4" blade handles, 1/4 turn ceramic disc cartridges, ADA compliant, vandal resistant aerator and screws, 4" centers, 1.2gpm

## **8287** Chrome

Moen M-DURA two-handle kitchen faucet. Solid brass construction, 1/2"IPS connections, lever handles, 1/4 turn ceramic disc cartridges, ADA compliant, vandal resistant aerator and screws, 8" centers, 1.5gpm

### 8289

Moen M-DURA two-handle kitchen faucet. Solid brass construction, 1/2"IPS connections, wrist blade handles, 1/4 turn ceramic disc cartridges, ADA compliant, vandal resis-tant screws, 8" centers, 1.5gpm

### MOEN



## MOEN



#### MOEN



### 8215 2.2gpm No Drain 8215F15 1.5gpm No Drain

**8219** 2.2gpm w/Drain Moen M-Dura Commercial 4" Blade Handle Lav Faucet. ADA compliant, 1/4 turn, brass construction, 1/2"IPS connections, 4" centers, vandal resistant aerator, chrome.

**8800** Chrome Moen M-Bition Commercial 4" Blade Handle Lav Faucet. 1.5gpm, ADA compliant, 1/4 turn, metal construction, 1/2"IPS connections, 4" centers, no drain included

## 8422 Chrome

Moen M-Bition Commercial Single 4" Lever Lav Faucet. 1.2gpm , ADA compliant, metal construction, 1255 Duralast cartridge, 3/8" flex connections, 4" centers, no drain included.

## MOEN





Moen M-PRESS one-handle metering faucet.

MOEN



## 8430 Chrome

Moen M-BITION one-handle lavatory faucet. Solid brass construction, 1/2"IPS connections, 3" pivot lever handle, 1255 Duralast cartridge, ADA compliant, vandal resistant aerator, 1.2gpm

Solid brass construction, 1/2"IPS connection, 1 hole mount, adj from 5 to 60sec, ADA compliant, vandal resistant, 0.5gpm, 52100 metering cartridge (Optional 4" deck plate available 99550) Drain and mixing valve sold separate

8886 Chrome

Moen M-PRESS two-handle metering lavatory faucet. Solid brass construction, 1/2"IPS connections, adj from 5 to 60sec, ADA compliant, vandal resistant, 0.5gpm, 52100 metering cartridge, 4" centers.

## MOEN



## MOEN





8552

8413 8413F15 8414

184

2.2gpm No Drain 1.5gpm No Drain

2.2gpm w/Drain Moen M-Dura Commercial Single Lever Lav Faucet. ADA compliant, Solid brass construction, ceramic cartridge, 1/2"IPS

8553 Non mixing, Battery 8553AC Non mixing w/AC Adpt. 8554 W/Mixing, Battery 8554AC

W/Mixing w/AC Adpt. Moen M-Power Hands Free Lav Sensor Faucet. Single-mount, 4 AA included w/battery model, easy access, metal body, 3/8" connections, 0.5gpm vandal-resistant, Without drain. Deck plates avail. sep.

## MOEN



8551 Non mixing, Battery 8551AC Non mixing w/AC Adpt. 8552 W/Mixing, Battery 8552AC W/Mixing w/AC Adpt.

Moen M-Power Hands Free Lav Sensor Faucet. Single-mount, 4 AA included w/battery model, easy access, metal body, 3/8" connections, 0.5gpm vandal-resistant, Without drain. Deck plates avail sep



connections, 4" centers, chrome



# SLOAN<sub>®</sub>

Since 1906, Sloan has been the world's leading manufacturer of water-efficient solutions that are built to perform, guaranteed to last, and are designed with the hopes of promoting a healthy environment through water conservation.







**EBF-85-4** Battery Powered **ETF-80-4-LT** 120V/24Vac

Sensor Activated Electronic Hand Washing Faucet for tempered or hot/cold water operation. 0.5 gpm/1.9 Lpm Vandal Resistant Spray Head 4" Centers. Transformer sold separately for ETF80-4, order ETF-416 Plug-in or EL248-40 Box mount





EAF-250-ISM

**EAF-250** Non-Mixing **EAF-250-ISM** W/Mixing

Sloan Lino Battery Powered Sensor Faucet. 1pc construction, die-cast metal construction, 6v lithium CR-P2 battery included, 0.5gpm, double infrared sensor technology, single hole, deck plates avail. sep. Avail. in DC, EAF-200 series.





**S-20-IPS-1.5** No Pop-up **S-20-2-IPS-1.5** With Pop-up

Symmons Symmetrix® Single Handle Centerset Lavatory Faucet. 4" centers, Ceramic cartridge, 3/8" copper supply lines, lift rod hole 1.5 gpm, chrome

SLOAN.





EBF-650 Battery Powered

ETF-600-LT 120V/24Vac Chrome Plated Brass, Sensor Activated, 4" Center-set Electronic Hand Washing Faucet for tempered or hot/cold water operation. 0.5 gpm/1.9 Lpm Vandal Resistant Spray Head Transformer sold separately for ETF-600-LT

SLOAN.





**SF-2100** 6VDC w/battery backup **SF-2150** Battery Powered

Sloan SF Series Sensor Pedestal Faucet Brass construction, 0.5gpm, 4 AA batteries included with battery model, Plug in adapter w/2100 model, adjustable sensor, c/w 4" plate kit, mixing valve sold sep. MIX-60-A





**S-23** 3/8" copper lines

S-23-BH 3/8" braided lines Symmons Origins™ Single Handle Kitchen Faucet. 8" mount, Ceramic cartridge, 8 1/2" spout,2.2 gpm (8.3 L/min) standard, Chrome SLOAN.





EBF-615-4 Battery Powered

ETF-610-4-LT 120V/24Vac Chrome Plated Brass, Sensor Activated, Pedestal Electronic Hand Washing Faucet for tempered or hot/cold water operation. 0

Pedestal Electronic Hand Washing Faucet for tempered or hot/cold water operation. 0.5 gpm/1.9 Lpm Vandal Resistant Spray Head Transformer sold separately for ETF-610-LT

SLOAN.
Solar Powered



EAF-275 Non-Mixing

**EAF-275-ISM** W/Mixing Sloan Solis Solar Powered, Sensor Activated Faucet. Automatic Self-adapting Sensor Technology, Includes 6 VDC lithium backup battery, metal construction, w/supply, single hole mount, 0.5gpm, deck plates avail. sep.



Order by

4pm for 24-48hr shipping

to almost anywhere inCanada!





AMRE is now an authorized stocking Dyson Hand Dryer Distributor.

dyson airblade

Call us today for more information or to book on on-site demo or consultation

www.amresupply.com

# electronic . commercial . mixing valves



improves many designs with our commitment to innovation and improving functionality.

TOTO

New Toto models Spout and Controllers are now sold separate.

- 1. Choose Spout
- 2. Choose Matching Flow Controller 0.5 or 1.0gpm
- 3. Add mixing valve or deckplate if required

#### **Toto HydroPower Commercial Faucets**

- Self-generating hydropowered EcoPower system
   Self charging battery
- · No minimum daily usage requirement
- Micro-sensor positioned under spout and consistent water distribution
- · Vandal resistant, Chrome plated

#### **Spouts**

TELS155#CP Gooseneck 0.5gpm TELS151#CP Gooseneck 1.0gpm TELS105#CP Standard 0.5gpm TELS101#CP Standard 1.0gpm TELS145#CP Axiom 0.5gpm TELS141#CP Axiom 1.0gpm TELS115#CP Helix 0.5gpm TELS111#CP Helix 1.0gpm TELS135#CP Helix Wall 0.5gpm

## **Controllers**

TELC105-D10E 0.5gpm Controller TELC101-D10E 1.0gpm Controller

TELS131#CP Helix Wall 1.0gpm

### **Accessories**

THP3158#CP 4" Deckplate 71244T8CC 8" Deckplate TLM10 Mixing Valve

TLT10 Thermostatic Mixing Valve







TELS115#CP

TELS155#CP

TELS105#CP





TELS135#CP

TELS145#CP





TLM10

TLT10

## Universal Mixing Valves

Honeywell



AM100C1070-UT-1LF 1/2" AM101C-US-1LF 3/4"

Honeywell Thermostatic Mixing Valve. Threaded unions, internal check valve, tamper resistant, 80-120F temp range, Operates with flow rates as low as 0.5gpm

## WATTS'



**0204143** (USG-B) 3/8" COMPRESSION

Watts thermostatic mixing valves maintain and limit hot water to desired select able temperature between 80°F and 120°F (27°C and 49°C) with flow rates as low as 0.5 gpm (1.9 lpm) and as high as 2.5 gpm (9.5 lpm). - Lead Free

WATTS'



0559115 (MMV-US-1/2) 1/2" SOLDER 0559118 (MMV-US-3/4)

3/4" SOLDER

Watts MMV Thermostatic Mixing Valves maintain and limit mixed hot water to a desired, selectable temperature. The MMV series can be set to any temperature between 80°F and 120°F (27°C and 49°C) with flow rates as low as 0.5 gpm and as high as 12 gpm.



24504 1/2" Sharkbite

Thermostatic mixing valve, adj outlet temp 85-130°F (29-54°C)





Repair parts available for all Toto residential and commercial faucets!



# Faucets

# electronic . commercial . mixing valves





Zurn Engineered Water

Solutions® is a recognized leader in commercial, municipal, and industrial markets. Zurn manufactures the largest breadth of engineered water solutions in the industry, including a wide spectrum of sustainable plumbing products.







## Z6915-XL

AquaSense Flow Rate: 1.5 gpm Vandal Resistant Aerator Spout module: Chrome Plated Cast Brass

#### Includes:

In-line filter / 4 "AA" batteries / Inlet for a 1/2"[13] ball riser / Single supply hose





## Z6913-XL

AquaSense Flow Rate: 1.5 gpm Vandal Resistant Aerator Spout module: Chrome Plated Cast Brass

### Includes:

Zurn Aqua-Fit Series provide customizable settings for Time-out, Line Purge, Sensor Range, Metering Mode Infrared proximity sensor, 1.5 gpm Vandal Resistant Aerator, Chrome Plated Cast Brass, In-line filter / 4 "AA" batteries / Inlet for a 1/2"[13] ball riser / Single supply hose

In-line filter / 4 "AA" batteries / Inlet for a 1/2"[13] ball riser / Single supply hose

# Z6930-XL

AquaSense Flow Rate: 1.5 gpm Vandal Resistant Aerator Spout module: Chrome Plated Cast Brass

### Includes:

In-line filter / 4 "AA" batteries / Inlet for a 1/2"[13] ball riser / Single supply hose













#### Z6920-XL

AquaSense Flow Rate: 1.5 gpm Vandal Resistant Laminar Flow Spout module: Chrome Plated Cast Brass. Bottom mount

### Includes:

In-line filter / 4 "AA" batteries / Inlet for a 1/2"[13] ball riser / Single supply hose.

## ZURN









Z6950-XL-S







## Z6950-XL-IM-S

Zurn Aqua-Fit Series provide customizable settings for Time-out, Line Purge, Sensor Range, Metering Mode Infrared proximity sensor, 1.5 gpm Vandal Resistant Aerator, Chrome Plated Cast Brass, In-line filter 4 "AA" batteries / Inlet for a 1/2"[13] ball riser / Single supply hose, integrated above deck mixing





Z6955-XL-S



AquaSense® Hydroelectric Power Generator Kit. Hydro generator creates and stores electric energy

- Self-sustaining 10+yrs back-up battery life
- Can be used to retro-fit Zurn AquaSense faucets





Zurn Mechanical Valve, Mixing, Connection 3/8 MNPT In, Material of Construction Brass, Height 1 1/2 In, Width 3 In, Length 2 1/2 In, Operation 12V, For Use With Zurn Sensor Faucets, Includes Back Checks and Filter

Zurn Aqua-Fit Series provide customizable settings for Time-out, Line Purge, Sensor Range, Metering Mode Infrared proximity sensor, 1.5 gpm Vandal Resistant Aerator, Chrome Plated Cast Brass, In-line filter / 4 "AA" batteries / Inlet for a 1/2"[13] ball riser / Single supply hose, 4"



# food service . spray valves . spouts

## SPRING ACTION GOOSENECK



B-0113-B w/bracket

Stainless steel 44" hose

4" center deck faucet,

B-0113

with spring




B-0133 B-0133-B w/bracket 8" center wall mount faucet, 1/2" IPS female eccentric flanged inlets (00AA), 34" (863mm) high

# Tas

B-0020-H 20" B-0036-H 36' B-0044-H 44" B-0060-H 60' B-0068-H 68 B-0096-H

T&S Pre-rinse replacement flexible stainless steel hose, Polyurethane inner tubing, used on units with spring action gooseneck



T&S Pre-rinse spray valve, connects directly to T&S flexible stainless steel hose or Roto-Flex handle assembly, industrial kitchens, high pressure spray

B-0108 Low Flow B-0113 series, 1.48gpm







**B-0665-BSTR** 

T&S Service sink faucet, built-in screwdriver stops, 8" centers, 2-3/8" clearance from the wall to center of faucet, polished chrome plated finish, vacuum breaker with 3/4" garden hose thread and pail hook and top support wall brace.

## FAUCETS/SPOUTS SOLD SEPARATELY

## **Wall Mount**





### B-1115-LN 4"

T&S Splash back mounted, bronze body, removable seats, 4" centers, 6-1/2" x 2" wide chrome plated escutcheon, 1-1/2" long shanks and 1/2" IPS thread, spout separate

## **Wall Mount**





B-0108

## B-1125-LN

Splash Back Mounted, Bronze body, removable seats, 10-1/2" long X 2" wide chrome plated escutcheon, 8" centers, 1-1/2" long shanks, 1/2" IPS thread



B-1100-LN 3-1/2" B-1110-LN

T&S Workboard Faucet, deck mounted, bronze body, removable seats, 6-1/2" x 2" wide chrome plated escutcheon, 4" centers, 1-1/2" long shanks & 1/2" IPS thread, spout separate

## Deck Mount



B-1120-LN

Deck mounted, Bronze body, removable seats, 10-1/2" long X 2" wide chrome plated escutcheon, 8" centers, 1-1/2" long shanks, 1/2" IPS thread

## **Wall Mount**





## B-0230-LN

Swivel Nozzle Base

Swivel base faucet, wall mounted mixing faucet, lever handles, 8" centers & 1/2" IPS eccentric flanged female inlets, does not come with spout

## **Spout Assemblies for listed faucets**







133X

T&S Swivel Gooseneck, Spread 5-11/16" (144mm), Height 8-3/4" (222mm), Deck - tip of outlet 4-1/2" (114mm)

## **ADD ON FAUCETS & NOZZLES**



Add on faucet for pre-rinse units, adds swinging nozzle to pre-rinse units, 3" nipples included

Note: increases the height of a pre-rinse unit by approx. 4-1/2" any length nozzle furnished upon request - single or double jointed

# aerators . american std . aquadis . aquadynamic

# Faucet Repair

## **Aerators**



**ULN401** 2.0gpm Aerator Economy female thread, non slotted aerator. 55/64"F each

## Premium



UI N400 Aerator Premium dual thread adapter 15/16"M - 55/64"F - 27 TPI, each



**2130T** 2.0gpm Aerator Economy non slotted male thread aerator, 13/16"M each



**ULN310** 2.0gpm Aerator OEM quality non slotted male thread aerator, 13/16"M each



15P 1.5GPM 38D 2.2GPM

Aerator premium dual thread premium slotted aerator with 3 screens for reduced splashing. 15/16"M and 55/64"F threads. Each



**2124T** 2.0gpm Aerator dual thread 15/16"M 55/64"F, Economy, each



2002B white 2002A chrome/white Aerator Double jointed swivel aerators c/w adapters, dual thread to fit almost any faucet, each





060366-0070A

American Standard kitchen spout seal kit. Fits Reliant models

American Standard



American Standard single lever cartridge for Ceramix, Eletromix, Aquarian Reliant and more kitchen,



American Standard



A951470-0070A

American Standard Colony single lever cartridge. Kitchen & lavatory.



American Standard

lav & t/s



American Standard ceramic disc cartridge



American Standard single lever ceramic disc cartridge





ULNAS1 Hot (LH) **ULNAS9** Cold (RH)

**ULNAS3** Seat

American Standard Heritage Aquaseal cartridge. (G-72950-017/Q-00862-14)



ULNAD1 Hot ULNAD2 Cold

Aquadis 1/2" washerless cartridge for 4" lav faucets (RP-B042HOT/RP-B042COLD)







ULNAD3 Hot ULNAD4 Cold

Aquadis 1/2" ceramic disc cartridge for 8" widespread and tub fillers (RP-BA12HOT/RP-BA12COLD)



ULNAD5 Hot ULNAD6 Cold

Aquadis 3/8" ceramic disc cartridge for 4" lav faucets (RP-BA38HOT/RP-BA38COLD)





**ULNAD7** 

Aquadis replacement pressure balance cartridge with volume control. (OEM RP-D010)



**ULNAD10** Aquadis replacement cartridge for single handle kitchen pull-out/ pull-down faucets (RP-CB009B)





888-703

B&K/Taymor/Aquadynamic washerless cartridge. 1/4 turn. Fits many 2 handle lav and kitchen faucets. May fit other brands also.





888-708 888-709 Cold

B&K/Taymor/Aquadynamic Handle. Fits many lav and kitchen 2 handle washerless 1/4 turn faucets. May fit other

brands. D shaft.

B&K



888-711 888-712 Cold

B&K/Taymor/Aquadynamic handle insert. Fits lay and kitchen 2 handle washerless 1/4 turn faucets





**ULND9** (RP4993) Delta/ Aquadynamic Washerless faucet seats. Fit many brands such as



1-099XKJKNF Right 1-100XKJKNF Left

Ceramic 1/4 Turn Operating Cartridge. Short Stem for Exposed Caps



377-XKRHJKNF Right 377-XKLHJKNF Left

Ceramic 1/4 Turn Operating Cartridge. Long Stem for Concealed Caps





Taymor, B&K etc.,

# Faucet Repair

# belanger. bradley. cuthbert

### Obelonger

FC9AC007 FC9AC010 FC9AC008 FC9AC008C FC9AC005 Old Style



FC9AC010









FC9AC005

FC9AC006

FC9AC006 New Style

Belanger single lever Tub/Shower faucet. Ceramic cartridges









Obelanger



FC9C2LH L.H. Hot FC9C2RH R.H. Cold Belanger Lavatory, Tub/Shower,

FC9K2LH Cold FC9K2RH Hot Belanger Two Handle Ceramic

FC94680-6 Belanger Faucet Pressure Balance

faucets.

FC905075BR Belanger handle with H/C indexes

Kitchen compression faucet cartridge

cartridges





## Obelanger



Obelonger



Piston. For use with single lever



ULN140 (FC05053BR)

Belanger/Cuthbert Acrylic clear handle, includes hot & cold index buttons.

#### FC94000CPS

Belanger looped tub/shower handle. Chrome



Bradley Foot Valve Repair Kit. Old Style. Includes rear cap assembly, o-ring, diaphragm, seat, and seat removal tool.



Bradley Foot Valve Repair Kit. 2003+ Newer. Includes rear cap assembly, spring, plunger, 2x o-rings, diaphragm, seat, and seat removal tool.

## Bradley 4



Bradley Stop Strainer & Check Valve Repair Kit. Includes strainer, spring, washer, o-ring, and check valve.



Cuthbert Small End





### **ULNCU2K**

Cuthbert Diverter with ULNCU2A. knob Non O.E.M. 91268-41

## Cuthbert







# **Cuthbert**



9/16 X 24 TPI

Cuthbert Large End





## ULNCU2KL

Cuthbert Diverter Non O.E.M. 91268-41 with ULNCU2B knob Faucets O.E.M. 9-0057A (1 Per Pack)

Cuthbert Diverter. Non O.E.M. 3360-7AFaucets O.E.M. 9-0057A (1 Per Pack)



Fits Old Style 4" Center Sets

Single Lavatory Faucets & Side

Handle Sink Fittings O.E.M. 0054

**Cuthbert Brass Renewable** Faucet Seat. Fits All New Models & Most Old Style Tub & Showers Lavatory Combinations & Deck Faucets O.E.M. 9-0057A (1 Per Pack)

Cuthbert

**ULNCU2BK** 





## Cuthbert

**ULNCU11** 

(1 Per Pack)



Cuthbert

ULNCU10







#### 1/2 X 20 TPI Cuthbert Renewable Faucet Seat,

Cuthbert C.P. Generic Metal Nova Handle (Fits Belanger) 1 Handle, 2 Buttons 1 Screw/pkg/Bulk Non

## **Cuthbert**



Cuthbert Diverter Assembly With. Bonnet For Tub And Showers. (Built In Models) Fits Belanger. 9-19605AFaucets O.E.M. 9-0057A (1 Per Pack)

## Cuthbert



Cuthbert/Belanger tall faucet seats. 9/16"x24TPI. For older Nova tub/shower models. 2/pk







## Stems . Cartridges . Seats



Note: Handle Stem



**ULND4A** 

**⊕**DELTA

Delta Faucet Single Acrylic Handle S.S. Ball Assm. O.E.M. RP212





## **ULND2A**

**⊙**DELTA

Delta Faucet Single Lever S.S. Ball Assm. O.E.M. RP70

## **⊕**DELTA



#### ULND12

ODELTA

Delta Repair Kit For Single Lever

## ODELTA



#### **ULND9**

Delta Seat & Spring Assembly For Faucets (4 Pc. Pkg.) 2 Sets O.E.M. RP4993, 80196113, 80196114

Handle Faucets O.E.M. RP3614. Fits both crystal & lever handles

## ODELTA







### ULND1

Delta/Delex Cartridge For Two Handle Lavatory/Kitchen, Tub & Shower Faucets. O.E.M. RP1740

Ceramic stem unit, seat with O-ring and spring for two handle faucets

## RP24096

Delta Stem unit assembly with brass stem and stainless steel plate

## placement part c/w insert

RP25513



Delta HDF Stem Unit Assembly Re-



## ULND20

Delta Tub & Shower Diverter O.E.M. RP2650

## **⋘**DELTA



**RP5649** 

Push button diverter assembly for sin-



## RP18627

Extender with wrench and screw

gle handle tub and shower faucets

## RP50587

Delta Single Lever Cartridge with Diamond Seal Technology.

## ODELTA



Balance Cartridge, Assm. Sep. Models:

## 



## **⊘**DELTA





## ULND21 (RP19804)

Delta Single Lever Tub/Shower. Pressure 1300/1400, Series 2006 and older.

Delta Single Lever Tub/Shower Pressure Balance Cartridge Assembly, 1300/1400 series  $20\bar{0}6$  and later

## **RP46463**

Delta MultiChoice 17 Series Single Lever Cartridge With Adapter. Pressure Balanced. For Use With 17 Series Tub & Shower Faucets.

## RP32104

Cartridge assembly for 1500/1700 monitor series

## **⊕**DELTA



Delta Single Lever Tub/Shower Scald Guard Stem Unit O.E.M. RP1991 Models: 1600

## ODELTA



## ULND30

Delta Single Hole Ceramic Cartridge

## **❷**DELTA

DELTA COMMERCIAL

063000A RH 063001A LH Delta Cer-Teck ceramic disc cartridge

## **⊙**DELTA

DELTA COMMERCIAL

**Now Lead** Free!



# ULNCB2X (OEM 063101A) Cold

Cambridge Brass Tek Cartridges

## 



## **ULN906**

Cambridge Brass/Tempus Metering Unit Repl - Single Metering Faucet For Models w/Push Button O.E.M. 190009A. Kit incl: Set screw, button, allen screw & metering unit

## 

ULNCB3X LH ULNCB4X RH Delta Cambridge Brass

Cartridge with faucet & tub/shower seats. C.P. brass.

## **❸** DELTA



### **RP574**

Balance spool assembly

## ◆ DELTA



### 061233A

Cambridge Brass/Tempus Metering Unit Replacement For Single and 4' Centerset Faucets

# delta . waltec . knobs . levers . plates . handles

## Knobs Single Handle

## **⊕**DELTA

**⊕**DELTA



**ULN167B** Delta Single Lever Acrylic Handle For

Lavatory Old Style O.E.M. RP2389



**ULN167C** 

**⊕** DELTA



Delta Single Lever Acrylic Handle For

RP17443 Delta Single Lever Kitchen Handle. With set screw. Chrome

#### Delta/Delex Acrylic Handle for Lavatory/ Tub & Shower With Index Button & Screw O.E.M. RP2391 Kitchen/Tub & Shower Only O.E.M.

## 

**RP2390** 



ULN167G Delta Single Lever Acrylic Handle For Tub & Shower With Index Button & Screw O.E.M. RP17451



ULN166A Delta Acrylic Scald-Guard Handle For

Tub & Shower With Index Button & Screw O.E.M. RP2392

## 



ULN167P Delta Monitor Acrylic Bath Handle With Button & Screw, for Scaldguard O.E.M. RP17655

## 

**ULN167** 

Delta Single Lever C.P. Kitchen Han-

dle With Set Screw O.E.M. RP2393

**RP152** Delta set screw for single lever handle.

## ◆ DELTA



H79 Metal H71 Acrylic Delta handle. For 1300/1400 series faucets. Tub/shower

## Knobs Two Handle



**⊕** DELTA



**ULN165** Delta Acrylic Older Style Handle For 2 Handle Lavatory/Kitchen/Tub & Shower Faucets With Index Button & Screw (1Pair/Pkg.) O.E.M. RP5693/RP19660/



**ULN164** Delta C.P. Plastic Handle Lavatory & Kitchen Faucets With Index Button & Screw (1 Pair/pkg.) O.E.M. RP6062/ H28

# WALTEC'



**ULN163** Waltec Flotrol C.P. Dome Handle With Index Button & Screw O.E.M. 76540 (1997-1994) 1 Handle, 2 Index Buttons, 1 Screw per pkg.

## WALTEC



ULN155 Compression ULN156 Washerless Waltec C.P. Plastic Lever Handles, New Style 2-Handles, 2-Buttons, (Q151C, Q151H) 2-Screws (Q163E) per Pkg./Bulk Pair O.E.M. 76920. O.E.M. 76923 (1995 to date)

H21



ULN151 Compression **ULN152** Washerless Waltec C.P. Plastic Crown Handles. New Style 2-Handles, 2-Buttons, (Q151C, Q151H) 2-Screws (Q163E) per Pkg./Bulk Pair O.E.M. 76918,

WALTEC



ULN162A

Waltec C.P. Deck Handle For Flotrol with Index Button & Screw O.E.M. 76570 (1997-1994) Knob 1 Handle, 2 Index Buttons, 1 Screw per pkg.

# **Don't forget**

to login to see wholesale pricing

www.amresupply.com





ULN151C Cold O.E.M. 200364 ULN151H Hot O.E.M. 200363 Waltec Index Button-For ULN151/152/155/156

## **ODELTA**



RP5883 Chrome Delta escutcheon plate. Fits 600 series. Screws sold separate RP196

## 



RP19809 Chrome Delta escutcheon plate. Fits 1300 and 1400 series. Screws sold separate **RP196** 



# waltec . stems . cartridges . spouts

# Faucet Repair

## WALTEC'



ULN162AA

## Waltec Handle Insert O.E.M. 17514

## Stems





945 Hot **946** Cold

Waltec Pioneer Cartridges. Old Style, self seating. Tip: Can also be replaced with ULNW20/21 with ULNW12 seat.

## WALTEC'



### ULNW13X

Waltec Long. Brass. Renewable Seats. Tub & Showers &. Auto Wash - 9/16" -24 TPI. O.E.M. 16392.

Meets lead-free initiative

WALTEC

## WALTEC



**ULNW12X** Chrome OEM **ULNW12K** Brass

Waltec/Wallaceburg Seats Faucets. 9/16" - 24 TPI O.E.M. 16500.

OEM Meets lead-free initiative

## WALTEC'



### ULNW15

Waltec Cartridge Repair Kit. Contains: 2 Seats, 2 Screws, 2 Washers,

2 O-Rings, and 2 Fibre Gaskets.

## WALTEC



Hot R.H.

WALTEC'

**ULNW20X** OEM 96100 ULNW20K Non OEM Cold L.H.

**ULNW21X** OEM 96101 ULNW21K Non OEM

Waltec Cartridge. 1995 and newer. Note: Will also replace old style ULNW1K and 2K - X=Lead Free



### **ULNW7**

Waltec Complete Diverter Assembly For Starburst & Flotrol Facemount Tub & Showers (1970-73) O.E.M. 76305

## WALTEC'



ULNW1K RH (Hot)

ULNW2K LH (Cold)

All Faucets Prior to 1995

Non O.E.M. 76101 Waltec Cartridge For

Non O.E.M. 76100

2-3/4"

## WALTEC



ULN184 (76363)

Waltec 8" Highrise Wallform Deck Spout w/aerator. Older Style





### ULN184A (76541-1)

Waltec 8" Highrise Wallform Deck Spout w/aerator. With Nylon white D-Ring. Newer Style

## **Diverter Knobs**



78) O.E.M. 76341

**ULNW8** 



### **ULN163A**

Waltec C.P. Threaded ABS Diverter Knob For Tub & Shower O.E.M. 10455

## VALTEC

Waltec Diverter Assembly For Starburst & Flotrol Facemount Tub & Showers (1974-



## **ULN163B**

Waltec C.P. Brass Knob Diverter with Set Screw O.E.M. T4234-18030

## WALTEC



### **UI N163F**

Waltec Push/Pull Diverter Knob For Faucet Tub & Shower Starburst & Flotrol (Old Style) O.E.M. 76345

## WALTEC



### ULN163N

Waltec Push/Pull Diverter Knob For Faucet Tub & Shower Starburst & Flotrol (New Style) O.E.M. 76345 c/w

## Popular o-ring for kitchen deck spouts



## **ULN724**

25 Pc. "O" - Ring kit. Cuthbert/Emco/ Galt/Jameco/Sterling/Wallaceburg/ Waltec. 9/16" X 3/4" X 3/32"

## ULNW10

Waltec Diverter Assembly For Flotrol Concealed Tub & Showers (1970-73) O.E.M. T25168

## WALTEC'

WALTEC'



## ULNW11

Waltec Diverter Assembly For Starburst & Flotrol Concealed Tub & Showers (Since 1974) O.E.M. 76655

## WALTEC



## ULN184B

Waltec Nylon Spout Split. Ring For New Style. Spout O.E.M. 16790



MADE IN CANADA: QUALITY Replacement Part

## Finding Parts Just Got Easier www.amresupply.com Check out our new faucet model parts breakdowns



## **Emco**





ULNE1 O.E.M ULNE1K Non O.E.M Emco cartridge, Emco Approved,



**ULNE13X** Chrome plated, lead free OEM 51-137169

# **ULNE13K**

Brass Non OEM Emco renewable faucet seats 9/16" x 27TPI

## **Emco**



ULNE14 OEM 2/pkg

## **Emco**



ULNE3A RH ULNE3B LH Emco Cartridge For Use With. Blade Handles O.E.M. 1556, Heavy Duty

## **Emco**



**ULNE4X** Emco Cartridge For 4093 Laundry Faucet Fits Hot or Cold O.E.M. 54-195223/4157 - X=Lead Free



ULNE14K Non OEM Brass Renewable. Seats for Emco. Tub & Showers. Size 9/16" - 27 TPI. O.E.M. 51-137719

## **Emco**



**ULNE12** 3-1/4" Emco Diverter Stem Assembly For Facemount Tub & Shower NON O.E.M. 51-193210 (Use with ULN126B Knob)

## **Emco**



**ULNE12A** 3-3/4" Emco Diverter Cartridge for O.E.M. 2285/51-193782 (Comes with ULN126C Knob)

## **Emco**



**ULNE11** Emco Diverter Structure with Knob For. Concealed Tub and Shower. O.E.M. 51-193209/2275. (Comes with

## **Emco**

**Emco** 

ULNE25X

1-7/8"

Emco Cartridge Fits Hot or Cold

For Old or New Style Faucets

O.E.M. 1057N - X=Lead Free




**ULN126B** Emco diverter knob. OEM 51-19243

## **Emco**



**ULN123B** A = 1-1/2" **ULN124** A = 1-3/4" Emco Corona Handles. Sold in Pairs

**Emco** 



**ULN5161** A = 1-1/2" **ULN5162** A = 1-3/4" Emco Corona Metal C.P. Handles With Index Button & Screw Sold in Pairs

## **Emco**

ULN126A Knob)



**ULN127** ULN127A



ULN168B Blue ULN168C Red Emco Laundry Faucet Handle. Incl. handle, screw and insert.

Emco



**ULN173** Emco 8" Tubular C.P. Spout With Aerator For. Doric Corona & Classic Brass Cover Deck. Faucets O.E.M. 90132/51-193105



KN13-0010 Encore KN11/13 repair kit

## **ULN127 ULN127A**

Emco Handle Inserts. (25 per Pkg.)



Encore cartridge assembly, long barrel for 8" center faucets, fits most K77/ KN50/60/80 series

Encore



KL41-Y006 Cold KL41-Y007 Hot

Encore



KN41-Y006 Cold KN41-Y007 Hot Encore cartridge assembly, short barrel, fits KN41/45 series

# Encore



KN50-Y006-CCV KN50-Y007-CCV Encore valve assembly, ceramic, long barrel. K77/KN 50/60/80

Cold (RH) Hot (LH)

KL50-Y006 Cold KL50-Y007 Hot

Encore cartridge assembly, short barrel, fits KL41/45 series



## Encore



## KN50-0200

Encore/Dormont pre-rinse spray valve repair kit

KN50-X025

Encore

Encore pre-rinse hose kool grip handle only, use with Encore pre-rinse spray valve and hoses FIAT

### Encore



#### KN50-X065

Encore/Dormont pre-rinse spray face plate

# Encore

# **Amre** is a full line parts distributor

for Encore!

## FIAT



## **RP-07**

Fiat Service-Sink Faucet Replacement Seats. Sold individually. OEM



GRA-09 Cold GRA-10 Hot

Fiat Handle Assembly for service faucet. c/w index button and screw.

## FIAT



## GRA-02

Fiat wallmount faucet stem group assembly, includes; RP-01, RP-27, RP-21, RP-32, RP-33, RP-18, RP-24, RP-22

FIAT



#### GRA-11

Fiat wallmount faucet Integral Stop assembly, includes; RP-24, RP-23, RP-03, RP-21, RP-27, RP-01

## FIAT



## **GRA-07**

Fiat Vacuum breaker and disc assembly, includes; RP-26, RP-09, RP-08, RP-20, RP-06

## **JAMECO**



## **ULNJ6**

Jameco Cartridge For Washerless Faucets O.E.M. 004

## **JAMECO**



## **ULNJ1**

R.H. Hot, Jameco Washer Type Faucet Cartridge O.E.M. (1100/1101) ULNJ2

L.H. Cold, Jameco Washer Type Faucet Cartridge O.E.M. (1100/1101)

## **JAMECO**



Jameco Medium Seat For. Showers Size 1/2" - 22 TPI. O.E.M. 531-4 (1 Per Pack)

## **JAMECO**



## **ULNJ3**

Jameco Brass Seat For Faucets. Size 1/2" - 20 TPI O.E.M. 1102. (1 Per Pack)

## **JAMECO**



### ULNJ4

Jameco Brass. Elongated For. Tub & Showers. Size 1/2" - 20 TPI. O.E.M. 1103. (2 Pack)

## KOHLER



### **ULNKH11**

Kohler mixer cap assembly for Kohler K-304 Rite-Temp valve O.E.M. 77759

KOHLER



## **ULNKH10**

Kohler All Rite-Temp pressure balancing valve repair kit O.E.M. 500520

## KOHLER



### **ULNKH1** HOT **ULNKH2** COLD

Kohler lavatory 1/2" ceramic cartridge for two handle faucets O.E.M. 77006 and 77005

KOHLER



## **GP77548**

Kohler cartridge for Coralais® and other single handle Kohler faucets O.E.M. 77548

## KOHLER



Kohler cartridge for single control Kohler faucets (Forte® Kitchen, Bol®, Vas®, Evoke™, Vanata®, and Clairette®) O.E.M. 1016515

KOHLER



## **ULNKH4**

Kohler cartridge for various single control Kohler faucets O.E.M. 1017426

## **GALT**



# Looking for a specific faucet Give us a call or stop in.

## **GALT**



### **ULNG13K**

Brass replacement seat for Galt faucets size 1/2" - 27 TPI (2 per pk) Non O.E.M. 10787

## **GALT**



Brass replacement seat for Galt size 9/16" - 27 TPI (2 per pk) Non O.E.M. 10788

## ULNG19

Laminated Galt stem packing (2 per pk) 10824 (1A)

# Faucet Repair

# galt . mixet . mueller . stems . handles

**GALT** 



ULNG18

Diverter stem for all Galtmaster tub and shower models (1965-1969) Non O.E.M.

**GALT** 



ULNG17

Diverter stem for all Galtmaster tub and shower models (1963-1965) Non O.E.M.

**GALT** 



**ULNG8** 

Stem for Galtmaster tub and shower (1963-1969) Non O.E.M. 70283

GALT



**ULNG7** 

Stem for Galtmaster tub and shower valves (1953-1963) Non O.E.M. 70281

Components





MS5AT-C

Mixet Shower Cartridge with retainer Nut & Gaskets

MIXET



MTH-CLR Clear

Mixet Acrylic Tub & Shower Temp. Control Handle

MIXET



MDXTR-5

Mixet trim pack, deluxe volume and temperature control handles with 5-1/2" chrome flange O.E.M.

MIXET



**MRH-CLR** Clear Mixet Clear Acrylic Tub & Shower Handle

Mueller





ULNMU1

Mueller Cartridge To Fit Centerset Hot & Cold 91470 Mueller



ULNMU13

Mueller Brass Replacement Seat. For Mueller Faucets. Size 17/32" - 24 TPI. (1 Per Pkg.) 146210 Mueller



ULNMU15

Mueller spindle packing

Mueller



ULNMU14

Mueller stem packing

Mueller



ULNMU12 ULNMU11

U12 LH (Cold)
U11 RH (Hot)

Mueller Stem To Fit. Nova & Niagara Tub & Showers. (Also Hot Side Only for Nassau). 1415139

Mueller



ULNMU9

Mueller Tub & Shower Stem To. Fit Beautycraft Mark III & Mark IV. 91286

Mueller



Huge Video Library!

At AMRE we understand the importance of getting the job done, fast and efficient but also correctly!

Well, help is here! We have added hundreds of helpful videos and are adding more weekly! Now you can watch fully detailed repair instructions, on popular repairs for Plumbing, Appliance, HVAC, Electrical, and more...



ULNMU10

Mueller Diverter Stem To Fit Beautycraft. Mark III & Mark IV 91406



196

CANADA QUALITY

MADE IN CANADA: QUALITY Replacement Part

# Faucet Repair



# Faucet Repair moen . levers . knobs . conversion kits . buttons

## **Index Buttons**

MOEN



MOEN



MOEN

13382



Moen Chateau Handle Inserts

MOEN



**MOEN** 



103058 103059 cold Moen II handle insert

100021 Moen handle & cap Indicator kit

1918 Moen Handle Cap

91751 Moen handle insert

Knobs Single Handle



100224

Moen Legend/Moentrol single lever tub/shower assembly, chrome

MOEN



Moen Chateau Posi-temp single lever for tub/shower, chrome

MOEN



126971 Chrome

Moen Chateau single lever replacement handle for kitchen faucets. c/w hot cold insert and set screw

MOEN



102564

Moen Villeta single lever for tub/ shower, chrome

MOEN



Moen Handle. OEM 14927

MOEN



ULN104K

Moen Legend handle (13092)

MOEN

**ULN108** 

Moen "Chateau" Single Handle Lavatory Acrylic Handle Assm. inc. Insert & Screw O.E.M. 96791 Models: 4600/4625/64625/4621

MOEN



ULN109A Moen Handle (96884)

MOEN



**ULN109** 

Moen "Chateau" Single Handle Tub/ Shower Acrylic Handle Assm. inc. Insert & Screw O.E.M. 96797/96798 Models: 2200/2435/3100/3200 2700/T471/T666/T555/13094

MOEN



115000

Moen Acrylic handle w/ screw and

**MOEN** 



100710

Moen Handle kit, Posi-Temp 1 handle tub/shower, with white & chrome insert

MOEN



## 14732

Moen "Chateau" Posi-Temp Single. Lever Tub/Shower C.P Handle. Assm. inc. Button & Screw. Models: 2320/2370/8300. May not be exactly as shown.

MOEN



Moen Commercial Handle. Easy grip handle kit, vandal proof

Knobs Two Handle



14369

Moen Handle, fits Moen II. Includes 1 handle, hot & cold insert and screw

**MOEN** 



Moen Acrylic Handle, fits Moen II. Includes 1 handle, hot & cold insert and screw. OEM 14359

**MOEN** 

14834 hot red

14838 cold, blue Moen wrist blade handles

**MOEN** 



## 113973

198

Moen blade handles. Per pair, c/w index buttons, rings and screws

Handle Adaptors . Drivers . Pivots



100440 Moen Lever Handle

**MOEN** 



Moen Chateau lavatory handle conversion kit. Easy update from acrylic handle to ADA metal lever. Chrome

MOEN



100429

Moen Handle connector Kit



## Pressure Balanced / Temperature Control Valve Parts

## POWERS'



### POWERS'



## POWERS'



#### 900-031

Powers Shower Cartridge Kit, Pressure Balanced 900 Series/Model 2

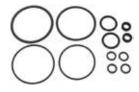
### 800-163

Powers Shower Internal Rebuild Kit Includes Balanced Cartridge, Washers, "O" - Rings, Spring, and Stem. For Pressure Balanced 800 Series

### 401-175

Powers Shower Cartridge Kit, Series 400/410/2000 (4 Port Models)

### POWERS'



### **POWERS**



**POWERS** 



### 410-182

Powers Pres. Bal. Shower Gasket & Disc kit - Series 400/410/2000

### 401-176 Models 4-6

Powers Series 400 Shower Stem & Plate Replacement Cartridge Kit, Pressure Balanced.

410-378 Models All

Powers Series 410 Shower Stem & Plate Replacement Cartridge Kit, Pressure Balanced

### POWERS'



## POWERS"



### POWERS"



Powers Shower Balancing Cartridge Kit, Series 400 & 410 (3 Port Model)

Powers Pressure Balanced Shower Dial Insert Series 410 (Models 1-5)

### 401-267

Powers Shower Sleeve Model 410

## POWERS'



### POWERS"



## **POWERS**



Replacement kits (NLA) and all orders for motors will automatically be upgraded to the new kits. Parts for the 420 valves will still be available for a limited time, however, we strongly recommend upgrading all standard range 420s (models 5-9) with the 420-451 ATA upgrade kit.

Kits replaced by 420-451 include:

420-521 420-561 227-339 227-340 420-560 420-161 420-522 227-341

## 410-371

Powers Shower Adjustable Limit Stop Series 400 (Models 1-3) Series 410 (Models 1-3)

Powers 900 Biltmore Series Single Lever Handle. Comes With Screw. Chrome Finish.

## POWERS'



Powers Internals Kit. For Use With Powers Valves Series P902, P905 and P910. OEM

## Amre carries parts for the following brands

Acorn, American Standard, B&K, Belanger, Belvedere, Bradley, Briggs, Cambridge Brass, Chicago, Crane, Cuthbert, Danfoss, Delex, Delta, Elkay, Emco, Fiat, Galt, Gerber, Grohe, Halsey Taylor, Haws, Jameco, Kohler, Leonard, Mixet, Moen, Mueller, Nibco, Oasis, Powers, Price Pfister, Speakman, Sterling, Symmons, T&S Brass, Teck, Wallaceberg, Waltec, Valley, Zurn

- **Bold Brands** stocking full line distributor
- Italicized Brands indicate stocking parts only
- Normal Brands indicate non stock, subject to availability



















PRICE PFISTER, INC. CRANE









200 Haws'

















# Faucet Repair

## Knob drivers extensions



**ULN137AK** A = 1-1/4" **ULN137BK** A = 1-1/2" **ULN137CK** A = 1-3/4" Non OEM Crane Metal C.P. Five Rib Handles. Sold in Pairs. Incl. index but-

tons and screws

POWERS CRANE

**ULNCR15** Powers Crane Extended Seat For Cameo A-205. Supply Fitting. (2 Per Pack). O.E.M. 301670

POWERS CRANE



**ULNCR14K** Powers Crane Brass Seats For Cameo Faucets Size - Non OEM (1 Per Pack) 9/16" - 18 TPI (301705)

Kits Master Plumber.



O-Ring Kit

250 Pce. Faucet "O" - Ring Kit, Contains 12 sizes of the most popular "O" - Rings to fit cartridges & Spouts

POWERS CRANE



2020Q 1-5/16"H 2021LC 1-3/4"H Crane three rib chrome plated handles. Metal handle. 2/pk Non OEM

POWERS CRANE 2-5/16"

039038 LH (Hot) 039037 RH (Cold) Non OEM ULNCR1K LH (Hot)

ULNCR2K RH (Cold) Powers Crane Dialese Cartridge.

POWERS CRANE

OEM



Crane Powers New Style O-Ring Gasket. Not Cork. OEM 039035-BP10

## Washer Kits

250 Pce. flat thin washers 50 - #00, 50 - #0, 50 - 1/4"R, 50 - 1/4"L, 50 - 3/8"R

**ULN742** 

500 Pce. flat thin washers 80 - #00, 80 - #0, 80 - 1/4"R, 80 - 1/4"L, 80 - 3/8"R, 35 - 3/8"M, 35 - 3/8"L, 10 - 1/2"R, 10 - 5/8"R, 10 - 3/4"R

**ULN746** 275 Pce.

assortment flat & bevelled washers 25 - #00, #0, 1/4"R, 1/4"L, 3/8"R 13 - ULNQ767, 6 - ULNQ768 and ULNQ769

MADE IN CANADA: QUALITY Replacement Part





ULN138BK Medium ULN138CK Large Crane Acrylic Handles. Sold per pair

c/w index buttons and screws

POWERS CRANE

ULN138AK Small



**ULNCR3K** (039030) LH (Hot) **ULNCR4K** (039029) RH (Cold) Crane Dialese Stem Only. Non OEM



ULN628 (Pkg. 5) **ULN737** (Pkg. 25) Crane Dialese cork gasket



ULN627 (Pkg. 4) Powers Crane Dialese Seat Washers O.E.M. 039039

## **Teflon**



**ULN616T** (1/4 R) Teflon Washers, 6 pk. flat

## Neoprene





ULN748 17/32" (1/4 M) 9/16" (1/4 R) Neoprene Washers, sold 100/pkg.

## POWERS CRANE







**ULNCR13K** Crane Cameo Cartridge Non O.E.M.

POWERS CRANE



### **ULNCR16**

Powers Crane Dialese Cartridge Repair Kit Inc. 1 Each Of Seat Washer "O" - Ring, Cork Gasket & Handle Adapter O.E.M. C7060

# Don't forget

to login to see wholesale pricing

www.amresupply.com

## **Washers**

	U
Flat Washers	1/8" Thick
Part#	Part#
6/PK.	100/PK.
ULN614	ULN747
ULN615	ULN748
ULN616	ULN749

Code **III N617** ULN750 ULN751 **ULN618** ULN619 ULN620 ULN752 **ULN753** ULN621A ULN7553 ULN756

1/4 M (0) 1/4 R 1/4 I 3/8 R 3/8 M 3/8 L 5/8 R

9/16" 19/32' 21/32" 11/16" 3/4" 13/16"

Size

17/32



Bevelled Wa	shers 1/8" Thi	ck	
Part#	Part#	Code	Size
6/PK.	100/PK.		
ULN605	ULN757	1/4 S (00)	1/2"
ULN606	ULN758	1/4 M (0)	17/32
ULN607	ULN759	1/4 R	9/16"
ULN608	ULN760	1/4 L	19/32
ULN609	ULN761	3/8 R	5/8"
ULN610	ULN762	3/8 M	21/32
ULN611	ULN763	3/8 L	11/16'
ULN612	ULN764	1/2 R	3/4"
ULN612A	ULN765	5/8 R	13/16
ULN613	ULN766	3/4 R	7/8"

**ULN749** 

# Faucet Repair

# price pfister . stems . valves

Pfister Pfister Pfister Pfister 910-374 910-013 910-030 910-022 Hot/Cold tub/shower compression stem Stem Shower Contempra with Bonnet Stem Diverter with Bonnet Ceramic Disc Valve In-Wall **Pfister** Pfister 940-240C Acrylic Shower Handle. 974-760 941-930A 910-034 910-900 Stem, Pressure Balance Cold tub/shower stem Ceramic Stem Index button only Pfister **Pfister** Pfister **Pfister** New! 910-031 Hot 974-025 974-292 910-032 Cold Price Pfister faucet cartridge. New 974-044 Price pfister roman tub replacement Avante cartridge for single lever style. for lav faucets. cartridge Price pfister single lever cartridge faucets Pfister Pfister **Pfister** 974-042 Price Pfister Replacement Cartridge Replacement cartridge for 0X8 preas-974-074 974-291 This Cartridge is a substitute for sure balanced valve. One Piece S/A Cartridge, 25 mm, 529 cartidge model 974-570 Cartridge, Pressure Balance Cartridge For Easy Retrofit or Repair Pfister Pfister Pfister Pfister New 950-910 O-Ring, Spout, 34 Series, 2/pkg



**Plumbing** 

Valve Stem Assembly

971-250



970-500

Seat Shower

# Amre is a full line parts distributor for Pfister

Give us a call or visit us online!





940-004A



Price Pfister lever handle. Chrome.

970-800

Extension, Stem

# symmons . sterling . stems . trim kits

# Faucet Repair

## Pressure Balanced / Temperature Control Valve Parts





T-52

Symmons Temptrol OEM Stop Spindle Assembly & Plaster Shield For Use With Temptrol Stop Valve. 2/pk





C-5

Symmons Safetymix Flow Control Spindle (Less Volume Control) O.E.M. C-5 (Replaces Volume Control Spindle SC-5, Must Order RC-14 Handle For Conversion) 1960 to Date





Symmons Temptrol Flow Control Spindle O.E.M. TA-10



### NS-1

Symmons "Showeroff" complete Cartridge Replacement Unit Assembled and Tested



## SC-3

Symmons Safetymix Renewable Seat With Gasket O.E.M. SC-3 1960 to Date (Also fits Hydapipe and Visu-temp



TA-4

Symmons Temptrol Hot & Cold Renewable Seat Kit O.E.M. TA-4 1968 to Date



T-12A

Symmons Temptrol Cap



#### T-16

Symmons Temptrol Packing O'Ring and Washer

Symmons Temptrol II Le-

plug button, Chrome

ver Handle. c/w screw and



T-30

Symmons Temptrol Diverter/Volume Handle. 168 to date. Chrome.



Symmons Temptrol Tri-Handle. c/w screw and plug button. Chrome.



Symmons Temptrol Repair Kit O.E.M. TA-9



## ULNSY3 (KIT-B)

Symmons Safetymix and Hydapipe Washer & Gasket Kit O.E.M. Kit-B



KN-4 Symmetrix Symmons Single Lever Kitchen Faucet Cartridge Unit



## NS-13R

Symmons "Showeroff" Washer and Gasket Repair Kit Includes Piston Unit, Cylinder and all necessary Washers and Gaskets 1983 to Date



SYMMONS

Symmons Trim Kits Amre stocks trim kits for your existing Symmons shower valves. Want to upgrade or change looks. Symmons now offers upgrade kits for many of their existing valve assemblies, call us for ideas and pricing!





## 5500-REB-TRM

Symmons Elm Tub/Shower Rebuild Kit. Fits any Temptrol valve, c/w TA-10. TA-4



### 4700-TRM

Symmons Allura Tub/Shower Trim Kit Only. Fits any Temptrol valve.



## 15-2-TK

Symmons Temptrol II Tub/Shower Trim Kit with Lever handle.



Symmons Temptrol Tub/Shower escutcheon. Chrome. Use with T-29A dial plate.



## T-29A

Symmons Temptrol Tub/ Shower Dial plate. Model A. Use with T-27 escutcheon. See web for other styles



## T-19/20

Symmons Temptrol dome cover and locknut. Includes buit-in nut.



# **ULNS9K**

Brass seat for Canadian Sterling tub and showers size 9/16" - 24 TPI (2 per pk)



## **ULNS8K**

STERLING

Brass seat for Canadian Sterling faucets size 1/2" - 24 TPI (2 per pk)



ULN157K /pr

Sterling Tempo acrylic handles. c/w index buttons. Non OEM (OEM A8369-71)





## STERLING

### **ULNS7K**

Cartridge and diverter stem assembly for all Canadian Sterling tub and showers



#### ULNS1K RH (Hot) **ULNS2K** LH (Cold)

Cartridge for all popular Canadian Sterling decks, centresets and wall type swing spout faucets

STERLING



## **ULNS6K**

Cartridge and stem assembly for all Canadian Sterling tub and showers

more Parts . more Supplies . more Products

## sloan . t&s brass . valves . kits . levers

## SLOAN.



EBF-1011-A

SLOAN,

ESD-209-A

Sloan Optima Plus solenoid valve replacement

Sloan soap dispenser motor assembly.

## SLOAN,



## ETF-370-A

Sloan 24 VAC Solenoid Valve Assembly. Includes 18" (457 mm) Armored Cable And (2) Terminal Housings

## SLOAN.



## ETF-1023-A

Sloan Optima Male Spray Head (Aerator) with Key. 0.5 Gpm (1.9 Lpm). 15/16"M. Fits Faucets

Models ETF And EBF.

## SLOAN,



## AC-51

Sloan Act-o-matic shower head. Chrome plated, self cleaning eliminates clogging, 2.5GPM

SLOAN.



Sloan Solenoid Valve. Use with Optima IQ sensor faucets.

ESD-200



B-6K

Complete Hot Cold Repair Kit

000788-20 Hot Insert Only 000789-20 Cold Insert Only

000811-25 Hot Spindle Only

000812-25 Cold Spindle Only

T & S Eterna Spindle Parts Kit includes: Hot and cold Eterna insert, spindle inserts, seat washer screw, bottom &. top gasket, seat washer, packing, washer,. "D" - Ring. All components available separately, check website.



B-10K Complete Repair Kit 001121-45 Spray Face Only

007861-45 Spray Head Ring Only

T & S Repair Kit for B-0107 spray valves. includes: spring, bonnet washer, hose. washer, seat washer, B-0107 ring, packing. stem, valve stem. All components available separately, check website.





B-20K Hot/Cold Spindle Insert Kit

000800-25 Hot Spindle Only

000801-25 Cold Spindle Only

T & S B-1100 Parts Kit includes: Right & left. hand spindle, seat washer screw, bonnet. washer, stainless steel bonnet washer, "O" - Ring. All components available separately, check website.





## B-9K

Hot/Cold Handle Kit

## 001636-45

Cold Handle Only

## 001637-45

Hot Handle Only

T & S Lever Handle Kit, includes: hot & cold. handle, red & blue index buttons, lever. handle screw. Individual handles include index and screw also.



## B-11K

Hot/Cold Spindle Insert Kit

### 000811-25 Hot Spindle Only

000812-25 Cold Spindle Only

T & S Spindle kit for use on Eterna cartridges. includes: right & left handle spindle, screws, seat washers. Or

each available separately.



## B-13K

T & S Spindle Kit for use with spring check. spindle assemblies includes: right & left. handle spindle inserts (1-001907-25,. 1-001908-25)



## **B-21K**

Hot/Cold Insert Kit

## 000788-20

Hot Only Insert

## 000789-20

Cold Only Insert

T & S Eterna Insert Replacement Kit. includes: right & left removable insert. assembly or each sold separate.





## B-23K

T & S Spring Check Spindle assembly. replacements includes: right & left hand. Eterna spindle with spring check



## 001092-45

T & S Eterna spindle seat washer. 1/2"OD 1/8" thick, 3/16"ID. Fits 000788-20/789-20 spindles



T & S Brass Seat, 1/2-27 thread,



#### 002709-40 Cold 002710-40 Hot

T & S B-1100 Spindle Assembly. Includes spindle, lever handle, index



& screw

002713-40 Cold 002714-40 Hot T&S Eterna Spindle Assembly. Includes spindle, lever handle, index





11/32"H x 9/16"dia (B-1100)







# toto . spools . springs . diverters . cartridges

# Faucet Repair

TOTO



**THU4127** Toto Pressure Balancing



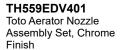






1FU4007 Toto Cold Cartridge





TOTO



TH559EDV402R Toto Spout Mounting Kit

TOTO



**THU4126** Toto Pressure Balance Spool



**THU4367** Toto Thermostatic Valve Assembly

TOTO



THP4021 Toto Hot Cartridge

TOTO



TH559EDV568 Toto Aerator Nozzle Set, Chrome Finish 0.5GPM



TH559EDV403R Toto Long Spout Nut Kit With Washers, 5/pk

TOTO



**THU4129** Toto Seat & Spring



**THU4366** Toto Volume Control Diverter Valve Assembly



**THP4040 Toto Cold Cartridge** 

TOTO

TOTO



TH559EDV413 Toto Solenoid & Diaphragm Assembly



TH559EDV255 Toto Metal Spring Kit

TOTO



THU4141 **Toto Temperature Limiting** Device Assembly



THU4292#CP Toto Vacuum Breaker. Polished Chrome Finish



TH559EDV545 Toto EcoPower Small Sensor With Cable, Low Lead



TH559EDV464 Toto Solenoid & Diaphragm Assembly, Low Lead





**THP3154** Toto Aerator Nozzle Key,

TOTO



**THU4125** Toto Check Stop Set



1FU4008 Toto Hot Cartridge



TH559EDV405 Toto EcoPower Large Sensor With Cable, Old





TH559EDV470 Toto Solenoid & Diaphragm Assembly, Low Lead



**THP3053** Toto EcoPower Back-Up Battery





Repair parts available for all Toto residential and commercial faucets!

## **Valley**



**ULN119**Valley Acrylic Handle. For single lever. OEM V5002BG1

# **Valley**



**ULN117**Valley Acrylic Handle. For single lever.
OEM V5013BG

## **Valley**



**ULNV4**Valley Inlet Seats & Springs Fits
Aqualine, Mastercraft & Some
Sears Single Lever Faucets

(4 Pc. Pkg.) 2 Sets O.E.M. V7059

gs Fits

## **Valley**



ULNV1

Valley/Sears Single Lever Control Assembly for Lavatory/Kitchen Tub & Shower O.E.M. V6680

# **Valley**



**ULNV2**Valley Cartridge for 2 Handle Lavatory/
Kitchen O.E.M. V6860

# **Valley**



**ULNV6**Valley Single Lever Cartridge Less
Diverter O.E.M. V1964BG

**Valley** 



**ULNV5**Valley Single Lever Cartridge. With Diverter O.E.M. V1965BG



ULNV3
Valley/Sears Single Lever Repair Kit
with Wrench - Fits Aqualine,
Mastercraft & Some Sears Single
Lever Faucets O.E.M. V1001

## Uberhaus/Rona



ULNUB1 Hot
ULNUB2 Cold
Uberhaus 1/2" plastic ceramic disc
cartridge for lav faucets

## Uberhaus/Rona



ULNUB3 Hot ULNUB4 Cold Uberhaus brass ceramic disc cartridges



4103-1285 (ULNE10AA) Danfoss Tempress II Pressure Balanced Cartridge O.E.M. with Cover "O" - Ring (062N0378)



3103-1232 Danfoss Tempress II Plastic Stem Extension O.E.M. 51-197044

## Wallaceburg





ULNWA1K RH (Hot)
Non O.E.M. W3244
ULNWA2K LH (Cold)
Non O.E.M. W3244
Wallaceburg Old Style Sleeve
Structure For Decks, Centersets &
Tub & Showers cartridge

## Wallaceburg



**ULNWA5**Wallaceburg Diverter Assembly for All Jubilee Facemount Tub & Showers Non O.E.M. W3280

## Wallaceburg



## **ULNWA6**

Wallaceburg cartridge for Jubilee tub and shower (1950-1968) Non O.E.M. T3773

## Wallaceburg



## **ULNWA7**

Wallaceburg diverter assembly for Jubilee tub and shower (1950-1968) Non O.E.M. T3775

## Wallaceburg



### **ULNWA9**

Wallaceburg diverter assembly for Jubilee W5700 tub and shower (1968-1970) Non O.E.M. W3281



MADE IN CANADA: QUALITY Replacement Part

## Wallaceburg



## ULNWA12

206

Repair kit for W3244 Wallaceburg sleeve structure - contains 2 seats, 2 washers, 2 "O" rings, 2 nylon gaskets and 2 screws



## bubblers . bottle fillers

# Fountains













**PWFBF PWSMSBF** 

Copper continuously

works to control the

growth of bacteria on copper surfaces.

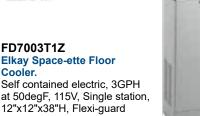
ELKAY.



EDFP214C **Elkay Water Fountain** 

Ada compliant. Front push button. Type 304 S.Steel w/satin finish. Contoured for minimal splashing. Flexi-guard safety bubbler to prevent mouth injuries. Flow regulator provides constant stream from 20-150psi pressure. 12-1/8"Wx18-3/7"Lx6-1/2"H





## safety bubbler

ELKAY.



EZS8L

**Elkay Water Cooler** 

Ada Compliant. Easy touch controls on front and sides. Hooded stream protector. Protected bubbler orifice to meet sanitary code. 8.0 GPH at 50°F, 115v /60hz

ELKAY.

LK1110

chrome finish



PG8AC Water Fountain Cooler Only PG8SBF Combo Bottle Filler / Fountain **PWSBF** Bottle Filler Only(\*\*Retrokit) **PWEBF** Bottle Filler Retrokit w/display **PWSMSBF** Surface Mount Bottle Filler\*

8.0 GPH at 50°F. Built-in 100 micron strainer stops particles before they enter the waterway. Waterways Are Lead-Free In Materials & Construction. Stainless Steel Top One Piece, Low Flow, Flexible Bubbler Guard. Heavy Duty Galvanized Steel Frame. High Efficiency Cooling Tank and Coil. Four Push Pad Manual Activation on lower water cooler. External Stream Height Adjustment on Lower Unit. Independent Mechanical Activation VersaFiller. ADA Compliant. \*\*PWSBF retro-kit fits other brands but requires separate gaskets ordered separately 036689-201 Gasket for Elkay EZ & LZ and 036689-101 Gasket for Sunroc / Haws. \*Cooler unit sold sep.









**LZWSRK** 

Elkay Bottle Filler Retro kit. Filtered model. Can be used with chilled or non chilled coolers. Retro Kit attaches to most 115V/60Hz EZ pushbar activated water coolers to create a bottle filling station. Retro-fit tools included.

Save money vs bottled water



2500.CT Counter-Top 6441 Replacement Filter Haws/Brita Hydration Station Fastflow, electronic dispensing, water at perfect temperature. Filter provides 1500-gallons of great tasting water.

ELKAY EZHO



LZWSSM 115V EMASM Mechanical non wired

EZH2O Surface mount bottle filling station. Filtered model. 1.5GPM or 1.1GPM when paired with a remote chiller sold separate. Installs directly onto a wall with robust hanging bracket. Remote chiller available separately.





**Haws Bottle Filler** 

This unit is perfect as a stand-alone or easily located over virtually any fountain. Quick mount wall frame, connects to fountain water line. Push button valve.

Contact us for an onsite consultation and job quotes!



# bubblers . parts . filters . cartridges



**VRK5010** 

Haws drinking fountain valve repair kit, includes the cartridge assembly, screen and washer. Fits model 5010

030774-006 With Control **030774-008** No Control Oasis Bubbler. Continuous flow.

Flexible rubber top to prevent

hard top bubblers 030774-002.

mouth injuries. Replaces obsolete



VRK5874

Haws drinking fountain valve repair kit Includes washer, regulator and mesh strainer. Fits model 5874.



013059-005

Oasis valve stem assembly. Fits units with twist handle bubbler head or PAM series where valve stem is located behind push bar. Replaces 031759-001. 031759-002





029967-001 (029967-002) Oasis Sunroc Bubbler Head Cartridge.





019131

OASIS

Oasis Waste Gasket.



032799-005

Oasis Bubbler Head, PAM and PAC series. Flexible rubber tip. Male threaded. Adj. stream height.





035607-108

Oasis Bubbler. One piece flexible, non regulated, fits P8AC & RADII



033879-001

Oasis Versafilter. Fits many models of Oasis Versacooler water fountains/coolers





036930-001 Filter & Housing 037116-102

026551-002, 12000A

Filter Only Oasis Galaxi replacement filters for P8AC series quarter turn EZ systems

Elkay Solenoid Valve. Used on

Elkay EZ and Halsey Taylor HTV

series with serial #'s starting with



013429



ELKAY.



FIKAY



035412-005

Oasis Activation shelf and Buttons for P8AC (No Water Control Parts)

Oasis Bubbler Head Handle.

Elkay/Halsey Taylor Cold Control Thermostat. Adjustable temperature.

56229C

Elkay Upper Shroud Assembly

FIKAY



ELKAY



60290C

ELKAY

Elkay/Halsey Taylor Regulator Cartridge. Controls on/off and pressure.

ELKAY.



98734C

Elkav EZ Series Pushbar Kit. Includes 1 front pushbar (#55999C) and 2 side pushbars (#56002C). 10"L x 2-3/16"W. 3 Plastic tabs on back.

98678C Fine Thread Elkay/Halset Taylor Cartridge Holder. 1/4" quick connect fittings. 55897C

Elkay, Halsey Taylor Watersentry VII water filter. For HWF172

ELKAY.

lower than 0807.

35981C



56192C

Elkay Aqua Sentry replacement filter. For models with Aqua Sentry filtration system



Coolers and Fountains

51299C 1/pk Bottle Fillers 51300C 51300C-3PK 3/pk Elkay Water Sentry Plus replace-

ment filter for EZH2O models

ULN970A

Retro-fit kit for ULN970 push button drinking fountain bubbler Includes: brass coupling nut, faucet rosette zinc faucet nut, brass nipple, faucet hole cover, C.P. flange

ULN970C

Metal/plastic cartridge for push button drinking fountain bubbler.



**ULN970** 

Push button bubbler (head only) C.P. brass head w/metal/plastic



208









Amre stocks parts for most major brands of drinking fountains! www.amresupply.com

**Plumbing** 

## American Standard

## **Long-Life 10yr Battery Powered**

## American Standard Selectronic

**Exposed Flush Valves** 

- Advanced battery and electronics delivers up to 10yr (4000 cycles per month)
- Exclusive Self-cleaning piston operation
- Mechanical manual overide
- Includes sweat solder kit
- 11-1/2" rough-in, can be installed left or right handed

## Urinal 3/4" Top Spud

6064101.002 0.83gpf (3.8Lpf) **6064051.002** 0.4gpf (1.9Lpf) 6064025.002 0.21gpf (1.0Lpf) **6064013.002** 0.1gpf (0.5Lpf)

## Closet 1-1/2" Top Spud

**6066161.002** 1.3gpf (6.0Lpf) 6066121.002 1.07gpf (4.8Lpf) 6066111.002 0.9gpf (4.2Lpf) Dual Flush also available



10year/480,000 cycle battery life options





#### American Standard



**6045101.002** 1.0gpf/3.8lpf **6045051.002** 0.5gpf/1.9lpf AmStd Manual FloWise **Urinal** Flush Valve.

- 3/4" Top spud install
- Includes sweat solder kit
- 11-1/2" Rough-In
- 3/4" stop valve
- Self cleaning piston operated
- Left or right hand install

## American Standard



**6047121.002** 1.28gpf/4.8lpf **6047161.002** 1.6gpf/6.0lpf AmStd Manual FloWise **Toilet** Flush Valve.

- 1-1/2" Top spud install
- Includes sweat solder kit11-1/2" Rough-In
- Self cleaning piston operated
   Left or right hand install

## American Standard





**6063051.002** 0.5gpf/1.9Lpf **6063101.002** 1.0gpf/3.8Lpf AmStd Selectronic **Urinal** Flush Valve.

- 3/4" Top spud install
- Includes sweat solder kit
- 11-1/2" Rough-In
- Battery Included
- Self cleaning piston operated
- Left or right hand install
- Adj Proximity operated with manual override

### American Standard





**6065121.002** 1.28gpf/4.8Lpf **6065161.002** 1.6gpf/6Lpf AmStd Selectronic Toilet Flush Valve.

- 1-1/2" Top spud install
- Includes sweat solder kit
- 11-1/2" Rough-In
- Battery Included
- Self cleaning piston operated
- Left or right hand install
- Adj Proximity operated with manual override



## A923654-0070A

American Standard Flushvalve Battery 6VCR-P2



### EL223APBP 6V

Energizer 6V lithium ion battery. Replaces CR-P2



## M962664-0070A

American Standard Urinal/Toilet Flushvalve Solenoid



## M962666-0020A

American Standard Manual Valve



## M962907-0070A

American Standard Urinal Piston Assembly



GENUINE REPLACEMENT PARTS

Amre Supply can assist with all parts for American Standard **Flushvalves** 

# delta . kits . springs . vacuum breakers

**ODELTA** 



### 81T201

Delta Teck Manual Closet Flush Valve

- 1-1/2" Top inlet spud mount
- 11-1/2" outlet tube
- Vacuum breaker, chloramine resistant diaphragm
- Preset at 6lpf (1.6gpf) but adj. 4.8lpf to 25lpf
- 1" FIP/Copper sweat inlet adapters





## 81T231

Delta Teck Manual Urinal Flush Valve

- 3/4" Top inlet spud mount
- 13" max height to outlet
- Vacuum breaker, chloramine resistant diaphragm
- Preset at 1.9lpf (0.5gpf) but adj. 0.47lpf to 3.78lpf
- 1" FIP/ 3/4"Copper sweat inlet adapters

**ODELTA** 



Solar Powered



81T201SP-MMO 6.0lpf/1.6qpf 81T201SP-48-MMO 4.8lpf/1.27gpf\* 81T201SP-42-MMO 4.2lpf/1.1gpf\* Delta Solar Teck Electronic Closet Flush Valve

- 1-1/2" Top inlet spud mount
- 11-1/2" outlet tube
- Vacuum breaker, chloramine resistant diaphragm
- Preset at 6lpf (1.6gpf), but field adjustable
- \*Not field adjustable
- 1" FIP/Copper sweat inlet adapter



H.OPTICS

## 81T201BTA 81T201BTA-20

Retro-fit for Teck Manual\* 81T201BTA-30

Retro-fit for Sloan/Zurn\* Delta Teck Closet Flush Valve w/H2Optics® Sensor

- 1-1/2" Top inlet spud mount

- 11-1/2" outlet tube, vacuum breaker
- 4 x AA batteries included
- Hinged battery housing for easy maintenance - Metal manual override button
- Preset at 6lpf (1.6gpf) but adj. 4.8lpf to 25lpf
- 1" FIP/Copper sweat inlet adapters
- \*Retro-fit kits do not include stop, wall flange or cover tube

## @DELTA

H.OPTICS

# 81T231BT

81T231BTA-20 Retro-fit for Teck Manual\*

### 81T231BTA-30

Retro-fit for Sloan/Zurn\* Delta Teck **Urinal** Flush Valve w/H2Optics® Sensor

- 3/4" Top inlet spud mount
- 13" Max height to outlet, vacuum breaker
- 4 x AA batteries included
- Hinged battery housing for easy maintenance
- Metal manual override button
- Preset at 1.9lpf (0.5gpf) but adj. 0.47lpf to 3.78lpf
- 1" FIP / 3/4"Copper sweat inlet adapters
- \*Retro-fit kits do not include stop, wall flange or cover tube

## @ DELTA



## Solar Powered

81T231SP-MMO 1.9lpf/0.5gpf 81T231SP-19-MMO 1.9lpf/0.5gpf\* 81T231SP-05-MMO 0.5lpf/0.125gpf\*

Delta Solar Teck Electronic Urinal Flush Valve

- 3/4" Top inlet spud mount
- 13" outlet tube
- Vacuum breaker, chloramine resistant diaphragm
- Preset at 1.9lpf (0.5gpf), but field adjustable
- \*Not field adjustable
- 1" FIP/ 3/4" Copper sweat inlet adapter

## **ODELTA**



### 060843A

Delta Teck II exposed flushvalve retro-fit check stem unit, capnut





## 060844A

Delta Teck II flushvalve repair kit, includes seat washer, spring, button and o'ring





### 061024A

Delta Teck II exposed flushometer regulating screw & o-ring





### 060683A

Delta flush valve hardwire converter, 24VAC to 6.4VDC





061161A Water Closet **061162A** Urinal

Delta Commercial Cam E-Flushvalve kit. Includes E-Board and button





060782A (70255)

Delta Teck II flushvalve vacuum breaker assembly. 1-1/2"x10'





## 060679A

Delta Flush valve wall sensor override button





## 060671A

Delta Teck flush valve solenoid valve





060082A 20/pk Delta Teck II adjustable tail o'ring



060507A Water Closet 060508A Urinal

Delta Teck II flushvalve poppet



210

**Plumbing** 





# urinal / water.closet.concealed.exposed

**ODELTA**COMMERCIAL

Cambridge Brass/Teck/Delta Commercial Flush Valve Parts (Also known as Tempus) Exposed and Concealed Flush valve parts Models: 81T (pre 1970), 81T, 82T (pre 1975), 83T (after 1975) Electronic models 1000T6/1000T9/2000T6



## ULN900 (76600) Teck/Cambridge Brass universal washer and "O" ring kit for all models

except 82T (pre 1975). Kit includes:

10529	Fibre Gasket		
10546	Fibre Gasket	16014	"O" - Ring
10316	Diaphragm	10613	"O" - Ring
10515	Handle Seat washer	10718	Fibre Gask
16152	Handle Seat Washer	16855	Screw
10528	Leather Gasket	16016	"O" - Ring
16364	Flexible Washer	16012	"O" - Ring
10790	Push Pin	T683	"O" - Ring
10331	"O" - Ring	76600	(TV107)
10001	O - Itiliy		(,



## **ULN901** (76601)

Teck/Cambridge Brass universal Parts, Washers & "O" ring kit for all models except

82T (pre1975). Kit includes:

10329	Fible Gasket
10510	Regulating Screw
10546	Fibre Gasket
10316	Diaphragm
10515	Handle Seat Washe
10808	Spring

Leather Gasket 10528 16364 Flexible Washer 10790 Push Pin Spring Relief Valve 10522



10331 16014 10613 10718 16855 77191 10347 76601	"O" - Ring "O" - Ring "O" - Ring Fibre Gasket Screw Handle Cage s/a Spring (TV111)
--	--

### ULN902 (76602)

Teck/Cambridge Brass universal handle repair kit except for 82T (pre 1975) and electronic models.


Kit includes:

THE III OIG	100.		
77191	Handle cage s/a		
17264	Relief valve		
16152	Seat washer		
17283	Spring	10343	Bonnet
16016	"O" - Ring	10615	Handle gland
17265	Cage	17490	Plastic insert
T683	"O" - Ring	10344	Handle
17266	Push pin	17495	Bonnet (Teck I)
10347	Spring	17494	Handle gland (Teck II)
10344	Handle	76602	(TV50)
16323	Rubber washer		

## ULN901A (77191)

060843A

Teck/Cambridge Brass universal handle repair kit except for 82T (pre 1975) and electronic models. Kit includes: Handle Cage and "O" ring.





ULN903 (10316) Cambridge Brass diaphragm

Cambridge Brass check stem kit includes stem unit, capnut and button for exposed models 81T after 1970

ULN905 (70230) Cambridge Brass guide with diaphragm.





060779A Teck/Cambridge Brass diaphragm & guide assembly



Teck/Cambridge Brass 1-1/2" slip joint washer kit, 12/pk

## urinal metering valve parts.exposed



2000T6



Models: 86T5



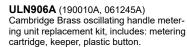
## 061233A

Cambridge brass metering unit only



## ULN906 (190009A)

Cambridge Brass C.P. Pushbutton kit, includes: set screw, button, allen screw and metering unit



## ULN904 (70267)

Cambridge Brass OEM universal V.B. sleeve, all models including concealed electronic models 1000T6/1000T9/2000T6







### 061246A

Cambridge Brass C.P. oscillating handle kit, includes: plastic handle sleeve, handle, spring





## ULN904K

Generic Replacement vacuum breaker for Cambridge Brass









## delany. powers crane



Known for many years in Canada as Crane Presto, these flushvalves where manufactured by Delany products and are now again available in Canada.



## P402-G-T42 (402VB)

Water Closet 3.0 - 20.0 L @ 690 KPa Delany Presto flush valve. Exposed with vacuum breaker. Heavy cast brass body, diaphragm operation, anti-siphon stop assembly, and 1" NPT female inlet with 1" copper sweat adaptor. Metal oscillating handle.



## P451-1-T42 (451VB)

Urinal 3.6 - 26.0 L @ 690 KPa Delany Presto flush valve. Exposed urinal flush valve with vacuum breaker. Heavy cast brass body, diaphragm operation, anti-siphon stop assembly, and 3/4" NPT female inlet with 3/4" copper sweat adaptor. Metal oscillating handle.

Water Closet Flush Valve Parts Models: 402VB, 404VB, 414VB, 534VB, 544VB, 625VB



POWERS

valve repair kit

Powers Crane 1-1/2" Flush valve repair kit



Powers Crane 1-1/2" Flush valve repair kit



302075

Powers Crane 1-1/2" flushvalve diaphragm only

#### 3/4" Urinal Flush Valve Parts CRANE Models: 451, 451VB, 452VB, 571VB



039003 Powers Crane 3/4" Flush

039007 Powers Crane 3/4" Flush valve repair kit



#### 302096

Powers Crane Flush Valve Handle Nut, 402VB / 451VB / 404VB / 414VB

# **Don't forget**

to login to see wholesale pricing

## www.amresupply.com



P107-1U

Powers Crane 3/4" Flush valve diaphragm only



302077

Powers Crane Flush Valve Stop Gasket, fits most models



302115

451VB/571VB Powers Crane Flush Valve Seat Guide



**ULN717** 5/pk Valve stop O-ring. 402VB/451VB.



14-65

Delany/Powers flush valve oring, Fits models 402VB/404VB 451VB/414VB



302874

Flush valve stop spring. 402VB/451VB



Delany/Powers flush valve shut-off stem.



301205

Flush Valve stop bumper. 402VB/451VB



### 300758

Powers Crane Flush Valve Clamping Ring, 402VB /451VB /404VB /414VB

## POWERS CRANE FLUSH VALVE PARTS, FITS BOTH WATER CLOSET & URINAL 402VB/451VB

New style Delany



Delany flush valve handle stem with nylon tip. 1-15/16"L. Fits P451-1-T42 and F402-G-T42 etc Delany brand flush valves



039049

Powers Crane flushmeter auxiliary valve, also comes in 039008/039007 parts kits



039048 1-5/8"L

Powers Crane flush valve stem. For older style Powers 402VB/451VB



302022

Powers Crane rubber flexer



302002

Powers Crane vacuum breaker sleeve with insert



21842

212

Replacement vacuum breaker for Crane, Sloan & Zurn



D182

Powers Crane closet flush valve complete stop assembly. Fits 402VB, 1" NPT



D184

Powers Crane urinal flush valve complete stop assembly. Fits 451VB. 3/4" NPT



Powers Crane handle



23-5A

Delany flush valve disc with insert. Fits most Delany models.

Commercial Faucets Any Brand . Any Model . Any Job Call us for competitive quotes on any of your needs!

















KOHLER and more.





# See website www.amresupply.com for more models!

## SLOAN

G2 Battery-Powered Sensor Operated Urinal flushometers - for Exposed flushometer for 3/4" Top Spud Urinals.

Part Optima Plus®

**3250401** G2 8186-1, 1.0 gpf/3.8 Lpf



## SLOAN.

### G2 Battery-Powered Sensor Operated Water **Closet flushometers**

Battery-Powered Sensor Operated Control Module and Flex-Tube Diaphragm flushometer with Angle Stop, Vacuum Breaker Flush Connection, Sweat Solder Kit with Cover Tube and Cast Set Screw Wall Flange - for Exposed flushometer for 1-1/2" Top Spud Bowls.

Optima Plus® Part

3250400 G2 8111, 1.6 gpf/6.0 Lpf



## SLOAN.

### Sloan SOLIS® Urinal flushometers

Exposed, Solar-Powered Sensor Activated Sloan SOLIS® flushometer with Angle Stop, Vacuum Breaker Flush Connection, Sweat Solder Kit with Cover Tube and Cast Set Screw Wall Flange supplied less Handle Opening and with Metal Cover. (4) "AA" battery backup, 3/4" Top Spud Urinals.

3370004 8186-0.5 0.50 qpf/1.9 Lpf



## SLOAN.

## Sloan SOLIS® Water Closet flushometers

Exposed, Solar-Powered Sensor Activated Sloan SOLIS® flushometer with Angle Stop, Vacuum Breaker Flush Connection, Sweat Solder Kit with Cover Tube and Cast Set Screw Wall Flange - supplied less Handle Opening and with Metal Cover. (4) "AA" battery backup, 1-1/2" Top Spud Bowls.

Part **SOLIS** 

3370001 8111-1.6 1.6 gpf/6.0 Lpf 3370002 8111-1.28 1.28 gpf/4.8 Lpf



## G2 RESS Retrofit Kits for Sloan Royal® or Regal ® Battery-Powered Sensor Operated Control Module and Flex-Tube Diaphragm Inside Parts Kit, 4 AA Alkaline batteries. Installation Strap Wrench and Screwdriver included. Kits must be ordered to meet Flush Volume requirements of existing or new Water

Closets and Urinals Part G2 Optima Plus®

Retrofit Kits for 3.5 gpf or 1.6 gpf 3325400

Water Closets - Royal® or Regal ® 3325402 Retrofit Kits for 1.5 gpf or 1.0 gpf

Urinals - Royal® or Regal®



## SLOAN,

## Regal® Exposed Urinal flushometers

Economy flushometer with traditional Natural Rubber Segment Diaphragm with Fixed Metering By-Pass, ADA Compliant Handle. Fixed Volume Accuracy w/ Para-Flo Technology.

Part REGAL

3082653 186 XL Water Saver (1.5 gpf/5.7 Lpf)

3082675 186-1 XL. -1.0 Low Consp.

Battery Powered, Sensor Activated, Exposed,

OPTIMA® SMOOTH™ Unit for Closet and Urinal

Flushometer Conversions with the following features:

(1.0 gpf/3.8 Lpf)



## 

## Regal® Exposed Water Closet flushometers

Economy flushometer with traditional Natural Rubber Segment Diaphragm with Fixed Metering By-Pass, ADA Compliant Handle. Fixed Volume Accuracy w/ Para-Flo Technology.

110XLYO 110 XL YO Water Saver

(3.5 gpf/13.2 Lpf), Bumper on Angle Stop 111XLYO 111 XL YO -1.6 Low Consumption

(1.6 gpf/6.0 Lpf), Bumper on Angle Stop



SLOAN.

**EBV-200-A** 

Easy Installation

Works out of the box and installs in minutes. Simply slide the unit over the Flushometer handle and tighten the clamp.



## SLOAN. SLOAN.



## **WES-150** Sloan/Falcon Waterfree Urinal Cartridge Kit.

Lasts approx 7000 uses. Includes 1 each Cartridge, Key, Sealant Package, Glove and Disposal Bag



Sloan Flushmate Cartridges All series EXCEPT for the 200 Series

C-100500-K



### B-108288

Duckbill Valve. Fits inside the upper supply. It is used on ALL Sloan Flushmate systems. The duckbill valve acts as a one-way check valve that allows air into the tank, but will not let air or water out of the tank



### EBV-89A-M

Quiet, Exposed, OPTIMA®, Battery Powered, Sensor Operated Closet and Urinal Flushometer Retrofit Conversion Kit. can be used on standard rough-in Sloan Royal, Regal, Crown and Naval & Zurn and Helvex.





# Flushmeters



## sloan . urinal . closet

## Royal

SLOAN.



**Water Closets** A-1045-A 1.28gpf/4.8lpf 1.6gpf/6.0lpf A-1041-A

A-1038-A 3.5qpf/13.2lpf

<u>Urinals</u>

A-1050-A 0.125gpf/0.5lpf A-1047-A 0.25gpf/1.0lpf A-1043-A 0.5gpf/1.9lpf A-1042-A 1.0gpf/3.8lpf

A-1037-A 1.5gpf/5.7lpf

Sloan Flush Valve Diaphragm Assemblies

## Royal

SLOAN.



**Water Closets** 

A-1101-A 1.6gpf/6.0lpf A-1102-A 3.5gpf/13.2lpf

**Urinals** 

A-1106-A 0.5gpf/1.9lpf A-1107-A 1.0gpf/3.8lpf A-1108-A 1.5gpf/5.7lpf

Sloan Flush Valve Performance Kits. Includes Dual Filtered Diaphragm Assembly, handle

Repair Kit with triple seal packaging, high back pressure vacuum breaker repair kit; and one tailpiece

SLOAN.



CN-1002-A Closet Sloan Naval Flushometer Piston with main seat. SLOAN.

F-5-A-3/4 F-5-A-114 1-1/4" F-5-A-112 1-1/2"

Sloan Flushometer C.P. Spud Coupling Assembly. 4pc.

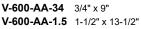
SLOAN.



H-553

Sloan Flushometer Tailpiece O'Ring

SLOAN. Royal repair parts



Sloan Flushometer Vacuum Breaker Flush Connection. Chrome Plated. For Use With Royal Flush Valves.

SLOAN.





A-19-AC White Closet A-19-AU Black Urinal

A-19-ALC Green LC Closet/Urinal

Sloan Flush Valve Relief Valves. Fits Regal and Royal models

## Regal/Royal

SLOAN.



**Water Closets** 

A-41-A 1.6gpf/6.0lpf A-44-A 2.4gpf/9.0lpf A-38-A 3.5gpf/13.2lpf A-36-A 4.5gpf/17.0lpf

<u>Urinals</u>

A-43-A 0.5gpf/1.9lpf A-42-A 1.0gpf/3.8lpf A-37-A 1.5gpf/5.7lpf

Sloan Flush Valve Diaphragm Assemblies.



Sloan flush valve guide assembly. Fits water closets 4.5gpf/17.0lpf and urinals 1.5gpf/5.7lpf



A-152-A

Sloan flush valve guide assembly. Fits water closets 3.5gpf/13.2lpf



SLOAN.

A-156-A Sloan Diaphragm



A-156-AA (575-022)

Royal/Regal Diaphragm Repair Kit Includes A-15-A Disc, A-156-A Diaphragm, B-39 Handle Seal



B-50-A (Regal) **B-51-A** (Royal) Handle Repair Kit

A-71 Sloan Inside Cover

Sloan molded disc

A-15-A



**B-39** (575-019) Royal/Regal Handle Seal



B-32-A (575-008) Royal/Regal Handle Assembly

214





Royal/Regal Diaphragm with Copper



V-551-A (Regal) V-651-A (Royal) Vacuum Breaker Repair Kit



21842

Universal vacuum breaker. Fits Sloan, Zurn and others



A-56-A (575-020) Gasket Pre 1972, Includes B-39



## sloan



# Flushmeters

## urinal / water.closet.handsfree Flex tube Diaphragm kits for G2, Optima

**OPTIMA PLUS & G2 OPTIMA** Electronic flush valve repair parts **SLOAN**.



Water Closets

EBV-1024-A 1.28gpf/4.8lpf

Plus, ECOS, Solis

EBV-1020-A 1.6gpf/6.0lpf or 3.5gpf/132lpf

or 4.5gpf/17.0lpf

EBV-1021-A 2.4gpf/9.0lpf

**Urinals** 

**EBV-1025-A** 0.125gpf/0.5lpf or 0.25gpf/1.0lpf

EBV-1023-A 0.5gpf/1.9lpf EBV-1022-A 1.0gpf/3.8lpf

Sloan Flex Tube Flush Valve Diaphragm Kits.

Includes multiple regulators, used on G2, Optima, Plus, ECOS and Solis series models.



Sloan regulators

**EBV-95** Green EBV-102-2 Black

White EBV-102-1



EBV-1042-A

Sloan Flushometer Override Button Replacement. For Use With Old Style Optima Plus Flushometers, Pre G2

Flushometers.

Black Module Optima

EBV-144-A Urinal/Closet Sloan Optima Plus Modules isolated solenoid operator. For use with Black Optima Plus EBV-26-A Modules only (produced 1992-2003) (identified by a Blue Module) use the EBV-136-A Solenoid

Blue Module Optima



EBV-136-A Urinal/Closet Sloan G2 Optima Plus Solenoid Operator, 2003-current. Also fits ECOS &



1992-2003

EBV-146-A-U Urinal EBV-146-A-C Closet Sloan Optima Plus Module replacement



2003 - current

EBV-21-A Optima Plus Cover and solenoid 1992-2003 FBV-145-A

G2 Optima 2003 to current Sloan inside cover and solenoid EBV-129-A-U Urinal

EBV-129-A-C Closet

Sloan G2 Elec. module EBV-196-A Dual Flush ECOS



EBV-130-A Sloan G2 override button assy.



**WES-23-A** Sloan ECOS override button assembly



EBV-142-A G2 Sloan Cover Assembly





EBV-311-A Dual Flush EBV-309-A Single Flush Sloan Solis Cover Assemblies

## Sloan Optima metal cover urinal Sloan Concealed Optima Parts

Cover gasket sold sep.

EBV-55-A (no override)

FBV-67

EBV-60-A (override button)



EL-1500 EL-1500-L Closet (Royal) Sensor



EL-128-A **Actuator Cartridge** (Royal/Regal)



EL-124-2 Exposed EL-138-2 Concealed 24VAC Solenoid Assy.



**EBV-18** Sloan Optima quad seal

# technical concepts. moen

## **Auto Flush**







401804A Urinal 401805A Closet

TC Flushometer Retro-fit Clamp on Auto-Flush Kit.

- Simply slides over handle for quick
  - Fits Sloan & Zurn Flush Valves
- Uses 4xC batteries
- Adjustable sensor range
- Lasts 60,000 flushes

## 401973

Adapter required Use on Crane/Teck/Tempus







For Sloan & Zurn flush valves 401186A Urinal 401187A Closet

For Coyne & Delany flush valves

401207A Urinal 401206A

- Ensuring urinals & toilets are always flushed, clean, odour-free & presentable.
- Retrofit Automatic Flushing Unit
- New Improved Design
- **Smart Object Infrared Technology**
- Easy 2 Minute Retrofit Installation
- 3 11/16 inch D x 4 5/8 inch W x2 7/8 inch H

## Metered - Dispenser







500590 LCD Chrome Dispenser Kit w/ 3/4" Conn. 400586 Purinel® - Drain Maintainer and Cleaner 401591 Cleaner and Deodorizer, Linen Fresh 401532 Cleaner and Deodorizer, Mandarin Orange

AutoClean® systems deliver powerful formulas that attack and eliminate odors at the source—automatically cleaning fixture surfaces, day and night.

- Easy in-line installation
- Easy drill-through chrome connection kit; no need to shut off water Refills deliver consistent metered dosage of Purinel® SC to prevent
- buildup of calcium on pipes and scaling - Up to 90-day refill cycle settings - Up to 3 year battery life





8310 1-1/2" Closet 1.6gpf/6.0lpf **8312** 3/4" Urinal 1.0gpf/3.8lpf Moen M-Power Sensor Flush Valve Brass construction, 1" IPS supply, Adjustable sensor eyes, Battery powered (4) standard AA (included), Average battery life 250,000 cycles, Self-diagnostic electronics, Piston flushing mechanism, Self cleaning filter system, Low battery indicator light





8310M16 1-1/2" Closet 1.6gpf/6.0lpf 8312M10 3/4" Urinal 1.0gpf/3.8lpf

Moen Manual Flush Valve

Brass angle stop valve, Cast brass construction, Chloramines resistant seals, 1" IPS inlet supply, High back pressure vacuum breaker, ADA compliant, AccuSet™ piston technology, Self-cleaning filter, Top spud







104437 Moen M-Power commercial flush valve piston control disc



104461

Moen polished chrome manual override button.



Moen commercial flush valve vacuum breaker kit



104435

Moen flush valve solenoid coil kit



AMRE is now an authorized stocking Dyson Hand Dryer, Fan, & Vacuum Distributor.



Call us today for more information or to book on on-site demo or consultation!



## TOTO

#### **OUR MOST COMMON TOTO ELECTRONIC FLUSHVALVE PARTS**

TOTO



TMU1LN-12 1.9lpf/0.5gpf

TMU1NNC-12 3.8lpf/1.0gpf

Toto Urinal Manual Flush Valve. Piston valve, left or right rough-in, top sud exposed, non hold open, 3/4" angle stop, 3/4" vacuum breaker.



TMT1LN-32 4.8lpf/1.28gpf

TMT1NNC-32 6.0lpf/1.6gpf

Toto Closet manual flush valve. Solid bronze piston valve, positive seal, self cleaning screen, easy retrofit replaces most valves, 1" angle stop, 1-1/2" vacuum breaker, top exposed spud.



TET1LA-32 4.8lpf / 1.28gpf

TET1GA-32 6.0lpf / 1.6gpf

Toto EcoPower Toilet Flush Valve. Self-powered hydroelectric flush valve, self-cleaning piston, Neutral rough-in and adjustable tail piece, self-adjusting sensor, 1-1/2" top spud, 1" angle stop and 1-1/2" vacuum

Improved Features. No more daily minimum usage!

TEU1UA-12 0.47lpf / .125gpf

TEU1GA-12 3.8lpf / 1.0gpf

Toto EcoPower Urinal Flush Valve. Self-powered hydroelectric flush valve, self-cleaning piston, Neutral rough-in and adjustable tail piece, selfadjusting sensor, 3/4" top spud, 3/4" angle stop

TOTO



## TH559EDV503 (Toilet)

TH559EDV504 (Urinal) Toto Ecopower Flushvalve



#### TH559EDV518

(Toilet)

TH559EDV519 (Urinal)

Toto Ecopower Flushvalve Controller

TOTO



#### **THP3053**

Toto Ecopower Flushvalve Electronic Back-Up Battery

TOTO



#### TH559EDV515

Toto Ecopower Exposed Flushvalve Sensor Controller & Packing Set

#### TH559EDV550

Toto Ecopower Concealed Flushvalve Sensor Controller & Screws Set

# Hydro-Power Generator

#### **OUR MOST COMMON TOTO MANUAL FLUSHVALVE PARTS**





TH323V104R

Toto Ecopower Flushvalve Piston Assembly TH323V103R (1.6/1.28 GPF) toilet TH323V104R (1.0/0.5 - 3.5 GPF)

TOTO



#### TH559EDV510R

Toto Ecopower Flushvalve Solenoid Unit & Diaphragm Piston Assembly

TOTO



#### TH305SV1

Toto Manual Urinal Flushvalve Lever Assembly includes THY326

TOTO



**THY326** 

Toto Manual Toilet Flushvalve Push Button Assembly



TH559EDV506

Toto Ecopower Flushvalve Manual





TH323V102R

### TH323V100R

Toto Manual Flushvalve Piston Valve Assembly (1.28 GPF) Toilet

Toto Manual Flushvalve Piston Valve Assembly (1.0 GPF) Urinal There are many Obsolete Flushvalve pistons still available, please provide us with exact model number

TOTO



TH559EDV306R Toto wc piston assy

We carry **100'S** of **Tools** to help with any installation projects!

Visit us online! www.amresupply.com TOTO



TH559EDV338

Toto wire cable

TOTO



TH305SV106

Toto flush valve tail piece o-ring kit. 10/pk



TOTO

**OUR MOST COMMON TOTO ELECTRONIC FLUSHVALVE PARTS** 

TOTO



9BU002E

Toto Flush Valve gasket

TOTO



10077T3-PM

Toto Toilet & Urinal Flushometer 1" Angle Stop Repair Kit

TOTO



10077T4

Toto Toilet & Urinal Flushometer Complete 3/4" Angle Stop, Polished Chrome Plated

TOTO



Z-4000J

Toto Ground Adapter for Joint Angle Stops

TOTO



#### TH559EDV337

218

Toto Flush Valve push button & clip. Chrome finish



#### TH305SV103

Toto Toilet & Urinal Flushometer U-Packing Set, 10/pk

TOTO



#### 10077T3-XQ

Toto Toilet & Urinal Flushometer 1" Angle Stop Cap, Polished Chrome Plated

TOTO



#### 10077T4-XQ

Toto Toilet & Urinal Flushometer 3/4" Angle Stop Cap, Polished Chrome Plated

TOTO:



#### TH559EDV301

Toto Toilet & Urinal Flushometer Double Sems Screws Set

TOTO



#### 92013MZ

Toto Toilet & Urinal Flushometer Vacuum Breaker Repair Kit

TOTO



#### 10075T2

Toto Urinal Flushometer ¾" x 9" Vacuum Breaker, Polished Chrome Plated

TOTO



#### 10077T3

Toto Toilet & Urinal Flushometer Complete 1" Angle Stop, Polished Chrome Plated

TOTO



#### 10075T1

Toto Toilet Flushometer 1-1/2" x 9" Vacuum Breaker, Polished Chrome Plated

TOTO



## 10075T1L

Toto Urinal Flushometer 1-1/2" x 24-1/2" Vacuum Breaker, Polished Chrome Plated





# **Authorized Toto Parts**

Distributor for Water closet and urinal flushmeters - In Stock!





ZER6200-HET-CPM **ZER6200-WS1-CPM** 1.6GPF

3/4" urinals. Metal cover.

water closets (Toilets). Metal cover.

**ZER6203-WS1-CPM** 1.0GPF

ZER6203-EWS-CPM 0.5GPF

ZURN.



#### **Battery Powered 10Year Long Life**

Closet (1-1/2")

ZTR6200EV-WS1-LL 1.6qpf ZTR6200EV-LL 1.28gpf

Urinal (3/4")

ZTR6203-EWS-LL 0.5gpf ZTR6203-WS1-LL 1.0gpf ZTR6203-ULF-LL 1.25gpf



#### Exposed chrome plated flushometer

- 4 "AA" Long Life batteries 10 year battery life
- Manual Override Button, Control Stop
- Vandal resistant stop cap, Vacuum Breaker
   Adjustable tailpiece, 11-1/2", sweat kit
- Spud coupling and flange for top spud connection Chemical resistant components





Closet (1-1/2")

ZER6000AV-CPM ZER6000AV-WS1-CPM

3.5gal/13L 1.6gal/6L

**Urinal (3/4")** 

ZER6003AV-CPM 1.6gal/6L ZER6003AV-WS1-CPM 1.0gal/6L ZER6003AV-EWS-CPM 0.5gal/3L

Zurn AquaSense AV Exposed Sensor Operated Battery Powered Flush Valve. Chloramine and clog resistant dual seal diaphragm, vacuum breaker, adjustable tailpiece, spud coupling and flange, impact resistant sensor module, ADA compliant, override button





Aquasense sensor operated battery powered flush valve Metroflush for

Aguasense sensor operated battery powered flush valve Metroflush for

Z6203-EWS-YB-YC Z6203-WS1-YB-YC 1.0GPF

Metroflush piston-operated flush valve for 3/4" urinal valves, w/sweat solder kit and cast wall flange.

Z6200-HET-YB-YC 1.28GPF Z6200-WS1-YB-YC 1.6GPF

Metroflush piston-operated flush valve for water closets (toilets). Also available in dual flush add -DF. W/sweat solder kit and cast wall flange.







#### Zurn Flush Valve for Water Saving Closets - AquaVantage Diaphragm operated brass flush valve with polished chrome exterior. ADA compliant handle and a 1" [25mm] screwdriver operated angle stop valve with siphon-gard backcheck protection. Cast wall flange with setscrew, sweat solder kit, vandal-resistant control stop cover, vacuum breaker, 1-1/2" [38mm] flush tube, fixture spud escutcheon, and fixture spud securing nut.

Part Number	A=	Gal	Litres	Size
Z6000AV-1	16"	3.5	13L	1-1/2"
Z6000AV	11-1/2"	3.5	13L	1-1/2"
Z6000AV-WS1	11-1/2"	1.6	6L	1-1/2"
Z6000AV-HET	11-1/2"	1.28	4.8L	1-1/2"







Zurn Flush Valve for Water Saving Urinals - AquaVantage Diaphragm operated brass flush valve with polished chrome exterior. ADA compliant handle and a 3/4" [19mm] screwdriver operated angle stop valve with siphon-gard backcheck protection. Cast wall flange with setscrew, sweat solder kit, vandal-resistant control stop cover, vacuum breaker, 3/4" [19mm] flush tube, fixture spud escutcheon, and fixture spud securing nut.

Part Number	A=	Gal	Litres	Size
Z6001AV-WS1	11-1/2"	1.0	4L	1-1/4"
Z6003AV	11-1/2"	1.5	6L	3/4"
Z6003AV-WS1	11-1/2"	1.0	4L	3/4"
Z6003AV-EWS	11-1/2"	0.5	2L	3/4"









#### **ZERK-CPM**

Zurn AquaSense® E-Z Flush battery sensor retrofit kit. Fits many Zurn and Sloan flush valves. 4 C batteries included, ADA compliant, 3 yr warranty, easy install. Other model adapters available.



**P6000-EUR-WS** Urinal 1.5gpf P6000-EUR-WS1 Urinal 1.0gpf **P6000-ECR-WS** Water Closet 3.5gpf P6000-ECR-WS1 Water Closet 1.6gpf Zurn Aqua Flush Diaphragm Kits

P6000-EUA-WS 1.5gpf P6000-EUA-WS1 Urinal 1.0gpf P6000-ECA-WS Water Closet 3.5gpf P6000-ECA-WS1 Water Closet 1.6gpf Zurn Aqua Vantage Diaphragm Kits





PR6000-EU-WS Urinal 1.5gpf PR6000-EU-WS1 Urinal 1.0gpf Zurn ZRK and ZR6000 Series Diaphragm Kits



P6000-ECA-WS-RK-CS Water Closet 3.5gpf P6000-ECA-WS1-RK Water Closet 1.6gpf P6000-EUA-WS-RK-CS Urinal 1.5gpf P6000-EUA-WS1-RK Urinal 1.0gpf Zurn AquaVantage Rebuild Kit



P6000-B Zurn Flush Valve Vacuum Breaker Repair Kit



PERK6000-RK Zurn Flush Valve Plunger repair kit



P-6000-H Zurn Flush Valve Spud coupling assembly 1-1/2"



PR6000-M Zurn Solenoid kit for ZRK & Z6000



P6000-D-SD Zurn Stop repair kit, 3/4" & 1"



PERK6000-SR Zurn Sensor module round



P6000-L Zurn Flush Valve inside cover



P6000-E14 Zurn Molded Disc. For Use With Diaphragm Kit. 2" Diameter. For use in Zurn AquaVantage / Aquaflush & Sloan Royal / Regal valve bodies. 3-year warranty



P6000-ER15 Zurn Flush Valve Diaphragm kit, with 3.0/3.5gpf, 1.5/1.6gpf & 1.0gpf flow rings



P6000-M-ADA 5-1/2" ADA Compliant Zurn flush valve handle assembly



PR-6000-MB Zurn Battery holder

P6000-C31

Zurn tailpiece o'ring.

Chemical resistant.



P6000-VC Zurn Flush Valve Vandel resistant cover for stops, fits 3/4" & 1'



PR6000-SH Water closet sensor 3.0-4.5gpf PR-6000-SL Urinal 1.0-1.6gpf Zurn ZRK Series & ZR6000 series



## accessories



Waterline Water Sensing Alarm, 9V DC 6' Sensor Wire. No installation required; just place on the floor near water sources and it will detect as little as 1/32" of water. Requires 9v alkaline battery (sold sep.)



SJE Rhombus Indoor/Outdoor Tank Alarm. Can be used as a high or low level alarm. Includes control switch with 15ft cable and mounting clamp.

Internal Battery Lasts up to 3 Years!

#### FBP-01D

Flood Buzz Pro Water Leak Alarm

OS&B Flood Buzz Pro Water Leak Alarm. Flood Buzz™ Pro is designed to detect water and sounds a 110dB alarm upon contact. Simply place on the floor near any potential water leak or flood source like toilets, hot water tank, washers, dishwashers, sump pump etc.

- No buttons to push, no programming to worry about, and

Reusable and simple to test

- Maintenance free until you replace it.



#### LittleGIANT

"Protect your property with an alarm"



513379 9V Little Giant low voltage indoor high water alarm. 6ft cable, 9v battery sold sep. 85dB alarm, low battery warning, test button

#### 1011421

New!

SJE Rhombus High Level Water Alarm. Provides audio/visual warning of potential threatening liquid level. Includes 15ft cable and mounting

#### Little GIANT Convert any manual pump to an automatic pump, up through 1/2 HP



This Remote Float Switch, (aka Wide Angle) is a direct-acting, in-line control system for automatically controlling wastewater, effluent, and sewage pumps. Float switch consists of one float, a cord with piggyback plug, one large mounting strap and two small adjustable mounting clamps.



Little GIANT



599030 1" x MNPT x 3/4" GHT

599025 1-1/4" MNPT x 3/4" GHT

599026 1-1/2" MNPT x 1-1/4" FNPT Little Giant Pump Discharge Adapt-

#### Little GIANT



1-1/4" MNPT x 1-1/2" ID Tubina. or 1-1/4" Barbed or 1-1/2" Slip

577130 1-1/2" MNPT x 1-1/4" Barbed or 1-1/2" Slip

#### Little GIANT.

599008 115V - Piggyback with 10 ft power cord 599009 115V - Piggyback with 18 ft power cord

599019 115V - Low level w/piggyback, 25 ft cord Converts any manual pump, up through 1/2 HP (10 max. run amps), to automatic. When mounted to 5-MSP or 6-CIM-R pump, "on" level range is 6" - 9" (15.2cm - 22.8cm), "off" level range is 1" - 4" (2.54cm - 10.2cm). Diaphragm switch

Check Valves



599303 1-1/4" Hose kit - 24 ft'

#### Little GIANT



599320 Little Giant sump pump switch repair kit. Use with 5ASP, 6CIA, 8CIA and 8CBA pumps.

554461

## Little GIANT



950337 Little Giant VCMA pump switch. 5 amp, 250VAC. Use with VCMA-20, VCL-24ULS series pumps.



Floor drain flood guards Steel

**ULN548** 3" **ULN549** 

Brass

ULN548B 2 **ULN550** 3" 4" **ULN551** 



ABS body check valves RED-22

2" IPS or ABS, 2" Copper ABS Body, 4 Stainless Clamps w/Cadmium Plated Screw & Housing

RED-10

1-1/4" - 1-1/2" 1-1/4" IPS, 1-1/2" Copper, 1-1/2" IPS

#### Some of our most popular HVAC Pumps



550521 1/150HP, 115V, 205GPH Little Giant Shallow Pan Condensate Pump, for removal of condensate from A/C or reservoir. screened intake, 1/4"NPT discharge, c/w 9' power cord



554401 1/50HP, 115V, 65GPH

554405 1/50HP, 115V, 65GPH

w/safety switch 554435 1/30HP, 115V, 80GPH

w/safety switch\* 1/30HP, 230v, 80GPH

w/safety switch\* Little Giant automatic condensate pumps, for removal of condensate from A/C, c/w 6' power cord, 1/2gal capacity, \*include 20'of 3/8"ID tubing



554530

554542 w/Anti-Sweat Sleeve

Little Giant Automatic condensate pumps, High capacity model for removal of condensate from A/C 115V, 1/30HP, 84GPH, c/w safety switch and 6' power cord



553500 115V

553501 208\*-230V Little Giant - EC-1 Series new concept for mini pumps, noise reducing design. Easy to install. Two piece design. Normallyclosed relay rated at 8 A resistive - 250 V alarm

21 dBA. 1/4" pump discharge outlet. Thermal protection: 176 °F, 60" power cable.





# submersible . sump . hvac

# Little GIANT Some of our most popular Waste Water Pumps

Water Wizard 5-ASP



**505300** 1/6 hp, 1200 gph – Submersible utility pump with piggyback diaphragm switch with 10 ft power cord, 1" FNPT w/garden hose adapter, pumps down to 1/8'



**506065** 1/3 hp, 2750gph at 5 ft – Submersible utility pump, water removal system with 3.5 gal tank and 8 ft power cord. Pre-assembled, 1-1/2" side intake, 1-1/2" top discharge, 2" FNPT top vent



505055 1/6 hp, 900gph at 5 ft -Submersible utility pump, water removal system with 5 gal tank and 10 ft power cord, pre-assembled, 1-1/2" side intake, 1-1/2" top discharge, 2" FNPT top vent, c/w #5-ASP pump



Big John 6-CIA

**506158** 1/3 hp, 2750 gph – Automatic submersible sump pump with 10 ft power cord, 1-1/2" discharge, adapters sold separate

6EC-CIM



6EC-CIA-RF

506860 20 ft cord 1/3 hp, 3000 gph Automatic sump/effluent pump. 1-1/2" FNPT discharge, residential and light commercial application, 20' max head



506424 1/3 hp, 52 gpm at 5 ft -Automatic submersible sump/effluent energy saving pump with wide angle float switch and 10 ft power cord. 1-1/2" FNPT discharge, residential and light commercial applications.

505700 10 ft cord 505701 25 ft cord 1/4 hp, 40 gpm – Automatic Submersible sump pump with 1-1/4" FNPT discharge, incl. garden hose adapter and removable screen, operates in 7"-10' and shuts off at 2"-5", popular basement

5.5ASP

506851 10ft cord 506852 20ft cord

1/3HP 3000gph Manual submersible light effluent sump, dewatering, water transfer, 1-1/2" FNPT discharge, residential and light commercial application,

9EN-CIA-RF



509209 (9EN-CIA-RF) 4/10HP, 80GPM at 5ft

**510852** (10EC-CIA) 1/2HP, 67GPM at 5ft Effluent wastewater removal/transfer pump. Dewatering. Energy saving continuous duty, 1-1/2"FNTP, piggyback mechanical float, PSC, 115v, 20' cord



502286 1/40 HP, 300 GPH - Dual Purpose Pump, 10' Power Cord. Use submersed or in-line, 1/4' MNPT discharge accepts 1/2"I.D tubing, commercial, industrial and home applications such as fountains, water displays, a/c, machine coolants etc.



508157 4/10HP, 54GPM, 115V 8 Series submersible, designed for continuous duty, 10' cord, commercial, industrial or home use



1/150 HP, 205 GPH 1' Parts Washer Pump -Cord no plug

Drain a 40gal hot water tank in under 3 minutes!



Little Giant Transfer Pump.

1/2HP, 1152GPH, 115V, 10' cord, non submersible, convenient 3/4" garden hose adapters.

Also great for boosting water pressure.



527003 1/40HP, 325GPH, 115V Multi-use permanently lubricated pump, for commercial, industrial or home use, 6' cord, 1/4"MNPT outlet

505000 (5MSP) 1/6HP, 1200gph Manual submersible transfer or recirculation pump. Continuous duty residential, commercial or industrial use, pumps to 1/8", 1"FNPT discharge, 115v, 10' cord



555112 (360) 1/10HP, 365gph Little Giant Pony Pump. Non submersible, stainless steel pump body, dual threaded intake/ discharge 3/4" garden hose & 3/8"FNTP, self priming, 115v, 6'



620136 (SP25A) 1/4HP, 24GPM Basement sump pump, dewatering, water transfer. Continuous duty, oil free motor, built in suction strainer, 1-1/4"NPT discharge, 115V, 10' cord



9SN-CIA-RF

509204 (9SN-CIA-RF) 4/10HP, 110GPM at 5ft 511323 (10SN-CIA-RF) 1/2HP, 120GPM at 5ft Sewage & Effluent wastewater transfer pump. Dewatering. Energy saving continuous duty, 2"FNTP, piggyback mechanical float, PSC 115v, 20' cord







# Hot Water Tank

0750160 (15-1/2) 1/2"

0750161 (15-3/4) 3/4"

Watts water hammers can

be installed in new or exist-

ing systems with a standard

tee vertically or at any angle.

- Energy Saver
- Residential
- Commercial
- Electrical or Gas







#### Call your nearest Amre location for brands stocked & current pricing!



18G0020

## 81988A

John Woods drain valve. 3/4". Used on some newer model hot water tanks, including JohnWoods.

Domestic hot water tank drain valve

Made out of high impact plastic



#### **ULN1477**

JU-WBBa

9008023015

Hot Water Tank Valve For J.H. Woods, Water Heater plastic drain valve O.E.M. quality

JohnWoods Limit Switch. Hot water

tank dual limit 195/260°C. Surface

including JohnWoods. Other styles

mount. Used in newer models



#### WATTS

WATTS





821555 0009891 0009872 3/4 X 1/2" 821557

Female X Solder dielectric unions



#### 58991 40G 58993 50G

JohnWoods Thermocouple thermal cut-off conversion kit. Used to convert left hand thread thermocouples used between 2008 and 2010. Includes manifold/door assembly, gas connector, janctron block adapter and ferrule



110-C309 N.G. 110-C319 L.P.

Robertshaws Unitrol hot water tank gas valve has been used by many manufacturers. These valves are designed for universal replacement.



available.



#### WT8840A1000

Honeywell Water heater gas control. Standing pilot, for Bradford White models, natural gas. See website for more models

#### WATTS





0066166 (100XL-4/150) 3-1/2"L Watts pressure relief valve. 3/4", 150psi, 105,000 BTU/HR, M7

# Screw Type

# 1512SIK

## 1500W/115V 3024SIK 3000W/240V



#### 93632

Domestic hot water tank dip tube with nipple. Fits most brands, 33" length. 30g = 28", 40g = 33", 60g = 40", other sizes available!



ULN1483 42" ULN1484 54"

Hot water heater drain tube. 3/4" male thread, plastic



0066133 (L100XL-3/150) 4-15/16"L Watts extended shank pressure relief valve. 3/4", 150psi, 105,000 BTU/HR,



3000W/240V

## **BRADFORD WHITE**

224-47776-09 35.6"L 224-47776-05 38"L 224-47776-16 39.13"L 11510LC 42"L 224-47782-11 43.5"L 224-47776-12 47.1"L

Bradford White water heater magnesium anode rod.



## Uatev



**34143** Plastic 34083 Alum. w/drain Oatey hot water heater pan. Protect from water damage. 24"D





755-1 White Rodgers Universal water heater thermostat. SPST, open on rise



TH3ZX006 DPDT x DPST Combo thermostat with high limit.

# New!



Universal water heater adjustable thermostat. DPST, high-limit at 180°F



See page 248 for a wide selection of thermocouples and thermopiles!

# garburators . commercial laundry





#### GFC530V

- 1/2HP Deluxe
- Continuous feed
- Extra-large capacity disposer
- 2800rpm
- EZ mount
- S.Steel anti-jam grinding blades





#### GFC525V

- 1/2HP Deluxe
- Continuous feed
- Large capacity disposer
- 2800rpm
- EZ mount
- S.Steel anti-jam grinding blades





#### WPGC5000XEA

- 3/4 HP Motor
- Continuous-Feed
- 1,725 RPM
- ABS Grind Chamber
- Stainless Steel Shredder Ring, Sink Flange and Stopper
- 1 Year Warranty





#### WPGC2000XEA

- 1/2 Horsepower Motor
- Galv. steel grinding wheel & shredder ring
- S.S. sink flange w/1-pc. plastic stopper
- 2 Year Warranty





#### WPGC1000XEA

- 1/3 Horsepower Motor
- Overload Protector with Manual Reset
- Dishwasher Drain Connection
- Continuous-Feed Operation
- 1 Year Warranty





#### **BADGER444**

- 3/4HP Dura-Drive

- Quiet Dura-Drive induction motor
- Stainless Steel grinder assembly
- Quick Lock easy install
- 4yr in-home warranty.





#### **BADGER5**

- 1/2 HP Induction Motor.
- Rugged galvanized steel constr.
- Quick Lock easy install
- Quiet Dura-Drive induction motor
- 2 Year In-Home Warranty.





#### **BADGER1**

- 1/3HP Induction Motor.
- Rugged galvanized steel constr.
- Quick Lock easy install
- Quiet Dura-Drive induction motor
- 1 Year In-Home Warranty.



PLM12T Lemon PCO12T Orange Garbage disposal cleaner and deodourizer.





DMG-OO

555SS,777SS,ProSS,Pro77 Insinkerator mounting gasket







#### 8219-A

Insinkerator tail pipe, gasket sold separate #1470.





STP-PL Black plastic Insinkerator Stopper, Fits all Insinkerator models, other finishes available.





**CRD-00** 

Three-foot cord, strain relief clamp and wire connectors.



65080 Dishwasher drain adapter.





#### WRN-00

Insinkerator hex wrench. Used to free jammed ISE disposers.



27-1040-100

\$1 COIN ONLY, PRESET @ \$1.00 Tokette models available, Special Order now a coin chute that fits all brands including Maytag (205470)

Protection, Operation Versatility and Increased Revenue.

Tokette Slide I (Large) 11-1111 Greenwald Tokette I Chute System is Terrific for Collection



77-83-8 8" Long Coin Chute Bolts

## Do you manage your own laundry equipment?

Amre Supply is an authorized distributor for several coin management manufacturers. We can assist with complete chute replacements, security guards and coin box replacements,

Call us today!



11-5010-15

Tokette II (Small) Green 1000/pack.

11-5020-1

Tokette I (Large) Black 1000/pack.

"Amre Supply requires proof of property ownership for the purchase of any tokens. These must be purchased in person, proper ID and account required"



224

**Appliance** 

















# Danby

## Looking for apartment sized appliances?

We can help you find the perfect appliances! Danby has refrigerators and stoves specially designed to fit every sized space.







#### FFET1222QW

- 12 Cu. Ft. Top Freezer, 24"W
- Apartment-Size Refrigerator
- Frost Free, Reversible doors
- Store more door bins
- Clear crisper drawers
- Bright lighting

Approx. Dimensions (in.): 24" W x 28-3/4" D x 59-7/8" H

also available in SS



- **Contact us for:** - Wholesale pricing
- Delivery Services
  - Job Quotes

## FRIGIDAIRE.





#### FFHT1514TW

- 14.5 Cu. Ft. Top Freezer Refrigerator, 28"W
- 2 Full-Width Wire Sliding Shelves
- 2 Clear Crispers
- 2 Humidity Controls
- Store more door bins
- Reversible doors

Approx. Dimensions (in.): 28" W x 29-7/8" D x 60-5/8" H also available in SS







#### FFHT1614TW

- 16.3 Cu. Ft. Top Freezer Refrigerator, 28"W
- 2 Full-Width Wire Sliding Shelves
- 3 Full-Width Fixed Door Racks
- 2 Clear Crispers
- 2 Humidity Controls
- Reversible doors

Approx. Dimensions (in.): 28" W x 29-7/8" D x 65-1/8" H white only







#### FFHT1821TW

- 18 Cu. Ft. Top Freezer Refrigerator, 30"W
- 2 Full-Width Glass Sliding Shelves
- 3 Full-Width Fixed Door Racks
- 2 Clear Crispers
- 2 Humidity Controls
- Reversible doors

Approx. Dimensions (in.): 30" W x 30-1/8" D x 66-1/8" H also available in black and SS







# Range



## **Contact us for:**

- Wholesale pricing
- Delivery ServicesJob Quotes

24"

# FRIGIDAIRE







### CFEF2411RW

- 24", 1.9 cu.ft. Capacity
- Front Controls
- Coil Top
- 4 Burners (2 SM, 2 LG)
- Manual Clean
- Fan Convection

Approx. Dimensions (in.): 24" W x 25 1/2" (incl. handle) D x 36" H white only



- 24", Radiant, 1.9 cu.ft. Capacity
- Front Controls
- Smooth Top
- 4 Burners (2 SM, 2 LG)
- Manual Clean
- Fan Convection

Approx. Dimensions (in.): 24" W x 25 1/2" (incl. handle) D x 36" H Stainless Steel only



CFMV1645TW White
CFMV1645TB Black
CFMV1645TS Steel

- 1.6 Cu. Ft. OTR, 1000W
- 2 speeds Exhaust Fan, 105/220 CFM
- Grease and Charcoal Filter
- Auto Defrost and Reheat
- LED Light
- Extra Large turn table

<u>Approx. Dimensions (in.):</u> 29-7/8" W x 15-1/4" D x 16-13/32" H

30"



#### CFEF3012TW

- 30" Free Standing, 4.9 (Cu. Ft.)
- Electric
- Coil Top, digital clock/timer
- 4 Burners (2 SM, 2 LG)
- Manual Clean
- Large Window

<u>Approx. Dimensions (in.):</u> 29-7/8" W x 28-1/2" D x 46-5/8" H white only



#### CFEF3056TW

- 30" Freestanding, 5.4 (Cu. Ft.)
- Electric, digital clock/timer
- Smooth Top w/convection oven
- 5 Burners (2 SM, 2 Dual 6/9" & Warming zone)
- Self Clean

- 6 Positions Oven rack, large capacity Approx. Dimensions (in.): 29-7/8" W x 29-1/4" D x 47" H also available in Stainless Steel



#### CFEF3055TS

- 30" Freestanding, 5.3 (Cu. Ft.)
- Electric, digital clock/timer
- Smooth Top
- 4 Burners (2 SM, 1, LG & 1 Dual 6/9")
- Self Clean
- 6 Positions Oven rack, large capacity

Approx. Dimensions (in.): 29-7/8" W x 28-13/32" D x 47-3/4" H also available in White & Black





# Laundry

## Contact us for:

- Wholesale pricing
- Delivery Services









## Dishwasher 18"





## FFBD1821MW

- Built-In, ADA Compliant, 18"W
- Hi-Temp Wash, Easy touch controls
- Multiple Cycles
- Stainless Steel Interior
- 4 Wash Levels, Ultra Quiet III

Approx. Dimensions (in.): 17-5/8" W x 23" D x 32-1/2" - 34-7/8" H also available in SS











#### FFBD2408NW

- Tall Tub Built-In
- 4 Cycles, Ultra Quiet I
- 5 Wash Levels
- Easy touch controls
- Plastic Interior

FRIGIDAIRE

Approx. Dimensions (in.): 24" W x 25" D x 33-1/2" - 35" H also available in SS

#### FFID2426TS

- Tall Tub, Built-In
- 4 Cycles, Ultra Quiet IV
- 5 Wash Levels
- Top of door controls
- Plastic Interior

Approx. Dimensions (in.): 24" W x 25" D x 33 1/2 - 35" H Stainless Steel only

## Laundry

#### EFLW417SIW

- 5.0 Cu.Ft Front Load Washer
- Stainless Steel Drum
- Large Capacity, 7 Cycles
- LuxCare Wash System

Approx. Dimensions (in.): 27" W x 32" D x 38" H



#### EFMC417SIW

- 8.0 Cu.Ft Front Load **Electric Dryer**
- 7 Dry Cycles
- Perfect Steam wrinkle release option
- Reversible Door

Approx. Dimensions (in.): 27" W x 31-1/2" D x 38" H



Pedestals and stacking kits sold separately.

## **GTW220BMKWW** WASHER

GE 4.4 cf.

- 4 Water Levels
- Gentle Power AgitatorRotary Electromechanical Controls
- Multiple Wash/Rinse Temperatures

Approx. Dimensions (in.): 26-7/8" W x 26-5/8" D x 43-1/2" H

#### **GTX22EBMKWW** DRYER

6.2 cf Electric Dryer

- Dura Drum interior
- 3 Cycle
- Long vent capabilityEnd-of-cycle signal
- Auto Dry

Approx. Dimensions (in.): 26-7/8" W x 26-3/4" D x 42-5/8" H





#### **GUD24ESMJWW**

Unitized Spacemaker Washer & Electric Dryer

- 2.4 cu.ft. Washer, 4.4 cu.ft. Dryer
- 3 Wash/Spin Combos
- 4 Heat Selections
- 5 Water Levels
- 9 Wash cycles Quiet Design

Approx. Dimensions (in.): 74-1/2 H x 24 W x 27-1/4 D



#### **GUD27ESMJWW**

Unitized Spacemaker Washer & Electric Dryer

- 3.7 cu.ft. Washer, 5.9 cu.ft. Dryer
- 3 Wash/Spin Combos
- 4 Heat Selections
- 5 Water Levels
- 9 Wash cycles
- Quiet Design Approx. Dimensions (in.): 75-1/2 H x 27 W x 30-13/16 D

















# door parts . bins . end caps . shelf parts

#### ottle Bars . End Ca

240535101 23"W x 4-1/2"D 240535201 23"W x 6"D 240535301 14"W x 4-1/2"D 240535001 23-1/8"W x 4"D 240534701 24-1/2"W x 6"D 240534901 24-3/4" x 4-1/2"D

Frigidaire Refrigerator door bar. White. Note: Not all are as shown, end styles may vary slightly, check model before ordering.



240337901 Frigidaire Refrigerator door bin white, 26"W x 7"D



240338001 6"D **240338101** 5"D Frigidaire Refrigerator door bar.



240331401 Frigidaire Refrigerator door bottle bar, 20-1/4"L x 1-3/4"W



240363702

Frigidaire Refrigerator door shelf bin. clear. 15"W x 6"D



3206150 RH 5303324302 LH Frigidaire Shelf Support



3206165 Right 3206166 Left Frigidaire Bottle Bar End Caps



215267701

Frigidaire Shelf Support Rail



1Gal 2Gal

240331502 Right - 1G 240331501 Left - 1G 240311502 Right - 2G Left - 2G 240311501



241872501

shelf bin, clear

Freezer Door 241872502 Main Door

Frigidaire fridge door gaskets. Check model before ordering.



40A15CL Clear 40A15F Frosted

Most popular appliance lamp. 40w, med base, 120v.



cap, left or right

New!



5304506469 White





240337103

Frigidaire Refrigerator crisper drawer clear



WG03L01397

GE Refrigerator door handle set, white



5304506471 Black Frigidaire Refrigerator Handles.



Whirlpool Refrigerator handle end cap kit, chrome



240397701

Frigidaire Refrigerator crisper



240364501

Frigidaire Refrigerator crisper drawer



WG03L00764

G.E. Refrigerator cover vegetable pan, 24-1/8"L x 18-3/4"W



240350608

819342

Frigidaire fridge crisper cover. 23-3/4W x 15-5/8"D.



5304470332

Frigidaire Refrigerator drawer



242077702 Frigidaire Refrigerator defrost

Frigidaire Refrigerator evaporator fan motor



90-RT621 (CC922)

Universal Refrigerator defrost timer, 6hr 21min.



215846602

Frigidaire Refrigerator Defrost Timer. 8 hour 30 minute timer.



W10311524

240530701 RH

240530601 LH

Whirlpool Refrigerator Fresh Flow air filter



#### JE539

Universal Refrigerator defrost timer, 6hr 21min.



PART # DEGREES

ML45 45deg

ML50 50deg

**ML55** 55deg

ML60 60deg

ML70 70deg Defrost thermostats. 36"

lead length, replaces most switches used in Canadian refrigeration



5303918202

Frigidaire Refrigerator defrost thermostat (L47-22)



WPW10392132

Whirlpool Defrost thermostat, clip on face.



WG03F05834

G.E. Refrigerator evaporator



5303918549

Frigidaire Refrigerator evaporator motor assembly

















Any brand . Any Part We stock over 100,000 parts



## blocks . controls . elements

# Range

6"/1250W

6"/1500W

8"/2100W

8"/2400W

8"/2600W

Frigidaire Range surface element. Use recpt. #318112500

318372210

316439801

316442300

316442303

316442301



### PS-12-4 (38-812)

Multi brand surface element 6"/1250W

#### 38-815 (PS-15-4)

Multi brand surface element 6"/1500W

#### PS-21-4 (38-821)

Multi brand surface element 8"/2100W

## 38-824 (PS-24-4)

8"/2400W Surface Element Large

#### 38-826 (PS-26-4)

Multi brand surface element 8"/2600W

#### receptacles



#### WG02F05806

G.E. Range surface element receptacle. Use with PS-12-4, 38-815, PS-21-4, 38-826 etc...



#### 318112500G

Frigidaire Replacement Range surface element receptacle. Will fit most brands. Use with PS-12-4, 38-815, PS-21-4, 38-826 etc...

#### switches



switch. 6" or 8".



#### 6500-208

Multi Brand Infinite Range Surface Element control switch, 6" or 8", Shaft position at "OFF" -up/down



#### 6500-209

Multi Brand Infinite Range Surface Element control switch, 6" or 8", Shaft position at "OFF" -right/left



G.E./Camco surface element

#### P1T23F (38-151)

G.E./Camco surface element



WG02F05371 6"/1500W WG02F05390 8"/2400W G.E. Range element, 3 leg



Maytag/Jennair Delta Frame surface element 6"/1250W

WG02F05354 6"/1500W

WS01F02289 8"/2600W

G.E. Range surface element. Use receptacle WG02F05807

#### WPY04100166 (MP21MA)

WPY04100165 (MP15MA)

Maytag/Jennair Delta Frame surface element 8"/2100W



WP660532 6"/1500W WP660533 8"/2600W Whirlpool Range Surface element, use block 330031



#### WG02F05815

G.E./Camco Range surface element receptacle, use with P1T15F &



#### WG02F05807

G.E. Range Surface Element Receptacle. Use with WG02F05354, WS01F02289



#### 5303935058

Frigidaire Range Surface Element



#### 12001676

Whirlpool Range receptacle kit, includes ceramic block, (2) brackets, wire nuts and instructions. Use with WPY04100165, WPY04100166



#### 330031

Whirlpool Range Surface Element Receptacle



4pm for 24-48hr shipping

to almost anywhere in Canada!



#### 318293810 6"/1296/1680W

318293811

8"/2136/2640W Frigidaire Range surface element switch.



316436000 1250-1500W

#### 316436001

2100-2600W Frigidaire Range surface burner infinite switch.



#### WG02F00292 1560W

WG02F04192

G.E. Range infinite burner switch



## WP9758060

Whirlpool Range infinite burner switch

#### WP9750646

Whirlpool Range surface element switch. 2100/2600W



2100/2600W



## WP3149400

Whirlpool Range Surface Element Switch.



## WG02F05772

8"/2600W

G.E./Camco Range Surface Element Control





# bowls . rings . knobs . racks



CRP6 6" CRP8 8" 1-7/8" Range Chrome bowl/ring



WG02F05008 WG02A00675 8" 1-7/8" Range Porcelain/Black



**CP6E** 6" CP8E 1-3/8" Range Porcelain/Black bowl



A316222201 A316222301 1-3/4" Range Porcelain/Black bowl/ring



5303935055 6" 5303935053 8" Frigidaire Range Black bowl/ring



316048414 316048413 Frigidaire Range Chrome bowl/



WG02L01429 WG02L01430 8" 1-7/8" GE Range black bowls

CR6

CR8

6"



24-48hr shipping to almost anywhere in Canada!

#### Whirlpool/Universal



Will work for many brands.

W10196406RW W10196405RW 8" 1-3/4" Whirlpool Range drip bowl chrome



Will work for many brands.

WPW10290353 6" WPW10290350 8" 1-3/4" Whirlpool Range drip bowl



CRC6-10 CRC8-10 8" GE Range Chrome rings



RK101 Black Range electric oven control knob. Includes all colored inserts.



318017110 White Frigidaire Range control knob.



with clips

**RCHR** Range Surface Element Centers 4/pkg Chrome



## WG02L01898

RK100 Black

colored inserts

knob kit (4) Incl. 20

G.E. Range Surface Element Medallion in Chrome.



316455400 Frigidaire Oven Range control board



318025314 23"W x 15"L



#### 316067902 23"W x 16"L Frigidaire Range oven rack.





1374-1 1374-1W White Range accessory 3 wire outlet, 15A.



814229 Whirlpool Range Drawer Roller Kit

#### 316239700

Frigidaire Oven Range door gasket seal. 52"L x 1/2"W

**Appliance** 



#### 318053301

Frigidaire Range door seal (gasket) with clips.





# **Do-it-yourself Video Library**

100's of repair videos are now online! Search for help on particular repairs & installations.

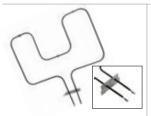
www.amresupply.com



**UB642** (3000W/240V) G.E./Camco Range bake element. 18.50"W x 14.55"L x 3.875" insert (WB44M147, RB147)



**UB640** (2400W/240V) G.E./Camco Range bake element. 13.00"W x 14.00"L x 3.875" insert. (WB44M164)



WG02F05396 (3000W/240V) G.E. Range bake element. 18.0"W x 16.0"L x 4.0" insert




**UB639** (3000W/240V) G.E. Range bake element. 18.50"W x 15.0"L x 4.0" insert



WS01F02247 (2585W/240V) G.E. Range bake element. 18-1/8"W X 15-3/4"L X 2-3/8" insert



WG02F05470 (3000W/240V) G.E. Range broil element. 12.75"W x 16"L x 4" insert



WS01F02162 (2565/3410W) G.E. Range Broil Element 14.5"W x 16.5"L x 2.6" insert



WP74010750 (2585W/240V) Maytag Range bake element. 23-5/8"W X 15-3/8"L X 3-3/8" insert



WP7406P428-60 (2585W/240V) Maytag Range bake element. 18-7/8"W x 15-7/8"L x 3-1/4"insert



WP74003019 (2800W/240V) Maytag Range bake element. 19.0"W x 19.0"L x 3.5" insert



W10779716 (3600W/240V) Whirlpool Range bake element. 20.50"W x 16.75"L x 3.5" insert



WP9780993A (2500W/240V) Whirlpool Range broil element. 14.5"W x 16.75"L x 2.5" insert



WP9750213 (2500W/240V) Whirlpool Range bake element. 19.0"W x 15.5"L x 2.5" insert



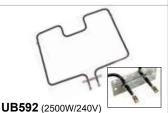
24-48hr shipping to almost anywhere in Canada!



**UB482** (2500W/240V) Universal Range bake element. 15.55"W x 14.55"L x 3.875" insert



**UB593** (3000W/240V) Universal Range bake element. 17.50"W x 15.05"L x 1.875" insert



Universal Range bake element. 17.50"W x 15.05"L x 1.875" insert



**UB474** (2500W/240V) Universal Range bake element. 15.55"W x 14.55"L x 1.875" insert



UT096 (3000W/240V) Universal Range Broil Element. 11.00"W x 14.00"L x 1.875" insert



UT095 (3000W/240V) Universal Range Broil Element. 11.00"W x 14.55"L x 1.875" insert



**UB732** (3000W/240V) Universal Range bake element. 19.25"W x 15.55"L x 1.875" insert



Need help finding your parts? Look up your model at www.AmreSupply.com or call 1-800-661-9891

Any brand . Any Part We stock over 100,000 parts





















**UB323** (3000W/240V) Universal Range bake element. 13.00"W x 16.55"L x 1.875" insert





318255001 (2500W/240V) Frigidaire Range bake element. 15"W x 15.25"L x 4" insert



**UB813** (2500W/240V) Frigidaire Range bake element. 20.25"W x 14.5"L x 1.88" insert



UB822 (3000W/240V) Frigidaire Range bake element. 20.25"W x 16.55"L x 1.875 insert



318255006 (3000W/240V) Frigidaire Range replacement bake element. 20"W x 15.5"L x 4.00"insert.




316075104 (1950/2600W/240V) Frigidaire Range bake element. 19.50"W x 18.50"L x 3.50" insert



318254906 (3400W/240V) Frigidaire Range bake element. 20"W x 19.25"L. x 3.0" insert



318255605 (2750W/240V) Frigidaire Range Broil Element. 12"W x 19.5"L x 3.5" insert



5303051519 (2600W/240V) Frigidaire Range bake element. 19.5"W x 15.6"L x 3.1" insert





BC72171-K 4-11/16" Square. Range & Dryer Box, 2-1/8"D



45126 Flush Mount Range Receptacle, 3 pole, 4 wire, grounding 50A/120-240V Nema 14-50R



45125 Flush mount Dryer Receptacle, 3 pole, 4 wire grounding 30A/120-240V Nema 14-30R



Range Porcelain Broiler Pan and Grid



**544150** (5434/802) Dryer Cord. 1.98 Meters (5') DRT10/3-12/1, 30 AMP, 250 Volts



**544147** (5436/802) Range Cord. 1.98 Meters (5') DRT8/3-10/1, 40 AMP, 250 Volts



2003501010 Multi Brand range lamp socket -



GP20 20 Amp GP25 25 Amp GP30 30 Amp For Best Pricing Order in Boxes of 50



40A15F 40 Watt, Frosted lamps



232

**Appliance** 

Canada!

# Rangehood

#### Rangehoods

BP Series (available in 24" & 30") Basic Performance Series

• Convertible for vented (3-1/4" x 10" or 7" round ducting) or Non-ducted\* operation

- 180 @ 7.5 Sones
- Built-In covered light
- · Convenient front rocker switches
- Easy installation
- · Dishwasher-safe aluminium grease filter
- 1.7 Amps / 120 Volts

# New!

#### BU Series (available in 24" & 30") Under Cabinet Series

- Convertible for vented (3-1/4" x 10") or Non-ducted\* operation
- 160 @ 6.5 Sones
- · Built-In covered light
- · Convenient front rocker switches
- Easy installation
- · Dishwasher-safe aluminium grease filter
- 2.5 Amps / 120 Volts



\*Non Ducted Operations require an odour reducing charcoal filter. Sold separately, 41F

#### BROAN

24" Models Ducted/Non Ducted\*

BP124WHN White **BP124ALN** Almond BP124BLN Black

BP124SSN Stainless Steel

\*Non Ducted Operations require an odour reducing charcoal filter. Sold separately, FKM65

30" Models Ducted/Non Ducted\*

BP130WHN White RP130WWN White/White BP130ALN Almond BP130BLN Black

BP130SSN Stainless Steel



#### BROAN

24" Models Ducted/Non Ducted\*

BU224WH White **BU224SS** Stainless Steel

30" Models Ducted/Non Ducted\*

**BU230WH** White BU230WW White/White BU230BL Black

**BU230SS** Stainless Steel



#### **Filters**

PART#	BRAND	FILTER
RF38A	Broan	Grease
RF49CB	Broan	Charcoal
41F	Broan	Charcoal
RF56A	Broan	Grease
RF39C	Broan	Charcoal
FKM65	Broan/Nutone	Charcoal
RLSM65	Broan/Nutone	Grease
BPSF30	Broan/Nutone	Charcoal
BPS1FA30	Broan/Nutone	Grease
BPS2FA30	Broan/Nutone	Grease
BPS3FA30	Broan/Nutone	Grease
RFQTC	Broan /Nutone	Charcoal
RFQTA	Broan/Nutone	Grease
K0793000	Broan/Nutone	Grease
6802A	Whirlpool	Grease
W10208631A	Whirlpool	Grease

#### PKG/SIZE

8-3/4" x 10-1/2" x 1/8" 7-1/2" x 8-1/2" x 3/8" 8-3/4" x 10-1/2" x 3/8" 10-5/8" x 11-3/4" x 3/8" 8-3/4" x 10-1/2" x 3/8" 8-7/16" x 11-1/4" x 3/8" 8-1/2" x 11-1/2" x 1/8" (2/pkg) 10-13/16" X 13-5/16" x 3/8" WS/QS 130, 230 & 330 (2/pkg) 11-3/4" x 14-3/4" x 3/8" (2/pkg) 11-3/4" x 14-1/4" x 3/8" (2/pkg) 11-7/8" x 14-3/8" x 3/8" 11-1/4" x 12" x 3/8" 11-1/4" x 12" x 3/8" 8-7/16" x 11-1/4" x 3/8" 5-5/16" X 13-3/8" x 3/32"

#### **MODELS**

"BP series" hoods will be replaced

by "BU series"

48000 \* Fits NEW BU Series 48000 \* Fits NEW BU Series

58000 48000 BP/RL BP/RL

WS130, QS130 WS230, QS230 WS330, QS330 WA & QT Series WA & QT Series LL6, MM6, VL6 Series Various Models

Various Models





For a complete listing please check out

Filters

w.amresupply.com

or our new **Appliance** Online **Catalogue** 

#### **RANGEHOOD M**



## T1-R610

2 Wire

Broan/Nutone/Air King Range Hood motor only. 0.7A, 120V, Stack = 0.875" Shaft = 7/32" X 1.2" with c-groove 2400 RPM, 2 SPD



T1-R3101 (LL6100) CW Nutone Range Hood motor only. 0.7A, 115V, Stack = 0.98" Shaft = 7/32" X 1.6" 3000 RPM, 2 SPD

5-7/8" X 13" X 3/32"



Broan Rangehood Motor Assembly. 2 speed w/bracket and blade. Fits most brands of basic boods incl. 48000/54000/RI 61F/5I /BP series



FB660 25° pitch (high vol.) (K4417000, 30020091)

12° pitch FB665 Broan/Nutone Rangehood blade models 48/5455/57/58/65000 and

99030342 Black 99030343 White Range hood rocker light switch. On-Off,



# **Amre stocks**

replacement parts for all brands of range hoods!





233

speed, 3 Wire



## hoses . washers . cleaners



#### **High Pressure Rubber**

Quality washer inlet hoses, 3/8" inside diameter. Burst test to 800PSI cold and 600Psi Hot. Double crimped ends provide added fitting strength.

Female X Female 3804FF (104FF) 4' 3805FF (105FF) 5' 3806FF (106FF) 6' 3808FF (108FF) 8' 3810FF (110FF) 10' 3812FF (112FF) 12' 3815FF (115FF) 15



#### 3805FFB-2 5ft 3806FFB-2 6ft

Quality washer inlet hose kit. Comes with 2 rubber hoses, 2 hose screen washers and 2 neoprene washers.



#### **Color Coded Washer Inlet** Hose Kit

3805FFB-2RB 5ft 3806FFB-2RB 6ft

Reinforced rubber hose stays flexible. Easy to identify red for hot and blue for cold. Includes 2 hoses and washers.

3237-480

55522 60" Lyncar 41028 60" EZ-Flo

237-720

Quality Stainless steel braided washer inlet hoses. 3/4" Female x Female. Rough brass nuts. Washers included.



Premium braided oversized washer hose with 90° end. Increased flow rates, PVC inner hose with SS#304 braided, won't kink or crease. 3/4" female garden hose thread. CSA approved

#### washei



#### 18-066 (66FCW)

Hose washers with fine screen. Sold individually



#### ULN531RW 12/pkg. Rubber hose washers.



## 18-300 (GSW300) 100/pkg.

Hose washers. Green Stripe black neoprene specifically designed for wash machine hoses



#### HYP38

"Y" style mixer hose. 2 x Female 3/4" to 1 Male 3/4" garden hose fittings.



CHLESS-15 18kg Citro Laundry Detergent



#### W10135699 3/pk Affresh Washer Cleaner Pucks.

Removes and prevents odor causing residue.

#### **Universal**



#### SSD-6GE 6ft

Washer heavy duty poly drain hose with GE (A) male connector. 1", 1-1/8", 1-1/4"



8ft Universal washer drain hose. Heavy duty poly. 1-1/4" full inside diameter. 7/8" to 1-1/8" connector.





#### WG04F04600 54"L G.E./Camco Washer drain hose.

#### Whirlpool



#### 285664 48"

Whirlpool Washer drain hose. Newer style, hook swivels 360 degrees.

## Frigidaire



## 131461200 90"L

Frigidaire Washer drain hose. Elbow incorporated to fit pump.



Washer & Dryer Parts All repair parts for all brands of washers and dryers! Give us a call, chat or email with your make and model #!

# Dishwasher

# installation . hoses



W10288149B 3/pk Affresh Dishwasher Cleaner

Tablets help remove even the most stubborn odours from dishwashers. Fresh up to a month



807117001 96"L Frigidaire Dishwasher drain hose. 45° pump connector.



154225602 120"L Frigidaire Dishwasher drain hose. 90° pump connector

3241-480 48" **3241-600** 60"

3270-600 60" 3270-720 72"



WG02F04149 79"L G.E. Dishwasher drain hose.



WPW10545278 Whirlpool Dishwasher drain hose.



8269144A Straight 78"L Whirlpool Dishwasher drain hose.



3241-720 72" Stainless steel braided dishwasher supply line. Comes complete with both old and new style elbow fittings



6868-U 1 1/2" X 8" Dishwasher Tailpiece,. Universal C/W Washers



Dishwasher tailpiece. Rough brass. 1-1/2" x 20ga.



Q437 Sold individually Tailpiece flanged poly washer. 1-1/2".



Dishwasher Installation Kit. Includes 1 stainless steel supply line, ABS DW "Y", push-fit shut-off valve, 2 elbows, 3/8"MIP and 3/4" GDN hose, teflon and removal tool, push-fit fits copper/CPVC and pex



VI3460 New style dishwasher brass elbow. 3/8" comp. x 3/4" Female.



U2276LF 1/4" X 3/4' Garden hose nut, dishwasher elbow, push on



U3523LF Stop Valve Connector Converts 3/8" compression to Sharkbite 1/4" (3/8" OD) X 3/8" compression nut 1/4" X 9/16"- 24 UNEF Thread



Dishwasher 90deg brass elbow. 3/8" comp. x 3/8" MIP.



ULN299A 3/8" Fem. 3/8" X 3/8"

**ULN299** 3/8" Fem. 3/8" X 1/4" Piggy back "T" adapters. Easy way to add an outlet for dishwasher, icemaker or humidifier



65080 (DW804) Disposal/Dishwasher step down hose adapter. 5/8", 3/4", 7/8", and 1"



24983CA 1/2" X 1/2" X 1/4"COMP 24984CA 1/2" X 1/2" X 3/8"COMP

Sharkbite Tee Stop. Simple installation for icemakers, humidifiers, dishwashers and more. Copper,CPVC, PEX to Compression fitting



# **NEW**Appliance Repair **Videos**

We have added hundreds of Do-It-Yourself appliance repair videos to the AMRÉ website!

# Dishwasher

# common parts

# Call us with your model #!

We have the parts you need in stock!



5304442173 White 5304442175 Black Frigidaire Dishwasher latch and gasket kit



154574401 Frigidaire Dishwasher Detergent Dispenser



154388801 Frigidaire Dishwasher rinse aid cap



154637401 Frigidaire/D&M Dishwasher water inlet valve.



WG03F00838 G.E. Dishwasher water inlet valve



WG04F01376 G.E. Dishwasher water inlet valve.



WP9750343 WG04F00655 Whrilpool Dishwasher Indicator Light Lens.



G.E./Camco Dishwasher pump and motor assembly.

New!



154567702 with Pop Up **154568002** no Pop Up Frigidaire/D&M dishwasher 1998 to present lower spray arm, sidewinder pump spray arms



WPW10158389



Whirlpool Dishwasher water inlet valve



154844301 Frigidaire Dishwasher pump and motor assembly.



W10195416V Whirlpool Dishwasher lower dishrack roller assembly



5300809640 Frigidaire Dishwasher lower rack roller with axle.



WG02F02960 G.E. dishwasher lower dishrack roller wheel and axle



WG04L00442 G.E./Camco Dishwasher Rack Roller Front



WG04A03477 G.E. Dishwasher lower rack wheel and studs, 8/pk



WG04A03392 G.E. Dishwasher stub roller assembly, 8/pk

Frigidaire Dishwasher splash

154701001

shield kit



W10712394 Whirlpool Dishwasher upper dishrack adjuster, 2/pk



154430601 Frigidaire dishwasher door spring



154430501 Frigidaire dishwasher door spring



balance kit



WG04F00036 LH G.E. Dishwasher corner tub baffle.

WG04F01565 RH



809006501 Frigidaire Dishwasher bottom door gasket.



154827601 Frigidaire Dishwasher tub gasket



WG04L00216 G.E. Dishwasher door gasket



W10807920 Whirlpool Dishwasher cutlery basket



Need help finding a part?
Give us a call, chat or email with your make and model #!



# ducting.cleaning

# Dryer

is the preferred brand of dryer ducting by most **Fire Departments!** 



**BTD48** 4" X 8' Length **TD425** 4" X 25' Length **TD450** 

U.L. Approved, Listed and Marked 4 Ply Heavy Duty Aluminium Foil Ducting. Fire Resistant Aluminium foil encompassing a corrosion resistant wire helix Uses: Specifically engineered and designed for exhausting gas and electric



MFX48X 4" X 8' Length MFX410X 4" X 10' Length MFX425X 4" X 25' Length

Aluminium metallic ducting, airtight, flame resistant, water resistant & has a temperature range of -74°C to +224°C. Recommended by most manufacturers for gas dryers and range hoods.



MFX48D2DZW 4" X 8' Length Dundas Jafine Semi-Rigid Dryer Duct Connector Kit. Contains Semi Rigid flexible all Aluminum Duct, elbow and extension piece.



MFX48ULMK 4" X 8' Length Dundas Jafine Heavy Duty Universal Dryer Hook-Up Kit, All metal. Installs electric or gas dryer properly, safely, and easily.



MC4ZW 4" Metal Clamp Screw Type



DC4ZW 4" Dryer hose lint cleaner union.




4" X 24" X 0.012 Aluminium Vent Pipe



E432 4" x 90° Aluminium Elbow



Dryer Cleaning Kit. Includes 10' duct brush, 36" lint trap brush and vacuum hose attachment.



**PCPBZW** Drill powered duct cleaning brush. Extends up to 8', 90deg flexible.



PBH50WZW White Pest guard. Secured with screws over most 3" or 4" vent caps.



LH4WXZ 4" - White Louvered Hood with 12" Tailpipe LC4WXZW 4"

Louvered exhaust cap only



MLFVK48E Semi-Rigid Duct TD48PVKZW

Aluminum Foil Duct Louvered vent kit, white, c/w hood, 4" x 8' duct and 2 clamps.



PMC4WX White/Blanc 4" cap only. PMH4WXZ White/Blanc - Tailpipe PROMAX Wide mouth vent hood for optimum airflow, backdraft damper, quiet, removable pest screen.



**RLE202** 

Clean vents up to 12'. Includes (4) 36" long flexible rods that screw together to reach into dryer vents; self feeding 4" auger brush.



**BLH4WZW** 4" White Exhaust hood. Provent 4" Dryer Vent Hood, White



PVB4Z 4" - White Tapered Hood with 12" Tailpipe



**IH4WXZ** 4" White ProVent Intake hood. Fixed louvered, recessed caulk line, snap-on pipe



FDC4 Dryer Duct connector or extension. Includes 2 plastic clamps.



Heat Keeper. Directs warm, moist air from the dryer back into the home



**TDIDVKZW** Indoor Vent Kit, 4" X 5' Ducting, with Pro Flex ducting





# boosters . lint traps . fans . dampers . ducting

## REVERSOMATIC



#### LT18044

Lint trap kit with positive lock. Ceiling or wall mounted Removable filter. Lint trap kit. Includes easy to remove door and lint trap. Surface mount.

#### 021174

Replacement glass

## **REVERSOMATIC**



6207 Lint trap kit with positive lock. Ceiling or wall mounted. Removable filter.

# Is your Dryer a Fire Hazard?

Fire departments recommend using a cleaning brush every 3 months to ensure proper air flow and to change ducting every

#### Flexible 2 Ply Gray Vinyl Ducting

GFD425 4" X 25' Length GFD625 6" X 25' Length **GFD825** 8" X 25' Length Uses:

Bath fans & Humidifier Venting



#### Dryer Booster





DVK100B-C w/current sensor

DVK100B-P w/pressure switch

Dryer booster fan. Thermal overload protection, inline construction, quiet external motor, auto reset. Enables longer runs and makes drying more efficient.

#### Flexible insulated duct - Silver Socket



Flexible Insulated Ducting with 4.2 R insulation factor. Use in general ventilation applications including heating, air conditioning, intake and exhaust.

### Dryer Booster Fan



#### OIF4P-KIT 4

Fantech Dryer Booster Fan w/Pressure Switch. Use on duct runs up to 130 feet. Galvanized steel housing, automatic pressure sensing switch, mounting bracket, hardware and 5-1/2 ft. power cord with plug. Backward inclined impeller allows lint to pass though the fan. 120v, 60Hz, 1 phase, 173CFM Max

## Dryer Booster Fan



#### **TLD200**

- Self cleaning, non overloading wheel.
- Engineered for quiet continuous operation making it perfect for general purpose ventilation and dryer exhaust application.
- Low profile construction simplifies installation in those tight spaces
- Built with a well balanced motor impeller assembly, and a backward inclined wheel for smooth quiet operation.
- 5" Dia inlet and outlet. 2 inlet, expandable to 3

## In-Line Booster Fan

Install in any single branch to increase hot or cold air flow supply. Manual or auto control. Wire to furnace, fan switch, sail switch, pressure switch, thermostat etc... 115V



Part #	Description	Max Boosted CFM
T9-DB204C	4" Round	80
T9-DB205C	5" Round	225

**T9-DB206C** 6" Round 250 **T9-DB208C** 8" Round 500 T9-DB212C 12" Round 800

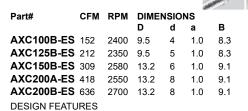




PVP - The Original Galvanized Inline Fans. Inline direct drive vent fan. Designed for simple install for years of maintenance free operation. Totally enclosed motor. Great in high moisture areas. Residential, commercial and industrial.

5 Year warranty

#### AXC Inline Duct Fans



Infinitely variable, up to maximum R.P.M., with the addition of a solidstate speed control. Capable of handling air up to 60°C/140°F, and are suitable for light dust and fumes. Simple to install. Designed to be maintenance free for most applications, for years of trouble-free service.

## Spring Loaded Backdraft Dampers



- 20 Gauge galvanized steel housing Aluminium spring loaded butterfly damper blades
- Damper seals against EDPM rubber gasket in closed position for minimal leakage
- Gasket designed for use in temp. from -22°F to 180°F
- Can be installed in any position







# complete units . accessories

# Exhaust Fans

#### Panasonic



#### FV-08WQ1

WhisperWall Through-the-Wall Fan

This fan features a totally enclosed condenser motor and a large, double suction blower wheel to quietly move air. Super quiet operation. ENERGY STAR® qualified. Easy installation. Through the wall ventilation fan, complete with an outside vent hood and back draft damper.

GENUIN

As GNN replacement parts are not available in the market you must order complete unit.



## Complete fan units **Needs** specifications visit amresupply.com



CFM	Sone
50	1.0
70	8.0
80	1.0
110	1.5
	50 70 80

GNN fans use an enclosed fan and motor assembly. If you recognize the assembly shown, chances are you have a GNN or alike fan.

# WhisperFit EZ

#### **Panasonic**

The easiest retro-fit fan available. Speed selector allows 80-110CFM adjustments







FV-0811VF5 Standard Unit FV-0811VFM5 W/Motion Sensor FV-08-11VFL5 W/Light 2x13W WhisperFit® EZ Fan.

Pick-A-Flow™ speed selector 80 or 110 CFM, Flex-Z Fast™ installation bracket and detachable installation adapter. Low profile 5-5/8" housing depth fits in 2x6 construction. Can be used to comply with the latest codes and standards





Sones ODS-8003-14 0.3 ODS-9003-14 90 0.3 **ODS-1109** 110 0.9 Universal Slimline Fans

Detachable 4-5" collar, back draft damper

11 3/8" x 10 1/2" x 6", with white poly grille. SmartSense Fan, can add speed control OD-SCK, humidity control OD-HSG, motion sensor grill OD-MSG or light grille, OD-LTG.

# Whisperceiling Panasonic

Part#	CFM	Sones	Duc
FV-0511VQ1	50/80/110	0.3	4"/6
FV-08VQ5	80	0.3	4"
FV-11VQ5	110	0.3	4"
FV-15VQ5	150	0.3	6"
FV-20VQ3	190	1.3	6"
FV-30VQ3	290	2.0	6"
WhisperCeiling	™ Ventilation	n Fan	

Quiet operation. User friendly installation. Quality components for trouble free operation for years. Energy Star rated and LEED. Built-in damper. 4" or 6" duct.







Part#	CFM	Sones	
FV-0511VKS1	30 to 110	0.3	No Light
FV-0511VK1	50-80-110	0.3	No Light
FV-1115VK1	110-130-150	0.3	No Light
FV-0511VKSL1	30 to 110	0.3	With Light
FV-0511VKL1	50-80-110	0.3	With Light
FV-1115VKL1 WhisperGreen Sele	110-130-150 ct™ Customizab	0.3 le Ventil	With Light ation Fan

Quiet operation. User friendly, Flex-Z-Fast installation bracket. Smartflow Optimum CFM Technology automatically adjusts to keep CFM steady. Variable speed control. Energy Star rated. Built-in damper. 4" or 6" duct.

Accessories:



FV-NLVK1 Niteglow LED Night Light with Photocell



Multi-Speed with Time Delay



FV-MSVK1 SmartAction Motion Sensor





## WhisperValue DC Panasonic

New adjustable speed and DC **Smartflow Features!** 



CFM Sones FV-0510VS1 50 80 or 110 0.3 to 1.3

WhisperValue® DC™ Fan

The lowest profile ENERGY STAR® rated ventilation fan available at 3-3/8"H. Features Panasonic's revolutionary DC motor with SmartFlow™ optimum CFM technology, and incorporates a Pick-A-Flow™ speed selector switch to customize airflow (50, 80 or 100 CFM). 4" duct

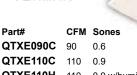


## complete units



Also available with light





QTXE110H 110 0.9 w/humidity sensor QTXE line represents the ultimate in bath fan solutions.

Energy Star qualified & nearly silent operation. Housing features mounting ears plus adj. hanger bars. Plug-in permanently lubricated motor - engineered for continuous operation. Anti-vibration motor mounts. 6" round duct connector. 3 Yr. warranty. Humidity sensor model has adj. sensitivity & run time



Also available with light

Part#	CFM	Sones
A80C	80	2.0
A110C	110	3.0
AE80	80	8.0
AE110C	110	1.0





TrueSeal™ Damper Technology, InVent fans reduce air leakage by up to 50%\* compared to competitive models, resulting in better home performance via blower door tests and reducing cold and warm air backdrafts EzDuct™ Connector can be installed room-side with no attic access required, fan housing connection have never been easier. 4" duct.

## BREAN





Fastest, Easiest,

**Most Universal** 

Installation!

Part# **CFM** Multi-Speed ZB90C 90

ZB90HC 90 w/humidity sensor

**ZB110C** 110

**ZB110HC** 110 w/humidity sensor

Broan Ultra Green Bathroom Exhaust Fan.

60% faster retrofit installation. Installs completely from under the ceiling, 0.3 sones for nearly silent operation. Multi-speed models auto adjust speed to maintain required CFM. 4" or 6" duct.

## BREAN







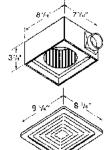


Part #	CFM	Sones	Discharge
504	350	6.5	Vertical
505	180	6.5	Vertical
508	270	6.0	Through Wall
509	180	6.5	Through Wall
512	90	3.5	Room-to-Room
Broan I	Itility Es	ne	

Eliminate humidity from laundry rooms, tobacco smoke from recreation rooms and workshops or cooking fumes from kitchens with Broan's high-efficiency utility ventilators. All feature powerful, permanently lubricated motors in rugged steel housings. Attractive low profile white polymeric grilles can be painted to match the surrounding wall colour.

## BREAN





Part# **CFM** Sones **EC50** 50 3.0 **EC70** 4.5

Torsion spring grille mounting fan, compact housing fits easily between wall studs. Double strength steel mounting flanges with keyhole slots for fast installation. Ceiling/wall application, 3" duct connector. Available in single or builder packs

# REVERSOMATIC







Part#	CFM	Sones
SA-50D	55	0.3
SA-70D	80	0.3
SA-90S	110	1.0
Reversomatic Ventilation Fans		

Quiet operation with low energy consumption. Designed for continuous operation. Install over tub or shower on GFCI circuit. External electrical junction box for easy installation. Energy Star rated. 4" duct.

#### AMRE is a full line distributor for Continental Fans



Part# **CFM** Sones TBF90 50-80 0.9-2.0 **TBF120** 80-110 1.0-2.0

Continental Aerofan Bathroom Fan.

2 speed operation, long life ball bearing condenser motor, thermal overload protection, built-in damper, adjustable mounting brackets, easy install. Fits 4" and 5" ducts





Part#	CFM	Sones	Duct
CF50	50	3.5	3"
CF70	70	3.5	4"
Continent	al Rathron	m Exhaust I	Fan Econo

Easy installation, built-in damper, 24" adj mounting brackets, efficient AC motor, 120v





		44
Part#	CFM	Sones
TF80	80	0.4
TF80L	80	0.4 w/light
TF110	110	0.9
TF110I	110	0.9 w/light

Continental Bathroom Exhaust Fan, Tranquil Series. Superior ventilation and efficiency, whisper quiet, easy installation, 24" adj mounting brackets, built-in damper, 4" or 6" duct, 120v, lighted models GU24

















## motors . kits



F650 50CFM

F675 75CFM Broan bath fan motor & grill assembly. Fits housing #H600 8" X 8"



ECF70 70CFM 8" X 7-1/8", No housing, cover included



EC60KIT

Broan bath fan upgrade kit. 60CFM - Reduce sound up to 45%, 0.3sones

- Simple install
- Cover included
- Replaces Broan and Nutone models 685, 696, 690, EC50/70, ECF50/70, ECH600



S97009745 (F684N, 684, 676) Bath Fan Motor Assembly, Fits Broan 684N and 676

#### BREAN ventan



S97006222 Stack: 7/8

RPM: 2000 Amps: 1.72 Rotation: CW Speed: 1 Shaft: 1/4" x 2-5/8" Volts: 120 Mounting: Bracket

With 2 Prong Plug Broan motor and blower assm. (161/162)

BLADE - 30020079







S97017705

Bath Fan Motor Assembly, Fits Broan 750

#### BREAN





S97015159

Bath Fan Motor Assembly. Fits Broan DX90, 671

#### BREAN

BLADE - 99020014

"D" Shaff

v=0. 82583 (30080058) Diameter 3.3" HP: 1/100 Stack: 2-1/2" RPM: 1550

Amps: 0.55 Rotation: CCW Speed: 1 Shaft: 5/16" x 1-3/4" Volts: 120 Bearing: Sleeve

Mounting: Hub Mount With Wire Harness Plug

#### BREAN

ver\*ne

R3-R322 (30080111) Diameter 3.3" HP:1/60 RPM: 1550 Rotation: CW Speed: 1 Shaft: 1/4" x 1.3" Volts: 115

With cord & plug

Exhaust Fan Replacement Motor Fits Broan 676, 684N, 712, 721 & 722 Fans. Replaces Broan # 30080111 & 30080112

#### BREAN





S99080180

Frame Type: C Frame Speed: 1 Volts: 120 Mounting: Back Studs With 2 Prong Plug Use with 509

#### BREAN



S97016778

Frame Type: C Frame Stack: 1-3/8" Amps: 1.5 Speed: 1 Shaft: .2178" x 1-1/4" Volts: 120 Mounting: Back Studs

With 2 Prong Plug Use with Broan 503A, 503B, 505A & 505B



T1-R601

Frame Type: C Frame HP: 1/80 RPM: 3000 Rotation: CW Speed: 1 Shaft: 1/4" x 2.2" Volts: 115 With cord & plug Replaces some Broan Fam Motors

Fits Broan 161 & 162 Series Fans Replaces Broan #30080007

#### BREAN





S99080448 Broan Bath Fan Motor. Fits Broan S80U

#### BREAN



BLADE 99020014 - CCW 99020015 - CW

"D" Shaft

## S99080151

(30080059/60) Use with 362 Broan Fans Double Shaft With Wire Harness Plug

#### BREAN





O6-R260

Diameter 3.3" HP: 1/90 RPM: 1550 Rotation: CCW Speed: 1

Shaft: 2/16" x 1.10" Volts: 115

With cord & plug
Also Replaces Reversomatic # 013012. Works with B60 Reversomatic Fans

#### BREAN



T1-R604 Frame Type: C Frame HP: 1/85

RPM: 2700 Rotation: CW Speed: 1

Shaft: 0.181" x 1.2" Volts: 115 With cord & plug

Exhaust Fan Replacement Motor Also replaces some Nutone Exhaust Fan motors & Chromalox heater motors

#### NuTone



696NCB (ECF50) 50 CFM, 7" X 8", no housing. Includes Motor Grill Fan Blade & Bracket. Use for 696 Nutone Fans

#### NuTone



Frame Type: C Frame RPM: 3000

Speed: 1 Rotation: CCW Shaft: 7/32" x 2-3/8" Volts: 120

Replaces Nutone K5895 Motor & Motor Kit K5894. Models 65894K, 9415FC & 9415WHC Exhaust Fans. Includes: Motor, Fan Blade, Mounting Bracket & Plug.

### NuTone



Speed: 1 Amps. .8 Rotation: CCW Volts: 120v With 2 Prong Plug
Use with QT110, QT100L & QT100FL
Will also work on QT80 & QT90 Upgrading them to 110CFM. Includes: Motor, Blower Wheel & Mounting Plate.

T1-R3100

Exhaust Fan Motor Diameter or Frame Type: C Frame HP: 1/130 RPM: 3000 Rotation: CW Opposite Shaft End. Speed: 1 Shaft: 7/32" x 1.7"

241



With cord, plug & Fan Blade



O6-R209

Diameter 3.3' HP: 1/4" RPM: 1550 Rotation: CW Speed: 1 Shaft: 1/4" x 1.5" Volts: 115 With cord & plug

Replaces Emerson/Broan/Nutone/Miami Carey



Order by

<u>4pm for</u> <u>24-48hr shipping</u>

to almost anywhere in Canada!



O6-R203

Diameter 3.3" HP: 1/70 RPM: 1550 Rotation CCW Speed 1 Shaft: 1/4 Threaded Volts: 115 With cord & plug

COMMENDATION OF THE PROPERTY O

#### NuTone

R3-R355 (81918, 22 Diameter 3.3' HP: 1/15 Volts/Hz: 115v Amps:2.20 RPM: 1550 Speed: 1

Rotation: CW
Shaft: 5/16" Dia. x 1.9 "L Body Length/Stack: 3.11" Motor Type: Shaded Pole Bearing: Sleeve Enclosure: Open

Mounting: Hex Hub Wiring: Leads

#### NuTone

O6-R222 Diameter 3.3 HP: 1/75 Volts/Hz: 115v Amps:0.72

RPM: 1600 Speed: 1 Rotation: CCW

Shaft: 1/4" Dia. x 2.3 "L Body Length/Stack: 2.09' Motor Type: Shaded Pole Bearing: Sleeve Enclosure: Totally Enclosed Mounting: Stud Wiring: 2 Prong Plug Nutone/Leigh/Can-arm

#### NuTone

R3-R315 Diameter 3.3" Dia. HP: 1/90 Volts/Hz: 115v Amps: 0.53 RPM: 1550 Speed: 1
Rotation: CCW
Shaft: 1/4" Dia. x 1.3 "L
Body Length/Stack: 2.09"
Motor Type: Shaded Pole
Bearing: Sleeve

Enclosure: Open Mounting: Hex Hub Wiring: 2 Prong Plug Nutone/Leigh/Can-arm



#### NuTone

R3-R311 Diameter 3.3" HP: 1/100 RPM: 1550 Voltage:115 AMPS: 0.47 Speed: 1 Rotation: CW Motor Type: Shaded Pole Enclosure: Open Enclosure: Open Body: 2.09" Frame: 3.3" Dia Shaft: 1.2" x 1/4" Bearing: Sleeve Mounting:Hex Hub Wiring: 2 Prong Plug/Leads

#### NuTone

O6-R506 (80725) Diameter 3.3 HP: 1/240

Volts/Hz: 115v Amps:0.43 RPM: 1400 Speed: 1 Rotation: CW Shaft: 1/4" Dia. x 2.0 "I Body Length/Stack: 1.90' Bearing: Sleeve Enclosure: Totally Enclosed Mounting: Stud Wiring: 2 Prong Plug

NuTone



R7-RB11

Exhaust Fan Motor Diameter or Frame Type: C Frame HP: 1/130 RPM: 3000 Rotation: CW Speed: 1 Shaft: 7/32" x 1.7" Volts: 115 With cord, plug, bracket & Fan Blade

#### NuTone

O6-R201 Diameter: 2.3" HP: 1/50 Volts/Hz: 115v Amps: 0.85 RPM: 1550 Speed: 1

Rotation: CW opposite shaft end Shaft: 1/4" Dia. x 2.3 "L Body Length/Stack: 2.25" Motor Type: Shaded Pole Bearing: Sleeve Enclosure: Totally Enclosed Mounting: Stud Wiring: Leads
Electrohome NuTone



R3-R305 (80695) Diameter 3 HP: 1/60 RPM: 2800 Rotation: CW Speed: 1

Shaft: 1/4" x 1.5" Volts: 115 With cord & plug



🖸 Air King

Due to some corporate restructuring, many AirKing Parts are no longer available

and many are only while quantities last. Our team is working hard on finding suitable replacements during this transition. If you have any questions, please don't hesitate to contact us.

🖸 Air King



#### T1-R603

Air King Motor Fan Part Frame Type: C HP: 1/125 RPM: 3000 Rotation: CW Speed: 1 Shaft: 7/32" x 2.7" With cord & plug

#### T1-R610

Frame Type: Skeleton HP: 1/60 Volts/Hz: 120v Amps:0.75-1.0 RPM: 2400 Speed: 2 Rotation: CW Shaft: 7/32" Dia. x 1.2 "L Body Length/Stack: 0.90" Motor Type: Shaded Pole Bearing: Sleeve Enclosure: Open Mounting: Studs



T1-R613 AirKing Fan Part Frame Type: C HP: 1/100

Volts/Hz: 115v Amps:0.55 RPM: 1600 Speed: 1 Rotation: CW Shaft: 7/32" Dia. x 2.5 "L Body Length/Stack: 0.65" Motor Type: Shaded Pole Bearing: Sleeve Enclosure: Open Mounting: Stud Wiring: 2 Prong Plug



🖸 Air King

Universal



T1-R670 115V T1-R3670 115/230V

Universal C Frame Motor Kit with 2 blades, hdw and 2 prong plug. Fits all "C" Frame and 3 1/2" Round Style motors. Applications: Refrigeration, Exhaust Fans, Ventilator Fans, Range Hoods, Electric Unit Heaters, Forced Air Heaters etc. T1-R670: 1/125HP, 115V, 0.5A, .65" stack, 3000RPM, CCW, 3/16" x 1.3" shaft R3670: 1/150HP, 115/230V, 0.45/0.25A, .65" stack, 3000RPM, CCW, 3/16" x 1.475" shaft

#### **NOTE:** mounts from rear

T1-R3550 Frame Type: C HP: 1/115 Volts/Hz: 115v Amps:0.60 RPM: 3000 Speed: 1

Speed: 1
Rotation: CW
Shaft: 7/32" Dia. x 1.7 "L
Body Length/Stack: 0.55"
Motor Type: Shaded Pole
Bearing: Sleeve
Enclosure: Open
Mounting: Rear Studs
Wiring: 2 Prong Plug



### **NOTE:** mounts from front

T1-R3549 Frame Type: C HP: 1/115 Volts/Hz: 115v Amps:0.60 RPM: 3000 Speed: 1



Speed: 1 Rotation: CW Shaft: 7/32" Dia. x 1.7 "L Body Length/Stack: 0.55" Motor Type: Shaded Pole Bearing: Sleeve Enclosure: Open Mounting: Front Studs Wiring: 2 Prong Plug

HVAC





## fan . heater . motors . kits



O6-R206 Miami Carey/ Air King/BD/Waite Diameter 3.3" HP: 1/80 RPM: 1550

Rotation: CW Speed: 2 Shaft: 1/4" x 1.5" Volts: 115 With wire harness plug



## 013070

RI150, 200 + 250, RH4000, TLD200



TL-240 General Purpose Rangehood and Dryer Exhaust Fans. Self cleaning, quiet continuous operation, includes motor, bracket and wheel.





4191 QCF-110 / 1200 RPM / 0.3 Amps / 27W / 100CFM 4166 QCF-125 / 1050 RPM / 0.6 Amps / 1/90 HP

High performance and quiet operation. Includes motor, bracket and wheel

#### REVERSOMATIC



4143 Reversomatic R7-RB30 Alltemp

Blower Motor Kit, includes motor, bracket and wheel. Reversomatic DK260. (R2603 Motor Only)





4105 (B-100) 4107 (QB100S) 4109 (#QK-100, K-100) BK100MBB (#BK-100)

4099 (#B-60) **QB80MBG** (QB80)

Reversomatic XL series replacement blower kits. Includes motor, bracket and fan blade.





#### 013041

Reversomatic motor. Use with DK260, PW200, PWS200 & PWS-200PS Reversomatic Fans CFM: 268 RPM: 1550 Amps: 1.15 Wiring: 2 Prong Plug HP: 1/35

#### O1-R408 Rotom Motor

Diameter 3.3" HP: 1/60 Volts/Hz: 115v Amps: 0..72 RPM: 1550 Speed: 2 Rotation: CCW Shaft: 1/4" Dia. x 1.6 "L & 1/4" Dia. x 1 6 "I Body Length/Stack: 2.25" Motor Type: Shaded Pole Bearing: Sleeve Enclosure: Open Mounting: Stud



#### R7-RB25

Rotom Reversomatic replacement motor. Replaces 4109 to fit K100 XL series



#### O6-R266 Reversomatic motor. (BK100)

Diameter 3.3' HP: 1/20 RPM: 1550 Rotation: CCW Speed: 1 Shaft: 5/16" 1.4" Volts: 115 Mounting: Back Studs With cord & plug



R7-RB20

R7-RB20 Reversomatic motor kit. Incl bracket & wheel (EB45/EB50) Frame Type: Skeliton HP: 1/85 Volts/Hz: 115v Amps: 0.76 RPM: 1550 Speed: 1 Rotation: CW Shaft: 7/32" Dia. x 1.9 "L Body Length/Stack: 3.25"

Motor Type: Shaded Pole Bearing: Sleeve Enclosure: Open Mounting: Bracket Wiring: 2 Prong Plug

#### Wiring: Leads REVERSOMATIC

#### 013011

Reversomatic B-100 motor Replacement Option for 013011 Reversomatic Motor (can be replaced with 4105 Motor, Fan Blade & Bracket Assembly) RPM: 1400 HP: 1/15 Rotation: CCW CFM: 100 Volts: 115 Shaft: 5/16" x 1-1/2" Wiring: 2 Prong Plug





Reversomatic motor. Use with CF375, CF425, DB300, DBP300, GBP400, PWS300 & SMP300 Reversomatic Fans CFM: 300 RPM: 1550 Amps: 1.20 Wiring: 2 Prong Plug



Amps:0.80 RPM: 1550 Speed: 1
Rotation: CW
Shaft: 1/4" Dia. x 1-.5 "L
Body Length/Stack: 2.10"
Motor Type: Shaded Pole
Bearing: Sleeve
Enclosure: Totally Enclosed
Mounting: Stud
Wiring: 2 Prong Plug
Miami-Carey/Air King Speed: 1



motor (DB200) Diameter 4.1" HP: 1/23 RPM: 1550 Rotation: CW Speed: 1 Shaft: 1/2" x 2.2" Volts: 115 With cord & plug

#### REVERSOMATIC



#### 014028

Revarsomatic Exhaust Fan Capacitor, 8MF. Use with TL240, TL240ES, TLD200, TLD200ES, TLD200ES, TLD200L, TLD200PS, TLD300 & TLD300L Reversomatic Exhaust Fans.

#### Insert Heater Motors



### XR190-2B15-11

O6-R213 Trane, Lincoln.

HP: 1/25 RPM: 1550

Rotation: CCW Speed: 1 Shaft: 5/16" x 1.7" Volts: 115

Universal fan and motor assembly, fits Reversomatic and Aeroflo

Chromalox insert heater motor. Diameter 3.3"



#### T1-R684

#### T1-R611

Rotation: CW Speed: 1 Shaft: 0.181" x 1.7" Volts: 115 With cord & plug



Mr. Whisper/Nuvent HP: 1/70 Volts/Hz: 115v Amps:0.80 RPM: 3000 Speed: 1 Rotation: CCW Shaft: 7/32" Dia. x 2.10 "L Body Length/Stack: 0.875" Motor Type: Shaded Pole Bearing: Sleeve Mounting: Stud Wiring: 2 Prong Plug



O6-R210 Diameter 3.3" HP: 1/50 RPM: 1500 Rotation: CCW Shaft: 1.5" x 1/4" Volts: 230



Chromalox insert heater motor. HP: 1/285 RPM: 1900 Rotation: CCW Shaft: 1" x .181" Volts: 208/230



## T1-R617 Dimplex, Westcan,









## covers . blades

Don't see the part you are looking for? Visit amresupply.com for 100's in-stock fan parts!

## 🖸 Air\_King



#### 5S1201008

AirKing Fan Part Grill assembly for models BFQ/AS50/BF50/60/75, 10" x 9-1/2"

#### REVERSOMATIC



014190 10 X 10 (EB) 014191 12 X 12 (EB)

Reversomatic Fan cover, high impact plastic, white

#### BREAN



Broan 9-1/2" X 9-1/2". Grill comes with springs. Fits F650/F675

BREAN



#### S97013576

Broan Grill assembly deluxe, for models 676/684/DX90/DX110, 11-1/4" x 10-3/4"

#### NuTone



#### S97017607

BREAN

Nutone 10-1/4" X 10-1/2"

#### NuTone



S13178018

Nutone 8-5/8" X 10-1/2", Aluminium grill

## REVERSOMATIC



No Springs

K100F Hole mount 11-1/8" x 11-1/8"

Spring loaded (QB80/QB100S/K100/QK100/BB100/BK100.) Painted aluminium white, fits Reversomatic XL Fan Series, with clips

011104 No Hole 11-1/8" X 11-1/8" 4064 No Hole 10" X 10-1/2" 011184 No Hole 13" X 13"

Grill comes with springs



## S97009281

Broan bath fan grill w/clips S50U/S800/S110U/S90H/SL30H, 11-1/2" x 11-1/2

#### NuTone

13173000

BREAN

nut



Nutone bath fan chrome grill, threaded

NuTone<sup>®</sup>

20310000 Nutone bath fan blower wheel 1/4" shaft, 1-1/4"H X 5-1/4"Dia

30110246

Broan/Nutone bath fan grill w/clips EC50/EC70/693C/696NC/695C/VS-BP50M, 9-5/8" X 8-5/8"

#### BREAN



Fits "D" Shaft

## S99020144 Broan blower wheel, model 161

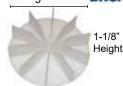


99020166

244

Broan blade model 502/4/8/10 incl B

#### BREAN



99110446 Broan blade models 675/741BR/741WH/741SN

7-1/2

5"D X 1-1/8"H

S99020165

Broan blade

model 503/5/9/11 incl B

#### Fits "D" Shaft

Fits "D" Shaft

30020086 Broan blade 4-1/2" Wide x 1-1/8" High models 650/660/678N, 678N-FL

#### NuTone



Fits "D" Shaft

NuTone blower wheel model 671R/672R/QT80/90/QT110 2" x 6" Dia.

## NuTone



Fits "D" Shaft 93-A7100

NuTone blade 4-1/2" Wide x 1-1/8" High models 663LCN/667NC



S97009755 (99110842) Broan blade plastic models 676/684N/712, 721/722 5-3/8"D X 2-1/2"H



## Baseboard Heaters

## wall mount . thermostat . condenser motors

₫ king

#### **Wall Mount Baseboard**

## Model K

Electric Baseboard Heaters. Quiet running, back wire design, built-in cable clamps, crushproof element, baked enamel finish, soft contoured covers, bright white, 6-3/4"H x 3-1/8"D

120V		
Part #	Watt	Size
2K1205BW	500	27"
3K1207BW	750	36"
4K1210BW	1000	48"
5K1212BW	1250	60"
6K1215BW	1500	72"





#### **KP1210** 48"

King Electric portable baseboard heater

- 1000W, 120v, 8.3A
- Built-in thermostat
- Safety features
- 6ft cord and plug
- 3-1/8"W x 7-1/4"H x 48"L





Thermostats

**BKT1BW-TP** 

BKT2BW-TP

**BKT1BW** 

**BKT2BW** 





BKT1BW-TP

ATMOS1-B 1 Pole 120-240V ATMOS2-2 2 Pole 240V

King Electric Atmos Bluetooth Programmable Thermostat. For baseboard, fan forced and radiant electric heaters, 30-60ft bluetooth range, saves up to 28%, 5-32°C

ATMOZ1-240-WIFI 1 Pole 240V ATMOZ2-240-WIFI

2 Pole 240V

₫ king

King Electric Atmoz WiFi Programmable Thermostat. For baseboard, fan forced and radiant electric heaters, saves up to 28%, 5-32°C, Atmoz smart App, full Wifi use.

#### ₫ king

TKIT-1 1 Pole TKIT-2BW 2 Pole King Electric wall heater

- and baseboard thermostat. - 45°F to 80°F (7°C - 27°C)
- 120/208/240V
- 25 Amps Max
- Use with King PAW, PZ, W and baseboard series

Unique Pic-a-watt element allows 7 wattage configurations



24 Month

PAW1215-W 120V, 250-1500W PAW2422-W 240V. 500-2250W

King Electric Wall Heater.

Whisper Quiet 65CFM Fan, C-frame motor w/ squirrel cage blower. Bright white, 20ga powder coated. See TKIT-1,2 for thermostat options. 13-1/2"W x 7-1/2"H (grill size)



Unique Pic-a-watt element allows 7 wattage configurations

SL1215-W 120V. 250-1500W

**SL2422-W** 240W, 500-2250W

King Electric Surface Mount Wall Heater.

BKT1BW

Poles

Single

Double

Single (Tamper proof)

Double (Tamper proof)

Electric Baseboard Thermostat. 120V/208/240V/277,

Bright White, No positive on or off, 45F to 80F range,

22Amp. Note: By removing faceplate these thermo-

stats will fit some other brands of baseboard heaters

- Whisper Quiet 65CFM Fan, C-frame motor w/squirrel cage blower
- Multiple watts Pic-a-watt element w/7 config.
- Bright white, 20ga powder coated
- See SLT-1, 2 for thermostat options
- 13-5/8"W x 10-3/8"H x 4"D



#### Condenser Fan Motors

D917 1/6 HP CF-3732 1/4 HP CF-3733 1/3 HP CF-3734 1/2 HP

CF-3735 3/4 HP

Condenser Fan Motors, 5.5" single shaft, 208/230V totally enclosed ball bearing

## 5.0" MultiFit Condenser Fan Motors

#### Included

- Durable collar studs with 5/8" extension, 8-32 threads motor.
- · Extra mounting nuts with locking feature
- · Easy-to-install plugs

M4-R2723 1/4, 1/5, 1/6

Volts: 208/230 - Rot. REV - Shaft 1/2" x 3" Part# HP Amps RPM Type M4-R2722 1/8, 1/10, 1/12 0.9 1/1075 5/370



Part# CFM A Dim **RFC300** 6.75" 66-RFC400 400 8.25" 66-RFC600 600 9 0" Heating/AC Fan Coil Blower. Motor not included.

1/1075





**Body** 

4.0"

7.5/370 4.5"



Part# 1/10HP 1/2" x 10.63"

5.0" Fan coil/Air conditioning motor. 42 frame, 1075RPM, 208/230V, 3 speed, CW, open enclosure.



5.0" Fan coil/Air conditioning motor. 1050RPM, 42 frame, 115V, 5 speed, CCW, open enclosure.

## Visit amresupply.com or call for our **extensive selection of** in-stock OEM and replacement motors!



#### **UE-89**

Fan Coil/Air conditioning/PTAC Motor - 1/10, 1/20, 1/30, 1/40 & 1/70HP

- 5.0", 42Y frame
- Continuous Open Air Over
- Sleeve Bearing
- 1/2" x 10-3/16" shafts
- Automatic Protection
- 115V, 1050RPM, 60/50HZ, 5 Speed

#### **Furnace Motors**

#### **Belted Furnace**

1/3HP 1542C 1/2HP

- Reversible, automatic protection
- 1/2" x 1-7/8" shaft
- Includes 5/8" shaft adapter & key
- 115V, 1725RPM, 1 Speed







Upgrade to energy saver CS89 1/10HP

Fan Coil/Air conditioning/PTAC Brushless DC **Energy Saving Motor** 

- 5.0", 42Y frame PSC, Continuous Open Air Over
- Ball Bearing, reduced motor vibration
- 1/2" x 9.3" shafts
- Automatic Protection
- 120V. 700/900/1100RPM. 60Hz. 3Spd

UE-799 1/8HP Century **DD-029** 1/8HP Rotom **DD-030** 1/6HP Rotom Fan Coil Motor.

- 5.0", 42 frame, 1/2" x 4.3" shaft
- Reversible, Open enclosure - 115V, 1000RPM, 5 Speed
- Multi-Fit, 1/8, 1/10, 1/2HP, UE-799 also 1/15, 1/20 &
- Direct replacement for Climatec, Snyder-General, Temspec, Unilux



#### 840CV 1/4HP 841CV

Belt Drive Fan Blower Motor

- 5-5/8", 48/56 frame
- Open drip proof, resilient base
- Split Phase, Sleeve Bearing



DD-034 1/4HP 115V **DD-044** 1/4HP 208/230V **DD-035** 1/3HP 115V

DD-045 1/3HP 208/230V

DD-036 1/2HP 115V

DD-046 1/2HP 208/230V

#### Tri-Flex Mount Universal Blower Motor.

- 5-5" Dia. 48Y frame
- Sleeve bearing, (035 & 036 Ball Bearing)
- Reversible, permanent split capacitor
- 1/2" x 6" shaft, 9" & 10" bolt circle
- Automatic overload
- 115V, 1075RPM, 60HZ, 4 Speed



**Direct Drive** 

Replaces 1/3, 1/4, 1/6 1/7 HP motors



#### Multi HP Replacement

DD-1314 1/3 HP, 115V, 6.0Amps. Cap. 7.5/370, SPD/RPM: 4/1075. Dim: 4.40"

Features 48 Frame, 5.5" Dia. open enclosure. Mounting stud, strap & Base (Resilient rings), 60Hz, sleeve bearing, reversible. Permanent split capacitor. 60" coloured electrical leads. Insulation Class B and thermally protected

Multi-Fit 1/2, 1/3, 1/4, 1/5 & 1/6HP (Sleeve Bearing)

**5460** 115V **5461** 208/230V

Multi-Fit 3/4, 1/2, 1/3, 1/4, 1/5HP

(Ball Bearing) **5470** 115V

R6-R43603 208/230V

Direct Drive Blower Motor. Multi-Fit

- 5.5" Dia. 48 frame - PSC. Reversible
- Continuous Duty/Over air
- Automatic protection, 1 Phase
- 1/2" x 5" shaft (5.5" on R3-R43603)
- 1075RPM, 60HZ



R6-R42310 1/3HP

**Direct Drive Blower Motor** 

- Common Lennox replacement (100,000btu)
- 5.5" Dia, 42Y frame
- PSC, sleeve bearing, open enclosed
- 1/2" x 5.2" shaft
- 115V, 1075RPM, 4 Speed

**UE-559** 1/5HP

- **Direct Drive Blower Motor** - Common Lennox replacement (80,000btu)
- 5" Dia. 42Y frame
- Open Air Over, sleeve bearing
- 1/2" x 3-5/8" shaft
- Automatic overload, 1 Phase





Draft inducer blower motors

FB-RFB43 1/60HP Draft Inducer Blower/Flue Exhaust Motor

- 5.8" Body, 3.3" frame
- Split Phase, Sleeve Bearing - Open enclosure
- CW rotation
- 115V, 3000RPM, 0.80A, 1 Speed

Replaces Lennox G24 Mid Efficiency Residential: 43K41

- 5.8" Body, 3.3" frame Split Phase, Ball Bearing
- Open enclosure
- CW rotation

- 115V, 3400RPM, 1.80A, 1 Speed

Replaces Lennox G26 High Efficiency Series Residential: 68K21, Fasco 7021-9450





**5522ET** 1/6-1/3HP 5532ET 1/4-1/2HP **5542ET** 1/3-3/4HP

- Electronically Controlled
- Brushless Permanent Magnet Motor
- Reversible, Ball bearing
- 48 Frame (5.6" diameter)
- No Capacitor Required - Continuous Duty, Air Over
- 1/2" x 4.5" shaft, 1075 RPM's - 115/208-230v, 5 speed ranges
- **Ball Bearing**



**UH-9034** 1/6HP **UH-9035** 1/4HP

UH-9036 1/3HP Universal PSC Unit Heater Motor.

- 5.5" Dia, 48 frame
- Totally enclosed ball bearing
- 1/2" x 3.4" shaft
- Reversible, permanent split capacitor
- 115V, 1075RPM, 60Hz, 1 Speed





# capacitors . relays . contactors . controls

#### SPP5

SUPER BOOST 270 OZ. INCHES For all PSC. Single phase air-conditioning & heat pumps - 120V. Can be used on 120 Thru 288 VAC



SUPER BOOST 390 OZ. INCHES

For all PSC. Single phase air-conditioning & heat pumps, 120-130V. Can be used on 120 Thru 288



RO41 1/4-1/3hp RO81 1/8-1/6-1/5hp

Relay and Overload Combinations. Snap on bracket, winding overheating protection, can use with and without start capacitor motors, always expanding, 115V. Snap on bracket.



#### **One Pole Contactors**

- · One pole contactor with shunt
- UL cUL CE Approved
- 4 1/4" Brass Spade Terminals Per Power Conn.
- #10-32 Combination Screw Terminals
- 50/ 60 Hz SIZE: 2.39"H x 2"W x 3.29"D



HC-23024

Part #	Full Load Amps	Coil Volts 50/60		Locked Rotor Amps @240V
DP-1P30A24	30	24	40	150
DP-1P30A120	30	120	40	150
DP-1P30A240	30	208/240	40	150

#### **Two Pole Contactors**

- UL cUL CE Approved
- 30 Amp.= 4 1/4" Brass Spade Term. Per Power Conn. 4 - 1/4" Copper Spade Terminals Per Power Conn.
- 50/ 60 Hz
- Dust/Arc Cover Over Contacts (40 Amp Models & Up) SIZE: 2.5"H x 2"W x 3.29"D (approx.)


Part #	Full Load Amps	Coil Volts 50/60	Resist. Amps	Locked Rotor Amps @240V
DP-2P30A24	30	24	40	150
DP-2P30A120	30	120	40	150
DP-2P30A240	30	208/240	40	150
DP-2P40A24	40	24	50	200
DP-2P40A120	40	120	50	200
DP-2P40A240	40	208/240	50	200



## **Three Pole Contactors**

- UL cUL CE Approved
- 30 Amp.= 4 1/4" Brass Spade Term. Per Power Conn.
- 40 Amp. = 4 1/4" Copper Spade Term. Per Power Conn.
- 50/ 60 Hz
- · Dust/Arc Cover Over Contacts With Built-In Test Button SIZE: 3"H x 2.5"W x 4"D (approx.)

Part #	Full Load Amps	Coil Volts 50/60	Resistance Amps	Locked Rotor Amps @240V
DP-3P30A24	30	24	40	180
DP-3P30A120	30	120	40	180
DP-3P30A240	30	208/240	40	180
DP-3P40A24	40	24	50	240
DP-3P40A120	40	120	50	240
DP-3P40A240	40	208/240	50	240
DP-3P60A240	60	208/240	75	360



Run Capacitors Single Note: Higher Voltages May be Substituted for Lower Voltages in the Same MFD. Rating

#### SIZES MEASUREMENTS

1.31" X 2.06" Κ 1.90" X 2.80"

R 1.97" X 3.54" - 4.33" (see website)

#### Relays

#### General Purpose Fan Relays - Standard Duty

Designed for switching single or two speed fan motor, relays, solenoids, resistive loads in cooling, heating or general purpose switching applications.

- · Replace WR/ Essex/ RBM & Mars type 84 models
- Totally enclosed compact design.
- Quiet & reliable operations.
- UL & cUR (file E44211)
- SPST & SPDT models.
- · Universal mounting bracket.
- · Nominal VA Sealed: 3.5 & 4 inrush VA

Coil	Part #	Part #	Coil Resistance	Nominal
Voltage	SPST	SPDT	DC OHMS ±10%	Current MA
24	25-90290	25-90293	90	146
120	25-90291	25-90294	2,000	29
240	25-90292	25-90295	7,200	15



## Totally Enclosed Fan Relays - Heavy Duty

- Temperature Range: -20°C (-4°F) to 40°C (104°F).
- Terminals: ¼" quick-connects.

Designed for cooling, heating or general purpose switching equipment operating heavier loads.

- Replace WR/ Essex/ RBM & Mars type 184 models
- · Totally enclosed compact design.
- Quiet & reliable operations.
- · Universal mounting bracket

Coil Voltage	Part # SPDT	Part # SPNO-SPNC	Coil Resistance DC OHMS ±10%		Nominal VA Sealed	Inrush VA
24	25-90370	25-90380	77	167	4	4
120	25-90372		2,000	33	4	4
240	25-90374		7,200	17	4	4



25-90340

#### Totally Enclosed Relay - 2 Pole HVAC Switching Relays • Temperature Range: -40°C (-40°F) to 54°C (130°F).

- Intended for many applications in air conditioning, refrigeration, heating and general purpose switching.
- Replaces Honeywell, White-Rodgers/RBM & Mars (cross reference in packaging)
- · Semi-enclosed compact design.
- Quiet & reliable operations.
- · Universal mounting bracket
- · Molded terminal numbers and circuit diagram on top of relay. Terminals 1 2 3 4 5 6 (Power)

**HVAC** 

Coil Voltage	Part # DPDT	Coil Resistance DC OHMS ±10%	Nominal Current MA	Nominal VA Sealed	Inrush VA
24	25-90340	15	334	8	21.5
120	25-90341	400	66	8	21.5
240	25-90342	1415	38	8	21.5





# thermocouples . ignitors . flame sensors

#### Honeywell



#### Q3200U1004

- Universal 120Vac Hot Surface Ignitor
- Replaces over 110 ignitor models
- Next generation silicon nitride design
- Universal bracket design for improved igniter replacement
- 3 year Warranty

#### Honeywell



#### Q4100C9046

Furnace Hot Surface ignitor silicone carbide. 19-1/8" Leads

#### Honeywell



#### Q4100C9054

Furnace Hot Surface ignitor silicone carbide. 5-1/4" Leads


#### Honeywell



#### Q4100C9056

Furnace Hot Surface ignitor silicone carbide. 5-1/4" Leads





#### 768A-845

Silicone Nitride furnace ignitor. Replaces Trane B340970P01, IGN00104, X13130524010



#### 768A-815

Nitride Hot Surface Ignitor. Replaces Trane 768A-15, A341947P01 54mm ignitor element length



#### SIG101

Supco Furnace Ignitor. Replaces a variety of OEM ignitors. Silicone carbide for extra strength and durability. Easy installation.



41-412 Carbide (Standard)

Furnace Hot Surface Ignitor. 5-1/4" lead. Popular on Goodman furnaces as well as others



#### 768A-844

Nitride Hot Surface Ignitor. Replacement for Lennox 41K5601, Rheem 62-24134-02



#### 903758

Nordyne 903758 Hot Surface Furnace Ignitor. Use with G3, G4, G5, G67 M2 Units. Replaces 632-363.



#### LH33ZG001

Carrier /Bryant style furnace ignitor.



#### Q3400A1024

Honeywell Ignitor Flame Rod Assembly. 30" lead wire.



Lennox Furnace Ignitor.



**Flame Sensors** 

Lennox flame sensor.



#### 52W29

Lennox 52W29 Flame Sensor. Replaces 31L71, 31L7101 & LB-74940A



## PFS014

Carrier replacement flame sensor (Flame rod). For use with Q4100C9056 ignitor



Carrier style replacement flame sensor. Replaces LH33WZ511. Can be used with 41-409 ignitor.



Carrier Flame Sensor Rod.



## 0130F00010

Goodman style flame sensor.



Replaces Lennox 18G89 Flame

## **Thermocouples** Honeywell







ROBERTSHAW	HONEYWELL	
1980-818	Q340A1066	18
1980-824	Q340A1074	24
1980-830	Q340A1082	30
1980-836	Q340A1090	36
1980-848	Q340A1108	48
1980-860		60
1000 072		70

Easy install, long life, universal adapter & push-in clip, bottom-lock design for easy bottom install. Thermopile with 750mV millivolt output.

#### Thermopi<u>les</u>







PART#	BRAND	LEN.	END		
G01A-132	WHITE RODGERS	35"	В		
Q313A1402	HONEYWELL	35"	В		
1950-001	ROBERTSHAW	36"	В		
1951-536	ROBERTSHAW	36"	Α		
Thermonile with 750m\/ millivolt output					

## Honeywell



#### Q313U3000

Universal thermopile. 35" leads with attaching nut, push-in clip, PG9 adapter. 750mV millivolt output.



248

1000's of exact and replacement furnace parts in Stock! www.amresupply.com/HVAC>Furnace Repair Parts

## Visit amresupply.com for our **extensive selection of** in-stock controls and modules!

#### **Controls**

#### Honeywell



#### ST9120U1011

Honeywell Universal Electronic Fan Control Easy install, replaces 25 existing controls, integrated control of blower and circulation fan. See web for full crossover list.

#### Honeywell



#### S9200U1000

Honeywell Universal Integrated Furnace Control. Includes complete set of wiring harness for universal install. Replaces over 140 controls from most manufacturers. See web for crossover

## White Rodgers



#### 50A65-843

White Rodgers Universal Nitride Ignition Module. Module will replace all of the 50A65-XXX series that have been manufactured by White-Rodgers. See web for extensive cross over list.

## Rodgers



#### 50A55-843

White Rodgers Universal Hot Surface Ignition Module for Silicon Carbide Ignition. Module will replace most of the 50A5X-XXX integrated ignition carbide modules for most OEM applications. See web for extensive crossover list.

#### Replaces over 100 Honeywell and competitive products



Part#	Ignition System	Flame Sensor	Ignition Sequence	Ignition Trial Time	Between Trial Time	Pre-Purge	Flame Failure
S8910U3000	Line Volt Surface	1 or 2 Rods	Р	4 or 7 sec Field Selec.	96 sec 3 Trial	32 Sec.	1.5 Sec.

Universal Hot Surface Ignition Module. Easy field replacement for most hot surface ignition modules. Single-rod or dual-rod systems. LED diagnostics and field-adj ignition timings. Natural or LP gas. All adaptation acc. incl.

#### Honeywell Honeywell



L4064B2228 L4064B2236

L4064B2210 11-1/2"

Honeywell Fan and Limit Controller with 125F fan on and 100 F fan off stops, 200 F high limit. For control of high limit and fan motor in all types of forced air heating systems. With manual fan switch for

#### Replaces over 300 Honeywell and competitive products



Replaces over 300 Honeywell and competitive products				Hon	eywell		
Part#	Ignition	Flame	Ignition	Ignition	Between	Pre-Purge	Flame
	System	Sensor	Sequence	Trial Time	Trial Time		Failure
S8610U3009	Intermit.	1 or 2	С	15 or 90 sec	5 min	0 or 32	2.0 Sec.
	Pilot	Rods		Field Selec.	Delay	Sec.	

Universal Intermittent Pilot Ignition Module. Easy field replacement for most intermittent pilot modules. Single-rod or dual-rod systems. LED diagnostics helps direct service effort. Field-selectable pre-purge and ignition trial timings. LED flame strength indicator. Integral damper conn.

#### Transformers



## Honeywell

AT72D1725 40VA **Traditional Transformers** 

This Transformer is 120V primary to 24V secondary voltages. Comes with multi mount, foot, plate or knockout



#### S82A-310 20VA

S84A-310 40VA - w/mount. plate **Enclosed Transformers** 

Transformers are 120V primary to 24V secondary voltages. 7-10" leads and screw type terminals

#### Aluminium BLOWER PULLEYS BORE DIAM.

overrides



	DO: \L	D17-1111
67-650	3/4"	5"
67-660	3/4"	6"
67-670	3/4"	7"
67-680	3/4"	8"
67-690	3/4"	9"
67-610	3/4"	10"
67-612	3/4"	12"

PART#

## Sheaves

CAST IRON

MP-MVL25X1/2

MP-MVL25X5/8

MP-MVL30X5/8

MP-MVL30X1/2

MP-MVL34X1/2

MP-MVL34X5/8

MP-MVL40X1/2

MP-MVL40X5/8

MP-MVL44X1/2

MP-MVL44X5/8

67-82400 1"

Cast iron, all sheaves are fitted with hollow head set screw. Any standard single groove sheave can be used as a companion sheave. Accurately machined and balas a companion sheave. Acc anced. For 3L, 4L & 5L belts

O.D.

2.5

2.5"

2.87

2.87

3.15

3.15

3.75

3.75

4.15

4.15

ALUM.

PART#

67-4325

67-5325

67-4350

67-5350

67-4375

67-5375

67-4400

67-5400

O.D.

3-1/4'

3-1/4"

3-1/2"

3-1/2"

3-3/4

3-3/4'



IVL44-5/8

**BORE** 

1/2"

5/8"

1/2

5/8"

1/2

5/8

1/2

5/8

67-4350

ALL 67-SERIES ARE CAST Aluminium & ARE MANUFACTURED TO O.E.M. SPECI FICATIONS

#### **Ball Bearings**



Bearings complete with collar. Part # OD Replaces **67-4336-2** 3/4"

1 13/16 (2) Bearings & (2) Collars 67-4346-1 1" 2 1/4'





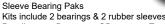


#### **BLOWER SHAFTS**

Slabbed on pulley end, Rust protected PART# DIAMETER LENGTH 67-62000 3/4" 20'

Note: For shorter lengths, simply cut off non-slabbed end of shaft

24"



Part #	Bore	OD	Type	Replaces
67-4036-2	3/4"	1 25/32"	Oil	Delhi
67-4135-2	5/8"	1 7/8"	Sealed	Lau
67-4136-2	3/4"	1 13/16"	Sealed	Delhi
67-4137-2	3/4"	1 13/16"	Sealed	Lau & Lenne
67-4138-2	3/4"	1 7/8"	Sealed	Torin
67-4147-2	1"	2 1/2"	Sealed	Lau & Lenne
67-4148-2	1"	2 1/2"	Sealed	Torin

# sequencers . switches . tubing . gas valves

#### **Gas Valves**

**VR8200H1236** 1/2" x 1/2" Slow Opening **VR8200A2322** 1/2" x 1/2" Standard

Honeywell 24VAC standing pilot gas valve.

- 0F to 175F, 60 Hz
- Single Stage
- Natural to LP conversion kit incl
- 3.5in. wc

Honeywell

#### Check website for complete selection of gas valves!



VR8245M2530 1/2" x 1/2" VR8345M4302 3/4" x 3/4"

VR8345Q4563 3/4" x 3/4"

Honeywell universal electronic 24VAC intermittent pilot gas valve

-40F to 175F, 50/60 Hz - Natural to LP conversion kit incl - 3.5 in. wc (1.7 in.wc in low for 2 stage)

# Honeywell

### **Heat Sequencers**

**24A34** Series White Rodgers Electric Heat Sequencers Direct replacement for most fan/heat sequencing functions.

- Replaces Honeywell, MARS, TOD, GEMLINE etc...
- 24V Input control
- Multi-poise mounting
- Double quick connect terminals for combo loads
- Any contacts (except M1/M2) can be used as auxiliary

#### ELECTRICAL RATINGS - SINGLE LOAD CONTACT RATINGS (ALL MODELS)

	Resistive (No	Resistive (Non-Inductive)		Motor Ratings (Inductive)		
VAC	Watts	Amps	Full Load	Locked Rotor	Pilot Duty	
120	3000	25.0	14.0A	72.0A	125 VA	
240	6000	25.0	7.0A	42.0A	125 VA	
480	6000	12.5	_		480 VA	

Model				Т	imings –	ON			Tin	nings – C	)FF	
Number	Timings	Switches	M1-M2	M3-M4	M5-M6	M7-M8	M9-M10	M1-M2	M3-M4	M5-M6	M7-M8	M9-M10
24A34-21	1	1	1-20	-	-	-	-	1-50	-	-	-	-
24A34-22	1	1	15-45	-	-	-	-	1-30	-	-	-	-
24A34-23	1	1	25-55	-	-	-	-	15-45	-	-	-	-
24A34-24	1	1	30-75	_	-	-	-	1-40	-	-	-	-
24A34-25	1	1	40-90	_	-	-	-	1-30	-	-	-	-
24A34-26	2	2	1-20	30-90	-	-	-	40-90	1-30	-	-	-
24A34-27	2	2	1-160	1-160	-	-	-	1-160	1-160	-	-	-
24A34-28 @	2	2	1-160	1-160	-	-	-	1-160	1-160	-	-	-
24A34-29	1	1	15-35	_	-	-	-	25-55	_	-	_	-
24A34-36	2	2	1-20	30-45	-	-	-	45-110	1-30	-	-	-
24A34-37	1	1	1-110	_	_	-	-	1-110	-	-	_	-

# Pneumatic Tubing & Fittings SIEMENS




Fig.	Code#	Part#	Description	Tube Size
Α	001-578	F-1000-323	Barb Plug	1/4" & 5/32"
Α		F-1000-396	Barb Plug 10/pkg	1/4" & 5/32"
Α	001-573	F-1000-241	Barb Plug	3/8"
В	001-574	F-300-30	Barb Union Reducer	1/4" x 5/32"
В	001-575	F-300-35	Barb Union	5/32"
В	001-552	F-300-26	Barb Union	1/4"
В	001-556	F-300-21	Barb Union	1/4" X 3/8"
В	001-565	F-300-27	Barb Union	3/8"
С	001-571	22CA-4-4	Barb X Compression Union	1/4" x 1/4"
D		F-700-80	Barb Adapter Tee	1/4" x 1/8"
E	001-576	F-700-83	Union Tee	5/32"
E	001-554	F-700-73	Union Tee	1/4"
E	001-548	F-700-84	Union Tee	1/4" x 1/4" x 5/32"
F	001-549	F-500-45	Elbow	5/32"
F	001-569	F-500-39	Elbow	1/4"

#### **Air Switches**



#### AS-NS2-0000-03

Universal Air Switch. Diaphragm snap switch design. Can be actuated by pressure or vacuum flow or differential, Can be applied to a variety of residential and light commercial HVAC applications Includes

- Solenoid
- Variety of Fittings & mounting hardware
- Variety of orifices, springs and install tools
- Adjustable switch





#### 2374-510

Robertshaw Universal Air Pressure Sensing Switch. Can be actuated by negative or positive air flow or differential, Can be applied to a variety of residential and light commercial HVAC applications.

- Air Pressure Sensing Switch- Calibration Springs (5 options)- Orfice Flows (4 Options)- Mounting Brackets (2 Options)- Calibration Tool (Hex Wrench)



#### 2374-500

Robertshaw Dual Purpose Air Switch. Responds to Positive, Negative or Differential Air Pressure. c/w 1/4"OD x 6" flex tubing, nuts and ferrules. Enclosed diaphragm.



## thermostats . controls . parts

#### **Thermostat**

Wide Range - Adjustable Differential - Aqua-stats							
Part#	Switch	Range	Diff.				
A19ABC-4C	SPDT	50 - 130°F	3-14°F				

10 -55°C

-34 - 38°C

A19ABC-24C SPDT -30 - 100°F 3 -12°F -34 - 38°C 1.7 - 6.7°C **A19ABC-36C** SPDT -30 - 100°F 3 -12°F -34 - 38°C 1.7 - 6.7°C 3 -12°F **A19ABA-40C** SPST -30 - 100°F

Bulb Adjuster

3/8"X5" bulb Knob

8' Capillary Tube

3/8"X4" bulb Convertible

C 8' Capillary Tube

3/8"X4" bulb Convertible

C 20' Capillary Tube

3/8"X4" bulb Convertible

6' Capillary Tube

Adjuster Electrical Ratings
Knob 16A/120-8A/240

Convertible 16A/120-8A/240

Screwdriver Slot

10,4120 0,4210

16A/120-8A/240

16A/120-8A/240



Fixed Differential - Aqua-stats

Part# Switch Range Diff. Bulb Adjuster **Electrical Ratings** A19AAF-12C SPDT 25 - 225°F 3.5°F 3/8"X3" bulb Screwdriver 6A/120-3A/240 -4 - 107°C 1.9°C 10' Capillary Tube Slot

1.9 - 8°C

1.7 - 6.7°C

**Manual Reset** Part# Switch Range Diff. Bulb Adjuster **Electrical Ratings A19ACA-14C** SPDT -30 - 100°F Manual 3/8"X4" bulb Screwdriver 16A/120-8A/240 -34 - 38°C Reset 8' Capillary Tube Slot **A19ACA-15C** SPDT -30 - 100°F Manual 3/8"X4" bulb Screwdriver 16A/120-8A/240 -34 - 38°C 10' Capillary Tube Slot Reset

**High Temperature** Diff. Part# Switch Range Bulb Adjuster **Electrical Ratings** A19AAC-9C **SPDT** 100 - 240°F 5°F 3/8"X3 7/8" bulb Screwdriver 16A/120-8A/240 2.8°C -34 - 38°C 8' Capillary Slot

B R

Action on increase of temperature

Bulb Well part# WEL14A-602R - For A19AAF-12C/A19ACA-14C/A19AAC-9C

**Coiled Bulb** 

Part# Switch Diff. Bulb **Adjuster Electrical Ratings** Range A19BBC-2C SPDT -30 - 100°F 3 - 12°F 1 3/8" x 2 1/4" Convertible 16A/120-8A/240 -34 - 38°C 1.7 - 7°C Coiled

Wide range temperature control with air coil sensing element. Wide range temperature, NEMA 1 enclosure.

Applications: Return air or space temperature sensing



A421ABC-02C

Electronic Temperature Controls - Single Stage A421 Series - Aqua-stats

 Part#
 Switch A421ABC-02C
 Range SPDT
 Diff. -40 - 212°F (-40 - 100°C)
 Cable -5°F/3°C
 Cable 2"probe For SpDT
 Adj. Electrical Ratings 120/240V 16A

 A421GBF-02C
 SPDT
 -40 - 212°F (-40 - 100°C)
 +-5°F/3°C
 6'6" cable 2" probe Digital 24V 50/60hz
 24V 50/60hz











exposed actuator V-3000-1.





Johnson Controls packing kit. Fits V/VB/AV/VT series valve bodies.



**V-3100-611**Johnson Controls Diaphragm. For V-3802-1 actuator.



T-4002-9008 Horz. Celsius
T-4002-201 Horz. Fahrenheit
Johnson Controls Direct Acting Heat/Cool
2-Pipe Pneumatic Thermostat. Horizontal.
Single set point. Field adjustable. High
volume. Cover and mounting bracket
sold separate.

T-4000-2139 Beige, Concealed Set Point & Temperature T-4000-2142 Beige, Visible Set Point & Temperature\* Johnson Controls Pneumatic Horizontal Thermostat Covers. \*shown





#### T-4002-124

Johnson Controls Thermostat Mounting Bracket. For T-4000 series thermostats.





T-4100-103

Universal Wallplate Adaptor Kit mounts on standard electrical wallbox and some competitors' hardware.





## thermostats, valves, tools



# SIEMENS

**Complete Thermostat Kits** 

#### Retroline Kits (Cover, Chassis, Hardware) Heating Only PART# PIPES ACTION DESCRIPTION

192-850	2	D/A	Almond, Celsius
192-851	2	R/A	Almond, Celsius
192-850W	2	D/A	White, Celsius

#### Single set point cooling thermostat


192-220 1 pipe celsius D.A. 192-222 2 pipe celsius D.A. 192-223 2 pipe celsius R.A. Dual set point heating thermostat

192-224 2-3 pipe celsius D.A.

192-226 2-3 pipe celsius D.A. w/night vent



## **Pneumatic Thermostat Parts** SIEMENS PARTS





Part#	Description	Fig.
192-868	Retrostat plastic thermo. cover, Desert Beige	Α
192-252	Plastic Thermo. cover Adjustments exposed	В
192-252W	Plastic Thermo. cover Adj. exposed white	В
192-256	Plastic Thermo. cover Adjusments not exposed	С
192-300	Universal Mounting Kit repl. competitors thermo.,	D
	Desert Beige	
192-300W	Universal Mounting Kit repl. competitors thermo.,	D
	White	
192-321	Restrictor Plate kit, enough for 10 thermostats	E



Siemens calibration tools for 180, 182, 192 and 832 thermostats.



192-633 Siemens needle probe, gauge and cover wrench



# **Don't forget** to login to see

wholesale pricing www.amresupply.com



#### 192-632 5/pk

Powers adjustment key. Opens covers and changes setpoint

**MT Pneumatic Valves** 



#### 856-055

Siemens calibration and cover screw wrench with Pocket Clip



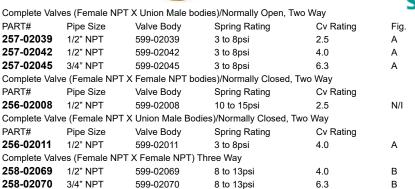
Siemens complete calibration kit for 180, 182, 192 and 832 thermostats. Includes gauge, squeeze bulb, thermometer & fittings for testing thermostats, valves and damper



Siemens Powermite Two Way/Three Way MT series Valves Normally Open, single seated pneumatic valve, straight thru or angle body construction provides

proportional control of two pipe hot water or 15 psig low pressure steam systems. Interchangeable with pneumatic or electronic actuators. Valve bodies have spring built in. There are no repair parts for the valve body, replacement only.









#### 599-01088

Pneumatic MT Series 2" valve actuator. Available separately



24-48hr shipping to almost anywhere in Canada!



# parts . conversions . tools . thermostats . valves

# Kliks

#### Convertastat Kits Honeywell

Convertastat Kits (Covers, Chassis & Hardware) One Setpoint, Celsius. Used to replace old style and competitive thermostats PIPES ACTION DESCRIPTION PART#

TP970A2234 2 D.A. TP970B2150





305965

Gauge for testing thermostats

#### **Thermostat Chassis** Honeywell

Chassis only (One Setpoint) Celsius Order cover separately

PIPÉS ACTION PART# DESCRIP. TP970A2020 D.A. Chassis only TP970B2010 R.A. Chassis only

TP973A2084 1/2 D.A. Low cap., restrictor req.



#### CCT735A

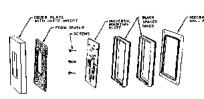
Honeywell

Honeywell Thermostat tool



# Honeywell PARTS

#### **Pneumatic Thermostat Parts**





#### 14002573-001 1/2 pipe

This universal adaptor kit is needed when replacing an older style Honeywell thermostat or a competitors thermostat with the TP970 Series thermostats. This universal adaptor is also included in the Converastat TP970 thermostat kit

#### Honeywell

14003102-001



We are a **Pneumatic Parts** Distributor for:

#### Honeywell

#### Honeywell



#### Honeywell VP525 series Pneumatic Radiator Valves

Normally Open, single seated pneumatic valve with straight thru or angle body construction provides proportional control of two pipe hot water. Easily replaceable actuator assembly, compact size, can be repacked without shutting down. Max Medium Temp. 180°C

PART#	Pipe Size	Valve Pattern	Spring Rating	Cv
				Rating
VP525C1016	1/2" NPT		3-10psi,2-5psi	2.0
VP525C1073	1/2" NPT	Integral Seats	3-10psi,2-5psi	3.0
VP525C1024	3/4" NPT		3 to 10psi	3.0
VP525C1032	3/4" NPT		3-10psi,2-5psi	5.0
*All valves are straight, male union				

# Honeywell PARTS

#### **Pneumatic Thermostat Parts**

Part#	Description	lma	
14004406-110	Thermostat Cover Satin Chrome 15-30C	D	
14004406-310	Thermostat Cover Satin Chrome 15-30C (Two windows)	D	
14004407-110	Thermostat Cover, Plastic, Beige 15-30C	D	
14004447-001**	Thermostat Black Cam Wheel (TP970A, C, TP972A*)	В	
14004447-002**	Thermostat Black Cam Wheel (TP970B,D, TP972A*)	В	
14004460-001**	Bimetal Assm., Nozzle & Throttling Plate (TP970A, TP971A, C, D TP972 - D/A Left side)	С	
14001865-001	Filter Cartridge Assm (TP9600, TP970, TP971, TP972, TP973)	Α	
14002374-004	Restrictor Block Assm. 0.005 includes 14004419-001 gasket (TP970, TP971, TP972)	Ε	
14004459-001	Scaleplate Bag Assm. 60F-90F (TP970, TP973)	F	
* Check model when replacing cam wheel on TP072A Heating/Cooling Thermostate			













(refer to service data 75-5544) Common repair parts for VP525 Valves Valve rebuild kits:

Part#	Description
14003115-001	For 1/2" 2 Cv Valves
14003116-001	For 3/4" 2 Cv Valves
14003117-001	For 3/4" 3 Cv Valves
14003118-001	For 3/4" 5 Cv Valves
14003119-001	For 1/2" 3 Cv Valves
14003299-001	For 5/8" O.D. S. Body Valves
14003300-001	For 7/8" O.D. S. Body Valves



#### Honeywell



315917 Diaphragm

Honeywell O.E.M. Valve repair parts for VP526, VP527, & Valves VP531 Series Valves



<sup>\*</sup> Check model when replacing cam wheel on TP972A Heating/Cooling Thermostats
\*\* Always replace the setpoint cam assm. and the nozzle, throttling plate, bimetal assembly together

# sensors, actuators, valves, thermostats

## KIVIC



CSC-2007 14.4 SCIM@20PSIG CSC-2003 11.5 SCIM@20PSIG

Reset Volume Controller, DA / N.O. w / Bracket





CSC-3011-10 Reset Volume Controller, 0-1" range, 8 psig start, "universal"

#### **HPO-0038**

KMC replacement diaphragm for MCP-3631 series pneumatic damper actuators.



**HPO-5114** (005-400-01) KMC Diaphragm for VCP11/21/34 series pneumatic control valves



KIVIC



VTD-9422 2" (007-400-01) VTD-9423 3" (013-400-01) VTD-9424 4" (010-400-01) VTD-9426 6" (016-400-01) KMC Diaphragm for pneumatic actuators KIVIC



HPO-5030 1/2" 2.0CV HPO-5032 3/4" 2.9CV HPO-5033 3/4" 4.7CV

KMC Replacement Bonnet assembly for electric zone control valve series VEP-11/12/21/22





Part# PSI Size MCP-0203 5-10PSI 2" MCP-1020 MCP-0303 5-10PSI 3" MCP-1030 MCP-0305 8-13PSI 3" MCP-1030

KMC Actuator replacement bare actuator for MCP series pneumatic damper actuators. Other models available.



Scale plate assembly and cover are required and sold separately

CTC-1621 Direct Acting CTC-1622 Reverse Acting

KMC 2 Pipe Pneumatic Thermostat. For proportional control of pnuematic valve and damper actuators. Scale plate assembly and cover are required and sold separately. Field adjustable. Setpoint Range 55 to 85F(13 to 29C) Throttling range 3 to 12F(1.7 to 6.7C

HMO-5030 Light Almond HMO-5031 White

KMC Backplate Kit. 2.75" x 4.5" plate to fit 2x4 handy box. Screws included.

HPO-0047-10 F Horizontal HPO-0048-10 F Vertical HPO-0049-11 C Horizontal HPO-0050-11 C Vertical

KMC Thermostat Scale Plate. Includes 2 HPO-0046 scale plate

HPO-1511 Light Almond HPO-1512 White

KMC Full Window Thermostat Cover. Plastic. Other styles available including metal and blank covers.





MCP-80313101 Bronze Bushing w/Clevis and Cotter Pins

MCP-80313102 Plastic Bushing Without Clevis or Cotter Pins

MCP-80313003 Plastic Bushing w/Clevis and Cotter Pins, no Mount Bracket

KMC Actuator - 5-10 psi Range Damper Actuators. Other PSI ranges available. Actuator can be rotated in bracket. Right angle bracket included except 3003 model. Metal body.





#### MCP-36313000

KMC Actuator - 5-10psa Rotary Pneumatic Damper Actuator. For use on VAV terminal units and other small dampers. For 1/2" diameter shafts. (3/8" adapter avail. sep HLO-1011) Can be rotated. Other PSI ranges available.





Part # Sensing Length points

SSS-1002\* One 3-5/32" SSS-1003 Two 5-13/32" SSS-1004 Three 7-21/32"

KMC Differential Pressure Flow Sensors 1/4" connections for 3/8" OD polyethylene tubina



RCC-1502 8 psi calibration

KMC Adjustable Reversing Relay with bracket A bias adjustment of +/- 15 psi (103 kPa) is provided to retard or advance the output





CMC-1001

KMC Non-Metallic Positive Positioner. Designed to be used with actuators containing an 8 to 13 psi spring so that equal force can be obtained on both power and return strokes





MEP-5061

18°/minute Actuator KMC Direct-Coupled, Tri-State, ControlSet® Actuators (50 in-lbs.) Adjustable end stops, Gear disengagement button for manual positioning





#### Hydronic Zone Valves



# **Hydronic Zone Valves/Motor** Honeywell

We also carry replacement valve heads, o-rings, and rubber paddles



#### **Hydronic Zone Valves - Honeywell**

#### Most Common Honeywell Zone Valves, No End Switch

Part #	Description	Configuration
V8043C1116	1/2" O.D. Flare, adapters sep.	Normally Closed
V8043D1197	1/2" O.D. Flare, adapters sep.	Normally Open
V8043D1064	3/4" Sweat	Normally Open

#### Common Zone Valves, with end switch

Part #	Description	Configuration
V8043G1034	1/2" O.D. Flare, adapters inc.	Normally Closed
V8043G1018	3/4" Sweat, 3.5 cv	Normally Closed
V8043G1125	1/2" NPT (Inverted Flare)	Normally Closed

#### Honeywell Zone Valves, can be used to replace Erie, White Rodgers Mutt and EMC

Part #	Description	Configuration	PSI
V8043C3310	1/2" NPT (Inverted Flare)	Normally Closed	300
V8043D3318	1/2" NPT (Inverted Flare)	Normally Open	300
V8043C1124	1/2" NPT (Inverted Flare)	Normally Closed	125
V8043D1205	1/2" NPT (Inverted Flare)	Normally Open	125
V8043D1031	3/4" Inverted Flare	Normally Open	125

Honeywell Replacement Heads



New Style Replacement Heads

40003916-011 Fits V8043A and C series 40003916-012 Fits V8043E and G series 40003916-014 Fits V8043D series

\*If you have old style valves, you are required to purchase an adapter part# 40003918-002.

Erie now offers the ability for contractors & property owners to stock valve bodies & operating heads separately. This can reduce your inventory costs & increase selection. Same Erie quality, more versatility!



Honeywell



VT2343

# A. Most common Erie Zone Valve Operating Head. No end switch

Part #	Description	Configuration
AG13A020	24 volt operating head, no switch	Normally Closed
AG23A020	24 volt operating head, no switch	Normally Open
<b>Most commo</b>	n Erie Zone Valve Operating Head	, With end switch
Part #	Description	Configuration
AG13A02A	24 volt operating head, with switch	Normally Closed
AG23A02A	24 volt operating head, with switch	Normally Open

#### **B.** Most common Erie Zone Valve Bodies

Part# Description VT2343 3/4" Inverted flare valve body, 2 way VT3343 3/4" Inverted flare valve body, 3 way

#### Zone Valve Adapters

3/4" Inverted Flare

436-252 Coupling. Adapter Fits Erie, EMC, & Mutt Valves, sold individually



V8043 ZONE VALVE ADAPTOR

Set of 2 272704A

Adpt. 3/8" Flare - 1/2" Sweat

272704B

Adpt. 3/8" Flare - 3/4" Sweat

#### **Zone Valve Motors**



#### Honeywell



#### 272742A

Honeywell Ball Plug Kit. Use with 8043 Series zone valves

# New!



#### 40003918-002

Honeywell Head Adapter Kit. Convert straight through (two-way) non-removable head style zone valves to removable head style.



272748AB HONEYWELL

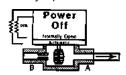
30-118-A **ERIE** 

Electric Zone Valve Motors, Fits Most Brand Names, Erie, Flair, Honeywell, EMC

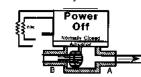




Normally Open



Normally Closed









**Amre** is a proud distributor of Belimo products.

Give us a call visit instore or online www.amresupply.com

# **BELIMO**

Belimo Actuators, Dampers, VAV and Valves Our most popular including the new generation AFB series Spring Return

TORQUE POWER SUPPLY CONTROL INPUT **PART** 180in-lb 24VAC/DC 2-10VDC AFB24-MFT LF120US 120VAC ON-OFF 35in-lb LF24-SRUS 35in-lb 24VAC/DC 2-10VDC, 4-20ma TF120US 18in-lb 100-240VAC ON-OFF

**Non Spring Return** 360in-lb 24VAC/DC GMB24-3 **ON-OFF-FLOATING POINT** AMB24-SR 180in-lb 24VAC/DC 2-10VDC, 4-20ma **NFBUP** 90in-lb 24-240VAC ON-OFF LMB24-3 45in-lb 24VAC/DC ON-OFF-FLOATING POINT



#### **Popular Accessories**

ZS-100 Weathershield 13"L X 8"W X 6"D
WAF-US Valve linkage for AF actuators
WLF-US Valve linkage for LF actuators
WTF-US Valve linkage for TF actuators





# AMRE is proud to be a full line Taco distributor!

**Call Click or Come In to learn more** 



# actuators . controls . cartridges





V241-12N 1/2" Female Inlet and Union Outlet

#### V241-34N

3/4" Female Inlet and Union Outlet Spartan 2-Way Zone Control Valve Body. Use EB, EP or EV series cartridges sold separately. For hot and chilled water and 50% glycol. Compatible with complete line of Spartan control valve actuators.





**V243-12N** 1/2" Female Inlet and Outlet

Spartan 2-Way Zone Control Valve Body. Use EB, EP or EV series cartridges sold separately. For hot and chilled water and 50% glycol. Compatible with complete line of Spartan control valve actuators.





**EP2.5** 2.5cv **EP3.5** 3.5cv **EP4.5** 4.5cv

**Spartan Zone Valve Cartridge.** For 2 way V200 and V300 series valve bodies, for hot or chilled water and 50% glycol. Other cv's available.



Check web for more options



EV3.5 3.5CV
Spartan EP series cartridge for V200 & V300 series 2-way valve bodies.
Used for low pressure up to 15PSI steam applications. Other CV ratings available.





ME4430 Normally Open Stem Up 24V
ME4431 Normally Open Stem Up 110V
ME4530 Norm. Closed Stem Down 24V
ME4531 Norm. Closed Stem Down 110V

Spartan Spring Return Zone Valve Electric Actuator
Use with V200 & V300 series valve bodies sold separate
High strength glass filled nylon composite electric gear motor
Easy thread on install

Fail safe on power disruption





#### ME8200

# Spartan Wireless Modulating Actuator

Non spring return, 24Vac Works with all Spartan valve bodies See web for full spec's





#### TE8200

#### Spartan Wireless Modulating Thermostat

24V or Battery operated Controls Spartan ME8200 wireless valve actuator Up to 90ft range, 5C-35C control





ME1607 Normally Open (Stem Up)
ME1707 Normally Closed (Stem Down)

Spartan Compact Thermoelectric Spring Return Actuator. 24V Direct Acting. Highly refined wax filled element with piston/stem and patented packless elastomer seal. Silent, extremely compact, inherently fail safe and can operate on hot and cold water, and low pressure steam to 15PSI.





#### OT1100

Spartan self acting thermostatic Actuator, direct coupled. For control of hot and chilled water and low pressure steam. 5-30C. Compatible with V160, V240,1,3,5, V320,5 and V420 bodies, BC, EB, EP and EV cartridges.





#### **80VA**

Spartan cartridge, packing and union tool. Will remove 1/2", 3/4", 1" and 1-1/4" sizes. Can also be used to keep the EB type cartridges in place when removing actuator.





Amre is a full line distributor for Spartan Peripheral Devices. Spartan is a Canadian manufacturer with a long history of providing innovative, dependable products to the HVAC industry.

Please visit www.Spartan-PD.com to see a full listing of products available through Amre Supply

Valves . Actuators . Thermostats and more...



# auto vents . controls . cartridges

#### **HEATING CONTROLS**

#### Honeywell



#### T104A1040 8C-28C/46F-83F

Honeywell direct mount controls for V110 valve bodies. These valve controls require mounting in a horizontal position. The T104V1422 is vandal resistant. Must be used with V110 Series Valve Bodies





CA110C107 V110

CA100B1008 V100, metal

CA100A116 V100, plastic

Honeywell replacement cartridges for V110 and V100 valve bodies. Please make sure to know the valve body style when ordering.





#### 013G8250

Regular

Danfoss direct mount controls for RA2000 valve bodies only. These valve controls require mounting in a horizontal position. If you have a RA style valve, a 013G8070 adapter must be ordered at same time. If you have a RAV valve body, a 013G8072 adapter must be ordered at same time

#### **Danfoss Adapter**





Description Fia. 013G8070 RA Style Valve 013G8072 RAV Style Valve

#### NO. 66, 67 and 68 Auto-Vents and Accessories



NO.67



Float-operated vents for installation on convector radiators, baseboard radiation, and radiation panels. Designed for use where space is limited, the No. 66. 67 or 68 Auto-Vents with their small overall size may be installed in trouble spots previously neglected or improperly vented. For use on systems with pressures up to 50 lbs. No air required.

PART# DIMENSIONS DESCRIPTION

NO.67 3 3/4" x 1 9/16" 1/8" I.P. Male connection, 50 psi NO.66 2 5/8" x 1 1/2" 1/8" I.P. Male connection, 50 psi "Shortstop" Auto Shutoff for #66, 67 & 68

#### NO. 7 SERIES Auto-Vents

#### MAIDOMIST



For continuous venting of hot water heating systems & chilled water cooling systems. Install on mains, pipe lines, unit heaters, chillers, convectors, radiant panels, & coils. The No. 7 Series Auto-Vents are reliable automatic air eliminating valves for concealed radiators, pipe lines, tanks, and other devices where water or liquids are used for heating or cooling. The No. 7 Series of Auto-Vent Air Eliminators are made of brass and equipped with a self-closing, float operated valve. PART# DIMENSIONS DESCRIPTION

NO.7 4 3/8" x 2 1/4" 1/8" I.P. Female conn., 75 psi NO.71 4 3/8" x 2 1/4" 1/4" I.P. Male conn., 150 psi NO.75 4 3/8" x 2 1/4" 1/2" Female, 3/4" male comb., 150 psi NO.78 4 3/8" x 2 1/4" 1/8" I.P. Male conn., 75 psi

#### NO. 27 & 37 Auto-Vents

#### MAIDÓMIS



For automatically venting radiators, convectors, fan coil units, or baseboard radiation, as well as high points of overhead mains, radiant panels and small unit heaters where water is used for heating or cooling. No air chamber is necessary

PART# DIMENSIONS DESCRIPTION

NO.27 3" x 2 1/2" 1/8" I.P. Female side conn., 50 psi 1/8" I.P. Male bottom conn., 50 psi NO.37 3" x 2 1/2"

#### NO. 72 Auto-Vents

#### MADOMS



For convectors, baseboard and free-standing radiation. For vertical or horizontal mounting. The No. 72 Auto-Vent is a fast venting valve of the

PART# DIMENSIONS DESCRIPTION

NO.72 1 1/4" x 1/2" 1/8" I.P. Male connection, 75 psi

#### **Automatic Vent Valve**

Hot water and steam vent designed for

automatic or manual air release on base boards

connectors, radiators and high points in piping

Working temp. range 140°F to 240°F

Working pressure range 1.45 to 125 PSI

0590712 (HAV-1/8) 1/8" IPS

Max. steam rating 10 PSI

Suitable for water

#### WATTS

system

## Automatic Air Vent









## 113222

Float type automatic air vent

Removes accumulated air

- Increases heat transfer and comfort
- Reduces noise in the system
- Increases life of system equipment
- Anti-Rotation & Anti-Vibration float system







#### FV-4M1 0590715 1/8"

0590716 1/4" Provides automatic air venting for hot or cold

- water distribution systems
- Purges air that may be in water system Can also operate as an anti-vacuum device Min. working pressure 1.45 PSI, max working
- pressure 150 PSI Max. working temperature 240°F

#### Honeywell



- Built-in shut off valve for servicing without system shut down
- Removable float/valve assembly
- Safety drain connection cap
- Leakage guard vent cap
- Maintains quiet and efficient operation
- Not suitable for steam systems





# Tanks . Vents





**1BN317** (PT-5) 2 gal **1BN318** (PT-12) 4.4 gal **1BN319** (PT-25V) 10.3 gal

Potable Water (Drinking water) Residential/Commercial Expansion Tanks. 150PSI for PT-5 & 12, 100PSI PT-25V. Heavy duty butyl diaphragm and poly liner. Max temp 200F (93C) Other sizes available on request. 317/318 3/4" NPTM, 319 3/4"NPTF connection.

**1BN326** (HFT-15) 2 gal **1BN327** (HFT-30) 4.4 gal **1BN328** (HFT-60) 7.6 gal

Non-Potable Water (Heating water) Residential/Commercial Expansion Tanks. 1/2" NPTM connection.100PSI, Max 240F (115C). Heavy duty butyl diaphragm. Carbon steel shell. Other sizes available on request.





**112111** 3/4" NPT **112112** 1" NPT **112113** 1-1/4" NPT **112117** 1-1/2" NPT

Bell & Gossett EASB-JR enhanced air separator. Automatic removal of air bubbles in residential and commercial hydronic systems. Includes a bottom 1/2"NPT connection to accommodate a diaphragm expansion tank.





Flow Switches

113601 FS1-W

114550 FS4-3D

w/2 SPDT switches

114760 FS5-3/4





0858535 (AS-1W) 1" 0858536 (AS-114) 1-1/4"

Watts air scoops are designed for efficient air separation of air from hydronic heating. They have tappings for the installation of an air vent and expansion tank.



**401440**Hoffman 40 Angle Steam Radiator Air Valve, 1/8"M NPT





"LWCO" Low Water Cut Offs Hot Water Electronic 144676 RB-120

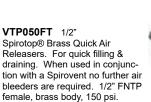
(WW) McDonnell & Miller



**Level Controls 176234** PS851-M-120

#### Air Bubbles come in many sizes

#### **SPIR®THERM**





#### **SPIROTHERM**



VJR1251M 1-1/4 VJR150TM 1-1/2" (Vertical design)

VJV075FT 3/4"
Spirovent® Junior Brass air eliminators for separation and venting of all air in smaller installations.

FT = Female Threads, TM = FT w/ 1/2" tank mount.





**144692** RB-24 (24V) (manual reset)



**114400** FS4-3 Liquid Flow Switch 1"MPT w/2 SPDT switches

305200 FS4-33 Replacement SPDT switch 336101 FS4-15RP Stainless Steel Paddle Kit, 1" & 6"

**310451** FS4-15SS Paddle Kit, 1", 2", 3" & 8"

# motors . bearings . couplers . impellers . water



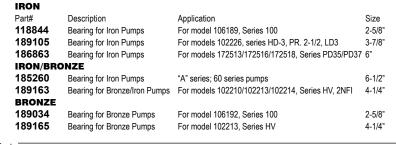
a xylem brand

W.C. Bell and E.J. Gossett formed Bell & Gossett in Chicago in 1916 to manufacture and sell case hardening compounds, adding potable water heaters two years later. This direction set the course for B&G to become one of the world's leading manufacturers of pumps, valves, heat exchangers and accessories for plumbing, wastewater and HVAC applications



#### **Bell & Gossett Bearing Assemblies**

Genuine Bell & Gossett bearing assemblies for Iron and Bronze Pumps





#### **Wet Rotor Pumps**

The bell and Gossett NRF22 style "Fox" pumps are single speed, fit 3/4" to 1-1/2" lines, have a 1/25 H.P. motor and polypropylene impeller

103417 Iron103357 Bronze




#### Standard Three Part Pumps

For use in hydronic heating & cooling systems, potable water system use Bronze models, multi stage zoning & general industrial use Iron models

otago zorinig a goriorar induotriar doo i			
Iron, Sing Part#			15V Size (In.)
106189		100	3/4 - 1 1/2
102210	1/6	HV	3/4 - 1 1/2
102214	1/6	2	2
102218	1/4	2 1/2	2-1/2
102222	1/4	LD-3	3
102226	1/3	HD-3	2
102227	1/3	HD-3	3
Iron, Sing	le Ph	ase, 11	15/230V
Part#			Size (In.)
105089	1/2	PD35	3
105097	3/4	PD37	3
Bronze, S	ingle	Phase	e, 115V
Part#	H.P.	Series	Size (In.)
106197	1/12	100	3/4 - 1 1/2
102213	1/6	HV	1 - 1 1/2
102224	1/4	LD-3	3
* Note: Models up to, but not including 2" cor			

\*Note: Models up to, but not including 2" come without flanges. You must order flanges separately for these models if required.





	1		-
Part#	Type	Α	В
189132	Plastic	1-3/8"	2-3/4"
118431	Brass	1-3/8"	2-3/4"
118436	Brass	1-1/4"	3-3/8"
118668	Steel	1-1/4"	3-3/8"
118439	Brass	2-1/2"	4-1/4"
118440	Brass	2-1/2"	3-7/8"
118629	Steel	2-3/8"	5-1/4"
118627	Brass	2-3/8"	4-3/4"

#### Bell & Gossett Motors (powerpacks) Genuine Bell & Gossett motors, 1725 RPM, Single

Phase



Part#	H.P.	Volts	Rotation
111034	1/12	115V	CW
111061	1/6	115V	CW
111031	1/6	115V	CW
111040	1/4	115V	CW
111042	1/3	115/230V	CW
111044	1/2	115/230V	CCW
111047	3/4	115/230V	CCW

#### **Bell & Gossett Pump Couplers**

2-3/8"

Steel

Part# Type Size Used On Models

**118705** Cast 1/2" 106189, 106192, 102210, 102213, 102214

4-3/4"

118723 Cast 1/2" 2-1/2", 3" LD & 3" HD

**118473** Cast 1/2" PD35, PD37, 172513, 172516, 172518

Part#	HP	Shaft
10010	1/3 to 1/2	1/2"x1/2"
10023	1/2 to 3/4	1/2"x1/2", 1/2x5/8"
10034	1	1/2"x5/8", 5/8"x5/8"
10045S	1/4 to 1	1/2" or 5/8"

Easy Link Pump Couplers. An alternative design to OEM styles. Compensates for shaft misalignment, absorbs starting torque, Super flexibility.







#### **Bell & Gossett Gaskets**



118630

Part#	Type	Size
P04080	Body	3-1/8"
P04890	Body	3-7/8"
P05800	Body	4-3/4"
P57410	Body	5-19/32"
P57700	Body	7-7/8"

#### Bell & Gossett Bearing Kits for Pumps



Part#	Description
118681	Seal Kit #7 for 100, 1", 1-1/4"
	1-1/2", 2", HV, PR, 2-1/2", LD3
	HD3" PD35 PD37

**186499** Seal Kit #2 for PD38, PD39, PD40



816999MF-041

# Armstrong

ARMSTRONG

Armstrong offers a wide range of high-quality replacement parts. Since the company was founded in 1934, Armstrong has served customers with innovative product designs, excellent manufacturing quality and a singular focus on exceptional service. Genuine Armstrong Replacement Parts are manufactured with the highest quality materials, and provide you with an assurance of durability and compatibility. Armstrong replacement parts are designed for easy installation and long service life, continuing our long-standing tradition of excellence.

Maintenance Free-Ball Bearing SBA Series 2-5

ARMSTRONG The Armstrong ball bearing sba contain an interchangeable module that includes a stainless steel pump shaft and a housing that contains precision crafted front and back end bearings that are permanently lubricated. These 4 bearings replace more than 100 different Armstrong inline pump models (s&h/1050) can be converted to completely maintenance free pump during replacement or repair. Therefore, extensive and costly part inventories can be avoided easily.

\*This is a sleeve bearing rather than ball with a stainless steel faceplate making a suitable replacement for seal bearing assemblies in both standard bronze-fitted and all-bronze/lead free bronze construction circulators



		Burnar Sep BSG v parent sely)
Part #	Model	B&G Cross
810119MF-001	S-25	118844/189134
810119MF-003	S-35	189166
816027MF-002	S-45,S-46 & H-41	189105
816032MF-000	S-55,S-57,H-51 H-52,H-53 & H-54	186863
816023MF-001	S-35	189120-29/189131
816999MF-041	Repl. ball bearing m	nodule only for above
816366-041*	S-69, H63-H68	No equivalent

#### **Resilient Mounted Motor Assembly**

- Resilient mounting for long life and quiet operation
- Permanently lubricated design requires minimal maintenance
- Easily interchangeable with competing models
- 60 cycle, 1750RPM



Single Phase				
Part#	HP	Volt/Rotation	Model	B&G Cross
805316-010	1/12	115V/CCW	S-25	111034
817025-005	1/6	115/CCW	N/A	111061
817025-001	1/6	115/CCW	S-34,S-35,H-32,H-41	111031/111036
817025-007	1/4	115/CCW	S-45	111040
817025-013	1/3	115/CCW	S-46	111042
816141-001	1/4	115/CW	H-51	169035
816141-002	1/3	115-230/CW	H-52	169038
Three Phase				
831011-083	1/2	208/230/460	H-53,H-63,S-55	111046
816676-069	1	208/230/460	H-65,H-67,S-69	169233
816678-069	1-1/2	208/230/460	H-68	111052/169091/92
811757-004	1/2	575	H-54,H-63,S-57	
811757-006	3/4	575	H-54,H-64,S-57	

#### ARMSTRONG #

#### **4 Spring Couplers**

- Easy cross reference to competing models
- Cast iron construction for long service life with no rusting
- Replacement motor mounting rings are available to reduce coupler failures on resilient mounted motors
- 1/2" x 1/2"

Part#	Fits Model	B&G Cross
806026-001	S-25,S-34,S-35,H-32 & H-41	118705
806168-001	S-45 & S-46	118723







**Seal Kits** Part# Size Model **B&G Cross** 816706-021 S-25 to S-35,S-46,H-32 to 118681 H-41,S-55 to S-57, H-51 to H-54 & 1050's 816707-001 3/4" S-69. H63 to H-68 N/A



**Body Gaskets** 

805176-000

106049-000

106050-000

106158-000

106592-000

Model

S-34,S-35,H-32

S-45,S-46,H-41

S-69,H-63 to H-68

S-55.S-57.H-51 to H-54

S-25

Part #

# **Appliance Repair** Videos

**B&G Cross** 

P04080

P04890

P05800

P57410

P57700

We have added hundreds of Do-It-Yourself appliance repair videos to the AMRÉ website!





#### Impellers - Universal

- NFI Noryl (Plastic) Use on Potable and Non Potable
- Injection molding manufacturing process ensures a dimensionally perfect
- Easy to trim, no balancing required
- Lightweight unit means reduced axial loading on the shaft

		9
	3	
	1	10
	400	and the same of

Part #	Dia.	Model	B&G Cross
816322-111	3-3/8"	S-35	118668
816305-328	3-7/8"	S-45	118676/118440
816305-325	4-1/4"	S-46	118675/118439
816304-321	4-3/4"	S-55	118630/118627
816304-317	5-1/4"	S-57	118629/118626
816301-325	4-1/4"	H-41	118830/118612
816302-319	5-1/4"	H-51	186441/186359/186360
816302-317	5-1/4"	H-52	186441/186259
816303-317	5-1/4"	H-53	186368/P61010



# pressure . temp . regulators . water feed . safety

# **Valves / Regulators**





#### **Threaded Union Inlet X Threaded Outlet**

NPT Union inlet x female outlet. Max. Temperature: 160°F

Standard Cap. Bronze Water Pressure Regulator

(For pottable water residential/commercial applications)

Standard Capacity - with bypass check valve & strainer Standard Pressure - Range 25-75 PSIG - Max 300 PSIG Without Gauge Tapping

PART#	DIMENSIONS			
	A B C D			
0009217 (25AUB-1/2)	5 1/2" 1 1/4" 3 7/8" 2	1/2"		
	5 1/2" 1 1/4" 3 7/8" 2			

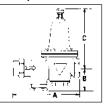


PART#	DIMENSIONS			
	Α	В	С	D
0009234 (25AUB-G-1/2)	5 1/2"	1 1/4"	3 7/8"	2 1/2"
0009278 (25AUB-G-3/4)	5 1/2"	1 1/4"	3 7/8"	2 1/2"

#### **High Performance Water Pressure Regulator**

Iron - Water Pressure Reducing Valves Series U5B sizes 1/2" to 2" has built-in thermal expansion by-pass feature. Max. Temperature: 160°F Initial Pressure: Up to 300 lbs. Adj. Reduced Pressure Range Valve set at 50 lbs. no flow pressure unless otherwise specified. Adj. from 25 to 75 lbs.







#### For Non-Pottable Water Systems (i.e. heating)

#### High Capacity - with bypass check valve & strainer

Standard Pressure - Range 25-75 PSIG - Max 300 PSIG

PART#	SIZE	INLET	DIMENSIONS		
			Α	В	С
0009100 (U5B-1/2)					
0009118 (U5B-3/4)	3/4"	Union	6-3/8"	1-7/8"	5-3/8"

#### High Capacity - with bypass check valve & strainer

Low Pressure - Range 10-35 PSIG - Max 300 PSIG

PART#	SIZE	INLET	DIMEN	SIONS	
			Α	В	С
0059844 (U5BLP-1/2)	1/2"	Union	5-3/4"	1-7/8"	5"
0009128 (U5BLP-3/4)	3/4"	Union	6-3/8"	1-7/8"	5-3/8"



## Feed Water Pressure Regulator For Hot Water Boilers

Iron - 5-5/16" Height

Watts 1156F. Max. Temperature 212°F, Max. Pressure 100 psi and Adjustment Range 10 - 25 lbs. Set at 15 psi.

PART#	SIZE	INLET	LEN
<b>0386425</b> (1156F)	1/2"	Threaded	3-1/2"

### **SRV Valves**

BRONZE

See our website www.amresupply.com for specs!

**174A** 3/4", 1", 1-1/4", 1-1/2"

Bronze standard capacity hot water boiler, pressure 30 - 150 PSI. A.S.M.E. Rated Pressure Safety Relief Valves For Hot Water Boilers.

Series 174A - for Hot Water Supply Boilers

PART#	SIZE	lbs/BTU
<b>0274431</b> (174A-3/4-30)	3/4"	30/650,000
<b>0274435</b> (174A-3/4-50)	3/4"	50/950,000
0274444 (174A-3/4-100)	3/4"	100/1,695,000
0274446 (174A-3/4-125)	3/4"	125/2,070,000
0274447 (174A-3/4-150)	3/4"	150/2,445,000
0274840 (174A-1-30)	1"	30/1,005,000
<b>0274844</b> (174A-1-50)	1"	50/3,215,000
<b>0274849</b> (174A-1-75)	1"	75/2,055,000
<b>0274855</b> (174A-1-125)	1"	125/3,215,000
<b>0274857</b> (174A-1-150)	1"	150/3,795,000

## **Safety Valves**





3/4", 1 1/4", 1 1/2" Cast iron - High capacity hot water boiler pressure 30 - 75 PSI. A wide range of relieving capacities. Lower BTU per thousand cost because this series provides a much higher BTU rating, size for size.

PART#	SIZE	lbs/BTU
0382330 (740-34-1-30)	3/4" X 1"	30/925,000
<b>0382334</b> (740-34-1-50)	3/4" X 1"	50/1,352,000
0382540 (740-1-114-30)	1" X 1-1/4"	30/1,300,000
0383500 (740-112-30)	1-1/2" X 2"	30/2,900,000



WATTS

# **Pressure Relief Valves**









#### 10L, 100X

Self-Closing Combination T.& P. Relief Valves Design Certified by A.G.A., A.S.M.E. Rated and C.G.A. Listed provides fully automatic temperature & pressure relief protection for hot water storage tanks & heaters up to 100,000 BTU/HR

1L, 1XL - Size 1/2" (A.G.A., C.G.A.) Similar to series 100 except 1/2" valves do not comply with A.S.M.E. req. 40XL

For gas, electrical or oil-fired storage water heaters between 180,000 to 200,000 BTU/HR. Bronze body construction, vacuum relief valve vent in drain.

PART#	SIZE	THERMO LEN. (w/o THERM.)	A.G.A. TEMP Below Inlet Thr. RATING	MODEL STEAM
PSI/TEMP <b>125/210</b>				
0004610 (1L-2/125)	1/2"	2"	15,000	M7
0004624 (10L-2/125)	3/4"	2"	80,000	M7
PSI/TEMP <b>150/210</b>				
0066166 (100XL-4/150)	3/4"	4"	100,000	M7
0163782 (40XL-4/150)	1"M X 3/4"F	4"	500,000	M12
0158776 (40XL-5/150)	3/4"M X 3/4"F	5"	200 000	M12

# pressure. boiler maintenance

#### Series 009 Backflow Reduced **Pressure Zone Backflow Preventers**



**REPAIR KITS** 

Features 2 in-line, independent check valves with an intermediate relief valve.

33° - 180°F Max. Temperature: 175 psi Max Pressure: PART# **DIMENSIONS** 

0062094 (009-QT-1/2) 1/2' 0063030 (009M3-QT) 3/4"

#### **Backflow Preventer Intermediate** Atmospheric Vent. Dual Check Valve Type with atmospheric port WATTS

Series 9D Backflow Preventer Intermediate Atmospheric Vent, for use on hot or cold water and can be used under continuous pressure. Max. Temperature: 250°F Max. Pressure: 175 psi



PART# **DIMENSIONS** 

0062025 (9D-1/2) 0062026 (9D-3/4)



B&K

1108-904 0063055 Chrome

Vacuum Breaker, Hose Connection type 3/4"F X 3/4"M

F4-EXPRESS 265ml

lts simple, clean heating systems perform better . which means lower heating costs!

Boiler Maintenance



F1-EXPRESS 265ml Aerosol Lime/Scale

F1-PROTECTOR 500ml Lime/Scale



F2-EXPRESS 265ml Aerosol Noise Silencer

F2-SILENCER 500ml Noise Silencer





F5-EXPRESS 280ml Aerosol Heating Sys. Cleaner

F3-CLEANER 500ml Heating Sys. Cleaner

F1-COMKIT

Boiler Commissioning kit



**ALPHI-1130** 30%, -15°C

**ALPHI-1150** 

50%, -34°C Antifreeze protector. combination antifreeze and inhibitor to protect corrosion and lime scale formation





55586

Refractometer, antifreeze tester

#### **GLYCOL**

Descaler and Sludge

**DS-40** 

Remover

#### ProTek™ PG PLUS Propylene Glycol

Each concentration must be further diluted to alter freeze and burst temperatures. Refer to the technical data sheet for specific information. Suitable for potable water systems.



1 x F1 Protector, 1 x F3 Cleaner, 4 PH

test strips, (2) 60 sec. protector test

WATER/GLYCOL (RATIO = 95/5)

<u>ProTek-Plus™</u>

**PG-PLUS** 1 Gallon Jug PG-PLUS-5 5 Gallon Pail PG-PLUS-55 55 Gallon Drum

# Hydroniclean System



**Improves Energy** 

**Consumption Guaranteed!** 

H-10 Hi-Temp Plastic Complete Unit Stainless Steel Complete Unit Complete side stream filtering system An engineered system for removing suspended solids from heating water, glycol, brine and other closed recirculating hydronic systems.

H-10 Parts HPB-70-FI Flow indicators HPB-70-FB Flow indicator ball HPB-70-IG EPDM 1/8" inner gasket HPB-70-OG 1/16" outer gasket HPB-70-RL Tempered glass lens **HPB-70-SOCKET** Tightening socket H-10-HOUSING Housing only H-10-CAP Replacement cap H-10-O-RING Silicone "O"-rina H-10-WRENCH Canister wrench

**RHB Parts** 

**RHB-329** Housing "O"-ring RHB-330 Housing "O"-ring **RHR-118** Tightening rod **RHR-137** Housing pet cock drain valve

RHB-DRAIN Petcock

## **Filters**



PART MICRONS **CU5R97T** 

**CU10R97T** 10 **CU20R97T** 20

**CU25R97T** 25 CU30R97T CU50R97T 50

Standard Boiler Filters

Unbleached Cotton, string wound, economy 9-7/8 x 2-1/2'

We carry repair parts for all Watts backflow valves Call us with Model# and Parts required!



# gauges . thermometers . stats

#### **Pressure Gauges**

#### Pressure Gauges, Dry







full selection of

in-stock gauges, 100's

more to choose from









Pressure Gauges, Wet (Liquid Filled resists vibrations better than dry)

Part#	Size	Mount/Size	Range
PFQ802	2.5"	Bottom 1/4" MPT	0-30psi
PFQ803	2.5"	Bottom 1/4" MPT	0-60psi
PFQ804	2.5"	Bottom 1/4" MPT	0-100psi
PFQ806	2.5"	Bottom 1/4" MPT	0-200psi
PFQ812	2.5"	Bottom 1/4" MPT	0-5000psi
PCT322	4.5"	Bottom 1/4" MPT	0-60psi
PCT323	4.5"	Bottom 1/4" MPT	0-100psi
PCT324	4.5"	Bottom 1/4" MPT	0-160psi
		e gauge. 5 yr. warrant	
		Incoming the constant Asset Land	



ing, a/c, pneumatic, hydrolic, water tanks, air compressors, OEM

#### **Pressure Gauges - Digital**

Other sizes available

Part#	Size	Mount/Size	Range
DPG210	2.5"	Bottom 1/4" MPT	0-15psi
DPG211	2.5"	Bottom 1/4" MPT	0-15psi
DPG212	2.5"	Bottom 1/4" MPT	0-30psi
DPG214	2.5"	Bottom 1/4" MPT	0-100psi



Digital Pressure Gauge. Simple 2 button operation, Re-zero feature and peak pressure reading, Backlight turns on when on/off button is pressed and with pressure changes, 316L welded diaphragm seal, Rubber boot is standard,

#### Tri-O-Meters (Hot Water)







#### Reads Water Pressure, Water Temperature and Head pressure

Part#	Size	Mount/Size	Range	Temp	Fig.
TTD401	2.5"	Rear 1/4" NPT	0-75psi-ft/lbs	70-320F/20-160C	Α
TTD404	2.5"	Rear 1/4" NPT	0-75psi-ft/lbs	70-320F/20-160C	Α
TTD402	3"	Rear 1/2" NPT	0-75psi-ft/lbs	70-320F/20-160C	Α
TTD403	3"	Lower 1/2" NPT	0-75psi-ft/lbs	70-320F/20-160C	В
TTD407	3"	Rear 1/2" NPT	0-200psi-ft/lbs	70-320F/20-160C	Α
TTD405	3"	Lower 1/2" NPT	0-200psi-ft/lbs	70-320F/20-160C	В

#### Hot Water Angle Thermometers 3.5" Stems

Part#	Size	Mount/Size	Range	Fig.
TIM103	9"	Bottom/Angle 3/4"	0-160F/-15-70C	Α
TIM100	9"	Bottom/Angle 3/4"	30-240F/0-115	Α
TIM105	9"	Bottom/Angle 3/4"	30-300F/0-150C	Α

Hot Water Straight Thermometers, 2" stem					
Part#	Size	Mount/Size	Range	Fig.	
TAS131	5"	Bottom 1/2"	20-180F/-5-80C	В	
TA C422	E"	Dettern 1/0"	20 2405/0 4450	Р	

#### Hot Water Angle Thermometers, 2" stem

Part#	Size	Mount/Size	Range	Fig
TAS141	5"	Back 1/2"	20-180F/-5-80C	С
TAS150	5"	Back 1/2"	30-240F/0-115C	С

#### **Digital Gauges**

These gauges are self powered and are within 1% degree accuracy. There is no unfriendly liquids or components to the environment meeting many building codes or facility requirements. 3/8" LCD digits make this thermometer easy to read and with the vari-angle mount, installation in most environments is a snap.

Part# Size Mount/Size Range TSD9ITSD 4.5 -50-320F/-45-160C Angle/Bottom

# Economy Thermometer - Straight & Angled

Bottom/Straight 1/2" MPT 40-280F/5-135C

#### Hot Water Angle Thermometer

TSW172 8"

	1110111101110101	V - V
Size	Mount/Size	Range
8"	Bottom/Angle 1/2" MPT	40-280F/5-135C
Straig	ht Thermometer	
Size	Mount/Size	Range
	8" Straig	8" Bottom/Angle 1/2" MPT Straight Thermometer

#### Hot Water Round Thermometer 2" Stem

Part#	Size	Mount/Size	Range		
i ditir	CIZC	Woulde	range		
TSW174	2.5"	Rear 1/2" NPT	30-250F/0-1200		
Wells available separately					



T173

#### **Aqua Stats**

#### Honeywell

#### IMMERSION TYPE CONTROLLERS FOR LIMITING OR REGULATING TEMPERATURES OF LIQUIDS IN BOILERS OR TANKS.

Sensing element actuates enclosed Micro Switch snap acting switch. TRADELINE models include well adapter and tube of heatconductive compound. Horizontal or vertical mounting available. Bulb: Copper, 9.5 X 73.0 mm (3/8" X 2 7/8"). Listed by Underwriters Laboratories Inc; certified by CSA; certified by American Gas Association -L4006A. Δnn Range Includes

r ai t#	App.	Kange	Iliciades
L4006A1009	High or Low Limit	38-116 C	38.1 mm (1-1/2") insulation immersion well
L4006A1678	High or Low Limit	38-116 C	73 mm (2-7/8") sensing bulb stop factory set at 116 C (240 F) less immersion well
L4006A1959	High or Low Limit	4-82 C	73 mm (2-7/8") sensing bulb, with well adapter, heat -cond. compound horizontal or vertical mount
L6006A1145	Circulator & High or Low Limit	38-116 C	72 mm (2-7/8") insulation, stop factory set at 116 C (240 F). With well adapter, heat cond. compound Horizontal or vertical mount.







# hydronic . forced air . digital

# **Hydronic Heating**

Used with zone valves, normally open or normally closed. These thermostats are 24V and must match valve operation

#### Honeywell SIEMENS



White,









Part#	Brand	Fig.	Scale	Voltage	Colour	Valve Operated
T822K1034	Honeywell	Α	10-30C	24V	White	Normally Closed
T822L1000	Honeywell	Α	10-30C	24V	White	Normally Open
1E30N-311	White Rodgers	В	10-30C	24V	White	Normally Closed
1E56N-361	White Rodgers	В	10-30C	24V	White	Normally Open
1F56N-361	White Rodgers	D	10-30C	24V	White	Normally Open/Closed
RAA20UW*	Siemens	С	10-30C	24V	White	Normally Open/Closed

\*The RAA20UW is designed to be used with either normally open or normally closed valves. It has both make on rise & break on rise circuits

# orced Air

Most common single stage for heating only applications. These thermostats are 24V, low voltage, and come in both vertical & horizontal mounting configurations ls have adjustable heat anticpators.











White Rodgers

Part#	Brand	Fig.	Scale	Voltage	Colour	Mounting
T822K1026	Honeywell	Α	10-30C	24V	White	Vertical
T827K1017	Honeywell	Α	10-30C	750mv	White	Vertical
T822K1034	Honeywell	В	10-30C	24V	White	Vertical
1E30N-311	White Rodgers	С	10-32C	24V	White	Vertical

# **Electric Heat**

Commonly used with electric baseboards or wall insert electric heaters or stage thermostats, line voltage





Honeywell



See page 247 for baseboard mount thermostats

Part#	Brand	Fig.	Scale	Poles	Colour	Voltage
T410A1021	Honeywell	Α	5-25C	SPST	White	120V/240V
TH115-A-120S*	Honeywell	В	0-50C	SPST	White	120V
TL8130A1005*	Honeywell	В	0-50C	SPST	White	208/240V
*7 day programmable, advanced control minimizes temperature swings						

Honeywell

TH1100DV1000 1 Heat Only Vertical TH1110DV1009 1H/1C Vertical TH1100DH1004 1 Heat Only Horizontal Honeywell PRO1000 Non-programmable Thermostat

- Simple temperature control

- 4-11/16"H x 2-7/8"W (Vert) 3-7/16"H x 4-5/8"W (Horz)
- 20-30Vac or 750mV



#### Braeburn.

#### **Economical** upgrade option



1000NC 1H/1C Non-Programmable 2000NC 1H/1C 5-2 Programmable Braeburn Value Series Thermostats

- For use with single stage conventional, heat pump, 2 wire hydronic and millivolt systems
- 3.72"H x 4.75"W, hardwire or battery, 2x AA included - Adjustable temp limits, 2000 series has filter monitor

#### White, Rodgers.





Horizontal not exactly as shown

Vertical not exactly as shown

#### Vertical

**1E78-140** Heat Only Non-programmable 1E78-144 1H/1C Non-programmable **1E78-151** 1H/1C Programmable 5-2 Day

#### Horizontal

1F78-144 1H/1C Non-programmable **1F78-151** 1H/1C Programmable 5-2 Day

- White-Rodgers Digital Thermostats - Single stage, domestic, heat pump (144/151 only) and
- millivolt systems. - Heat/Cool/Off, Fan Auto-Off
- 3-3/16"W x 5-5/16"H (Vert) 3-13/16"H x 5-1/8"W (Horz)
- Backlit display, electronic temperature accuracy

#### White 🗸 Rodgers.



#### 1F80-0261

White Rodgers 5-1-1 Programmable Digital Thermostat. Heat/Cool. 24V or millivolt, lighted digital display, dual power battery/wired





Horizontal

Vertical

#### Honeywell

TH2110DH1002 1Heat/1Cool Horizontal TH2110DV1008 1Heat/1Cool Vertical Honeywell PRO2000 Programmable Thermostat

- Easy to use/program
- 5-2 Day programming, 20-30Vac or 750mV
- 4-11/16"H x 2-7/8"W (1008) 3-7/16"H x 4-5/8"W (1002)



# controls . wifi enabled . digital . wall









Honeywell

Part #	Function	Fig	Application
TH3110D1008	Non-Programmable	Α	1Heat/1Cool
TH3210D1004	Non-Programmable	В	2Heat/1Cool
TH4110D1007	5-2 Day Program	С	1Heat/1Cool
TH5110D1006	Non Programmable	D	1Heat/1Cool
TH5110D1022	Non Program (Large Display)	D	1Heat/1Cool
TH5220D1029	Non Programmable	E	2Heat/2Cool
TH8320R1003	7 Day Program	F	3Heat/2Cool
TH8110R1008	7 Day Program	F	1Heat/1Cool
TH8321WF1001	7 Day Program	F	3Heat/2Cool WIFI
Hanayayall Digital Thor	mostate Soo wobsite for space Most ma	dole will	operate conventional

Honeywell Digital Thermostats. See website for specs. Most models will operate conventional heat and heat pump applications. 5-32C temperature setting range, Operates 20-30VAC and 750mV voltages. White finish.

#### Honeywell



Honeywell

TH6220U2000 2H/1C Heat Pump, 2H/2C TH6210U2001 2H/1C Heat Pump, 1H/1C TH6320U2008 3H/2C Heat Pump, 2H/2C

Conventional Honeywell T6Pro Series Programmable Thermostats

- 7 Day scheduling, 5.44" display
- Auto heat or cool to maintain comfort
- Easy to use/program
- Dual fuel capability on TH6320 & TH6220

## - Easy to use/program



Honeywell

TH6220WF2006 2H/1C Heat Pump, 2H/2C TH6320WF2003 3H/2C Heat Pump, 2H/2C

Honeywell T4Pro Series Programmable Thermostat

Conventional Honeywell Lyric T6Pro Wi-Fi Series

- Programmable Thermostats.

- 7 Day scheduling, 3.93" display

- Auto heat cool to maintain comfort

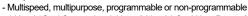
- Easy control with Lyric App, 7 day programming
- Dual fuel capability on TH6320, auto heat/cool
- Geofencing option, touch screen
- Easy to use/program and install

## Compatible with PTAC units & Fan Coils

#### Honeywell

#### TB7100A1000





- 1 Heat/ 1Cool Conventional; Up to 2 Heat/ 1 Cool Heat Pump; 2 or 4 pipe Fan Coil; Up to 2 Heat/ 1 Cool PTAC
- Up to 3 fan speeds for fan coils, 2 for PTAC
- 24Vac or Battery

## **Enhanced Features and New Design!** Simple installation. Just load the app and follow the video





#### White, Rodgers.



#### 1F87U-42WFC

Sensi WiFi Thermostat. Features:

- Heat/Cool/Off modes - Full 7 day programmable
- Smart alerts, geofencing options
- Humidity readings, backlight
- 2 stage Heat/Cool
- Top Rated App for Apple and Android

Accessories also available sold separate:

SA11 C-wire kit

F61-2663 Oversized wall plate for 1F87U 6-3/4" x 4-1/2"

#### 1F95U-42WFC

step by step!

Sensi Touch Screen WiFi Thermostat. Features:

- Heat/Cool/Auto/Off modes
- Full 7 day programmable
- Smart alerts, geofencing options
- Humidity readings, back glow, color shift
- 2 stage Heat/Cool
- Top Rated App for Apple and Android

Accessories also available sold separate:

**SA11** C-wire kit

F61-2689 Oversized wall plate for 1F95U 6-3/4" x 4-1/2"

# Full selection of Thermostats!

Residential to **Commercial we have** you covered!

www.amresupply.com/HVAC > Wall Thermostats >





# v-belts . thermostat guards . furnace

Plastic				
PART#	BASE	INSIDE	DIAMET	ER (in.)
		L	W	D
77-PG3	RING	3.75	3.50	2.62
	SOLID	4.00	4.00	2.50
585-TG2	RING	5.25	4.62	3.12
	SOLID	5.75	5.00	2.81
585-TG6	RING	6.31	3.62	3.06
	SOLID	6.62	4.12	2.75
77-PG12	RING	8.18	4.62	3.56
	SOLID	8.50	5.00	3.87

#### Thermostat Guards Hi-impact Plastic

- Durable Metal
- . Horizontal or Vertical Mounting
- . Comes with complete mounting hardware
- . With Ring & Solid Base
- . Color: Clear Cover Off White Base



Metal				
PART#	BASE	INSID	E DIAM	ETER (in.)
		L	W	D
77-MG3	RING	5.31	4.31	3.00
	SOLID	5.62	5.12	2.87
77-MG6	RING	6.31	3.62	3.18
	SOLID	6.62	4.12	3.75
77-MG9	RING	6.75	4.50	3.43
	SOLID	7.18	5.25	3.43
77-MG12R	RING	6.12	3.81	3.12

\* Metal guards are hinged

#### **Thermostat Guards Metal**

- . Durable Metal
- . Horizontal or Vertical Mounting
- . Comes with complete mounting hardware
- . With Ring & Solid Base
- . Color: Off White



UniMatch® cogged raw edge multiple V-belts Oil and heat resistant. Static dissipating. RMA spec multiple V-belts in a raw edge, cogged construction are especially useful for high speed, compact drives. These belts all have the UniMatch feature. Raw edge, cogged multiple V-belts are listed by industry number in which the first letter indicates belt section, the X is a cogged construction and the number is belt inside length in inches.

## **Popular - AX**





AX35	37"	AX49	51"	
AX36	38"	AX50	52"	
AX37	39"	AX51	53"	
AX38	40"	AX52	54"	
AX39	41"	AX53	55"	
AX40	42"	AX54	56"	
AX41	43"	AX55	57"	
AX42	44"	AX56	58"	
AX43	45"	AX57	59"	
AX44	46"	AX58	60"	
AX45	47"	AX59	61"	
AX46	48"	AX60	62"	
AX47	49"	AX61	63"	
AX48	50"	AX62	64"	

#### We stock AX21 - AX96 Belts

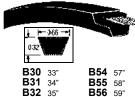


#### **A00607** 311g

Belt Dressing conditions belts while increasing pulling power up to 50%. Reduces squeaky noise. Can be applied directly to belts & sheaves of "V" belts while running.

Uses: Leather, rubber, canvas, fabric; flat, round or "V" belts, auto fan belts, farm machinery belting; all industrial belt drives including generators and fans

## Popular - B



<b>†</b>	<del></del>		
B30	33"	B54	57"
B31	34"	B55	58"
B32	35"	B56	59"
B33	36"	B57	60"
B34	37"	B58	61"
B35	38"	B59	62"
B36	39"	B60	63"
B37	40"	B61	64"
B38	41"	B62	65"
B39	42"	B63	66"
B40	43"	B64	67"
B41	44"	B65	68"
B42	45"	B66	69"
B43	46"	B67	70"
B44	47"	B68	71"
B45	48"	B69	72"
B46	49"	B70	73"
B47	50"	B71	74"
B48	51"	B72	75"
B49	52"	B74	77"
B50	53"	B75	78"
B51	54"	B77	80"
B52	55"	B78	81"
<b>B53</b>	56"	B79	82"

We stock B21 - B315 **Belts** 



## Popular - BX





BX30	33"	BX56	59"
BX31	34"	BX57	60"
BX32	35"	BX58	61"
BX33	36"	BX59	62"
BX34	37"	BX60	63"
BX35	38"	BX61	64"
BX36	39"	BX62	65"
BX37	40"	BX63	66"
BX38	41"	BX64	67"
BX39	42"	BX65	68"
BX40	43"	BX66	69"
BX41	44"	BX67	70"
BX42	45"	BX68	71"
BX43	46"	BX69	72"
BX44	47"	BX70	73"
BX45	48"	BX71	74"
BX46	49"	BX72	75"
BX47	50"	BX73	76"
BX48	51"	BX74	77"
BX49	52"	BX75	78"
BX50	53"	BX76	79"
BX51	54"	BX77	80"
BX52	55"	BX78	81"
BX53	56"	BX79	82"
BX54	57"	BX80	83"
BX55	58"		

We stock BX27 - BX162 Belts

# Popular - 4L (A)





36"

4L370 (A35) 37" 4L380 (A36) 4L390 (A37) 39" 4L400 (A38) 4L410 (A39) 41" 4L420 (A40) 42" 4L430 (A41) 43" 4L440 (A42) 44"

4L360 (A34)

4L450 (A43) 45" **4L460 (A44)** 46" 4L470 (A45) 47" 4L480 (A46) 48"

4L490 (A47) 49" 4L500 (A48) 50" 4L510 (A49) 51"

4L520 (A50) 52" 4L530 (A51) 53" 4L540 (A52) 54"

4L550 (A53) 55" 4L560 (A54) 56" 4L570 (A55) 57" 4L580 (A56) 58"

4L590 (A57) 59" Check Web for MORE sizes!

> We stock 4L170 - 4L1000

**Belts** 



#### Series PD/PT Polyester Media



Series PD/PT Polyester Media is effective in light and moderate dirt environments.

Polyester 1/2' Size 10" X 10"	Dry <b>1006282</b>	
Polyester 1" Size 16" X 20" 16" X 25" 20" X 20" 20" X 25" 24" X 24"	Dry 18659 18660 18661 18662 18663	Tackified 18666 18667 18668
Polyester 2" Size 12" X 24" 16" X 20" 16" X 25" 20" X 20" 20" X 25" 24" X 24"	Dry 18670 18671 18672 18673 18674 18675	Tackified 18676 18677 18678 18679 18680 18681

**PADS** 

#### ROLLS

1" Bulk	Rolls, 120ft.
Dry	Tackified
18686	18695
18687	18696
18688	
18689	
	Dry 18686 18687 18688

Polyester 2" Bulk Rolls, 75ft.				
Width	Dry	Tackified		
20"	18702	18709		
25"	18703	18710		



# **AMRE** is proud to supply

**Greentek HRV** replacement parts in stock! **Contact us today with** your model number 1-800-661-9891

## Series DDP 3-Ply (15/40) Polyester Ring **Panel Filters Galvanized Wire Frame**

The Aerostar 3-Ply (15/40) Polyester Ring Panel filters incorporate three distinct filter layers permanently heat-sealed around the edges.

Polyester 3-ply Treated Media

Size Coated 16" X 20" 10865 24" X 24" 10877



# **AEROSTAR**

# Poly Strand Throwaway Filter

Glass fibres are encapsulated in a polyester coating to maximize particulate retention. Designed for use in residential, retail. commercial and industrial applications. UL 900 Class 2

#### **HAMMOCK FILTERS**

Polyester filter medias are used for all applications including residential, commercial and institutional HVAC system, unit ventilators, fan coils PTAC, electrical cabinets and motor cabinets for protection from accumulation of dust and dirt.

PART# SIZE FUR2025 20" X 25" 1004536 30" X 32" 1000311 30" X 45" 1004081 30" X 62" Hammock Style Filter, 1 per pkg.



# **Poly Strand Throwaway Filter**

PART # 1"	Part# 2"	SIZE
10002	10043	10" X 20'
51888		11" X 20'
10017		12" X 12
10004	10044	12" X 24'
30009		14" X 16'
10006	10045	14" X 20'
10007	10046	14" X 25
	10047	15" X 20
10019	10100	16" X 16'
10009	10048	16" X 20
10027	10051	16" X 24
10010F	10049	16" X 25
10028		18" X 18
10029	1016564	18" X 20
10030	10052	18" X 24
10031	1016063	18" X 25
10011	10050	20" X 20'
10034F	10053	20" X 24'
10012	10054	20" X 25'
10040	1000529	20" X 30'
10038	10055	24" X 24'

## Filter Facts

Filter Lifespan. Filters should be changed approx. every 2 months depending

Consult the instruction manual to insure you are protecting your equipment.

Good - Better - Best. For throwaway filters fiberglass has been a "good" economical choice for many years, but now we are seeing a "better" poly strand version as well as affordable "best" pleated filters that remove much more particles from the air

MERV measures a filter's arrestance — a filter's ability to remove large airborne particles from the air — and dust-spot efficiency — its ability to remove small airborne particles — and assigns a number based on the filter's ability to remove the particles. Several types of air filters are common in commercial HVAC systems.

Contact a sales representative for a quantity pricing quote, and take advantage of great savings!

# FIBERGLAS

Series FGB Standard Grade coated media is recommended in light industrial and commercial systems that require lower resistance levels.

Standard Grade Coated Fiberglass - Media (Yellow)

Width 18530 16" X 20" 18531 16" X 25"


Standard Grade Coated Fiberglass - Media (Yellow)

18535 12" X 24" 18536 16" X 20" 16" X 25" 18537 20" X 25" 18539 24" X 24" 18540



## **Pad Holding Frames**

# Give us a call with your pad size!



AEROST/R

Permanent Pad Holding Frames are constructed of a durable 24 gauge galvanized steel frame. Pad and frame systems require no modification of existing hardware and allow for easy media pad replacements.

Series SC MERV 8 Standard Capacity Pleated Filters. 30-35% PART# 1" PART# 2" PART# 4" SIZE

AEROST/R

171111111111111111111111111111111111111	17111# 2	17111# 4	OIZL	
10364	10379	-	10" X 20"	
10366	10419	-	12" X 20"	
10367	10380	10393	12" X 24"	
10369	10381	-	14" X 20"	
10370	10382	-	14" X 25"	
10371	10383	-	15" X 20"	
10410	10420	-	16" X 16"	
10372	10384	10394	16" X 20"	
10411	10385	-	16" X 24"	
10373	10386	10395	16" X 25"	
10415	10387	-	18" X 24"	
10375	10388	10397	20" X 20"	
10416	10389	10398	20" X 24"	
10376	10390	10399	20" X 25"	
10377	10391	10400	24" X 24"	
-	10392	-	25" X 25"	
Disposable Pleated Air Filters, each				



Disposable Pleated Air Filters, each

## **Series HC1100 MERV 11**

Series HC1100 MERV 11 High Capacity Pleated Filters. 60-65%

Part# 2"	Part# 4"	Part# 5"	Size
19655	19667	1028440	16" x 20"
19657	19668	1027579	16" x 25"
19661	19670	-	20" x 20"
-	19672	1027580	20" x 25"
19664	-	-	24" x 24"



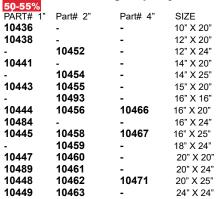
Honeywell

AEROST/R

## **Series HC MERV 10**

**NEROST/IR** 

## Series HC MERV 10 High Capacity Pleated Filters.





Part#	SIZE
1011116	15-3/4" x 24-3/4" x 4-3/8"
1019348	19-1/2" x 19-1/2" x 4-3/8"
1015871	19-3/4" x 24-7/8" x 4-3/8"
1011848	24-1/8" x 19-5/8" x 4-7/8"

#### **Series MERV 13**



#### MERV 13 Green Pleat (LEED) Pleated Filters. 89-90%

Part# 2"	Part# 3"	Part# 5"	Size
21519	-	-	16" x 20"
21521	1028446	-	16" x 25"
1033198	-	-	18" x 18"
21524	-	-	20" x 20"
21525	-	-	20" x 24"
21526	-	1028452	20" x 25"
21527	_	_	24" x 24"







## **Honeywell PopUP Media Filter.** MERV 11

Part#	Sizes
POPUP1620	16 x 20 x 5 (16" x 19-3/4" x 4-1/2")
POPUP1625	16 x 25 x 5 (16" x 24-3/4" x 4-1/2")
POPUP2020	20 x 20 x 5 (20" x 19-3/4" x 4-1/2")
POPUP2025	20 x 25 x 5 (20" x 24-3/4" x 4-1/2")

# **Ceiling Registers**

Part # Dimension
WG401 4"
WG501 5"
WG601 6"

Adjust-A-Vent
Adjustable air diffuser with extended base. Keeps your ceiling clean, air flows away from the mounting surface with this easy to install and remove, dual flow air supply and air exhaust diffuser. Stainless steel grip-clip, extra thick foam gasket. Snow White finish.

#### **Return Air Grilles**

Part # Dimension
RG126-01 6" X 12"
RG146-01 6" X 14"
RG186-01 6" X 18"
RG206-01 6" X 20"
RG246-01 6" X 20"
RG306-01 6" X 30"

🕝 Imperial

📵 Imperial

#### Plastic Standard 3/16" Return Air Grilles

Aesthetically-pleasing finish. Easy to install, easy to remove and clean. Durable Polymer resin. Dent, scratch, and heat distortion resistant. Snow White finish.

## Floor Registers



#### **Plastic Heat Floor Registers**

High strength durable polymer resin, easy to clean, easy finger tip louver control.

<b>3" x 10"</b> White	RG0222	
Almond	RG0219	200
Brown	RG0203	*46())
Pewter	RG1994	** O. C.
4" x 10"		
White	RG0246	White
Brown	RG0234	
Pewter	RG1995	
4" x 12"		
White	RG0267	<u>//</u>
Brown	RG0257	
Pewter	RG1997	
2-1/4" x 12	"	Brown
White	RG0179	
Brown	RG0168	
Pewter	RG1996	
2-1/4" x 14	"	
White	RG0198	40
Brown	RG0189	Pewter

**Metal Heat Floor Registers** 

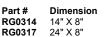
All-steel construction, widespread air diffusion, easy-to-operate damper control, rolled fin for strength and safety, painted with durable powder-coat finish



#### D96ZW

Premium Air Register Deflector.

Helps keep air away from plants, furniture and drapery. Made from high quality, durable plastic and comes complete with 2 magnets. Adjustable from 8" - 14".



RG0320 30" X 8" Metal Cold Air 2" Projection Grills

All-steel construction, 1/3" fins set at 20° angle, 2" base extension, durable white powder-coat painted finish



**RG0550** 30" X 8" **RG0432** 16" X 10"

#### Metal Standard 3/16" Flange Sidewall Grilles

One-piece all-steel construction, 1/3" spaced fins set at 20° angle, 3/16" margin turnback, painted white with durable powder-coat finish.

Part #	Dimension			Justion	inl
RG0033	14" X 6"			Manadacta	ing Group"
RG0049	16" X 6"				
RG0057	18" X 6"				6
RG0077	24" X 6"		=3:	===	
RG0095	30" X 6"		=3:		
					7
RG0042	14" X 8"				
RG0053	16" X 8"	и			
RG0061	18" X 8"				
RG0086	24" X 8"				

#### Metal Standard 7/8" Return Air Grilles

One-piece all-steel construction, 1/3" spaced fins set at 20° angle, 7/8" margin turnback, painted white with durable powder-coat finish



RG0104 30" X 8"

Looking for commercial ceiling diffusers or grilles?

We can help. Call us today for your needs!



# filters . motors . parts . solenoids

# Humidifier

White, Rodgers



PAD-A04-1725-052

White Rodgers Skuttle Replacement Humidifier Pad approximatly 11-1/2" x 9-3/4" x 1-3/4".







404073-02

Lau humidifier plates for L-40 (pkg. of 5)





404718-01

Lau humidifier valve button





404368-02

Humidifier media pad

8" X 24" for VA-2



404606-01

Lau humidifier float assembly with valve

404701-01

Lau humidifier float only

Lau humidifier water pan









GF-990-53

General Aire Solenoid Water Valve. (24V, 3.5GPH)

GF-109942

General Aire Solenoid Water Valve. (24V, 6GPH)



Lau humidifier media wheel

#### UHS24

404384-01

Universal humidifier solenoid. Replaces over 32 OEM models. Fittings incl. 24V





Honeywell



Honeywell



HC22A1007

Honeywell Humidifier filter pad 9-1/2" x 10"

HC26A1008 Honeywell Humidifier filter panel 10" x 13"

#### Honeywell

**HC22E1003** 9-1/2" x 10"





431290-01



District Colonia



miliosinios Lucias

New!



HC26E1004

10" x 13"

Honeywell Humidifier Pad with AgION Coating

#### 990-13

GeneralAire Humidifier Pad with frame. Use with legacy models. 12" x 9-3/4"W x 1-1/2"D

#### GF-81-15

GeneralAire Humidifier Evaporator Pad. 9"Dia x 7-1/2"W x 1/2"D

GF-GA10

GeneralAire Humidifer Pad 10"L x 9-1/2"W x 1-7/16"D





#### H-40

#### Lau Evaporative Plate-Style Humidifier.

The simplest furnace-mounted humidifer to add some much needed moisture to the air of your home.

- Non-Powered
- Plates sold separately (404073-02)

#### Honeywell

# HE200A1000 Honeywell TrueEASE Basic Evaporative Flow-Through Humidifier.

17 gal. per day

Easy to install with quick snap bypass direction adjustment. Easy to replace pads.

- Versatile fit designed for more jobs.
- Fast installation for labor and time savings.
- Operational noise reduction for humidity comfort without the ear aches.
- Includes HumidiPRO Digital Humidity Control
- Capacity: 17 gal/day (64L/day)







#### **DS-PFT**

**Desert Spring Pulsed Flow-Through Humidifier.** 13 gal. per day For those who prefer the convenience of disposable evaporative media. Saves up to 80% of the water

- The water supply solenoid valve is pulsed on for approximately 2-4 seconds, to soak the entire evaporative pad.
- Light weight, compact design.
- Comes complete with all installation parts and humidistat control.
- Capacity: 13 gal/day (50L/day)



## GF-81

## GeneralAire Legacy Drum Humidifier.

16 gal. per day

A portion of the heated air from the furnace passes through a water-soaked pad where it absorbs additional moisture and then returns for distribution throughout your home.

- Inspection window to easily check the condition of your vapor pad and water pan.
- Easy-Access Lift-Off Cover
- Split drum design allows easy removal of evaporator sleeve
- Includes MHX3 Manual Humidistat
- Capacity: 16 gal/day (60L/day)



















# **Baseboarders**



# **Instantly transform baseboard** heaters from ugly to awesome!

The Do It Yourself installation process does not require the use of any tools or hired help.

## "Elliptus" Style, now available!



Elliptus is the first radiator cover to use the gentle curve of an ellipse to add elegance!





FC006-LT



CP005



WB001

#### **Elliptus Style Panels**

BA001-24 24" Length Panel BA001-36 36" Length Panel BA001-48 48" Length Panel BA001-60 60" Length Panel BA001-72 72" Length Panel BA001-84 84" Length Panel

EC005-RT Closed Right Side End Cap EC005-LF Closed Left Side End Cap EC006-RT Open Corner Right Side EC006-LF Open Corner Left Side **CP005** Solid Coupler Piece WR001 Wall Bracket\*

Elliptus is the first radiator cover to use the gentle curve of an ellipse to add elegance! \* Only needed if floor to top measurement is 7-1/4" or less, the back plate has already been removed, or you are installing baseboard heaters in a new construction.



#### **Baseboarders Basic Panels** BC001-36 36" Length Panel

BC001-48 48" Length Panel BC001-60 60" Length Panel BC001-72 72" Length Panel EC004-RT Closed Right Side Endcap EC004-LF Closed Left Side Endcap **CP004** 

Solid Coupler Piece Inside Corner 90° Wall Bracket\*

FC004-LF FC004-RT IC004



Easy slip-on baseboard heater covers. One-size-fits-most geometry. Made of a lighter 24 & 22 Gauge steel. Clean & modern at a great price. \* Only needed if floor to top measurement is 7-1/4" or less, the back plate has already been removed, or you are installing baseboard heaters in a new construction. Two year guarantee not to rust.

#### Measuring Guide








Use this helpful guide for measuring. If your measurements qualify you are good to use either of these 6-3/4" Basic or Premium models.

If your measurements do not qualify you will need the WB001 wall bracket.



#### Baseboarders Premium BB001-24

BB001-36 36" Length Panel BB001-48 48" Length Panel BB001-60 60" Length Panel BB001-72 72" Length Panel BB001-84 84" Length Panel EC001-RT Closed Right Side Endcap EC001-LF Closed Left Side Endcap EC002-RT Open Right Side Endcap EC002-LF Open Left Side Endcap **CP001** Perforated Coupler Piece IC001 Inside Corner 90°

24" Length Panel

Inside Corner 135° (Bay Window Appl.) IB001

OC001 Outside Corner 90° **OB001** Outside Corner 135° WB001 Wall Bracket\*

Easy slip-on baseboard heater covers. The original one-size-fits-most geometry. 22 Gauge panels, 18 Gauge endcaps. Visually melts into any type of home decor. \* Only needed if floor to top measurement is 7-1/4" or less, the back plate has already been removed, or you are installing baseboard heaters in a new construction. Lifetime guarantee not to rust. Also available in tall 8-3/4" height

IC004

**WB001** 

## fans . heaters . blowers

#### Honeywell



#### **D-HZ316N**

Honeywell Ceramic Heater.

- Black finish.
- 1500 watt adjustable thermostat
- Variable heat settings
- Overheat protection
- High quality safety plastic backup thermal circuit breaker.



#### H005135

Prestige Portable Ceramic Heater.

- Power indicator light
- 2 heat settings 750W and 1500W
- 4 position switch
- Adjustable thermostat
- Safety protection





KP1210 48"

King Electric portable baseboard heater.

- 1000W, 120v, 8.3A
- Built-in thermostat
- Safety tip-over switch
- 6ft cord and plug
- 3-1/8"W x 7-1/4"H x 48"L





#### PHTR-9

King Quartz Radiant Tower Heater

- 600/1200W 2 heat settings
- Adjustable thermostat
- Tip over & overheat protection
- 6ft cord and easy carry handle





#### PUH1215T

King Portable Personal Utility Heater

- 750/1500W 2 heat settings
- 216CFM fan, adjustable thermostat
- Ceramic element
- 6ft cord and easy carry handle

⊕ king



Warning Requires 240V 30 amp NEMA 6-30R receptacle

#### PGH2448TB

King Garage/Shop Heater

- 240/208V, 4800/3600W
- Wall/ceiling bracket
- KBP-K2
- SureStop limit protection
- 6ft cord, SS element







**KBP1230** 120V 950W to 2850W **KBP2406** 950W to 5700W 240V 6ft cord kit for KBP2406

King Electric Garage/Shop Heater.

Pic a watt allows choice of wattage. 16ft air throw, built-in thermostat 13.5"H x 10.5"W x 11.5"D, 26lbs

📆 king



#### PH-16

King Comfort Cube Fan Heater - 750/1500W, adjustable thermo-

- Ceramic element, safety features
- Hi/Low/Fan only and off settings
- 6ft cord, overheat protection

⊕ king



#### EKB2440TB

King Electric Garage/Shop Heater. Quick heat 3850W element, long life bearing motor, universal mounting bracket, 240V, 20A, 2 pole, 600sqft coverage, built-in thermostat

🛈 king



#### PHM-1

King Electric Portable Utility Heater. 1300/1500W, 120V, 4 position fan only/low/high/off, Safety tip-over switch, 6ft cord, carrying handle, adj. thermostat

🛈 king



King Electric Mini Portable Heater. Yellowjacket, 1500W, 120V, 216CFM fan, 6ft cord, Adj. tilt control and heat settings, comfort handle

🛈 king



#### RSH1215

King Electric Radiant Infrared Quartz Heater

- 1500W. 120V
- Wall/ceiling mounting bracket
- Aluminum housing

⊕ king



#### PSH2440TB

King Yellow Jacket Junior Portable Heater

- High power 3750 watts, 20amp, 13,000BTU
- 300CFM fan, 6ft cord
- Good for areas up to 450sqft

∰ king



SRP126-6

SRP126-12 12 SRP126-18 18

SRP126-24 24'

SRP126-50 50° SRP126-75 75

King Electric Self Regulating Heating Cables. For a variety of pipe freezing protection appl. Suitable for metal & plastic pipes, 16ga wire, 6w/ft at 4°C, will not overheat when overlapped, pre-terminated w/30" grounded plug and end splice.

dyson

Visit us online for our full selection of Dyson fans and heaters!

www.amresupply.com

#### GLACIER.





F000300 12" High velocity floor/desk fan. 3 speed, 120V. Adjustable tilt head.

# **Looking for something** more permanent?

Visit page 86 for our selection of ceiling fans





office or light commercial use.

WCANARM:



F000505 16" Oscillating Desk Fan. 3 speed, 120V, easy assembly. Ideal for home, HVF18F 18"

Canarm High Speed Floor/Table Fan. 3 Speed, 1/5HP, 120V, 6ft cord, tilt adjustments, Can be wall mounted, 3800CFM on high speed

WCANARM:



WMKD24-3SP 24" Stationary WMKD24-OSC 24" Oscillating

Canarm Commercial Circ Fan. Creates a gentle air movement. 3 Speed thermally protected motor, industrial grade aluminum blades, OSHA guard, c/w 10' 120V grounded cord, wall mounting hardware. 30" also available.

WCANARM:



PBKD30-3SP 30" Stationary PBKD30-OSC 30" Oscillating Canarm Commercial Circulating Fan. 3 speed, 1/4HP, 120V, non oscillating, 10ft cord, thermally protected motor



GLACIER.



F000625 20" Glacier Box Fan. 3 Speed rotary switch, plastic grills and blades



GLACIER.



F000555 16" Glacier Oscillating 16" Pedestal Fan 3 Speeds, adjustable height, 120V, with cord & plug, easy assembly.



# window. thru the wall. portable. dehumidifiers

# Air Conditioning

# Call for

Frigidaire® Home Comfort Collection, Efficient designs save you energy and are better for budgets and the environment. Cost saving features, such as Energy Saver function, which maximizes energy efficiency while keeping you comfortable. The ultimate flexibility, with features like our remote control thermostats, you can create a relaxing atmosphere that adapts to your needs.



VARRANTY **ON ALL MODELS!** 

## WINDOW UNITS





BTU Model # Size H x W x D FGRC0844U1 8,000 13-7/16" x 18-1/2" x 16" FGRC1044T1 10,000 14-1/2" x 19" x 24-5/8" FGRC1244T1 12,000 14-1/2" x 19" x 24-5/8"

Wi-Fi cool your room anywhere, anytime from your smart device. Works with Amazon Alexa and with The Google Assistant. Sleek new design. Effortless scheduling with the Frigidaire Smart App. 115V. 3 fan speeds, 3 cool settings.

#### WINDOW UNITS





Model# BTU Size H x W x D FFRA0511U1 5,000 12" x 16" x 15-1/4" Frigidaire Window A/C.

Mechanical thermostat, 2 fan speeds, 2 cool settings, 2-way air direction, anti-bacterial mesh filter

Model #	BTU	Size H x W x D
FFRE0533U1	5,000	12" x 16" x 15-1/4"
FFRE0633U1	6,000	13-7/16" x 18-1/2" x 15-1/2"
FFRE0833U1	8,000	13-7/16" x 18-1/2" x 17-1/2"
FFRE1033U1	10,000	14-1/2" x 19" x 21-1/2"
FFRE1233U1	12,000	14-1/2" x 19" x 21-1/2"

Electronic controls, 3 fan speeds, 3 cool settings, 8-way air direction, remote control, anti-bacterial mesh filter, auto fan, energy saver mode, sleep mode, filter check function, 24 hour on/off timer, clean air ionizer.



Electronic Control, Universal Fit TTW Remote Control, 115V. 14-1/2"H x 24"W x 20-1/2"D

THROUGH THE WALL UNITS

<u>Accessories</u>

Model#

EA108T Through the wall sleeve, 18"D (Sleeve cut-out dimensions 15-5/8"H x 25-15/16"W)

EA109T Through the wall decorative grille

BTU





Model # FFPA0822U1 8.000 27-11/16" x 13-9/16" x 14" FFPA1022U1 10,000 27-11/16" x 13-9/16" x 14" FFPA1222U1 12,000 30-1/8" x 18-5/16" x 15-5/8" FFPA1422U1 14,000 30-1/8" x 18-5/16" x 15-5/8" **MODELS WITH HEATER** 4,000 BTU Heat FFPH1222U1 12,000 30-1/8" x 18-5/16" x 15-5/8" FFPH1422U1 14,000 30-1/8" x 18-5/16" x 15-5/8" Frigidaire Portable A/C.

Single hose, elec, controls, 3 fan speeds, 3 cool settings, oscillating air swing, remote control, low volt. start-up, sleep mode, filter check function.

#### **WINDOW UNITS - Vertical**

Model # BTU Size H x W x D FFRS0822S1 8,000 20-1/4" x 14-1/5" x 23-1/2" 10,000 20-1/4" x 14-1/5" x 23-1/2" FFRS1022R1

Electronic controls, 3 fan speeds, 3 cool settings, 4-way air direction, remote control, anti-bacterial mesh filter, auto fan, energy saver mode, sleep mode, filter check function, 24 hour on/off timer, clean air ionizer.

## **DEHUMIDIFIERS** 24 hour on/off timer.

Model # Per Day Size H x W x D FFAD3033R1 30 Pint 20-1/2" x 13-13/16" x 10-1/2' FFAD5033R1 50 Pint 24-7/16" x 15" x 11-5/8" **FFAD7033R1** 70 Pint 24-7/16" x 15" x 11-5/8" **FFAP7033T1** 70 Pint w/ Pump 24-7/16" x 15" x 11-5/8"

Frigidaire Dehumidifiers. Electronic thermostat, 2 fan speeds, energy star, low-temp operation, bucket full indicator, auto shut off, continuous drain feature, anti-bacterial filter, digital humidity readout, check filter light, 24 hour on/off timer.





# refrigeration . sealers . kits . cleaners



Check the Amre website for our full selection of in stock compressors!



**R414B REPLACES** R-12 R409A R-500 R-416A R-134A R-420A R-401A RB-276 R-401B

Refrigerant



**R410A** Air Conditioning Refrigerant



R422B (NU22B) REPLACES R-407C R-22 R-417A R-422D



**R134A** Refrigeration and HVAC Refrigerant



**944KIT** 

AC/R Leak Sealant HVACR super seal. Professional formula for most residential systems. 1 1/2 Ton/5.3



**971KIT** 

Leak Sealant Super seal Total 1 maintenance kit. Small systems. 230 btuh/.067KW 18,000 btuh 1 1/2 Ton /5.3 KW



**972KIT** 

Leak Sealant Super seal Total 2 maintenance kit. 1.5 ton/5.3KW up to 5 ton/17.6KW



**947KIT** 

AC/R Leak Sealant Super seal. Small systems. 230 btuh/.067KW systems up to 18,000 btuh/5.3 KW



## **973KIT**

Leak Sealant DryR Moisture eliminator. Prevents acid formation, increases efficiency and life cycle of unit.



**946KIT** 

Leak Sealant Super Seal Premium Pro™ kit. Permanently seals leaks and great for preventive maintenance.



VAC235Q 1 Quart VAC235G 1 Gallon Vacuum Pump Oil



84-FT-30 1/8" x 2" x 30"

Foam Tape

84-PT-30 1/8" x 2" x 30' Cork Tape



357-20 18oz Saf-N-Kleen™ Aerosol Solvent Coil Cleaner. High-solvency formula quickly and easily dissolves









**CCHD-1G** 3.78L

All Temp Heavy Duty Coil Cleaner. Self-rinsing coil cleaner. Removes stubborn deposits. For outdoor use



**58CT** 1/2" x 6'

78CT 3/4" x 6'

Foam Pipe Insulation. Semi-slit 25/50 rated gray closed cell.



70-AF1500 15" x 24"

#### 70-AF1525 24" x 25ft

Universal Air Conditioning Foam Filter. Use with any brand that takes a foam filter, can be cut to size. 1/4"



#### 4210463RW

Condenser coil cleaning brush. Cleaning coils improves efficiency and saves energy on cooling equipment with accessible coils.



UFC1 Universal Fin Comb.



Fin Comb Set. 6 of the most popular size fin comb sizes to straighten and clean evaporator and condenser fins



276

**HVAC** 

# Fire Safety

# extinguishers . pull stations . boxes

Class A: Ordinary combustibles such as wood, cloth, and paper

Class B: Flammable liquids such as gasoline, oil, and oil-based paint

Class C: Energized electrical equipment, incl: wiring, fuse boxes, circuit breakers, machinery & appliances

Part # Size ULC Rating **21008346** 2.5 1-A. 10-B:C 21008350 2-A:10-B:C **21008347** 5.5 3-A, 40-B:C **21008348** 10 4-A, 60-B:C **21008349** 18 6-A, 80-B:C



This line of extinguishers utilize a multi-purpose dry chemical agent suitable for Class A, B, and C fires. These extinguishers can address any and all of your specific fire hazard needs. c/w wall brackets. #466400 (vehicle bracket) for 4lb and 5lb, order separate.




Steel Fire Extinguisher Cabinet
Surface Mount, Removable Front Panel Can Be Padlocked White E-Coat Finish.

Part# W н Model FXC-5 20.5" 2-1/2 - 5lb 5" 8" **FEC-10** 10lb 6.25" 24" 10.5"



#### ML-165

Fusible Link. 165degF, 1-10lb load rating, 1"centers, 1-1/2" bearing length. Used commonly on fire dampers, mechanical door releases for fire doors and other uses



**GL-004K** Mirtone 10/pk FA06 Couch/IBM 10/pk 27165P Edwards each

Pull station replacement glass break rods







STI-1200



STI-1250

STI-1100

Stopper II (Fits virtually any pull station)

STI-1100 Flush mount with horn STI-1200 Flush mount without horn

STI-1250 Flush mount water resistant without horn STI Protective Polycarbonate Cover. Helps stop false alarms

Easy install. for flush mount. UL Listed, FM Approved. Horn models have choice of 95dB or 105dB.

Spacer adds 2" depth. See website for full size specs.

Please consult with local authorities regarding rules & regulations of replacing and/or repairing fire alarm monitoring systems.

#### MS-401

Single stage metal pull station N.O. Durable aluminium and finished in red. An abrasion resistant label w/large, raised letters provide clear legible instructions. These stations are non-coded, single or double action devices which initiate an alarm when pulled



## **AA44**

Fire Service Key Box. Red metal box with reflective fireman's hat for high visibility. Designed to hold the building's service keys. Equipped with (2) breakaway padlocks, common identification building key tags and mounting hardware. 5.5"H x 4"W x 3.5"D



Fire Safety

**AA65** Padlock

AA12 Keyed for Peel Region

- Fire Safety Plan Boxes 13"H x 13"W x 4"D
- weather resistant
- highly visible reflective graphics
- include key tags
- mounting screws/wall anchors and either (2) padlocks or (2) keys depending on locking system required.

NOTE: Boxes being installed in the City of Toronto require Padlocks (AA65). Boxes being installed in the Region of Peel requires Keys for Peel Region (AA12). Check with your local Fire Department for locking system requirements.



#### **FLB291**

Fire Log Book #291 Canadian Edition. This nationally accepted log book has over 100 pages of forms to record all your fire protection equipment maintenance duties. Step-by-step procedures detail the inspections and tests for: Fire Alarm, Emergency Lighting, Exit Lights, Emergency Power Systems, Fire Separation, Portable Fire Extinguishers





#### STI-6400

Exit Stopper Multifunction Door Alarm

- Helps prevent unauthorized exits/entries
- 95 or 105 dB alarm
- Set for 30 seconds, 3 minutes or indefinitely
- Can be used as an annunciator



#### STI-6200

Fire Extinguisher Theft Stopper - Alarm helps prevent theft and misuse

- Mounts easily next to extinguisher
- 95 or 105 dB alarm when activated - Deactivation cable for maintenance









# signs



#### **WS27**

Break-Off Heavy Cast Aluminium Fire Dept. Cap with red enamel paint. Includes (2) J-Bolts made of corrosion-resistant metal. Fire Department simply breaks the cap with hydrant wrench to gain access to the swivel connections. Great for theft protection. Overall size: 3.5"



#### **WS03**

Break-Off Cast FD Connection Cap. Great for theft protection! This "Easy-Off (Kwikap) Cap" is designed to be secured internally on the inside female thread of the swivel connection. Set flanges are adjustable to suit any 2.5" (65mm) female hose thread. Overall size: 3.375" x 3.375"



#### G-112

Self-Adhesive Glow-in-the-dark flexible vinyl Exit sign. Glows up to 8hrs. Very visible in normal lighting. Will not wear out. Abrasion resistant. Adheres to non-porous surfaces like cement block, brick, unpainted drywall, etc.) Red lettering on phosphorescent background. 12" x 8"



#### SIG32A

High Quality Glow-in-the-dark Plastic Exit Sign. 12" x 8". Includes (2) self-adhesive arrow stickers. Durable, non-electrical, non-toxic, non-radioactive, explosion proof, minimal installation and maintenance expense, washable. Easy installation: Two-sided tape on reverse. 5 minutes of light exposure (fluorescent, mercury vapour or metal halide light) on the face will provide 26+ hours of illumination.

#### Signage



#### **BL-106**

Sign. "Fire Extinguisher - In Case Of Fire Break Glass". Self adhesive. 2" x 6"



#### **BL167**

Sign. "Fire Door Keep Closed". Self adhesive. 6" x 12". UV ink



#### G-113

Self-Adhesive Glow-in-the-dark flexible vinyl Arrow sign. Glows up to 8hrs. Very visible in normal lighting. Will not wear out. Abrasion resistant. Adheres to non-porous surfaces like cement block, brick, unpainted drywall, etc.) Red arrow on phosphorescent background. 8" x 5"



#### SIGA37

High Quality Glow-in-the-dark Arrow, Plastic. 14 x 3.5". 5 minutes of light exposure (fluorescent, mercury vapour or metal halide light) on the face will provide 26+ hours of illumination. c/w 2 sided tane



BL-115



BL-174 8" x 5" **BL-115** 8" x 10"

Self adhesive no smoking sign.



#### SI65FB

3D First Aid Sign, 5"W x 6"H per face. Plastic, 3D angle mount, flush side panels equipped with holes for mounting.



#### SI99E

3D Eyewash Station Sign, 5"W x 6"H per face, Plastic, 3D angle mount, flush side panels equipped with holes for mounting.



3D Fire Extinguisher Sign, 4"W x 12"H per face. Plastic, 3D angle mount, flush side panels equipped with holes for mounting.



#### **SI14**

90° Fire Hose Sign, 4"W x 18"H. Plastic, 90 degree mount, twosided sign equipped with holes for



Rigid Standard **SI88A** Direction Glow-in-the-dark SIG88A Down/Left Down/Right SI88B SIG88B SI88C SIG88C Up/Left Up/Right SI88D SIG88D

Stairwell Exit 8"W x 8"H. Plastic. Equipped with tape on reverse for mounting. (Up/Left shown)



Vinyl Sticker SI01P Plastic

SI01SA Silver Alum.

SI01SG Gold Alum.

Emergency procedure sign for buildings with a single-stage fire alarm and elevators. This wording option also includes extended caution instructions. 4"x7"



**SI02** Vinyl Sticker SI02P Plastic

**SI02S** Silver Alum.

SI02SG Gold Alum.

Emergency procedure sign for buildings with a single-stage fire alarm and NO elevators. This wording option also includes extended caution instructions.

#### SI75SP

Surveillance Sign, 6"W x 6"H. Plastic. Equipped with tape on reverse for mounting. Can also be drilled to interior or exterior wall or siliconed to rough surfaces.



# eye . face protection . first aid

#### First Aid

#### Regulation Kits - Plastic



Kits contain economic bulk supplies that can be readily accessed when needed. They are ideal for manufacturing settings where a wide variety of first aid items are required. All kits are weatherproof and plastic containers. All North bulk kits are ANSI Z308.1-2003 compliant. Check with your local government agencies for minimum requirements, specific kits may be required in each province.

#### Ontario

WCB

**830020E** #1: 1-15 employees **830025E** #2: 16-200 employees

<u>Manitoba</u>

8311300 Standard Kit 1-25 employees

**Saskatchewan** 

**8312100** #1: 1-9 employees **8312200** #2: 40 - 99 employees

**Alberta** 

**8311400** #1: 1-15 employees **8311500** #2: 10-49 employees **8311800** #3: 100+ employees

**British Columbia** 

**8311100** Basic Level 1 6-30 employees

# New!

878 Container
878-500 Internal Liner
Frost Stainless Steel Biomedical
Sharps Disposal System. Once full,
just throw whole internal liner away.

#### **Eye Protection**



Clear

Part # Lens
7092500BLM Blue Mirror
7092500AFC Clear

**7092500YEL** Yellow Black Frame Wide-Vision Safety Glasses. Integrated silicone nose pads. Impact resistant polycarbonate lenses provides 99.9% UV. Scratch resistant coating.



Part # Lens
7037000AFC Clear
7037000IOM Indoor Mirror
Spider X-10 Safety Glasses
Soft PVC wraparound frame with foam
liner inside the lens frame. Complete
with temple arms with strap attachment. Features a polycarbonate lens
with 99.9% UV. Impact Resistant Lens.
CSA/ANSI Z87.1



Part # Arms/Lens
7095000CLR Clear
7095000YEL Yellow
7095000GRY Grey

Jazz Jammer Safety Glasses Light-weight wrap -around design. Molded nose-piece. Frameless PC Lens construction with scratch resistant coating. Impact Resistant polycarbonate lens provides 99.9% UV protection. ANSI Z87.1/CSA Z94.3-07



#### 7020000CLR

Fits over most prescription eyewear. Also can be worn as regular safety glasses, very good coverage, wide field of view. Lenses are protected by North's exclusive 4A coating (anti-fog, anti-scratch, anti-UV, anti-static)



#### 7091000CLR

JS200 Light-weight Impact resistant Nylon Frame, nose piece, bayonet style temples, polycarbonate lenses, 99.9% UV, scratch resistant coating, ANSI Z87.1/CSA Z94.3-07.



# **7240000** Head gear only

#### 72R4501PCC

Visor for head gear Polypropylene molded face protector. Adj. ratchet suspension, Leatherette sweatband, tension knobs for easy visor positioning Flip-up visor, visor sold separate





#### G1100

Gaurdian EyeSafe™ faucet
-mounted eyewashes convert
any faucet into an emergency
eyewash station without
interfering with normal faucet
operation, diverter valve w/pull
knob, 55/64"-27 female thread
w/adaptors (15/16"-27, 13/16"-27
and 3/8" IPS)





#### S19-200B

Bradley Faucet Mounted Eyewash Station. Universal Mount for Standard and Gooseneck Faucets. 55/64" x 27 thread (male). c/w adapters 15/16" x 27 (female) and 13/16" x 27 (female)







**32-000454-0020** 16 oz. bottle **32-000455-0020** 32 oz. bottle





**32-000460-0020** w/16 oz bottle **32-000461-0020** w/32 oz bottle Wall station eye wash.





#### 7501

Portable gravity operated eyewash station. FDA approved (34.1 L) tank. ABS plastic eyewash heads with .4 gpm (1.5 L). Flow rate over 15 min. Label-mounted operating & maintenance instructions. Stainless steel wall bracket (unit must be hung).

Additive not included - Order separately.

# respiratory . hearing . head protection

#### **Respiratory Protection**



75301500 Small 75302500 Medium **75303500** Large

ValueAir Small Basic Half Mask. Elastomeric construction for comfort, efficiency, and cost effectiveness.



770030S Small 770030M Medium 770030L Large

North 7700 Series Half Mask. Silicone facepiece material conforms to facial features. Easy to clean, extremely durable. Can be adapted to PAPR or Supplied Air.



75S5200 Medium

3000 Series Soft Silicone Facepiece. NIOSH Approved. Lightweight, collapsible headstrap easy to adjust with a "drop down" comfort crown for rest position. Recommended for Paint, Pesticides, Lead Abatement, Asbestos, Mold Abatement etc...

# Don't be bugged by bugs!

Visit page 283 for our selection of insect repellents



N75003 2/pk

North Safety organic vapors and acid gas cartridge. NIOSH approved, Can be used for the North 5500, 7700, 5400 and 7600 Series face pieces



each

P100 S Series filter cartridge for

respiratory masks. Organic Vapour/





7401100 50/box Disposable comfort mask for protection against non toxic dust & pollens. Not NIOSH approved.



7450200 5/pk General purpose dust masks. Full mouth and nose protection.



7450100 3/pk 74002AO 20/pk

N95. Approved for 95% efficient protection against non-oil particulates.



74006AO 10/box

75105310

Acid Gas

Odyssey N95 Masks w/valve Approved for 95% efficient protection against non-oil particulates. For welding on aluminum or steel. Soft pre-shaped nose cushion and adjustable headstrap





77200AO 6 pairs/pk 77200AO 200/pk

DePlug Disposable Ear Plug NRR 29. Specially formulated polyurethane foam material offers excellent comfort and is non-allergenic. Tapered fit shape provides effective and comfortable fit



7751000 3pr/pack DePlug Tapered Fit Polyurethane NRR 29 Corded Ear Plugs

# New!



#### 7758500-RET

Earplug Band Hearing Protector. Meets CSA & ANSI requirements. Easy to clean.

#### 77008AO

Degil XP 008 Headband Earmuffs. Designed for professional use for Xtreme protection. NRR 26dB, meets CSA Class "A"

Spacious cups for most ear sizes Wide shaped ear cushions with pressure equalization air openings



# 7870105



Traffic cone orange. Non reflective

#### **Head Protection**



#### 81CHP00WHT White 81CHP00YEL Yellow

Head-Guard Pinlock ANSI. Provides crown impact & penetration force transmission protection and dielectric protection up 20 20kV. Shell molded from 100% high density polyethylene. Weight 12 oz. Nape strap wraps around the bottom of the back of the head to provide incredible stability and helps to keep the hat in position when bending over. Complete with P.P.E. slots that accommodate a variety of protective equipment such as earmuffs, face shields, etc.

request.



#### 81CR000WHT White 81CR000YEL Yellow

Wave CSA Type 2 Ratchet Suspension Hard Hat. Provides crown and lateral impact & penetration force transmission protection and dielectric protection up 20 20kV. 100 % high density polyethylene with special UV radiation protection additive. Low profile design for comfort, stability, and compliance. 17oz (481grams), multi-positional suspension adjustment, flame retardant foam liner, Heat exhaust & Rain channels



# clothing . knee . back protection . harness



**PVC-45W**Nitrile Bib-style apron, multipurpose.
35" x 45". 20ml

Great for Bed Bug Protection!



8214270M Medium
8214270L Large
8214270XL X-Large
GenVec Coverall w/El hood/wrist/
ankles. Zippered front, serged
seams w/elastic wrists, ankles,
hood w/face opening. Microporous Material.



82P3070-L Large
82P3070-XL X-Large
Gen Vec Lite Disposable Coveralls.
Polypropylene 40 gsm material with sewn seams, zipper front, attached hood, elasticized face opening, elastic wrists and ankles.



**7825301-RET** Orange **7845375-LXL** Lime Green **7825376LXL** Lime Green Reflex 5 point tear away vests.

Great for Bed Bug Protection!



**8214600** Shoe Cover, 100/pk Made of lightweight. Durable tear and puncture resistant material that will not absorb liquids.



SHUBEEDB 50/pk Regular SHUBEEDBWP 40/pk Waterproof Shubee Original Shoe/Boot Cover. For service industry professionals. Prevents tracking dirt and dry debris. Strong, breathable material. Fits up to size 18 boot.



9550
Non woven polypropylene shoe covers. Textured bottom for skid resistance. Elastic on top for easier on/off. Extra pliable material for greater flexibility in movement. 100 per bag, sold by the bag





MY-12201 Ice Cleats. Aggressive spike helps prevent dangerous slips and falls, one size fits most, durable material for long lasting effectiveness.

# CleanBoot



Reusable Boot/Shoe Cover. Slips on and off easily without lacing or ties, Unique carpet grip sole, Reusable durable fabric is easily cleaned.



8537010-25 25ft 8537010-50 50ft

Pro Series Roofers Kits - Packaged in a durable carry bucket. Basic Harness, vertical lifeline, 3 ft Shock Absorbing Lanyard. Panic Model A.



85-009-00 Fallpro Supi

Fallpro Supreme Full Body Harness, lightweight breathable back support pad. Fully adjustable 5 points for max comfort (2 shoulder, 2 leg and 1 chest). Padded leg straps.





#### 8513310-E4

6' Shock pack lanyard w/snap hook gate strength 3.6K. Lightweight, 3/4" die-cut snap hooks, heat-cut to prevent fraying, user weight 100-254lbs



**8526500** 50ft **8527500** 100ft Vertical lifeline w/snap hook



#### 8511100

6 ft Web Lanyard with locking snap hooks. Forged Steel Double Locking snap hooks at each end. Connecting device in a personal fall arrest, work positioning or travel restraint system



85010-1D-STD

Basic Full Body Harness.
Standard size, adjustable dorsal
D-ring, adjustable chest strap,
3-point comfort adjustment,
sewn pelvic strap

#### **Back Support/Harnesses**



10-10000-LRG Large 10-10000-XLG X-Large Super Economy back support with sewn on suspenders





9224

Knee pad - Tradesman Super lightweight comfort, double adjustable straps, extra foam protection, thick soft inner lining, Black



#### 9223

Heavy Duty Knee pads. Super lightweight comfort. Single adjustable 1-1/2" wide strap. Thick soft inner lining.



24-48hr shipping to almost anywhere in Canada!

# Amre is a full line distributor for





Call us for a competitive quote on any of your safety needs!



# work . gardening . outdoor



1033-M M 1033-L L 1033-X XL

**Watson Hard Time Gloves** 

- -"Be safe, be seen" hi-vis orange and reflective fingertips
- Microfibre/PVC palm
- Heavy duty TPR impact protection on fingers, thumb and knuckle bar



1010-M M 1010-L L 1010-X XL

Watson The Shank Gloves

- -"Be safe, be seen" hi-vis orange and reflective fingertips
- Microfibre palm
- Heavy duty TPR impact protection on fingers, thumb and knuckle bar



**1095-M** M 1095-L L 1095-X XL

Watson The Yardbird Gloves

- -"Be safe, be seen" reflective fingertips and strips
- Microfibre palm

Made for a

**198S** S

198M M

- Slip-on style cuff



1098-M M 1098-L L 1098-X XL

Watson Jail Break Gloves

- -"Be safe, be seen" hi-vis orange reflective fingertips and piping
- Microfibre palm
- Neoprene knuckle bar provides protection



Made for a Woman's Hand

**1012-S** S 1012-M M 1012-L ∟

Watson JailBird Gloves

- -"Be safe, be seen" hi-vis orange reflective fingertips and strips
- Microfibre/PVC palm
- EVA knuckle bar provides protection



1051-M M 1051-L L 1051-X XL

Watson The Breakdown Gloves

- Cut level 5
- AX Suede Microfibre/Silicone palm
- Heavy duty TPR impact protection on fingers, thumb and knuckle bar



198L L Womens Fresh Air Gardening

- Glove. - Air flow mesh back
- Microfibre palm
- Hooded fingertips & knuckle bar
- Snug fit elastic wrist w/velcro closure



**314** Men 307 Women Game of Thorns Long Gardening Gloves.

- Hard-wearing microfibre leather.
- Synthetic leather laminated PVC gauntlet cuff.



005-M 005-L 005-XL XL

Watson Flextime gloves.

- Full grain goatskin leather palm.
- Leather hooded fingertips & knuckle bar reinforcement
- Form-fitting spandex back.
- Snug fitting elastic wrist with secure velcro closure

Amour



- Work Armour Gloves Microfibre palm
- Foam padded palm patches
- Spandex back - Silicone printed fingertip
- PVC thumb
- Fingers and knuckle bar



104X

fits all

Leather Gloves.

- Economy
- Split cowhide leather
- Cotton drill back
- Elastic wrist

**Premium Full-Grain** Leather



4002-L 4002-XL XL

#### Red Baron Work Glove. - Full-grain cowhide leather

- Cotton drill back
- Shirred elastic wrist
- Slip-on style safety cuff

Work Armour



004-XL XL

Wingman Work Glove.

Microfibre palm

004-M

004-L

- Hooded fingertips
- Form-fitting spandex back - Shirred elastic wrist
- Slip-on style cuff



Watson #TapThat Glove.

- 13gg fine nylon shell
- Nylon/Lycra liner with New Foam Nitrile conductive coating on palm and fingertips
- Works on all touch screen devices-Snug-fitting seamless knit wrist



Watson True Grit Hi-Vis Gloves.

Fully dipped HPT™ coating with unique crisscross patterned palm. "Be safe, be seen" with hi-vis safety yellow Slip-on style neoprene cuff for easy on/off





5501


8 oz. Cotton Glove. Stronger grip with PVC Dots. Glove breathability pulls sweat away from hands for comfort.



322-M M 322-L L 322-XI XL

Flash Lite Glove

- High visibility poly/cotton - Seamless knit with a rubber coated



- Watson Stealth. Black on black
- Nitrile coated gloves Breathable nylon back.



M 353-L 1 XL

Watson Stealth Dynamo gloves.

S

- Cut level three
- Aramid fiber shell with foam
- Nitrile coating - Cut resistance
- Superior wet grip.



393-L 393-XL Watson Stealth Slip Stream gloves.

- Foamed nitrile coating
- Extreme grip,
- Triple thread seamless
- Knit shell for comfort & strength,
- Ergonomic fit.









# winter . work . insect repellents. sunscreen



9374-M 9374-XL X-L

- Heavyweight 'Heat Lok' lining
- Exceptional comfort and warmth
- Soft  $\dot{\&}$  breathable cotton fleece shell
- Drivers style





#### 94006HW-L 94006HW-XL

- Winter Lined
- Full grain cowhide
- 3M Thinsulate™ C100 lining
- Reinforced knuckle bar
- Hooded fingertips - Rubberized safety cuff



#### 603-L ∟

Winter glove liner, perfect for added warmth in cold conditions. Snug fit wrist,

## Thinsulate



#### 9005W-M M 9005W-L 9005W-XLX-L

Watson Flextime Winter gloves.

- 3M Thinsulate™ C40 lining
- Full grain goatskin leather
- Spandex back Elastic wrist & Velcro® closure

poly cotton blend.





#### 9503-L 9503-L L 9503-XL XL

North of 49 mitts. 3M Thinsulate™ LiteLoft lining is a high density lightweight material to ensure maximum warmth in cold climates.

## Thinsulate



9281 One Size North Paws Thinsulate Gloves. Warm 3M superior hand protection in cold conditions. Great for: Construction, Farm & Ranch, General Purpose, Industrial

#### 9396-L 9396-XL X-L

Watson velcro closure, polar fleece, microfoam nitrile coating resists oils, acids, caustics and alcohol. Excellent grip in both wet and dry conditions.



Thinsulate

North of 49 gloves. 3M Thinsulate™ LiteLoft lining is a high density lightweight material to ensure maximum warmth in cold climates.





9010W-M 9010W-L 9010W-XL

**9010W-XL** XL 3M Thinsulate™ C40 lining. Heavyweight microfibre foam padded palm. Fingers and knuckle bar, Snug-fitting neoprene wrist with secure Velcro®



Thermal lining. Hard-wearing doubledipped sandy foam nitrile coating, hi-vis safety yellow nylon seamless knit. Water resistant barrier. Snug-fitting knit wrist



302-XL XL, 12/pr Watson Gloves Junk Yard Dog

- Heavy duty rubber latex palm
- Superior abrasion resistance.
- Sure-grip crinkle textured
- Exceptional wet/dry grip. - Poly/cotton seamless knit shell

Sherpa Lined!

New!



#### 94002-L 94002-XL XL

Red Baron Sherpa Lined Work Glove.

- Full-grain cowhide leather
- Shirred elastic wrist
- Slip-on style safety cuff



**11101**Doktor Doom Maximum Strength Mosquito Repellent 30% Deet, 230a



#### 12435

Croc Bloc Heavy **Duty Aerosol Insect** Repellent. 28.50% DEET 150G / 5.29oz



## 99501

**Doktor Doom Jungle** Juice Deet Free Insect Repellent 200gram Eco Can Spray



#### 12435A

Croc Bloc Insect Repellent Pump Spray. 30% DEET 120ml / 4oz



#### 99500

Convenient Single Use!

lent Towelette.

12405

5.8GM

Doktor Doom Jungle



Juice Deet Free Insect Repellent 100mL Pump Spray

Croc Bloc Insect Repel-



# **Extra Large!**

#### 12350

12340 Croc Bloc Broad Spectrum Sunscreen 4oz / 120ml bottle.

Croc Bloc Broad Spectrum Sunscreen 34oz / 1000 ml Bottle with pump.

#### Convenient Single Use!

## 12310

Croc Bloc Broad Spectrum Sunscreen 10ML Packet.





# insect. bed bug



# Don't let the bed bugs bite!



Not Approved for use in BC or Ontario



11606 450g 66305 682g

Kills Bed Bugs and residual control of bed bugs. Long lasting residual insecticide. Excellent for mosquitos, ants, face flies, horn flies and stable flies.



Approved for all provinces



44404 400g(14.29 oz) Kills Bed Bugs

"Hi-Pressure Fogger" ideal for use in areas with a heavy infestation of insects. Use in larger areas - unscented. Flushes insects from hiding and kills once in contact. 1 oz. treats up to 1000 cubic feet.



Not Approved for use in BC or Ontario



**44303** 70g 44202 150g BED BUG FOGGER - Kills Bed Bugs. "Hi-Pressure Fogger" ideal for use in areas with a heavy infestation of insects. Use in larger areas - unscented. Flushes insects from hiding and kills once

in contact. 1 oz. treats up to 1000

cubic feet.

**Looking for an** effective and humane way to deter birds?

Let AMRE help you design a bird spike solution! 1-800-661-9891



Not Approved for use

500g

spray - Kills Bed Bugs. Offers

bugs. Unscented, also works on

cockroaches, fleas, ticks, aphids

House & garden insecticide

control and contact kill of bed

long term RESIDUAL

66303

in BC or Ontario



Not Approved for use in BC or Ontario



88101 500g Indoor/outdoor insecticide -Kills Bed Bugs

Contact spray only – you must spray the bug to kill the bug and has NO RESIDUAL ACTIVITY this is ideal for use on mattresses and other fabrics where bed bugs are present. Unscented



Approved for all provinces



Approved for all provinces



Approved for all provinces



Works from up to 20ft away. Rapid contact kill and residual kill when return to nest

Foaming spray works up to 8ft

away. Instant kill and knockdown.



170g Metered Release Insecticide. Fits most standard metered dispensers. Unscented. Dispense for 30 days at 7.5 minute intervals. Covers 6000sqft.



22109 500q

Sleep Tight Bed Bug Spray. Indoor space and contact spray. Works on most insects including ants and cockroaches



**44808** 400g

Approved for all provinces



Approved for all provinces



For a full selection of **Pest Control** products!

www.amresupply.com/ **Safety> Pest Control> Bedbug Control** 



22201 300g Bed Bug & Household Insect Blaster.

Maximum strength household space and contact pest spray. Works on most insects including ants, cockroaches etc.



22103 500g 60 Day Residual Cockroach and Insecticide Spray. Extremely effective 60day control of roaches. Works on other insects including Bed



Safety

# **Pest Control**



#### 330431 Blackout Heavy Duty Bedbug Interceptor. A more rigid stronger furniture leg mount bed bug climb up stop. Put on furniture leg to prevent infestation from mattresses etc...



330394 CLIMB UP A simple but effective means to establish if Bed bugs exist and prevent moving up to the mattress. Simply place under each leg or castor of the mattress/boxspring support frame.



#### 99403

Pest Pistol. Insecticide powder applicator which is used to control insects. Use to disperse Pyrethrin Powders and Diatomaceous . Earth Powders.

Great for ants and bed bugs



Great for ants and bed bugs



Great for ants and bed bugs



**99202** 600g Insecticide Powder. Premium Pyrethrin. Doktor Doom Go Green. Effective against ants, cockroaches, silverfish, spiders, earwigs, sowbugs, crickets, certain beetles, boxelder bugs, fleas, bed bugs etc...



99208 200g **99300** 1Kg Baited Insecticide. Contains Diatomaceous Earth. Doktor Doom Go Green. Use as dust or spray. Indoor/Outdoor. Effective against ants, fleas, silverfish, spi-

ders, wasps, earwigs, bed bugs, beetles and many more...



328705 200g The Exterminator Professional Insect Dust.

Targets ants, roaches, bees, wasps, bed bugs, spiders and much more.



Great for ants and bed bugs

For successful control of ants,

328702 200g

Killer Dust.



99502 3.8L Wipeout Ready To Use Indoor-Outdoor Residual Insecticide.

Kills Ants, Carpet Beetles, Cockroaches, Crickets, Earwigs, Silverfish, Sow bugs and Spiders.



Great for ants and bed bugs



**99407** 5Kg Pail BeGreen Premium Fresh Water Diatomaceous Earth Insect Killer. Commercial Grade. Ready-for-use insecticide dust effectively knocks down and kills a huge range of pests including ants, bedbugs, cockroaches, beetles, fleas etc.

Apply with hand or power dusters.



313082 482g Konk 499. Crawling insect killer. Indoor/outdoor. Great for ants, spiders, cockroaches and more



Tip! Use #99206 directly into ant hill and surround the area with #11606 to create a barrier and eliminate the nest!



99206 544g Foaming Residual Outdoor Ant Eliminator. Nozzle and formula are designed to produce a foam that reaches ants where they hide.

To be used with bait traps ONLY



440103 1Lt Green Way ant killer bait. To be used only with bait traps. Ants will take back to kill colony.



440104 Ant bait cafe station. For use with ant bait



For a full selection of our Safety products! visit www.amresupply.com/Safety>

# mouse . moth . fly





#### CM-812SD

Moth Traps. 2/pk includes pheromone lures that will attract moths up to 12ft radius.



#### CM-915

Gold Stick Fly & Wasp Trap. Perfect for those who prefer inconspicuous control. Plan on window sills or hang in areas of high activity. Use indoor or outdoor.





#### CM-9144SD

Bug & Fly Catcher. 4 Rolls per package. No dangerous chemicals. Fast and safe with no odour. Catches flies and bugs 1-1/2" x 25"





#### CM-724

Baited insect and roach glue traps. Tent style. Lay flat against baseboard etc... Once in trapped forever just throw away and replace with new trap. 4 traps per package.



#### 453361

Yellow Jacket Bee/Wasp Trap. Easy to use container for catching flies, bees and wasps. Use with liquid attractant.





#### CM-602

Mechanical Mouse Trap. Classic snap trap provides a fast kill with instant trigger response. Contains 2 pieces





#### CM-402

Scent baited glue trap scented with peanut butter. Larger size for larger pests like rats. 5-1/4" x 10-3/8". For larger pests its is recommended to tape or stick to floor.



#### CM-102

Mouse catcher - glue trap, non toxic, disposable and ready to use. Contains 2 pieces





#### CM-606

Trap w/1 Glue Board

#### CM-48-72

2pk Repl. Boards

Multicatch Mouse Trap. Galvanized box with 2 entrance doors see-thru lid. No setup or assembly required. Child and pet safe. Traps over a dozen mice. Reusable. Use with glue trap or live catch trap.



# **453103** Rat Trap **453106** Mice Trap

Trapper T-Rex captures rodents with a ferocious snap of its patented teeth. Superior trigger sensitivity and velocity make rodent escape virtually non-existent. Easy, safe baiting.



#### **453201** Black

Multi-Catch Mouse Trap.

More attractive design with easier to clean tunnel. No window.



#### 454011 Ketch All Mouse Traps

454058 Clear View Lid

Wind-up mechanical trap captures up to 20 mice. Paddle wheel is triggered when mouse reaches centre of tunnel. Constructed of galvanized metal. Order clear lid separate for easy viewing.



#### 453204 Black

Little Pete Narrow Multi-Catch Mouse Trap. Half the size of conventional models, fits in areas larger sizes will not.




Note: The 6 panel name has changed but you can still count on the same quality. Bostonian is now Colonist.

The Colonist® has a textured surface with a modified cove and bead sticking profile



#### Colonist Moulded Panel - Hollow Core

Colonist Six Panel Interior Door Slab. 1-3/8"



\*6'/8" (80") standard height, textured finish



IELD WEN Ask us about special orders and customizing options!

#### Bostonian Moulded Bi-Fold - Hollow Core Bostonian Six Panel Door, 1-3/8"

**BOSTBIFOLD18X80** 18" (1'/6") x80"opening **BOSTBIFOLD24X80** 24" (2'/0") x80"opening **BOSTBIFOLD30X80** 30" (2'/6") x80"opening **BOSTBIFOLD36X80** 36" (3'/0") x80"opening

\*Approximate finished height is 78-3/4" made to fit 80" openings. For larger openings use 2 of the above sizes. (EX: for a 5 ft. opening use 2 x 30")

special quotes available on large jobs



#### Primed Hardboard - Hollow Core

Flush Interior Door Slab, 1-3/8"

PHSLAB18X80 18" (1'/6") x80" PHSLAB24X80 24" (2'/0") x80" PHSLAB28X80 28" (2'/4") x80" PHSLAB30X80 30" (2'/6") x80" PHSLAB32X80 32" (2'/8") x80" PHSLAB34X80 34" (2'/10") x80" PHSLAB36X80 36" (3'/0") x80"

\*6'/8" (80") standard height



# JELD WEN

#### Primed Hardboard Bi-Fold - Hollow Core

Flush Door, 1-3/8"

PHBIFOLD18X80 18" (1'/6") x80"opening PHBIFOLD24X80 24" (2'/0") x80"opening PHBIFOLD30X80 30" (2'/6") x80"opening PHBIFOLD36X80 36" (3'/0") x80"opening

\*Approximate finished height is 78-3/4" made to fit 80" openings. For larger openings use 2 of the above sizes. (EX: for a 5 ft. opening use 2 x 30") special quotes available on large jobs



The Via Accordian Doors offers value and durability in a solid PVC panel door with flexible vinyl hinges. 6'8" high. Pre-assembled, track and hardware included.

#### VIA

Part# Size Colour VS3680K 36"W X 80"H OAK VS3680H 36"W X 80"H WHITE **VS4880K** 48"W X 80"H **VS4880H** 48"W X 80"H WHITE



Other models available give us a call!





The Jeld-Wen difference, **Quality counts!** 

Not all items available at all locations. Subject to additional freight costs on out of local city delivery locations.

#### **Hollow Core - MDF Frame**

- 1-3/8" Door
- 1-5/32" MDF Top + Bottom rails
- Blocking behind panels for support
- 2 Particle board lock blocks
- 1/8" HDF Facings

(construction may vary by region)

#### **Special Order Options**

- Solid Core
- 1-3/4" Door
- 8' Height





# locks . deadbolts . levers . knobs . lock sets

#### **RESIDENTIAL GRADE - LOCKSETS - knobs & Levers**



#### Villa - Professional - All Metal Parts

S. Steel (C32D) Pol. Brass (C3) Satin Chr. (C26D) Function 34-FV5334 34-FV1134 34-FV1334 Passage 34-FV5324 34-FV1124 34-FV1324 Privacy Entrance (Keyed) **34-FV5314** 34-FV1114 34-FV1314

Locksets featured here are 6-in1 adj. latch, drive-in or mortise. 2-3/8" or 2-3/4" backset. Lifetime mechanical warranty Weiser compatible keyway.



#### Basic Ball - Builders Series

Function Satin Chrome (C26D) 36-D4205SC Passage 36-D4203SC Privacy 36-D4210SC Entrance (Keyed)

Locksets are 4-in1 adj. latch, drive-in or mortise. 2-3/8" or 2-3/4" backset. Lifetime mechanical warranty Weiser compatible keyway.



#### Hampton - Professional - All Metal Parts

Function S. Steel (C32D) Satin Chr. (C26D) 33-D7434 34-FV7634 Passage 33-D7424AR 34-FV7624 Privacy Entrance (Keyed) 33-D7464AR 34-FV7664

Locksets featured here are 6-in1 adj. latch, drive-in or mortise. 2-3/8" or 2-3/4" backset. Lifetime mechanical warranty Weiser compatible keyway.



Builders Series

#### Harrison - Builders Series

Function Satin Chr. (C26D) Satin Nickel (C15) 36-D8205SC 36-D8205SN Passage 36-D8203BSC 36-D8203BSN Privacy 36-D8210CSC 36-D8210CSN Entrance (Keyed)

These levers include 4-in-1 adj. latch for drive-in and mortise, fully reversible, Fit doors 1-3/8" to 1-3/4" thick, easy to install, all metal

construction, 25y mechanical warranty. Fire rated available



#### Orleans - Builders Series

Satin Chr. (C26D) Satin Nickel (C15) Function 36-D8305SC 36-D8305SN Passage 36-D8303BSN Privacy 36-D8303BSC Entrance (Keyed) 36-D8310CSC 36-D8310CSN

These levers include 4-in-1 adj. latch for drive-in and mortise, fully reversible, 2-3/8" or 2-3/4" backset. Fit doors 1-3/8" to 1-3/4" thick, easy to install, all metal construction, 25y mechanical warranty. Other finishes available



#### Perspective - Builders Series

Satin Chrome (26D) Function 36-D6205SC Passage 36-D6203SC Privacy Entrance (Keyed) 36-D6210SC

Locksets are 4-in-1 adjustable latch, drive-in or mortise, 2-3/8" or 2-3/4"

backset, Weiser compatible key-way on keyed lever.

#### RESIDENTIAL GRADE - DEADBOLTS



Single Cylinder - Professional S. Steel (C32D)

Pol. Brass (C3) 33-D4164 Satin Chr. (C26D) 33-D4964

Double Cylinder - Keyed on both sides

S. Steel (C32D) 34-FV417 Pol. Brass (C3) 34-FV497 Satin Chr. (C26D)

Professional series, Lifetime mechanical, 5 yr. powder finish warranty. 6 in 1 universal latch. Drive-in or mortise, 2-3/8" - 2-3/4" backset. Weiser compatible keyway. Full 1" deadbolt for security, 2pc. prevents access by wrench or crow bar, high security strike.

#### LIGHT COMMERCIAL - DEADBOLTS



#### Single Cylinder - Commercial Grade

Function Satin Chrome (C26D) Stainless Steel (32D) Mortise 32-F470 32-F450

Grade 2 Light comm/res. deadbolt - single cylinder. Schlage "C" 6 pin compatible keyway 2 3/4" Backset. 3 hour fire rated.



#### Beverly

Function Bronze/Satin Chrome, (9/26D)

**WAC101** Passage Privacy WAC301 **WAC501** Entrance (Keyed) Storeroom/Exit **WAC581** 

Locksets featured here are 6-in1 adj. latch, drive-in or mortise. 2-3/8" or 2-3/4" backset. Lifetime mechanical warranty Weiser compatible keyway.





## Single Cylinder - Commercial Grade

Bright Brass (C3) Satin Chrome (C26D) D9471X3 D9471X26D

Grade 2 Light comm/res. deadbolt - single cylinder. Adaptable to Doors

1 1/4" to 1 3/4", 2 3/8" & 2 3/4" Backset, 6 way latch drive-in mortise





#### The Smart alternative to mastering! Perfect for property management!

Concealed master cylinder





Single Cylinder

GD9471-X26D-SMTBSL Satin Chrome (26D)

#### **Dual Cylinder**

GCD9571-26D-SMTBSL\* Satin Chrome (26D) Weiser Deadbolt with Smart Keyway. Grade 2 light duty commercial/residential. Fits 1-3/8" to 1-3/4" with 2-3/8" or 2-3/4" backset. Mortise latch style. Other finishes available. \*Dual cylinder allows mastering of top concealed cylinder



Order by 4pm for 24-48hr shipping to almost anywhere in Canada!





= ilco

# latches . pins . tools . strikes





DRIVE-IN: old style

MORTISE: old style

#### **LEGACY**

#### Mortise

A52460SL 2-3/8" - 2-3/4" adj. Passage/Privacy A52460DL 2-3/8" - 2-3/4" adj. Entrance (Keved)

#### **Drive-In**

Beverly style. Please call for newer style latches 2010

# New!

# **Taymor Locksets Only**

#### Mortise

= ilco

33-SS9098 5 Deadlatch (Keyed)

33-SS9099 5" Deadbolt

Taymor latch, for knob sets only, won't fit levers. Stainless Steel (C32D)

2-3/8" - 2-3/4" adj. A50469 Passage/Privacy Weiser Legacy Old Style Latches

Latches fit Weiser knobsets prior to 2010 and current









**Mortise** 

**820046-003** 5"

Weiser Latches

deadbolts from 2018



820061-26D 5" Deadlatch (Keyed)

Fits most new Weiser entry knobs and

Deadbolt





33-SS9101 33-PB9101

1 1/8" X 2 3/4' "T" Type w/adj. tab

33-SS9111 St Steel St. Steel 33-PB9111 Pol. Brass Pol. Brass 1 1/8" X 2 3/4" Square

33-PB9112 Polished Brass 1" X 2 1/4" Deadbolt Strike

Ilco Key cutting machines. Cuts auto, residential and commercial keys. See web for specs and

044-SPEED Semi-Automatic additional models

### 045-SPEED Manual

Ilco Key cutting machines. Cuts auto, residential and commercial keys. See web for specs and additional models



#### **LKG-001**

5-N-1 Key Gauge, For Kwikset, Schlage, Weiser, Weslock, and Master.

Small size (3-3/8" x 2-1/8")



LFT005 Plug followers, light weight, Durable, White Delrin, reflects light for pinning. (2) schlage, weiser, universal and kwikset



#### 115**S**

Cylinder springs (short) Phosphor Bronze, Compatible with Kwikset, Sargent, Weslock, Weiser, and Yale Cylinders .115 Short Vial/100 per Pack



101F

A1145E (6 Pin) "E" (6 Pin) "F" WEISER - 50pk

W1555 (WR5) Also Taymor compatible

**Popular Keys:** 

FALCON - 50pk

A1054WB

1145C

1145E

1145F

101C

For newer style Weiser locks use blank 1176

Other brands available, see our website! www.amresupply.com

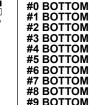








**#9 MASTER** Master Cylinder Pins 50/Pk.



#4 BOTTOM #5 BOTTOM #6 BOTTOM **#7 BOTTOM** #8 BOTTOM **#9 BOTTOM** 

Bottom Cylinder Pins 50/Pk



## WSR115

Constructed of Heavy-Duty Steel Leak proof Seal-Tight Cover 8 Brass Master Pins - sizes: 2-9 **Brass Driver Pins** 10 Brass Bottom Pins - sizes: 0-9 Cap Retaining Pins Cylinder Springs

Dim:11-1/4" x 8-1/2" x 1-7/8"



#### Schlage and Weiser Rekeying Kit (Institutional)

**GRAPHITE** 30 g

Prevents Freezing &

Microfine.

Greaseless,

Odourless,

Lubricates

Dual-View Pin Tray. Pin sizes are enlarged and printed under a clear plastic tray, both above and inside the pin pockets for easy viewing at all angles. C/W Schlage & Weiser top and bottom pins, master pins, pins and springs





Mini Weiser Rekeying Kit

# Made of Super-Tough Polyethylene # 8 Brass Master Pins - sizes: 2-9 # Brass Driver Pins

# 10 Brass Bottom Pins - sizes: 0-9

# Cylinder Springs # Dimensions: 8"x5"x1-3/4"









# key holders . tags . blanks . key safe



Community specific boxes (excluding blank)

#### **Safety and High Security Key Boxes**

A high security key box system designed to give immediate access to locked buildings, elevators & other secured areas. Installation will allow faster access in case of an emergency. It will also prevent expensive forcible entry that sometimes results from emergency services being required.

Part#	Community	Part#	Community
AL-FD-STA	St. Albert, AB	AL-FD-E	Edmonton, AB
AL-FD-FHM	Fort McMurray, AB	AL-FD-L	Lethbridge, AB
AL-FD-MOO	Moosejaw, SK	AL-FD-REG	Regina, SK
AL-FD-SAS	Saskatoon, SK	AL-FD-SP	Sherwood Park, AB
AL-FD-WIN	Windsor, ON	AL-FD	BLANK
Others evelleb	la au vanisant		

Others available on request.

Kidde



Give away rings, 1000/box, made of zincplated steel spring wire

100/box <b>76200</b>	Dia. 3/4"
76400	1"
50/box	
77000	2"

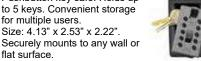


Nickel plated tempered steel rings, holds multiple keys securely. Resilient tempered steel won't loose shape even after repeated



#### 001365C

Pushbutton key safe. Holds up to 5 keys. Convenient storage for multiple users. Size: 4.13" x 2.53" x 2.22".



#### 001406

Pushbutton portable key safe. Holds up to 3 keys. Convenient storage for multiple uses. Sturdy metal with rubber shell.

Size: 4.44" x 5.75" x 1.8"



**RIOPEL** 

Kidde

001795 30 Keys 12.04" x 8.11" x 3.19" **001796** 60 Keys 19.53" x 13.62" x 4.76" **001797** 120 Key 19.53" x 13.62" x 4.76"

Steel key cabinet with keyed cam lock and 2 keys. Includes numbered key tags with key rings and lock location chart. Superior strength, more depth for larger key rings, keys hang directly on



28229

KEYTAG

2-3/16" x 1-1/8", paper

insert: ring 3/4". Assorted colours available. Sold each

1-1/4" Dia. 25/pk Sturdy metal-rimmed white paper tags. Ideal as price tags or product identification tags. Overlapping ring attached



#### **Hook Style**

Metal Mailbox Key Cabinets - Surface Mount

Part#	Description	Size
4908A	10 - Key Cabinet	9-1/2"H x 5-1/4"W x 1-3/4"D
4908B	15 - Key Cabinet	12" H x 10" W x 3" D
4908C	30 - Key Cabinet	12" H x 10" W x 3" D
4908D	60 - Key Cabinet	12" H x 10" W x 3" D
4908E	100 - Key Cabinet	22" H x 16" W x 3" D
4908F	200 - Key Cabinet	22" H x 16" W x 3" D
4908G	300 - Key Cabinet	22" H x 16" W x 6" D



Universal key cabinet tag. 1-1/2" x 1-5/8", ring 3/4". Assorted colours available. 25/pk



**KEKAB-TAG-NT** 

20/pkg (pre-numbered) **KEKAB-TAG** 

100/pkg. (blank) Fibre Key Tags, white, with hooks



Plastic

KL980/50BLACK black KL980/50RED red KL980/50DKBLUE blue KL980/50GREEN green KL980/50YELLOW yellow

Key tags, 50/pk. Other colours available



43651LL

Super 48 Key Bak®, Very highquality key reel with 48" retractable pull. Kevlar® cord. Clip on belt only. Ball-and-socket locking mechanism. Heavy-duty polycarbonate case



#### **KEKAB Style** Single-Tag KeKabs®

c/w lock, plastic key tags and chart.

on
abinet
Cabinet
Cabinet
Cabinet

Single-Tag KeKabs® - HPC's single-tag key security control system, c/w lock and key



**Shop online** www.amresupply.com





#### DOOR STOPS



25-P4634N Nickel
25-P4634B Brass
Wide angle hinge Pin Door Stop
w/Rubber Stop



**25-4650SR** Silver Kick Down Door Stop. 5"H, cast iron construction



J4573 Chrome Floor Door Stop with rubber bumper. 2"H, Solid brass construction. Threads in then has extra screw to hold in place. Meets ANSI



25-4671B Brass
25-4671N Nickel
Spring Flex Door Stop, c/w Screw &
Base, Plastic Tipped 3-1/8" L



J4547 Br. Chrome Floor Stop, 3-1/4" Tall, Brass. Cast brass door bumper with rubber; brushed chrome finish; mounts to floor. Meets ANSI standards.



24-48hr shipping to almost anywhere in Canada!



**74PB**Jumbo Wedge Door Stop. Plastic



J4592 Floor Stop Wrought steel with soft resilient rubber bumper, used on undercut doors up to 1-1/2".



**25-4613SS** Architectural door stop. Stainless steel type 304, black rubber bumper. 1-9/16"H x 1-11/16"Dia.

Screw included.



**25-D3080SC** Satin Chr. Door Guard w/screws alternative to the weld chain type door guard allows partial door opening while deterring forced access.



**37-4805** Brass Chain Door Guard, solid Brass, complete with screws.

**Door Viewers** 

25-D4846B

25-D4846N

plastic lens



**25-D4804SC** Satin Chr. Chain Door Guard, welded steel chain, complete with screws.

**25-4610DN** Satin Nickel Door Stop, High Profile, c/w Screws & Expansion Shields

25-4611DC Dull Chrome 25-4611DN Satin Nickel Convex Wall Stop

25-4612DC Dull Chrome 25-4612DN Satin Nickel Concave Wall Stop



25-4610DN



25-4611DN



25-4612DN



25-D4841B Brass 25-D4841N Nickel Door Viewer 160° Angle Of Vision, 15/32" Bore Size, Adj. 1-3/8" to 2-1/8" plastic lens

Door Viewer 180° Angle Of Vision,

9/16" Bore Size, Adj. 1 3/8" to 2 1/4"

Brass

Nickel

Fire Rated - 1.5 HRS.

37-B4820N Nickel

Door Viewer 160° Angle Of Vision,
15/32" Bore Size, Adj. 1-3/8" to 2-1/8"
glass lens



Fire Rated - 1.5 HRS.
37-B4825N Nickel
Door Viewer 180° Angle Of Vision,
9/16" Bore Size, Adj. 1-3/8" to 2-1/4"
glass lens



25-4608AL Aluminium

Architectural riser for use with 4609 & 4610

## hinges

5/8" RADIUS

#### **8000 SERIES PLAIN BEARING**

- Residential butt hinges
   Comes with #8 x 3/4" screws for both 3" x 3" & 3-1/2" x 3-1/2" hinge size
- Comes with #9 x 3/4" screws for 4" x 4" hinge size
- Packed in pairs w/screws in individual box.

#### 1/4" RADIUS



5/8" Radius	Satin Chrome

3" x 3" 25-PK8346A 3-1/2" x 3-1/2" 25-PK8346B 4" x 4" 25-PK8346C

#### **SQUARE CORNER**



Sq. Corner	Satin Nickel C15
3" x 3"	25-PK8244A
3-1/2" x 3-1/2"	25-PK8244B
4" x 4"	25-PK8244C

#### **4100 SERIES**

1/4" Radius

3-1/2" x 3-1/2"

3" x 3"

4" x 4"

#### Commercial 4-1/2" x 4" Template butt hinges

Satin Chrome C26D

25-PK8345A

25-PK8345B

25-PK8345C

- Conforms to government and commercial standards
- Made exact in size, gauge of metal, and screw hole location
- Meets or exceeds BHMA/ANSI A156.1 Grade 2 requirements
- Ball bearing type hinges must be used on door in conjunction w/door closers & all fire-rated openings
- Full mortise type
- Three pieces (1-1/2 pairs) per set
- Full set machine and wood screws incl.









4-1/2" x 4"	Satin Nickel	Satin Chrome
Template Sq.	C15	C26D
A. Plain bearing butt hinge	25-4169N	
B. Non-removable pin plain bearing butt hinges	25-4170N	
C. Ball bearing butt hinges	25-4172N	25-4172DC
D. Non-removable pin ball bearing butt hinges	25-4173N	25-4173DC

#### **3300 SERIES**

#### Single action spring hinges

- C-UL listed for fire doors
- Conforms to ANSI specifications
- Easily adj. spring tension
- One hinge package per box



C4

25-33

25-33

3-1/2" x 3-12" 5/8" RADIUS



Satin Chrome



4-1/2" x 4"



3-1/2" x 3-1/2" single action spring hinge 4" x 4" single action spring hinge 5/8" Radius single action spring hinges

1/4" Radius single action spring hinges

#### 3-1/2" x 3-1/2" single action spring hinge 4" x 4" single action spring hinge

## Sq. Corner single action spring hinges 3-1/2" x 3-1/2" single action spring hinge

4" x 4" single action spring hinge 4-1/2" x 4" single action spring hinge



11DBB	25-3311DCB
11DBC	25-3311DCC

25-3312DBB 25-3312DCB 25-3312DBC 25-3312DCC

25-3310DBB 25-3310DCB 25-3310DBC 25-3310DCC 25-3310DCD

Amre also supplies a full selection of commercial door hinges

www.amresupply.com



BF-161-SL Silver For covering 2-1/8" hole filler plates

BF-178-SL Silver

For covering 1-1/2" hole filler plates Also available in polished brass







**DSP-135-32D** For Deadbolts SP-135-32D For Knobsets Scar Plate used to convert 2-3/8" to a 2-3/4" backset; 3-1/2 OD. 32D satin stainless steel finish



## wrap arounds. guards

#### **Door Wrap Arounds**

Please note: other models and finishes available - give us a call!



#### For Cylindrical Door Locks w/2-1/8" hole, recessed

Part#	Backset	Door	Colour		
1-PB-CW	2-3/8"	1-3/8"	Polished Brass		
1-S-CW	2-3/8"	1-3/8"	Stainless Steel		
2-PB-CW	2-3/8"	1-3/4"	Polished Brass		
2-S-CW	2-3/8"	1-3/4"	Stainless Steel		
3-PB-CW	2-3/4"	1-3/8"	Polished Brass		
3-S-CW	2-3/4"	1-3/8"	Stainless Steel		
4-PB-CW	2-3/4"	1-3/4"	Polished Brass		
4-S-CW	2-3/4"	1-3/4"	Stainless Steel		
55-PB-CW	5"	1-3/4"	Polished Brass		
55-S-CW	5"	1-3/4"	Stainless Steel		
All above models have 2-1/8" hole size. Dimensions vary,					
see website for specs					

# For Deadbolts w/1-1/2" hole, recessed



Part#	Backset	Door	Colour
5-PB-CW	2-3/8"	1-3/8"	Polished Brass
5-S-CW	2-3/8"	1-3/8"	Stainless Steel
6-PB-CW	2-3/8"	1-3/4"	Polished Brass
6-S-CW	2-3/8"	1-3/4"	Stainless Steel
7-PB-CW	2-3/4"	1-3/8"	Polished Brass
7-S-CW	2-3/4"	1-3/8"	Stainless Steel
8-PB-CW	2-3/4"	1-3/4"	Polished Brass
8-S-CW	2-3/4"	1-3/4"	Stainless Steel
All above mo	odels have	1-1/2"	hole size. Approx. 4" x 4-1/2"

#### For Cylindrical Door Locks w/2-1/8" hole, recessed

Part#	Backset	Door	Colour
51-PB-CW	2-3/8"	1-3/8"	Polished Brass
51-SS-CW	2-3/8"	1-3/8"	Stainless Steel
61-PB-CW	2-3/8"	1-3/4"	Polished Brass
61-S-CW	2-3/8"	1-3/4"	Stainless Steel
71-PB-CW	2-3/4"	1-3/8"	Polished Brass
71-S-CW	2-3/4"	1-3/8"	Stainless Steel
81-PB-CW	2-3/4"	1-3/4"	Polished Brass
81-S-CW	2-3/4"	1-3/4"	Stainless Steel
All above mode	els have 2	-1/8" hole	e size. Approx. 4" x 4-1/2"



# Dbl. lockset 2-1/8" top hole, 2-1/8" bottom hole, recessed w/5-1/2" centres

Part#	Backset	Door	Colour	
256-PB-CW	2-3/8"	1-3/4"	Polished Brass	
256-S-CW	2-3/8"	1-3/4"	Stainless Steel	
258-PB-CW	2-3/4"	1-3/4"	Polished Brass	
258-S-CW	2-3/4"	1-3/4"	Stainless Steel	
All above models are approx. 4" x 12"				

## Dbl. lockset 1-1/2" top hole, 2-1/8" bottom hole, recessed w/4" centres

Part#	Backset	Door Colour		
484-PB-CW	2-3/4"	1-3/4" Polished Brass		
484-S-CW	2-3/4"	1-3/4" Stainless Steel		
All above models are approx. 4" x 9"				





U9976 Brass 1-3/4"
U9976 Stainless Steel 1-3/4"
Door edge reinforces and repairs door edge.
Assists in preventing forced entry. Use on wood or metal doors with mortise or drive-in latches.
Accommodates lockset or deadbolt with any backset. 1-3/8"W x 4-1/2"H x 1"D



**U9492** Stainless Steel Entry Deadlock Blank Door Repair Cover 1-3/4"W x 4-1/2"H x 4-5/16"D

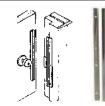
#### Commercial

LP-207-PB 2-3/4" X 7" Pol. Brass LP-207-SL 2-3/4" X 7" Silver Coated LP-207-DU 2-3/4" X 7" Duro Coated LP-211-PB 3" X 11" Pol. Brass LP-211-SL 3" X 11" Silver Coated LP-211-DU 3" X 11" Duro Coated

Blocker Plate Defenders for Outswinging Doors, Heavy Gauge Steel, fits 2-3/4" and 2-3/8" backsets, c/w mounting hardware



LP-307-SL Silver Coated LP-307-DU Duro Coated Reversible, fits over cylinder, lock removal NOT required, 3/8" offset. 2-5/8" x 7" x 1/8"



ILP-212-SL Silver ILP-212-BP Brass Door Defenders, Interlock for Swinging Doors, Protects Latch, Interlocks Door & Frame, Resists Jimmying & Prying





**25-3082DC** Dull Chrome Angle Plate Protects Door from damage caused by misplaced solid bar of door guard.

Satin Aluminium **25-KP828** 

25-KP830

25-KP832



Wall protector
Protects interior walls from
impact damage by shielding
contact point of wall and door
knob. Repairs damaged walls.
5", Vinyl, white

#### **Kick Plates**

Size

8" X 28" 8" X 30"

8" X 32"





8" X 34" **25-KP834** 10" X 34" **25-KP1034** Pkg. w/Robertson Screws, 0.50 gauge, Suitable for Metal/Wood Doors



STOP the draft! We have all your weatherstripping needs covered.

www.amresupply.com

## WINDOW



Sill & Patio

(l) Climaloc.



DOOR

Interior. Jambs & Thresholds

## HVAC



A/C. Water Heater & Ventilation

## SPECIALTY



Auto. Plumbing. Electricity & Insulation



CF10190 Aluminum CF10194 Brown, PVC CF10196 White, PVC RCR 36" threshold, white or brown PVC with vinyl bumper or heavy duty extruded aluminum with vinyl bumper, screws incl.





CFRP190 RCR 36" (91cm) Vinyl Bumper Threshold Insert For 10190



CF10534 Brown CF10535 White

RCR 36" doorsweep, PVC in white or brown with vinyl sweep, screws incl.



CF10530 Silver CF11535 White CFRP530 Vinyl refill only RCR 36" doorsweep, aluminum extrusion w/vinyl sweep, screws incl.



CF10570 White Interior 36" Door Sweep with fiber bottom.



CF10600 Silver RCR 36" doorsweep, incl. fasteners, aluminum with heavy duty reinforced rubber sweep



**CF20536** Grey Aluminum and neoprene 36" doorsweeps, heavy duty strength



CF10574 Brown CF10575 White RCR 36" (91cm) "U" Shaped Doorsweep, all vinyl



CF20574 Brown CF20575 White RCR 36" "U" shape vinyl doorsweep with fibers and rain deflector





CF74065

Slide & Save Door Bottom. Insulates heat and great to keep out odors! Easily glides on carpets, wood, tile etc... washable cover, fits interior or exterior doors. Just slide on! 36"L x 6"W x 1-3/8"H







CF10565 White 2 piece 36" vinyl adjustable door sweep, 3/4" to 1-1/2" "U" shaped w/fins, adjustable





CF10576

2 piece 36" vinyl adjustable door sweep, 1-3/4" to 2-1/2" "U" shaped for wood and metal doors w/fins adjustable

(l) Climaloc.



CI12781 42" x 64" CI12782 80" x 86" CI12783 64" x 210" CI12295 84" x 25' (ft)

Shrink Window Kits Install with a Hair Dryer





CI22295 84" x 110" Premium 0.9mm thick Insulating Kit. Shrinks Crystal Clear. c/w double sided tape 195'.



CR10050 1/2" x 5" x 36 1/2" CR10044 1/4" x 4" x 36 1/2" Aluminum commercial door thresholds.

## weatherization . weatherstripping . foam tape



(l) Climaloc



CF20740 Silver CF20745 White

RCR Anodized aluminum and rubber door set, 2 x 82", 1 x 36" includes 2 corner seals



CF20834 Brown CF20835 White

RCR Comfort Plus weatherstrip door set Climafoam on PVC frame with facia plate, 2 x 82", 1 x 36", incl. screws and 2 corner seals

Q Climaloc.



CF20824 Brown CF20825 White

Magnetic composite polymer for metal door. incl. screws and 2 corner seals. 2 x 81" & 1 x 37"

📵 Climaloc



CF10070 Silver CF10075 White CF10074 Brown

RCR Vinyl Climaloc door set weatherstripping, 2 x 82", 1 x 36", screws incl.

Alum.

(l) Climaloc.



CF20844 Brown CF20845 White

RCR Comfort Plus weatherstrip door set Climafoam on aluminum frame with facia plate, 2 x 82", 1 x 36", incl. screws and 2 corner seals (l) Climaloc



CF10694 Brown CF10695 White

RCR Climaloc weatherstripping door set, vinyl spring action, incl. 2 x 82", 1 x 36", screws incl.

Q<sub>1</sub> Climaloc.



Color

White

White

Color

White

White

White

White

White

White

Black

Black

Black

(l) Climaloc.

CF20734 Brown CF20735 White 2 x 82" & 1 x 36" set

CF65810 Brown **CF65811** White 82" Bulk/ea.

Climafoam replacement foam

Window Insulation Foam Tapes



Open Cell Size CF12001 3/16" x 3/8" x 16.4' CF12003 3/16" x 1/2" x 16.4' Closed Cell CF12005 3/16" x 3/8" x 16.4' CF12010 3/16" x 3/8" x 40' CF12011 1/4" x 3/8" x 9.8' CF12012 1/4" x 3/8" x 29.5' CF12013 1/4" x 3/4" x 9.8'

CF12014 1/2" x 1" x 15' CF12006 3/16" x 3/8" x 16.4' CF12007 1/4" x 3/8" x 9.8' CF12015 1/2" x 1" x 15' (l) Climaloc

Part# Actual Nominal O.D. Nesting Size ID Size **58CT** 5/8" 1/2" 5/8" 1-5/8" **78CT** 7/8" 3/4" 7/8" 2" 118CT 1" 2-1/8" 1-1/8" 1-1/8" 158CT 1-5/8" 1-1/2" 1-1/4" 2-5/8"

Pipe Insulation Extruded Foam reduces heat loss & condensation. Pre-slit, slips over existing pipes. Saves energy. 6ft length

🕖 Climaloc.



**CFSMOKE** 

Draft Detector. For testing air drafts, smoke detectors, air flow patterns, fireplaces & chimneys. Approx 30min of use. Perfect to check for heat loss!

CF12083 5/8" x 20' CF12084 3/4" x 15' CF12086 1" x 10'

CF12081 3/8" x 30'

CF12082 1/2" x 25'

Backer Rod. Simply fill the cracks and caulk! Grey color.

Climaloc



CF12748 V-weatherstrip 16.4' x 7/8". Self-



CF24020 2"x12" **EPDM Pipe and Duct Insulation** Wrap. 1/8" thick, vinyl faced. -30C to 100C, indoor/outdoor, heating, A/C refrigeration & plumbing.

Q Climaloc.



**PSID144** 1/4" to 1" Expanding Foam Tape. Selfadhesive to all surfaces. Expands gradually to fill seams and joints. Super Seal. 1"W x 13.1'L



CF12107 Electric outlet (8 pieces) and switchplate (2 pieces) weatherstripping.

## **Commercial Door** commercial locksets . pulls

#### **Entry Locksets - Grade 2**

Fully compatible with Schlage, Baldwin and Dexter. Matches Schlage 'C' keyway. Fits Doors: 1 3/8" – 1 3/4" (35mm to 45mm) thick. Bore Holes: Cylinder hole 2 1/8" (54mm) – latch hole 1" (25mm) Backset: 2 3/4" standard; 2 3/8", 3 3/4", & 5" are available. Strike: "T" Strike Handing: Fits right-hand & left hand doors.

#### **FEATURES:**

C-UL & UL listed, 3 Hour fire rated, Meets or exceeds requirements of BHMA/ANSI A 156.2 series 4000 Grade 1, In compliance with C.G.S.B. standards. Supplied with ASA strike-standard, Thru-bolted, Clutch mechanism on all locking functions.



## York - 8700/8900 Series Schlage C Keyway

Satin Stainless Steel (C32D)

	( /
Part#	Type
32-8910	Passage
32-8940	Privacy
32-8953	Entrance (Keyed)
32-8980	Storeroom/Exit
32-8993	Dummy
32-8970	Classroom



## Duke - 7900 Series Schlage C Keyway

Satin Chrome (C26D), 5" Lever Len.

Part#	Туре
32-7910	Passage
32-7940	Privacy
32-7953	Entrance (Keyed)
32-7980	Storeroom/Exit
32-7993	Dummy
32-7970	Classroom



#### Excalibur - Series Schlage C Keyway Satin Chrome (C26D), 4-1/2" Lever Len.

Part#	Type
32-4910	Passage
32-4940	Privacy
32-4953	Entrance (Keyed)
32-4980	Storeroom/Exit
32-4970	Classroom



## Citadel- Series Schlage C Keyway

Satin Chrome (C26D), 5-3/64" Lever Len.

/,
Туре
Passage
Privacy
Entrance (Keyed)
Storeroom/Exit





32-5570C26D Classroom

#### York - 8700/8900 Series

32-F470 Satin Chrome (C26D)

32-F450 S. Steel (C32D)

Single Cylinder Deadbolt. C-UL & UL listed, 3 Hour fire rated, ISO 9002. 6 Pin "C" keyway - fully compatible with Schlage & other "C" keyways, 2 3/4 backset supplied standard. Weiser keyway optional - available upon request (32-KRWCYL5)



# We carry 100'S of ToolS to help with any installation projects!

Visit us online!

www.amresupply.com

#### **PUSH PLATES & PULLS**

Pre Drilled & Counter Sunk, screws included, 0.50 gauge. Suitable for metal or wood doors

Rounded handle w/plate

PART# PULL **PLATE** H1411C28 15' H1410C28 9" 16" Pull Handle Only

Thru Bolts & Grommets Included

SATIN ALUM. SIZE 25-4007 7" Centers 25-4009 9" Centers

Plate Only

SATIN ALUM SIZE. 25-4115 3-1/2" x 15" 25-416 4 x 16"



## 8000 SERIES - Push Bar Panic Exit Device



#### FFATURES:

For doors from 28"x84" to 36"x96"

UL and C-UL listed. Meets or exceeds requirements of ANSI 156.3 -GR.2. In compliance with C.G.S.B. standards. Narrow profile pushpad. Non-handed (reversible). Minimum style width - 4 1/4". Suits doors up to 1 3/4" thick. Accepts standard cylinders [diameter 1 3/16"]. Deadlocking side latch with full 3/4" throw -stainless steel (Pullman type). Dark bronze & polished brass available, special order.

#### 900 SERIES - Pushbar Panic Exit Device - Aluminium Finish





#### R.H. PART# L.H. PART# 17-900ALRR 17-900ALLR

Exit only, no building acc. on ext. doors, c/w 38" bar

#### 17-950ALRR 17-950ALLR

Exterior access by key & thumb latch, c/w 38" bar

17-SS800AAL Cylinder "C" Schlage keyway

C-UL & UL listed for safety (not fire rated). Reversible for RHR or LHR, Dogging function standard, Heavy Duty, 4 Outside trims available, Accepts standard North American cylinders, Suits doors up to 2" (51mm) thick, Roller strike included, Standard Cross bar 38" (97cm), Chrome plated steel 48" (122cm) bar available, \*Cylinders not included



## Commercial Door

An alternative to knob or lever handles. Available for any Adams Rite Series 4500 or 4700 deadlatch (except 4750) or MS+1890 lock/latch. 1-3/4" door thickness. Satin Aluminium

Adams Rite Hand 4590-02-00-628 11-2020L

Outside of left hand door or inside of right hand reverse.

4590-04-00-628 11-2020R **PUSH TO RIGHT** 

Outside of right hand door or inside of left hand reverse.

Cam can be ordered separately, use part # 4580 (11-2015C)



861B-26D-41 (CG3XCAD) Cylinder guard ring, fits all standard mortise cylinders, silver finish

4580 (11-2015C) Adams Rite cam disk, used with 4560/4651/4565 handles.



#### 4560/4565 Deadlatch Handles

Can be reversed by removing a spring clip, "flopping" the cam and replacing the clip. 4560-Long standard length

4565-Ideal for doors where latch is operated infrequently or in emergencies only. 1-3/4 - 2" door thickness

Part#	Hand	Finish	Handle
11-2015-RH	RH or RHR	Satin Chrome	3-3/4"
11-2015-LH	LH or LHR	Satin Chrome	3-3/4"
4560-601-121	RH or RHR	Bronze	3-3/4"
4560-501-121	LH or LHR	Bronze	3-3/4"
4565-601-628	RH / RHR / LH / LHR	Satin Chrome	1-1/2"
Cam can be ord	lered separately, use	part # 4580 (11	-2015C)





#### Mortise Cylinders/Thumbturns/Blanks

Solid Brass Construction, in brushed chrome finish, all these cylinders come with cam to operate "Adams Rite" or Adams Rite alike Deadlatches and Dead bolts. If you have other brands like Corbin, Sargent, Schalge "L" series or Yale standard, different cams are required. These cylinders are available upon request, but are special order.







Part#	Type	Image	Keyway	Α	Pins
M100-D-26D-AR	Blank	Α	none	1"	NA
M118D-26D-AR	Blank	Α	none	1-1/8"	NA
M100-SC-26D-AR	Keyed	В	Schlage C	1"	5
M118-SC-26D-AR	Keyed	В	Schlage C	1-1/8"	6
M118-SCE-26D-AR	Keyed	В	Schlage E	1-1/8"	6
M118-SCF-26D-AR	Keyed	В	Schlage F	1-1/8"	6
M100-WR-26D-AR	Keyed	В	Weiser	1"	5
M118-WR-26D-AR	Keyed	В	Weiser	1-1/8"	6
M100-T-26D-AR	Thumbturn	С	none	1"	NA
M118T-26D-AR	Thumbturn	С	none	1-1/8"	NA

Other Keyways available, special order, please call us for part number and price. All keyed cylinders come with 2 keys.

## KARA



7102-26D-41 Satin Chr. 7102-03-41 **Bright Brass** 

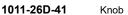
Kaba Simplex 7100 Series Deadbolt Pushbutton Lock.

Pushbutton exterior access, thumbturn egress by interior, manual relock.

- 1-3/8" to 2-1/4" door thickness
- Reversible handing
- Min 4" stile for mounting
- 2-3/4" backset
- 1" tubular deadbolt, flat faceplate

### KABA

1011-26D-41



1021S-26D-41 Knob w/Key Override (Schlage req. core sold sep.)

LL1011-26D-41

LL1021S-26D-41 Lever w/Key Override (Schlage req. core sold sep.)

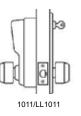
23030C-626 Schlage 6pin "C" Core

Kaba Simplex 1000 Series Pushbutton Locks.

Exterior access by combination, egress by interior knob/lever. 1021S model includes key override for access. Set to accept Schlage core sold separate - 1-3/8" to 2-1/4" door thickness

- Set for LH door but are reversible
- 2-3/4" backset
- Min 5" stile for mounting
- 26D Satin Chrome Finish











# deadbolts . strikes . stops



#### MS1850S Deadbolt for Metal Stile Glass Doors Grade

Key can be removed only when bolt is in a positively locked or unlocked position. Lock accepts any standard 1-5/32" diameter mortise cylinder or thumbturn from either or both sides. Cylinder must have MS dimensioned cam. Latch bolt is 5/8" X 1-3/8" X 2-7/8" with 1-3/8" throw. Cutout 6.885" x 1.01'

Part#	Backset	Cutout	Faceplate Finish	
MS1850S-210-628	31/32"	6.885" X 1.010"	Satin Alum	
MS1850S-310-628	1-1/8"	6.885" X 1.010"	Satin Alum	
MS1853S-110-628	7/8"	6.885" X 1.010"	Less Faceplate	
MS1853S-410-628	1-1/2"	6.885" X 1.010"	Less Faceplate	
Faceplates available separately, 628 Satin Aluminium Finish:				

24-0384-110-628 Radius for Dual Door Strike 24-0384-010-628 Flat for Jamb Strikes

# **Deadlatch for Narrow Metal Stile Glass Doors Grade 1**

Uses any standard mortise cylinder with MS cam. Latch Bolt is 1/2" X 1" X 1/2" throw. All metal with hardened steel internal pins. Handing is easily reversible. Strikes sold separately see **4502**. Cutout 6.885" x 1.01'

Part#	Hand	Backset (A)
DL2412-2AL	LH	31/32"
DL2422-2AL	RH	31/32"
DL2413-2AL	LH	1-1/8"
DL2423-2AL	RH	1-1/8"
8516	LH/RH	7/8"
11-2002D	LH/RH	1-1/2"

Faceplates available separately, 628 Satin Aluminium Finish:

24-0017-1220-628 Radius for Dual Door Strike 24-0017-0220-628 Flat for Jamb Strikes

#### 15CA Series

#### Grade 2 Electric Locks



RCI's 15CA series electric strikes. ANSI-size faceplate (1-1/4" x5-7/8"). Compatible with cylindrical locksets. Brushed anodized alumini um faceplate. Door thickness 1-3/8" - 2-3/8" Fits most aluminium door frame depths. Fully reversible LH or RH. 5/8" latch, 1-1/2" c-c cutout, mount proj. 4-1/8". Fail = locked.

15CA-01-28 3-6Vdc 8-16Vac Note\* 15CA models are rated for continuous duty, 1 min. or more at DC voltage, sound is silent, rated for intermittent use with AC voltage, sound is buzz.

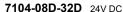
710-16 8-24AC/8-16DC

**710-24** 16-24AC/16-24DC

#### PESO Electric Strikes

Tough zinc alloy strike latch, metal frame appl., 5/32" (4.0 mm) horizontal adj. after installation. Latch projection up to 5/8", non-handed, metallic silver, Electrical mode: "Fail-Secure (fail-locked)" Buzz sound occurs only if AC current is used. 1-5/32"W x 5-29/32"H. 5-5/16" centers

## 7104-05D-32D 12V DC





RCI Electric Door Strikes 7 Series
Centerline adj. latch entry for Alum. door frames, non handed, stainless steel plate, 1-1/4"W x 4-7/8"H ANSI, fail unlocked, silent using DC currents, 1/8" Horizontal adj. 1-1/2" cut-out depth for most alum. and wood frames, use with wide range of door thicknesses (1-3/8" to 2-3/8")

#### 4104-05-32D 12V AC/DC





4104-08-32D 24V AC/DC

RCI Electric Door Strikes 4 Series Centerline latch entry for Alum. door frames, non handed, stainless steel plate, 1-1/4"W x 4-7/8"H ANSI, fail locked, silent using DC currents, Accommodates 3/4" latch projection (pullman design not included), Use with wide range of door thicknesses (1-3/8" to 2-3/8")

Cast



7108-05D-32D 12V DC

7108-08D-32D 24V DC

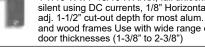
RCI Electric Door Strikes 7 Series
Centerline adj. latch entry for Alum. door frames, non-handed, stainless steel plate, 1-7/16"W x 7-15/16"H ANSI, fail unlocked, silent using DC currents, 1/8" Horizontal adj. 1-1/2" cut-out depth for most alum. and wood frames Use with wide range of door thicknesses (1-3/8" to 2-3/8")



4304-09-32D 24V DC RCI Electric Door Strikes 4 Series Centerline latch entry for Aluminium Door Frames, non handed, stainless steel plate, 1-1/4"W x 4-7/8"H ANSI, fail unlocked, silent using DC currents, Accommodates 3/4" latch projection, (pullman design not included), Use with wide range of door thicknesses (1-3/8" to 2-3/8")



Traditional Styling, more suited for Commercial environments. C/W Rubber Foot



MORE door stops on page 291

289-C26D Satin Chr, 5" brass 289-C3 Brass, 5" brass

J4523 Chr, 4" cast Brz, 4" cast J4533 J4543 Brass, 4" cast

Modern Styling, Commercial Grade Door Holders

289-REP Repl. foot only, 289 series



J4602 Br. Chrome Floor Mounted Door Stop & Holder, 3-3/8"H, 2-1/8"Dia Base,

Brass construction.



25-R4650T Black - threaded 25-R4649T Grey - screw-in Replacement Foot, slip-on



J4592

Floor Stop

doors up to 1-1/2".

Pol. Brass Wall Door Stop. 3-5/8"L, 2-1/4"Dia Base. Cast brass construction.



Wrought steel with soft resilient rubber bumper, used on undercut



J4547 Br. Chrome Floor Stop, 3-1/4" Tall, Brass. Cast brass door bumper with rubber; brushed chrome finish; mounts to floor. Meets ANSI standards.



J4595 Step-on door holder, Aluminium painted diecast, Spring loaded. Die cast zinc step on door holder



298

Hardware



## hinges . pivots . bolts



11-1549L Left Hand
11-1549R Right Hand
Replacement pivots for Vistawall style
commercial doors. Aluminium Finish,
Bronze available Includes Top And
Bottom Door Portions And Top And
Bottom Frame Portions



11-1653L Left Hand 11-1653R Right Hand Aluminex/Jackson Commercial Offset Pivot Set (4 pcs.) Aluminium finish



**11-1775L** Left Hand **11-1775R** Right Hand Top & Bottom 3/4" Offset Pivot Set (200 LBS)

11-1545L Left Hand

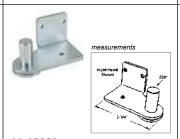


11-1625L Left Hand
11-1625R Right Hand
This commercial door pivot set includes all parts needed to replace a Kawneer® brand pivot system:

- Top Door Portion
- Bottom Door Portion
- Top Frame Portion
- Bottom Frame Portion (only handed portion)



11-1550L Left Hand
11-1550R Right Hand
This Commercial Door Pivot is made of die cast and is designed to fit on Commercial Aluminium commercial doors.
Pivots are sold in complete sets only.
Left Hand Shown.



11-1502L Left Hand 11-1502R Right Hand Commercial Door Pivot - Bottom Frame Portion Right Hand Shown.



11-1545R Right Hand
Amarlite Door Pivots for commercial
doors. Aluminium Finish, Bronze available Includes Top And Bottom Door Portions And Top And Bottom Frame Portions 3/4" offset pivots for aluminium doors and frames For flush door / frame and 1/8" recessed door applications Weather resistant



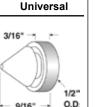
Zimmcor Aluminium Top Frame
Portion



11-1501
Zimmcor Aluminium Top Door Portion



J4566 Door Mute




6 Mute




**11-1613** DC860G Flush Bolt Guides, fits DC840C15/11-1604

A.G.P.



11-1604 Satin Aluminium
11-1604B Bronze
Single Standard Flush Bolt with rod, 12", nylon tip and guide for aluminium doors



11-1801 Nickel Single Flush Bolt with rod, 12", tip and keeper for Steel/Wood Doors



Amre can supply you with any commercial door hardware Contact our sales dept. or check out our website!

www.amresupply.com

## closers



#### KC10HD White

Safety spring door closer. Surface mounted. Works on doors up to 150 lbs. Non-handed. Adjustable tension. U.L. listed. 1/2 hour fire rated. Diecast.

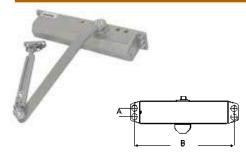


## **Do-it-yourself Video Library**

100's of repair videos are now online! Search for help on repairs & installations.

www.amresupply.com

#### 1900 SERIES - GRADE



## Standard Function Power Adjustable



UL and C-UL Listed (Fire Rated), 10 Year Guarantee, Power Adjustable, Standard and Medium Duty Commercial Application. Adjustable Back Check Standard. Universal Mounting (Reg. & Parallel brackets included). High Strength pressure cast aluminium housing, full metal Cover and optional delayed

action & barrier free				
GRADE 1				
1900 Series - Alumi	nium			
PART#	Α	В	DOOR SIZE	DOOR WEIGHT
13-1900AL	1-1/8"	11-1/8"	48" X 96" (121cm X 243cm)	266lbs/121kg
			Adj., Power 2, to 6 w/Backcheck	
13-1900BFDAAL	1-1/8"	11-1/8"	48" X 96" (121cm X 240cm)	266lbs/121kg
			Adj., Power 1, to 4 w/Backcheck, B	arrier Free &
			Delayed Action	

#### 550 SERIES - GRADE 3



#### **FEATURES:**

- UL & C-UL Listed (Fire Rated)
- 5 Yr. Guarantee
- In compliance with C.G.S.B. Standards
- Residential & standard duty commercial application
  Dual valve adjust (closing & latching speed)
  Reversible for both right & left hand doors

- Universal mounting (regular & parallel brackets included)

#### **GRADE 3**

550 Series - Aluminium

PART#	Α	В	DOOR SIZE	DOOR WEIGHT
13-552APAL	3/4"	8 3/16"	36" X 84" (90cm X 210cm)	55-100lbs. (25-45kg)
13-553APAL	3/4"	8 3/16"	38" X 84" (95cm X 210cm)	88-143lbs. (40-69kg)
			42" X 96" (105cm X 240cm)	
*Tri-pack-Each d	oor clo	ser supp	lied "A" arm standard; and ea	ch carton includes "P" (Parallel

bracket so any closer can be mounted three ways: Regular arm; Parallel arm; or Top Jamb Mount. \*Duronotic Bronze Finish Available, Special Order Only.

#### 600/690 SERIES - GRADE



#### FEATURES:

UL & C-UL Listed (Fire Rated). 5 Yr. Guarantee. High strength pressure cast aluminium housing. Full rack & pinion mechanism. Dual valve adjust (closing & latching speed) and reversible for both right & left hand doors

#### **GRADE 3**

600 Series - Aluminium					
PART#	Α	В	DOOR SIZE	DOOR WEIGHT	
14-602AAL	3/4"	6 5/8"	36" X 84" (90cm X 210cm)	55-100lbs. (25-45kg)	
14-603AAL	3/4"	8 1/8"	38" X 84" (95cm X 210cm)	88-143lbs. (40-64kg)	
14-604AAL	3/4"	9 1/32"	36" X 108" (105cm X 240cm)	132-188lbs. (60-85kg)	
Available in Bronze Finish, substitute "DB": for "AL"					

#### 690 SERIES - GRADE



#### **Backcheck Function (Storefront)**

U.L. & C.-U.-L. Listed (Fire Rated). 5 Year Guarantee. High Strength Pressure Cast Aluminium Housing. Full Rack & Pinion Mechanism. Heat Treated High Tensile One Piece Piston and Spindle. Two Separate Speed Regulating Valves to Control Closing and Latching Speed. Reversible for both right and left hand doors. Leak Proof "O"-Rings Oil Seal. Adjustable Arm for all Models. "A" Arm supplied standard, complete w/optional parallel arm bracket

#### **GRADE 3**

690 Series (Backcheck Function) - Aluminium						
PART#	Α	В	DOOR SIZE	DOOR WEIGHT		
14-693AL	3/4"	8 1/8"	38" X 84" (95cm X 210cm)	88-144lbs. (40-65kg)		
14-694AL	3/4"	9 1/32"	42" X 96" (105cm X 240cm)	144-220lbs. (65-100kg)		
14-695AL	3/4"	9 1/32"	42" x 96" (105cm X 240cm)	187-265lbs. (85-120kg)		
Available in F	Rronze F	inish subs	titute "DB": for "AL"	` "		

# **Job Quotes Available**

3"

**Easy application** for installing your house address

## New!



Klassen 2" Metal Adhesive house numbers and letters. Available in #'s 0-9 and letters A-Z

27-MSN6(?) Note: (?) this symbol is where you indicate which number you are looking for.

#### Heritage Style - Solid Brass

Modern Style - Solid Brass Satin Nickel

> 27-MSN3(?) 27-MSN4(?)

Pol. Brass(L.F)\* Pol. Brass Aged Bronze 25-ATN4(?) 27-BRS4(?) 27-ORB4(?) 27-BRS6(?) 27-ORB6(?)

\*Lifetime Finish

Note: (?) this symbol is where you indicate which number you are looking for.

#### Heritage Style - Aluminium

Size Brsh. Alum. 4" 25-ANB4(?) 25-ANC4(?) 25-ANB6(?) 25-ANW6(?) 25-ANC6(?) Note: (?) this symbol is where you indicate which number you are looking for.

## **AMRE** has all the signs you need for identification and safety

Take a look online www.amresupply.com

# Vanquard



Use to cover the sawn edge of the shelf. Choose cap according to board width and thickness



631V 16' Shelf Support

Use to attach a shelf to the wall of a closet or the side of a wooden partition. The support will mount into drywall or wood.



Shelf & Rod Support

Use to attach a shelf and rod to the wall of a closet or the side of a wooden partition. Mounts into drywall



633V

Centre Shelf & Rod Support

Use as a mid-span support when a shelf & rod are present. Will work with either 12" or 16" board width. Use every 36" to 48" or as required.



#### 634 Centre Shelf Support

Use as a mid-span support when only a shelf is present. Will work with either 12" or 16" board width. Use every 36" to 48" or as required.



Acme White

Wall Bracket, side support

4822-012 12" (pr.) 4822-016 16" (pr.)



Part#

White

25-MR1830W

25-MR3048W

25-MR4872W

25-MR7296W

Center Brace 4823-012 12" **4823-016** 16"



650V 1" Dia 25-2820 1-3/8" Dia. Closet Rod Sockets



498WIBC Adjustable

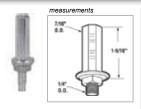
Shelf Support For Shelf 14" Wide, a Rod Up To 1 1/2" Dia., Ivory Enamelled Shelf & Rod Support







## hardware . bi-fold . bracket



N6546 2/pk Closet Door Bottom Pivot Pivot bracket separate, 9-1115.



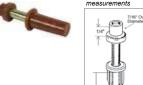
N6696 2/pk Closet Door Bottom Pivot Bracket separate, 9-1108.



N6545 2/pk Closet Door Top Pivot Pivot pin cap separate, 9-1106B



Bifold Door Top Pivot



measurements

9-1226 Bifold Door Pivot and Guide

9-1123 Closet Door Pivot

N6582 2/pk Closet Door Guide Roller

9-1135 2/pk Closet Door Top Pivot Pin.



9-1228

MP6539 2/pk




9-1121 Closet Door Guide Roller

Bifold Door Top Pivot and Guide

Closet Door Track Snugger





N7191 1-1/8"W - 2/pk

9-1122 Bi-Fold Door Top Guide

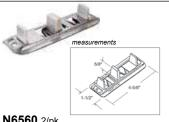
9-1286 Bifold Door Rod Guide

N7192 1-3/8"W - 2/pk N7216 31/32"W - 2/pk Closet Door Repair Bracket. reinforces pivot hole.

N6606 2/pk Closet Door Top Pivot Bracket








Closet Door Bottom Pivot Bracket Used with pivot N6696.

Closet Door Bottom Pivot Bracket Use with pivot N6546.

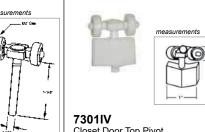
N6560 2/pk Closet Door Bottom Guide

MP6563-4 4/pk Closet Door Guide









9-1160 Bifold Door Bottom Pivot Clamp For bi-fold door pins.

Bifold Door Top Pivot Pin

Closet Door Top Pivot

## hardware. bi-fold

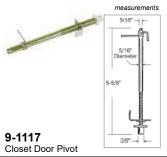
# **Closet Door**



9-1112 Bi-Fold Bottom Guide



9-1113 Bifold Top Guide




9-1235 Bifold Door Top Pivot Rod Replacement cap 9-1235-C.





N6637 Closet Door Pivot (6-3/8" Long)



9-1145 Bifold Door Guide Rod



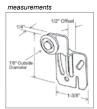
N6769 Bifold Door Guide Rod



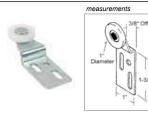
9-1161 Closet Door Roller - Front, 1/4" offset Use with 9-1173

measurements





9-1173 Closet Door Roller - Back, 1/2" offset Use with 9-1161



9-1277 3/8" Offset Closet Door Roller



N7047 Closet Door Guides Pair 1 left, 1 right, use with N7046



N7046 Closet Door Rollers Pair: 1 left, 1 right Use with N7047



Closet Door Roller Use with N6603

N6551 **Bottom Corner Bracket Guides** 

Use with N6550



N6603 2/pk Closet Door Guide Plastic Guide, use with 9-1207



N6548 Pair Closet Door Roller Use with N6549.



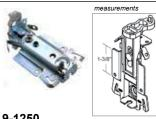
N6549 Pair Closet Door Guides Use with N6548



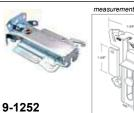
MP6553 Pair Bottom Snap-In Closet Door Corners Use with 9-1131



Top Hung Closet Door Rollers Use with MP6553



9-1250 Bypass Top Guide, use with 9-1252




Bypass Bottom Guide Hole Mount 1-1/2", use with 9-1250



Replacement guide, 9-1102-G, available separately.

N6550 Top Hung Closet Door Rollers Use with N6551

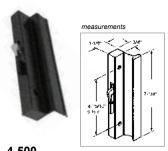


303

# hardware. sliding



W/O Keyed Cylinder, 6-5/8" centers



4-500 Black Plastic 4-15/16" centers x 7-1/4"L



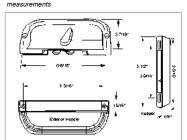
Black Plastic 3-7/8" centers, 7.325"L



(101-312B) Black Plastic 4-15/16" centers x 2-11/16"L



4-5009W White 4-5009B Brown Sliding Glass Door Handle Set. Installation screws included.

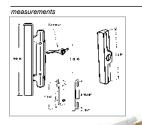


4-503

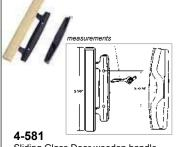
Black Plastic Handle 8"H, 3-7/8" centers



C1182 Wood & Black Sliding Glass Door Pull 6-5/8" centers



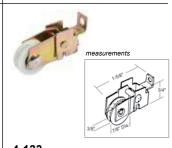
4-561W Sliding Glass Door Handle



Sliding Glass Door wooden handle Black painted die cast zinc



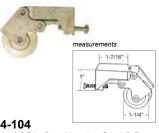
4-554A Die Cast Shim Door Strike 5/8"W, 1-5/8" centers, 15/16" projection



4-133 Nylon B.B. Wheel Steel Housing 1-5/8"H x 7/8"D roller



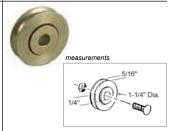
4-123 1 7/16" O.D. Nylon B.B. Wheel Off-



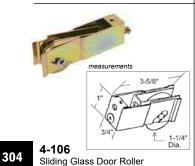
1 1/4" Die Cast Housing Steel B.B.

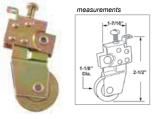


Sliding Glass Door Roller, 3/4" Wide, Single Mounting Hole



4-114 Sliding Glass Door Roller






Steel Housing Steel Ball bearing 2-1/2"H x 1-1/8"D x 9/16"W



4-111 Sliding Glass Door Roller





#### 101-305WH

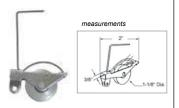
Foot activated sliding door lock. Secondary security lock. 3"Length



Patio door security bar. Adjustable length 28" to 48". Lockable in ventilating

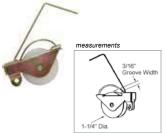


Plastic Wheel & Housing



3-205

Steel Ball Bearing Wheel, 1/4" groove, 1-1/8" Dia.



3-213

1 1/4" O.D. Nylon Wheel, 3/16" groove



B541 St. ball bearing 2/pk 3-303-N Nylon each Sliding Screen Door Rollers, 1" Dia.



1" O.D. Steel Ball Bearing



width x 1" dia.



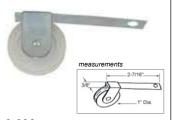
3-217 1" Steel Ball Bearing Wheel



Sliding Screen Door Roller



Sliding Screen Door Roller & Corner



3-306

Sliding Screen Door Roller, plastic wheel, 1" dia.



3-224

1" O.D. Steel Ball Bearing Wheel

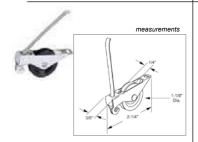


3-240 1 1/8" Dia. Plastic Wheel Use with

#3-287 Corner

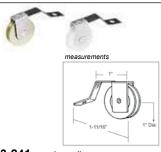


Sliding Screen Door Roller. Used with 3-287 corner. Steel wheel



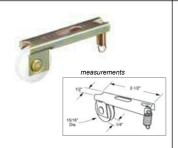
3-209

Sliding Screen Door Roller

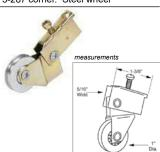


3-241 nylon roller

3-2415 steel ball bearing Sliding Screen Door Roller



3-208 15/16" Plastic Wheel



3-233

Sliding Screen Door Roller, steel w/ball bearing

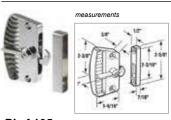
## hardware. handles







Sliding Screen Door Latch & Pull, 2-5/8", Plastic Housing, Black, Steel Sliding Screen Door Pull, Black Plastic Latch



PL-A105 Sliding Screen Door Deluxe Latch & Pull, 2-3/8", Diecast, Chrome, Non-



measurements

3-258 Sliding Screen Door Strike (9/32" Offset)

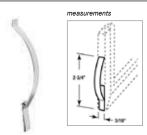


A.G.P.

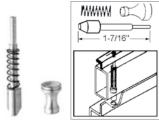
3-259 Sliding Screen Door Strike (11/16" Offset)



Window Screen Pull - black



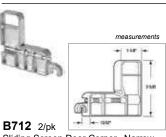
L5605 6/pk Sliding Screen Door, Slip-In Tension



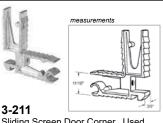
**Check out** www.amresupply.com for a full selection of door and window hardware parts Learn More

3-214 Bottom Sliding Screen Corner **Bracket** 

Door & Window Hardware > Sliding Screen Door Hardware



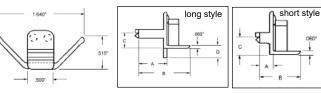
Sliding Screen Door Corner. Narrow style corner - die cast




Window Screen Plunger Latch

3-1407

Sliding Screen Door Corner. Used with 3-202 sliding screen door roller. Die cast





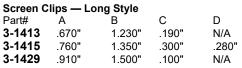


4	
1/4" Tear-off Strips	5/16"
1-1/2"	-

3-1459 Sliding Screen Door Bug Bar. Sold per foot. 5/16"W x 1-1/2"H



4-197-6 Bulb Sill Track Cover. 1/4"W x 6' long Mill finish



Screen	ııps — ə	nort Style		
Part#	Α	В	С	
3-1404	.150"	.750"	.050"	
			Some sizes m inquire before	

## screen



SG24100B Black Fiberglass 24" X 100' SG30100B Black Fiberglass 30" X 100' SG3625B Black Fiberglass 36" x 25' SG36100B Black Fiberglass 36" X 100' SG4825B Black Fiberglass 48" x 25' SG48100B Black Fiberglass 48" X 100' SG60100B Black Fiberglass 60" X 100' SA36100S Aluminium 36" X 100' SA48100S Aluminium 48" X 100'

RCR screen rolls in black fiberglass or bright silver aluminium.

0.160" x 20

0.160" x 164'

0.160" x 500'

0 160" x 2700

0.180" x 20'

0.180" x 164'

0.180" x 500'

0.180" x 2250'

0.200" x 500

Do-It-Yourself!



SG2484B Black Fiberglass 24" x 84" SG3084B Black Fiberglass 30" x 84" SG3684B Black Fiberglass 36" x 84" SG4884B Black Fiberglass 48" x 84" SA2484S Silver Aluminium 24" x 84" SA3084S Silver Aluminium 30" x 84" SA3684S Silver Aluminium 36" x 84" SA4884S Silver Aluminium 48" x 84"

Pre-cut screening in black fiberglass or bright silver aluminium.

# RCR **Screening Kits**

RCR Micromesh screen is made of finer mesh

fiberglass to keep very small insects out.

SG3684BK 36" x 84" SG4884BK 48" x 84"

SM3684B 36" x 84"

RCR

Still have tiny insects coming through your screen?

RCR Screening kits. Includes black fiberglass screening, spline, installation tool and cutter.



P7940 0.185 x 25 P7942 0.185 x 100 P7944 0.185 x 250'

**Full length magnet** 

0.185 Black Vinyl hollow core serrated spline. (Fits PL140 series window frame)



**SFG3636WK** 36" x 36' SFG4848WK 48" x 48"

RCR

RCR Screening kit with frame includes black fiberglass screening, spline, installation tool, cutter, 7/16" white screen frame that can be cut to size and 4 screen corners.





SGM3690 36" x 90"

Hands Free Door Screen. Easy to install, hands free opening with magnetic closure system. Fits doors up to 36" wide.

.165

## SS20500B Frames

**Splining** 

0.140 black polyfoam spline SS14500B 0.140" x 500'

0.160 black polyfoam spline

0.180 black polyfoam spline

0.200 black polyfoam spline

(Fits most screen door frames)

(Fits most window frames)

3-SS-160-6M

SS16500B

3-SS-160-R

3-SS-180-6M

SS18500B

3-SS-180-R

3-SS-180-50M

3-SS-160-50M

Colour A= 7/16" A = 3/8"PL14039 PL14059 Mill (Aluminium) PL14061 PL14041 Bronze (Brown) PL14042 PL14062 White

Window Screen Frame, 94" lengths. .020 roll formed aluminium, .165" wide channels. (Sold per each or 20 per case.) (.185 spline suggested for fiberglass screen)

Colour A= 7/16" A= 3/8" PL7724 PL7721 Gray PL7725 PL7722 Bronze (Brown) PL7726 PL7723 White

Plastic no miter screen window frame corner. These corners allow for screen frame to be cut square for easy construction. Use with .020 screen frame in matching width. (4/pack)





PL14268 7/16" PL14282 3/8"

Aluminium screen window frame corner. Mitering required. .040 gauge. Match with appropriate width screen frame. (Sold per each or 100/pack)

#### STWOOD2

1-275

Wood handle spline roller, Wheels are non-ball bearing steel.

Plastic handle splining tool, plastic rollers.





SP3684BK 36" x 84"

RCR Pet resistant screening kit. Made from vinyl coated polyester it is much heavier and stronger than fiberglass or aluminum. Includes screening, spline, installation tool and cutter.





**SAW112036** 11"H x 20"-36"W

RCR Adjustable screen allows the placement of a screen where permanent ones won't fit. Easy to install, durable, lightweight and pile on top and bottom to assure snug fit.

#### Screen Repair Patch

**P8096** 5/pk

Adhesive backed fiberglass screen repair patch. Repair holes and tears. Charcoal color. 3" x 3"



#### TCEWS10

Screen Scrubber. No need to remove screen, just wet, wring then clean screen from top to bottom. Washable.



# locks . glides . slides . closers . latches . handles

K5108 K5109 Black K5120 White K5174 Brown



10-1/2" Heavy Duty Pneumatic Closer for screen or storm doors. Adjustable to fit most installations. Used on heavy storm doors; adjustable closing speed.

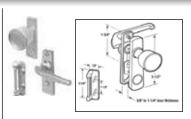


K5173 Brown K5067 Gray

10-1/2" Standard Duty Pneumatic Closer for screen or storm doors. Adjustable closing speed. Used on medium weight doors.



Push button latch Designed for outswinging wood or metal screen or storm doors 7/8" to 1-1/4" thick. Complete with night lock. 1-3/4" hole



K5000 Aluminum Tulip knob latch

Designed for outswinging wood or metal, screen or storm doors that are 5/8" to 1-1/4" thick. Complete with night lock. 1-3/4" hole spacing



K5026 Heavy Duty 15" Door Chain. K5026 attaches to door and jam. Both are adjustable tension.



K5199 Silver SK10B Brown **SK10W** White

Inside storm door replacement lever, for openers. C/w strike



K5135 Gray K5136 Black

Inside Latching Handle, 1-3/4" Hole Centers, Aluminium. Used to repair most push button type latches using resilient strikes.





K5003 Resilient Strike

Nylon Solid Strike SK<sub>2</sub> Strike plate. Adjustable to fit most installations. 1-1/8" Centers

#### Locks

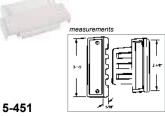


U9866 Sliding Window Locks Non-keyed for use on Sliding Aluminium Windows or


Patio Doors. Dull Nickel Finish



Sliding Window Jamb Latch Jaw height is from underside of base to catch point: 5/8". Metal



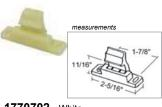
Sliding Window Center Lock Comes with 2 screws and 2 springs



U-9802 Sliding window lock. 1", white



5-402 White Sliding Window Lock



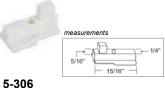
1770702 White Nylon Window Glide, Shims Available



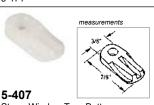
Sliding Window Lock, nylon, jaw height is from underside of base to catch point:



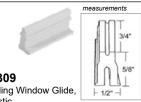
Sliding Window Lock, white



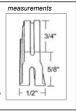
Sliding Window Glide



Storm Window Turn Button



5-309 Sliding Window Glide,



5-307 Sliding Window



5-305 Sliding Window

5-338 Sliding Window Roller, plastic



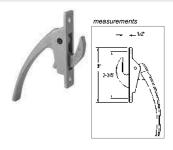


www.amresupply.com for a full selection of door and window hardware repair parts

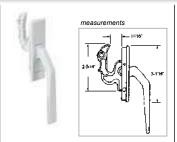


# Window

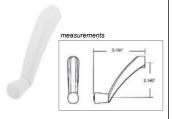
# casement & awning hardware



6-1345 Brown 6-1345SL Silver Window casement & awning. Locking Handle, die cast



6-1335 White Window casement & awning. Locking Handle. Mounting holes: 2-1/2"



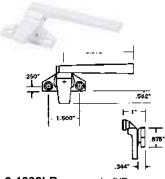
6-1467B Brown Window casement & awning. Window Crank Handle (Contour) (Truth Hardware 5/16" Spline 11454)

White

6-1467W



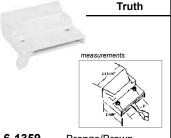
6-1410W White 6-1410B Brown Window casement & awning. Window Crank Handle (Folding) (Truth Hardware 5/16" Spline 11329)



6-1332LB Left/Brown 6-1332RB Right/Brown 6-1332LW Left/White 6-1332RW Right/White Cam Handle Offset Base, Right Hand Shown, use with 6-1332 strike, other colours avail.



6-1363W White Truth Entrygard Die Cast Cam Lock. c/w lugs. OEM 17.19.32.200, 171932200



6-1359 Bronze/Brown 6-1359W White 6-1359C Coppertone Casement Sash Locks, Low Profile. Non-Handed



6-1301SW White 5/16" 6-1301S Brown 5/16" 6-1301SC Coppertone 5/16' Window Crank Handles, Metal





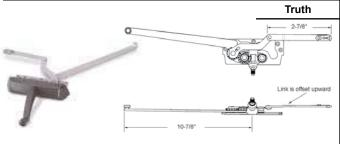


Fold-Up Window Crank Handle - Spline (spindle) size: 5/16". - Will fit

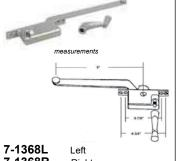


Right		Left		
6-1462RW	White	6-1462LW	White	A = 6"
6-1326RW	White	6-1326LW	White	A = 7 1/2"
6-1501RW	White	6-1501LW	White	A = 9 1/2"
6-1502RW	White	6-1502LW	White	A = 13 1/2"


Truth single arm operator, brown, left hand shown. Use with 6-1308 Track. Other finishes avail. Use 6-1301 Series handles



Right Left 6-1374R **6-1374L** Left A = 3-13/16" A = 3-13/16" 6-1343R **6-1343L** Left A = 4-7/16" A = 4-7/16" Truth entry guard operators, dual arm, cover not included (6-1355). Use with 6-1354 Track. Use 6-1301 Series handles

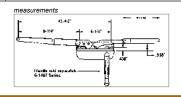


7-1368R Right Casement Operator Right Hand Shown.



6-1449W White 6-1449B Brown Window casement & awning. Window Crank Handle (Folding) (Truth Hardware 5/16" Spline 11329)

6-1453LW Left 6-1453RW Right Maxim Dual Arm Operator, Handle sold separately





## tiles . hangers . brackets

#### **HANGING HARDWARE**

Part#

ARM8300RWH

ARM8323RWH

ARM8340RWH

ARM7800RWH

Sold in full box quantities only

## Armstrong



12' X 1-1/2" X 15/16"

2' X 1-3/8" X 15/16"

4' X 1-1/2" X 15/16"

12' X 7/8" X 7/8"

#### Prelude Fire Guard - White Ceiling Tiles

- Fire rated performance UL approved for fire-resistive applications
- Meets all building code for nonresidential construction, hot dipped galvanized, rust resistant steel, double web construction
- Easy-Up installation only 2-1/2" clearance required
- Spec. compliance ICBO approved for use in seismic

#### Not stocked at all locations

Туре	Box Quantity
Main Beam	20
Stab Cross Tee	60
Stab Cross Tee	60
Wall Molding	30



#### ARM7891

Hanger Wire for all Armstrong grid, 12' X 12 gauge

#### **Sold in Full Case Quantities Only!**

Size





# mstrong

Visit

#### www.AmreSupply.com

for full specs including light reflection, noise reduction etc... Many other styles available.

Random Textu	red 7	extured	Cortega Medium	Textured	Non Dire	ctional	Plain White Sm	ooth	Dune Fin	e Textu	re
<u>PART</u>	DESIGN	<u>1</u>		<b>FIRE RATI</b>	<u>ING</u>	<u>EDGE</u>		SIZE			<u>PKG</u>
ARM933	RANDO	M TEXTU	IRED	CLASS A		SQUARE	Ē	24" X	48" X 5/8	8"	10
ARM915	TEXTU	RED FIRE	GUARD	CLASS A		SQUARE	Ē	24" X	48" X 5/8	8"	8
ARM772A	CORTE	GA MEDII	JM TEXTURE	CLASS A		SQUARE	Ē	24" X	60" X 5/8	8"	10
ARM770	CORTE	GA MEDII	JM TEXTURE	CLASS A		SQUARE	Ē	24" X	24" X 5/8	8"	16
ARM704A	CORTE	GA MEDII	JM TEXTURE	CLASS A		ANGLED	) TEGULAR	24" X	24" X 5/8	8"	16
ARM769	CORTE	GA MEDII	JM TEXTURE	CLASS A		SQUARE	Ī	24" X	48" X 5/	8"	12
ARM773B	CORTE	GA MEDII	JM TEXTURE	CLASS A		SQUARE	Ē	20" X	60" X 5/8	8"	10
ARM823	CORTE	GA MEDII	JM TEXTURE	FIRE GUA	RD	SQUARE	Ē	24" X	48" X 5/8	8"	8
ARM1301A	NON DI	RECTION	IAL	CLASS A		SQUARE	Ē	24" X	48" X 1/2	2"	12
ARM280C	PLAIN V	WHITE SN	MOOTH	CLASS A		SQUARE	Ē	24" X	48" X 1/2	2"	8
ARM1773	DUNE F	INE TEX	ΓURE	CLASS A		SQUARE	Ē	24" X	48" X 5/8	8"	10
ARM1774	DUNE F	INE TEX	ΓURE	CLASS A		ANGLED	) TEGULAR	24" X	24" X 5/8	8"	16
ARM1775	<b>DUNE F</b>	INE TEXT	TURE	CLASS A		<b>BEVELE</b>	D TEGULAR	24" X	24" X 5/8	8"	16

## Handrail Brackets



25-P6390SC Satin Chrome 25-P6390B Brass TAYMOR Deluxe Handrail Bracket w/Screws, 3" Projection



25-P6360SN 25-P6360PB Polished Brass 50mm handrail bracket. Projection from wall is 100mm (3-15/16"), c/w screws



25-P6350SC 25-B6350B Chrome **Brass** Handrail Bracket med. duty, 3" projection, other colours avail.



2281SNV Satin Nickel 2281BV **Brass** Heavy duty handrail bracket, 3" projection, 2" dia. wall base, other colours avail.



We carry the full line of Armstrong ceiling tiles Give us a call if you don't see the style you are after!

**Hardware** 





## **RESIDENTIAL I - BEAM KITS**



Part# Length I-06R 6ft.(72") I-08R 8ft.(96") I-10R 10ft.(120")

I-10R 10tt.(120")
I-Beam Track & Hardware, White Coated Steel c/w One Piece. Brackets, Screws, Rollers & End Stops Individually Bagged



Renovating?
Call us for a competitive Reno
Quote and ask about our full
selection of hardware!







Commercial I-Beam for Healthcare, Education and Commercial Properties also available



R-511 Nylon Rollers, (100/pkg.)



E-01-02 Plated End Stop, (2/pkg.)



**BL-01-02** (2/pkg.) Brackets, Regular "I Beam", 1 piece construction



# **NEW**Appliance Repair Videos

We have added hundreds of Do-It-Yourself appliance repair videos to the AMRE website!

#### **CARPET TRIMS**



TA22103 3' Gold TA22106 6' Gold TA23103 3' Silver TA23106 6' Silver

Aluminum Flat Joiner Trims. 1-1/4"W x 1/16"H. To join two surfaces of even height.



TA62103 3' Gold TA62106 6' Gold TA63103 3' Silver TA63106 6' Silver

Aluminum Beveled Joiner Trims. 1-1/2". To join two surfaces of uneven height up to 1/4" gap.



TA52003 3' Gold TA52006 6' Gold TA53003 3' Silver TA53006 6' Silver

Aluminum Canvas Back Carpet Edges. 1-5/16"W x 9/16"H. Used on carpet edges.

#### **TRAVERSE**



**G9-342-1** (250/Pkg.) Curtain Glide For Hand Traverse Track For 9-300 Series



**G9-346-1** (250/Pkg.) Super Heavy Duty Components Traverse slides, white, for all traverse rods For 400 & 600 Series

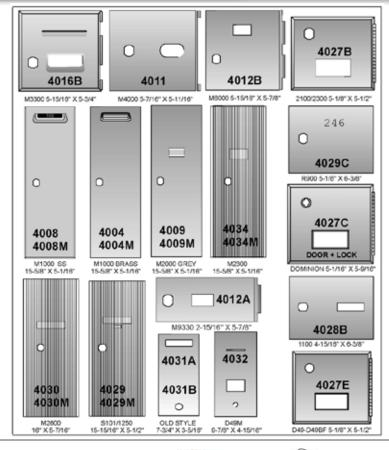


**55-5313** 5/Pkg Plastic Floor Pulley, Head Rotates 360°



Part# Code Size **H6011** #2 1/16" Nylon cord, (100 yards/reel)

## locks . doors



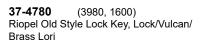






Part #	Brand/Series	A	B
3950 (P4011)	M1/2/3000	7/16"	29/32"
3970C	CMC S101/1100/Florence	3/8"	3/4"
3953	M4000	9/16"	1-5/16"
3970A	American Device/Dorma	1/2"	1-1/2"
3954	M4-6000	9/16"	1"
3970R	GHM Rear Lock	3/8"	1-1/8"









Fastener

Clip

Clip

Clip

Clip

Clip

Clip

3971R Rousseau Door Lock w/key 3972R Rousseau Mailbox Lock Latch

## **RIOPEL**



#### **RECESSED MODEL** shown

# of Gangs	Recessed	Surface
1 Gang	3200A	3210A
2 Gang	3200B	3210B
3 Gang	3200C	3210C
4 Gang	3200D	3210D
5 Gang	3200E	3210E
6 Gang	3200F	3210F
7 Gang	3200G	3210G
8 Gang	3200H	3200H

Mailbox Bank. Stainless Steel Finish. Compartments are 15"H x 5"W x 7"D. Front Loading with Mailman master key hole. All units are custom made special order and non-returnable. Call for a full spec drawing before ordering as sign offs are required before ordering. Also available in brass.

Many other styles available.

## **RIOPEL**

#### **Riopel Mailbox Modules**

The industries most trusted brand for over 50 years. Full spec drawings provided before ordering.

Special orders - NO RETURNS as all models are custom built. Numbered plates available. 4 - 8 weeks delivery, technical assistance available, contact your nearest Amre branch.



Please allow 4-8 weeks for delivery



VERTICAL WALLMOUNT PEDESTAL MAILBOX SERIES MODELS 1200 / 2200 / 2300

#### HORIZONTAL RECESSED (MODULAR) MODELS

3300 / 3700 / 3800 / 3900

HORIZONTAL RECESSED MODELS 4000 / 6000 / 7000



HORIZONTAL RECESSED AND PEDESTAL SERIES MODELS

6100 / 6400 / 7100 / 7400

**HORIZONTAL PRIVATE MAILBOXES** SERIES 9300



37-3250 Max 3/8" thick 37-3270 Max 7/8" thick Cam lock for wood or metal doors or drawers

up to max thickness. Includes 2"L flat shank and 1/4" off-set shank. c/w nut, washers an plates.





3979R

3970P

doors in Canada

312

www.amresupply.com

w/Nut

w/Clip

# Cabinet





Adjustable Drawer Glide for wood slide



BPC12 Central guide for wood



BPD12 Central guide for metal



BP603700112 Rear sockets slide 230m



**BP312** Corner Glides for T6722122234 - 4/pk



BPM12 Rear Slide Mount for T6722122234



BP10500P12 Rear Nylon Socket



BP40452G Tandem Rollers, nylon and metal, pair



BP10500A2G Drawer Center Roller for T40512G



Give us a call!

# DRAWER GLIDES/SLIDES/ROLLERS



#### **DRAWER SLIDES, SIDE MOUNT**





## **HINGES - Self Closing**

**BP13430** White **BP13426** Chrome **BP13490** Black **BP134MAE** Antique English BP134BORB Brsh. Oil Brz. **BP134130** Brass **BP134195** Brsh. Nickel BP134242 Brsh. Pewter

Self-Closing Hinge, flush - 2/pk

**BP13890** Black **BP13830** White **BP13826** Chrome BP138130 Brsh. Brass **BP138195** Brsh. Nickel BP138BORB Brsh. Oil Brz. BP138MAE Ant. English



Semi-Concealed Self-Closing Hinge, inset - 2/pk

BP139130 Brass BP139195 Nickel BP139MAE Ant. English Self Closing Hinge - 2/pk



**CABINET CATCHES** 



BP52030 Wh 20-1455AC A/C Single Magnetic Catch



BP659130 White, Double Magnetic



7569130 Plastic Roller Catch, White



**BP812422G** Zinc

UC91M255180 Nickel Screw-On Hinge, 100°, Self Close, Overlay Door, Straight-Arm. Each



UC91A650180 Nickel Screw-On Hinge 170° Self Close Overlay Door, Straight-Arm



25-5316ORB Oil Rub. Bronze 25-5316SC Satin Chrome 25-5316SN Satin Nickel Taymor 6" Flush Bolt



# medicine cabinets . bathroom vanity mirrors



**20-1120** 20" x 24" **20-1200** 24" x 36" **20-1240** 30" x 36" **20-1260** 30" x 42"



Regular bevelled edge frameless mirror (3mm thick.) Come with mounting hardware. Custom sizes available, call for quote.



14-800B

Mirror clip

New!

**B-165-1830** 18" x 30" **B-165-1836** 18" x 36"

Bobrick Commercial Framed Mirror. Secured to concealed wall hanger with theft-resistant mounting.

#### **Medicine Cabinets**



BL-602 16" x 22" Recessed
BL-612 16" x 22" Surface
Stainless Steel trip 5mm mirror Eu

DL-012

16 x 22 Surface
Stainless Steel trim. 5mm mirror. Full length piano hinge. Adj. shelves. Reversible door. 4-1/2" depth, \*with bevelled edge. (4" on recessed).

#### **Wood Edge**



1/4'

MC1620W 16"x20" White 1 Door Wood Framed Cabinet American Classics by RSI. 4-1/2" shelf depth. Surface mount. Adjustable shelf included. Concealed adjustable hinges.

#### Wood Edge



MC2424W 24"x24" White MC3029WH 30"x29" White 3 Door Wood Framed Cabinet

American Classics by RSI. 4-1/2" shelf depth. Surface mount. Adjustable shelves included. Concealed adjustable hinges. Available in White wood or oak.

#### **Bevelled Edge**



**GS-2426**\* 24" x 26" (5"d)

\*2Door

GS-3026 30" x 26" (5"d) GS-3630 36" x 30" (5"d) 3 Door Bevelled Mirrors Cabinet

**Hardware** 

Steel body, 5mm mirror thickness, surface mount, full access storage, adjustable hinges. GS series by Galaxy has epoxy coated steel body and requires assembly. \*GS-2426 is only 2 door.



# **NEW**Appliance Repair Videos

We have added hundreds of Do-It-Yourself appliance repair videos to the AMRE website!



Part# Size
941-1630FT 16"w x 30"h
941-1824FT 18"w x 24"h
941-1830FT 18"w x 30"h
941-2430FT 24"w x 30"h


**941-2436FT** 24"w x 36"h

Barrier Free Fixed Tilt Mirrors One piece 24 ga. stainless steel channel frame provides rigid assembly. Comes in bright annealed finish. Fixed tilt frame is one piece 20 ga. stainless steel. Vandal resistant concealed mounting. 4mm glass with shock resistant primary back. Full galvanized back panel.






Orion Series. Concealed surface mount. Includes mounting hardware and installation instructions. I ifetime warranty



02-D8402 02-D8408 02-D8404 Chrome 02-D8402 Double Robe Hook 02-D8408 Paper Holder 02-D8404 Towel Ring 02-D8418 18" Towel Bar 02-D8424 24" Towel Bar 02-D8430 30" Towel Bar 02-D8418 Satin Nickel

02-D8402SN Double Robe Hook 02-D8408SN Paper Holder . Towel Ring 02-D8404SN 02-D8418SN 18" Towel Bar 02-D8424SN 24" Towel Bar 30" Towel Bar 02-D8430SN

Infinity Series. Concealed surface mount. Includes mounting hardware and installation instructions. Lifetime warranty.



01-9402 Twin Robe Holder 01-9401 Single Rob Hook 9408 Paper Holder 01-940024 01-9404 Towel Ring 01-940024 24" Towel Bar

Sunglow Series. Concealed surface mount. Includes mounting hardware and installation instructions. Lifetime warranty. Chrome



02-D6050 chrome 02-D6050SN satin nickel

Orion 4 piece bathroom accessory kit. Includes double robe hook, toilet paper holder, towel ring and 24" towel bar.



YB8003CH Double Robe Hook

YB8086CH Towel Ring

YB8000CH Towel Bar & Paper Holder Posts

YB8099CH Toilet Paper Holder Only YB8098CH 18" Towel Bar Only

YB8094CH 24" Towel Bar Only
Mason Series. Order toilet paper holder and/or towel bars with posts for a complete accessory. Pro-fit installation system including template with a built-in level- eliminating set screws. Limited lifetime warranty. Other colours available. Chrome



PART# LEN. 01-R940018 18" 01-R940024 24" 01-R940030 30" 01-R940036 36"

Taymor 3/4" Towel Bars Only Chrome Order

Post Ends Separately (9400)

9400 Chrome Taymor Towel Bar Posts with Concealed



01-NC1760 Chrome

Ultra 4 piece bathroom accessory kit. Includes single robe hook, toilet paper holder, towel ring and 24" towel bar.



02-D9450 chrome

Taymor Sunglow 4pc Bath accessory kit. Chrome Finish Comes with: 24" Towel Bar Surface Mount Toilet Paper Holder Double Robe Hook Towel Ring

# soap dish . paper holder . shower rods

#### Soap Holder - Shallow



01-1862S Chrome Taymor Shallow Soap Holder & Grab Bar. 1 1/8" Deep Overall Size 6 1/8" X 6 1/8" Wall Opening 5 1/8" X 5 1/8" Screw In

#### Soap Holder - Deep



01-102S Chrome Taymor Deep Soap Holder & Grab Bar, 2" Deep Overall Size 6 1/4" X 6 1/4" Wall Opening 5 1/4" X 5 1/4" Screw In

#### Paper Holder - Deep



01-101S Chrome 02-D101SSN Satin Nkl Taymor Deep Recessed Paper Holder (Plastic Roller) 2" Deep Overall Size 6 1/4" X 6 1/4" Wall Opening 5 1/4" X 5 1/4" Screw In

Paper Holder - Shallow



01-1863S Chrome Taymor Shallow Recessed Paper holder (Plastic Roller) 1 1/8" Deep Overall Size 6 1/8" X 6 1/8" Wall Opening 5 1/8" X 5 1/8" Screw In



01-R111W White 01-R100 Chrome Taymor Plastic Spring Roller Replacement



**ULN263** Plastic spring roller with small ends



01-R112 Taymor Soap dish, clear plastic, for 01-1862S, 01-102S



01-9406 Chrome Taymor Soap Dish



01-1861S Chrome Tamor Recessed Soap Holder. Non-removable soap dish. Overall Size 6 1/8" X 6 1/8" Wall Opening 5 1/8" X 5 1/8"



01-9405 Chrome Taymor Toothbrush & Tumbler Holder



Chrome Shower Rod Oblong Flange, c/w screws sold as pair

White

Chrome Spring Tension Adjustable shower rods 36" - 63". Powerful tension. Double tapered center ring prevents curtain from getting caught. Rubber end caps prevent slipping.



ULN508 Metal 52-F Plastic Adjustable Rod Holder. Ends Only, sold as pair

#### **SHOWER RODS**





Chrome 59" **Brushed Nickel** 59" Chrome 54-72" 54-72" **Brushed Nickel** Moen curved shower rod. Corrosion resistant











1291

01-9629W

60" (5') Vinyl Cover Closet And Shower Rod Cover Lets Hangers Glide Smoothly, Wraps around wood dowel or metal pipe.



CSR2165BN

CSR2160CH

CSR2160BN

02-D9688 Pol. Chrome 02-D9688SN Satin Nickel Taymor curved shower rod. Adjustable from 52" to 72"

- Coated rust free protection
- 25% more room
- 8" more elbow room
- Includes hardware and instructions



1144-502 48" x 78" 70" x 72' Commercial Rated Shower Curtain. 100% PVC w/reinforced aluminium grommets concealed in extra strength header. 8 gauge/.2mm. White. Rods and rings sold sep.





## grab bars . commercial hardware



#### Residential/Light Commercial Bath-Aide Safety Bars

- 1" Outside diameter safety bars.
- Suitable for residential or commercial use.
- Safety engineered to withstand 300lb pull when installed correctly.
- White has non-slip powder coating
- Polished chrome is knurled for grip.
- Exposed screw mount.

Item	Chrome	White
12" Straight Bar	03-4912	03-5912
16" Straight Bar	03-4916	03-5916
18" Straight Bar	03-4918	03-5918
24" Straight Bar	03-4924	03-5924
32" Straight Bar	03-4932	03-5932
12"x12"x135º Bar	03-4905	-







#### **LR2250DW** 9"

Safety, comfort and peace of mind. Glacier white, supports up to 250 lbs, 9" bar length, 0.875" bar diameter, corrosion resistant, plastic construction for added durability



#### Taymor

**Designer Series Safety Grab Bars** 

03-6916PSS 16" 03-6924PSS 24"



Astral Safety Grab Bar. Ergonomic non-slip finger grip. ADA compliant, concealed mount. Withstands 300lbs/136kg pull. Polished stainless steel. Matching bathroom accessories available.

#### Available in Aged Bronze

#### Taymor

03-7916PSS 16" 03-7924PSS 24"



Brentwood Safety Grab Bar. Ergonomic non-slip finger grip. ADA compliant, concealed mount. Withstands 300lbs/136kg pull. Polished stainless steel. Matching bathroom accessories available.

#### Commercial/Institutional Grade Grab Bars



Safety assured "Anti-bacterial Non-Slip" Peened Grip. Safety engineered to withstand 300lbs downward pressure if properly installed. Meets or exceeds building washroom safety codes. 1-1/2" wall clearance for full grip allowance & accident prevention. Full compliance with North American A.D.A/Barrier legislation. Durable corrosion resistant type 304 stainless steel, 32D finish. 18 gauge tubing with 14 gauge flanges. 2" Stainless Steel installation screws. 1-1/4" dia.

## Concealed Mount - 1-1/4" Straight - Peened Grab Bars, c/w

flanges	
Satin St. Steel #	Size
01-TC220012	12"
01-TC220018	18"
01-TC220024	24"
01-TC220030	30"
01-TC220036	36"
01-TC220048	48"



SCREW MOUNT

#### **Angle Grab Bar**

1-1/4" Dia. 24"x24"x120°. Peened Grab Bars. C/W Flanges - Non Handed

Satin St. Steel # Size

01-TC22120 Concealed Mt



01-1010 - Chrome



Q511SP

Splash Guard, Comes In Pairs, w/shower curtain clips and self adhesive strips



**01-1062** - 2 Guest (12"H x 6-1/4"W x 4-9/16"D) 01-1064 - 4 Guest (21-3/8"H x 6-5/16"W x 4-1/2"D)

Guest Towel Holders Available from 2-4 guest sizes. Chrome finish. Towels not included



Recessed Tissue Holder. 11-15/16" x 6" x 2-3/8". See Janito-

rial section for other models

01-1043 18" Chr. 01-1044 24" Chr

8-1/2"H x 9"D. Stainless Steel is

Towel shelf with towel bar.

polished.

02-D1099 Chrome Retractable clothes line. 3-5/8" dia x 1-1/8"d, 7' nylon cord.



**05-1086S** - Small 05-1086M - Medium 05-1086L - Large Chrome corner basket. Small: 5"W x 8-1/4"L x 1-5/8"D Med: 5-1/2"W x 9"L x 2-1/2"D Lg: 8"W x 13-5/8"L x 3-1/2"D



## hardware



# hadrian Shanahans

Stainless steel toilet partitions feature industry-best fire resistance, high recycled content and excellent corrosion resistance.

Stainless steel achieves an upscale look and outstanding performance.

## **Emergency Access Latches . Stainless Steel Brackets . Coat Hooks**

#### Door Hinge Parts - UPPER & LOWER



601700

Female Cam

hadrian

601300 601350 Upper Hinge Upper Wrap-Around Assembly Hinge



Turns . Latches . Handles

640003 **Upper Door Casting** 



610140 Upper Hinge (Saddle Type)

601600 Male Cam Assembly



601550

Lower Wrap-Around

Hinge



Lower Door Casting



610112 Door Pull, chrome, 5.5". Set of two, screws included.



601100 Inner Knob

601500

Assembly

Lower Hinge



601200 Outer Knob





601110 Inner Knob: Handicapped



610121 Surface Slide Latch W/Fasteners



610110 3 1/2" C.C. Door Pull W/Fasteners

#### Stops . Keepers



601850 **Outswing Door** Stop W/Fasteners

**Hardware** 



601800 Door Stop & Latch Keeper (Standard)



610118 Alcove Door Stop & Latch Keeper W/ Fasteners



610131 Inswing Surface Door Stop & Latch Keeper W/Fasteners



610135 **Outswing Surface** Door Stop & Latch Keeper W/Fasteners



601900 Coat hook and bumper



#### Brackets . Channels . Posts



602110H 1" Wall Screen Bracket (3 1/2" O.A. Projection)



603110 1" Panel Intermediate Bracket (2 1/2" O.A. Projection)



603210 1" Panel End Bracket (2 1/2" O.A. Projection)



604110 1 1/4" Panel Pilaster Wall Bracket (2 1/2" O.A. Projection)



hadrian Shanahan's

603111 1" Panel Wainscote **Bracket** (3 1/2" O.A. Projection)



604111 1 1/4" Wainscote Pilaster Bracket (3 1/2" O.A. Projection)



601950 Alcove Clip 1" x 1 1/4"



607110 Headrail Bracket



603520 "U" Type Bracket



607210 Headrail Corner Clip



607220 Headrail End Cap



607230 Pilaster hole cover

#### **Pilaster Parts**



604200 Headrail kit inlc. hardware and levelling channel



604220 Leveling Channel

## hadrian



607400 Floor Mounted Fastening Assembly



604410 Panel Post Shoe (for 1 3/4" sq. post)



550004 4" 550005 5" 550006 6"



550007 550008 8" 550010 10" 550012 12"

550014 14" 550018 18" 550020PS 20" 550023 23"

**Door Hinges** 



TS-150 TS-140 Upper Hinge Lower Hinge

Turn . Latch . Handles Shanahan's



S-110 Inner/Outer Knob & Latch Kit

## Shanahans



TS-300 Surface Slide Latch



Shanahans Call us with your size requirements.

Stops . Keepers . Shoes Shanahan's



TS-120 Door Bumpers & Coat Hook



TS-401 Surface Bumper



5230 Strike & Keeper

# Brackets



S-100 1-1/4" Panel End Bracket Kit





TS-170 Headrail Bracket



TS-200 Wall "U" Type



TS-140-1 Alcove "L" Bracket



S-190 Post Cap



TS-160 Headrail End Cap



319

# plumbing . putty . sealants . epoxy

31585 118ml 31586

PVC CEMENT Purple-tinted all purpose primer/ cleaner for PVC and CPVC. Less aggressive than clear primer and purple primer. Removes surface dirt, grease and grime as well as softens pipe in preparation for solvent cement.

## Oatev

31540

31541

31542

31543



ABS CEMENT Medium bodied yellow cement for ABS pipe and fittings up to 6" diameter. For non-pressure applications. CSA Approved

## **Oatey**



31505 118ml 31513 946ml PVC CEMENT

Heavy-bodied gray coloured cement for use on PVC pipe & fittings. Up to 12" diameter for Sch. 40 & Sch. 80. Recommended for all grades & types of PVC pipe & fittings, potable water, pressure pipe, gas, conduit and DWV.



ABS CEMENT - TRANSITION CEMENT Medium-Bodied White coloured cement for use in joining ABS to PVC in non-pressure transition joints up to 6" diameter.

## New!



31580-O 118ml RAIN-R-SHINE PVC CEMENT

Medium-bodied cement for PVC pipe and fittings. Fast-setting cement formulated for wet conditions and/or quick pressurization.

## Uatev



48006 8oz, Can/Brush PIPE JOINT COMPOUND

Non-hardening gray paste seals and lubricates threaded joints. For use on water, steam or air lines. Non-separating and non-toxic material. Not for use on plastic threads.



48330 4 oz. 158069 8 oz.

PIPE JOINT COMPOUND

Great Blue. Flexible blue, non-hardening, non-separating, nontoxic paste, no odour, easy cleanup. Use on PVC, CPVC, ABS, polyethylene, polypropylene, iron, steel, copper or brass threads up to and including 2".



Teflon paste, Pure white thread lubricant & sealant. Apply to metals PVC, CPVC & ABS, polypropylene & nylon. Dries slowly, non-hardening. Withstands up to 3,000 PSI on gases. For temperatures -50 to +500°F



**7507-001** 1 oz 7507-004 1/2 pint

T.F.E. paste made with teflon Thread Lubricant and Sealant. Withstand up to 10,000 PSI and Temperatures from -100°F to 600°F



PLUMBERS GLOOZIT Patch leaks in plastic, copper, steel and cast iron pipes. Attach ceramic soap dishes to tile. Repair garden hoses. Repair leaks in gutter, down pipe and seams on eavestroughing. Cement plastic pipe together.

#### EPAGE



32246 59ml Plumbers Choice Sealant Seal leaks around pipe joints, repair cracked porcelain, secure towel bars, repair loosened tiles, mend tears in PVC tubing. Works on aluminium, brick, tile, fiberglass, plastic, porcelain, PVC tubing, rubber, steel etc. 45 min set time, 48hr cure.

#### 48003 14 oz 48004 5 lb

**Uatey** 



Plumber's Putty stainless fixture setting compound for setting frames, rims, strainers, faucets, etc... Workable soft, pliable material stays flexible and will not crack or dry out. Not for use on granite, marble etc...

#### **Epoxies**

1711 - 90ml

## Oatev

31270 4 oz..

Convenient multipurpose sealing epoxy, patching and mending compound. Steel filled material, mixes in the hand and hardens in minutes

## EPAGE



5-Minute Epoxy for glass, metal, plastics and concrete. Waterproof, heat & cold resistant epoxy adhesive. Dries clear Super strong Water resistant Bonds metal, glass, ceramic, wood, masonry, some rubber and many rigid plastics quickly and permanently







4200602 0.85oz/25ml Gorilla Epoxy. Incredible performance, 5 minute set time, easy to use syringe, dries clear, works on almost any material.





## glues . gorilla



5202402 22ml Gorilla Dries White Precision Pen. The same serious strength you expect from Gorilla Glue, in a Dries White, 2X Faster formula.







7805201

7900103 .11oz/3g 7900301 2 x 3g 7805201 .71oz/20ml

Super glue. New Formula sets in 10 seconds to almost any material. Anti-clog tip.





51008T

**5100502** 4 x 3g Single Use Tubes

5100201 2oz/60ml 5100402 4oz/118ml 8oz/236ml 51008T

Gorilla Glue™. Bonds to almost any material. Sandable, paintable, 100% waterproof.

6212002 4oz/118ml 6200201 8oz/236ml 6205201 18oz/532ml Gorilla Glue™ Wood Glue. Indoor/outdoor use, a PVA glue that fully cures in 24hrs, only requires 20-30min clamp time.





**7510101** 10g Gorilla Super Glue with Brush and Nozzle. Precision tip nozzle and fine bristle brush for control and accuracy. Dries in seconds

"Large

24oz Size"

#### Heat Resistant



**EC847** 507 3M

Rubber & Gasket Adhesive A premium adhesive. Develops strong flexible bonds very rapidly to a wide variety of substrates, incl. plastics, rubbers & gasketing materials.

WH60X15 5oz

Great for dishwashers and washers. Air dries to flexible seal that resist weather, water, oils, and fuel. Useful over a temperature range of -65 to



"Large 24oz Size"

SPRAY90 24 07

High performance, premium quality formulation that dries clear and has superior bonding strength. For on a variety of porous and non porous materials.



EPAGE

-65°F to 300°F

LOCTITE

32242 6ml

Blue Threadlocker Locks

threaded fasteners against

vibration loosening. Ideal for nut and bolt applications 1/4"

to 3/4". Prevents threads from

rusting and leaking. Remov-

able with hand tools for easy

disassembly. Temperature

1673141 212q No More Nails All Purpose Instant Grab Construction Adhesive. Premium quality, latex-based for interior construction and multi-purpose use, new, clear-dry technology, low odour, water cleanup





Sprays

SUPER77 24 oz

just about anything.

3M Super 77 Multipurpose

Adhesive A strong-bonding, fast-drying glue that you just spray on. From paper, cardboard,

fabric and cushion foam to plastic.

metal, wood. Super 77 sticks to

New!



6341502 396g Gorilla Spray Adhesive. A heavy-duty, multi purpose, easy to use adhesive. Use indoors and outdoors



#### White/Yellow Glues

EPAGE



**00284-0** 400ml Wood Glue ideal for outdoor wood projects; all season durability, water resistant high initial tack, dries translucent; sandable; paintable

EPAGE



00224-0 400ml White Glue For bonding paper cardboard, leather and porous materials. It dies translucent, is non toxic, paintable and sandable. Unique easy flow, non-slip, non-rolling bottle

EDAGE.

00254-0 400ml Carpenters Glue The best choice for wood working projects that demand the best

adhesive. Strong initial tack sets in just 15 - 25 minutes reducing clamping and assembly time. Carpenter's glue dries translucent and has superior sandability.





32237

QuickTite® Super Glue Easy Squeeze Gel No-clog nozzlé Locking cap collar prevents leaks and drying out Drop or bead control Blue Easy Squeeze grips Small opening, no drip, precise nozzle



## cements . tubes . tub

#### **Contact Cements**



01652-0 237ml 1536624 1.5L

Pres-Tite Green Contact Cement This 100% solvent-free water-bourne contact cement provides strong bond with excellent creep resistance. Ideal for bonding laminates and wood veneer to cabinets and counter tops. Bonds to particle board, plastic laminates, plywood, veneers, metal, rubber, etc.

#### EPAGE



01453-2





01545-2

01541-2 250ml Brush & Can

01453-2 946ml 01545-2 3.8L

Pres-Tite Blue Contact Cement Higher strength version bonds are resistant to heat, creep, water and oil. Applies evenly with a brush, dries fast and bonds on contact with no clamping required. It bonds particle board, plastics, laminates, plywood, wallboard, veneers, metal, cork, fabric, rubber

#### Adhesives



8110003 266ml

Gorilla Glue Construction Adhesive. Versatile all-weather 100% adhesive formula. Indoor/ Outdoor bonds to virtually anything. Low odor, gap filling, paintable

#### EPAGE



PL400 295ml

A Heavy Duty Sub-Floor Adhesive for projects such as sub-flooring, exterior sheathing and siding. Bonds to almost all woods, masonry, metal, wet, pressure treated & frozen lumber. Permanent bond within 48hrs. Ideal for interior/exterior use. Not damaged by freezing.



#### 1403221 295ml

PL PREMIUM Construction Adhesive, 3X stronger than normal construction adhesives therefore less required. Bonds to almost any construction material



01597-1 (PL9000) 295ml Construction Adhesive A premium grade adhesive for demanding construction jobs. Bonds most common building materials including wood, concrete, brick, drywall, metal, fiberglass panel, wallboard, cork. For interior and exterior use. Very high initial grab.



PL200 295ml

Panel and construction adhesive that permanently bonds panelling, drywall, wood moulding etc. to most common building materials. Minimizes unsightly nails and hammer dents. Resistant to moisture and temperature fluctuations. Allows up to 10min for adjustments

Tub Wall Adhesives



1469892 266ml

No More Nails® ULTRA Construction Adhesive is a premium quality, heavy duty, gap-filling adhesive for both indoor and outdoor projects. It has an extremely high tack and is weather resistant and paintable



**02001-0** 177ml (squeeze tube)

**02000-0** 266ml

No More Nails construction adhesive that will bond to most common materials including wood, plaster, brick, metal, some plastics, ceramics and glass. Bonds quickly & fills minor gaps surface gaps such as brick and plaster; one surface must be porous. Can be painted or sanded. Safe & Odour-free



Tub Surround Adhesive For bonding bathtub and shower surround kits to walls. Bonds are unaffected by moisture, steam, water, heat or cold when fully cured. Perfect for plastic panels will not deform plastics or other composite materials. Fast setting, easy to use. Not damaged by freezing.



1442490

Tub & Shower Surround installation kit. Contains 3pcs 295ml PL700 tub surround adhesive and 1pc 295ml white Ultra Seal kitchen and bath acrylic sealant (water clean-up, resists mold and mildew)

#### Specialty Adhesives



300ml

Premium All Weather Plastic Roof Cement forms a tight, strong seal. Use on dry or damp surfaces and stays soft and pliable





71872 300ml

Cove Base Adhesive Latex formula for installing rubber and vinyl cove base. Resists cracking and drying out. Excellent water resistance.



01-06779 295ml

No More Nails Tub Surround Adhesive This adhesive has very high initial tack which reduces the need for bracing. It provides superior bond strength for adhering tub/shower surrounds without etching or burn through. It is unaffected by moisture, steam, water, heat or cold when fully cured. Cleans up with water, low odour.







6065102 60" Gorilla Mounting Tape. Holds up to 10lbs. Indoor/outdoor on most surfaces, permanent bond.



6100102 1" x 10yds 60124T 1.88" x 12yds 6035060T 1.88" x 35yds Gorilla Heavy Duty Duct Tape sticks to even rough surfaces like brick, stucco, wood etc... All weather.



6003001 2.88" x 30yds Gorilla Tough & Wide Duct Tape. Bigger and tougher this tape covers more surface area and creates a stronger bond!



6127002 1.88"x27" Gorilla Clear Repair Tape. To fix, patch, seal, protect and hold almost any surface.



6010002 1.88" x 10yds 6025001 1.88" x 30yds Gorilla White Duct Tape. Same amazing product only in white to hide repairs on white surfaces, won't yellow, UV resistant.



6013902 1.88" x 9yds Gorilla Camo Duct Tape. Same amazing product only in camoflauge, matte finish for use on hunting, fishing, camping applications and more.



**6145002** 32m w/ dispenser **6130402** 2 x 32m refill rolls Gorilla Tough & Wide Packaging Tape. The ultimate solution for moving, shipping, and storing. 3" wide.



30936 36mm (1-1/2") 30948 48mm (2") PAINT PRO® MASKING Special rubber based adhesive that adheres well to all clean surfaces and peels off cleanly after extended use both indoors and outdoors

24mm (1")



30224 24mm (1") 30236 36mm (1-1/2") 30248 48mm (2") GENERAL PURPOSE MASKING Perfectly suited to various applications, adheres well to any clean and smooth surface.

18mm (3/4")

30218



**TA50635** 1-3/8" x 42',RCR 343DC-NA 1-1/2" x 42' Carpet Tape Indoor/Outdoor Weatherproof Reinforced double-sided cloth tape for heavy traffic areas. Adheres well to rough surfaces, even patios and pools, concrete, metal, wood, tile, etc. Easily removable.



CH77430

to peel backing.



ADT4850X



CH77130 1.88" x 26' ft. 219-1X60 1" x 60 yds. 219-2X60 1.88" x 50 yds. Duct Tape, Polyethylene coated cloth backed tape with a specially formulated pressure sensitive adhesive. Professional quality. 219-2X60C Other colours available!



double-sided tape for fast, clean and durable mounting indoors and outdoors. One roll can hold up to 50 kg. Recomm. for: tiles, metal, wood, stone, glass and plastics including PVC, polyethylene, polypropylene and Nylon®.





CZ91508 CZ91516 1" x 16' Plumbing Emergency Repair Tape, perfect for any repair in plumbing applications, J-bends, hoses etc... Cuts wet or dry.



**CH77430** 1.88" x 26' (RCR) **ADT4850X** 2" x 164' (3M)

Aluminium Foil Tape Coated with

a very strong acrylic adhesive that

forms a bond that strengthens with

time. Ideal for all duct sealing. Easy

T001801 3/4" x 66' Electrical Tape, Black professional quality for all of your electrical taping needs. Other colours avail.



30924



**0205** 2.3" x 216' Tuck Tape Designed for sealing joints of sheathing materials. Permanent strong adhesive. Adheres to plastic, metal and smooth surfaces. Works in hot & cold weather. Resists UV rays. CCMC approved.





31402D Pink Ind. 1/2"x260' 203-480 Yel. Gas 1/2"x260' Teflon Tape 1/2" wide

- White is standard grade for water - Pink is industrial for water
- Yellow is used on Gas lines

An unbelievable product that is a must try! See website for video



ALLP36 3" x 6" patch 6" x 9" patch ALLP69 UVFLSH51 UV Flashlight QuickPatch Fiberglass Repair Patch. Bonds to wood, fiberglass, metal, plastic, glass and more. Expose to outdoor light or use UV light.

## sprays . grease . oils

#### Sprays

JA1010 20oz. (576g) Teflon spray javelin nut and bolt loosener. Frees rusty nuts, bolts and fittings in seconds; eases metal-to-metal contact High dielectric strength of 39,500V per 0.1" - safe around electrical components. Effectively displaces water - dries out electrical components Wide Temperature Range: -60°F to +525°F (-51°C to +275°C)



The Liquid Wrench Non-Flamable Super Lubricant with Teflon - lubri-

cates and protects all metal parts against wear, rust and corrosion. The Liquid Wrench L312 uses fast penetrating solvents to free rusted and frozen bolts.





Sprayon

A00910 12oz

Food Grade Silicone Lube Low-viscosity, silicone lubricant. USDA H-1 rated, NSF listed. Prevents sticking without transferring to end products. -58°F to +575°F. Uses: Slides, guide rails, knives, slicers, saws, grinders, dough mixers, guards, heat sealing equipment, conveyors, food racks, ovens, bottling machines, all food and drug processing equipment.



WD-40

WD40 12oz (311g) Multipurpose lubricant used to free and clean rusted parts, stop squeaks, & protect all metals. Will not oxidize or cause small mechanisms to aum up.



Sprayon

S00206 10oz All Purpose Silicone Lube 5% silicone formula. Reduces friction and sticking; protects against corrosion and oxidation. Effective from -50°F to +375°F. Uses: Rubber moldings, windows, sliding wood surfaces, sliding racks, dissimilar metals, springs, doors, hinges, weather-strip & plastic assemblies.



Sprayon

**800210** 10oz

Food Grade Silicone, colourless, odourless low-viscosity lubricant. Prevents sticking without transferring to end products. Will not attack delicate surfaces such as styrene or urethane



Sprayon

S00200 11oz

Dry Moly Lube Penetrates pores of substrate & bonds to surface for long-lasting lubrication. High-pressure, high-solids molybdenum disulfide coating. Withstands pressures up to 50,000 psi. Air dries in 5-10 minutes; cures in 2 hours at room temperature.



Oatev

**45804** 16oz. Spray All purpose leak detector, detects leaks quickly on all types of tubing, valves, cylinders, pres-

sure tanks or other systems under air, gas, or oxygen pressure. Slow evaporation rate

Grease



Sprayon

**A00100** 11oz White Lithium Grease Inhibits corrosion on unpainted metal surfaces. High-solids, non-staining white grease.

Excellent for metal-to-metal applications. Will not drip or run on vertical surfaces. -200F to +2750F. Uses: Chains, gears, drives, hinges and other vertical or overhead surfaces.





Plumber's Grease Apply to faucet stems, valves, ballcocks, plungers, packing, o-rings, etc... to lubricate & prevents rust. Goes to high temperatures up to 350° F

17-130 1-1/4 oz 17-131 8 oz

**17-132** 1.5oz

400° F.

Long Lasting, High Film Strength Lubricant that is safe

Wash Out, Freeze, Gum Up

or Melt. Performs from -200 to

Lith-ease Grease. A high quality, multipurpose white lithium grease. Has superior film strength as well as excellent water and heat resistance.



Oils

SOQ 1qt SOG

General Wire Snake Oil. Protects your cables better than common lubricants. Its special rust inhibitor cuts through moisture and replaces it with a rust-resistant coating. In addition, Snake-Oil gives your equipment a fresh, clean smell.



MO98 4oz Zoom spout oiler. Quality turbine oil in a handy container for those hard to reach spots.

The spout is adjustable to 14"

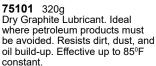


324

Hardware



#### **Graphites**





**GRAPHITE** 30g Graphite Powder Dry powder keeps locks, hinges and bolts lubricated and working smoothly. Guards against sticking and dirt build up. Prevents lock outs, wear, sticking and corrosion. Great for out doors, cannot freeze.



**A00204** 10oz Dry Graphite Lube, Ideal where a dry lubricant is required or where petroleum products must be avoided. Adheres with minimum pre-treatment. Effective up to 850°F constant & 1000°F intermittent. Excellent conductivity. Dries rapidly at room temperature.



#### **Belt Dressing**



A00607 10oz Belt Dressing Conditions belts while increasing pulling power up to 50% Reduces squeaky noise Can be applied directly to belts and sheaves of "V" belts while running Authorized by USDA Contains no asphalt or rosin Will not glaze or collect dirt or dust .



#### Cleaners / Removers

Not available at all locations



Prevents the fresh bead of silicone from spreading out as it is tooled. Fresh, new silicone is pressed very deep into the seam. Excess silicone collects on your finger & is easily transferred to a paper towel. The silicone doesn't stick to your finger!!



Order by 4pm for 24-48hr shipping to almost anywhere in Canada!







**RB75** 4oz

Rust Buster Fast acting and

super penetrating. Quickly

loosens rusted or corroded

parts such as screws, nuts,

bolts, valves, fittings, and

other assemblies. Spout

extends up to 14".

AA181300 4Lt Turpentine A general purpose cleaning solvent used as a paint thinner & brush cleaner. Spot remover and degreaser. Bug and tar remover.



800615 Heavy duty paint remover. Fast acting, cuts through all paint finishes, baked or air dried. Also works on adhesives



AL012116 32oz (908g) T.S.P from Dynamic Paint Products. All purpose heavy duty cleaner, prepares surfaces for painting



74085 8oz Ultra-pure, non-CFC gas that

removes microscopic particles of lint, dust, ferrous oxide & other contaminants. Useful on delicate components & instruments where residual entrapment could be a problem. Uses: Electronics, data processing, optical & laboratory equipment, personal computers, precision mechanical parts.



Sal House

PHB19601 - 946ml PHB19604 - 3.78Lt

Glue Buster adhesive remover. Gel formula. Removes carpet glue, black glue, construction glue, ceramic glue (on plywood), epoxy glue, latex glue, contact glue and 100% polyurethane glue. Application with roller or brush.



320550 500ml Kwik clean brush and roller cleaner, cleans oil based paints and stains from brushes and rollers. Cleans hardened brushes, rinse clean with water



PF004806 125ml PF002416 474ml

PF002617 650ml spray

Goof Off removes almost anything. Grease, adhesives, gum, latex paint, pen, markers, lipstick etc..







## indoor . outdoor . bath . kitchen

#### Silicones / Caulking





73446 White 300ml 73444 Clear 300ml 73450 Grey 300ml 73448 Almond 300ml

DAP® 100% Silicone Kitchen and Bath Sealant is a one component, acetoxy cure material ideal for caulking and sealing in kitchen and bath areas. It provides a durable, watertight seal that won't crack or shrink.

74082 White 300ml 74102 Black 300ml 74094 300ml Brown 74106 Aluminium 300ml 74118 Clear 300ml

Indoor/Outdoor Sealant Dynaflex 230 Premium Latex Sealant. Waterproof and paintable. Outstanding durability, adhesion and flexibility with easy tooling, low odour, easy water clean up. Seals out water and air leaks & improves energy efficiency. Mold and mildew resistant. Ideal for windows, doors, siding, trim, molding and base-boards. 50yr Guaranteed.



73635 White 300ml DAP Alex Painters Caulk All purpose acrylic latex painter's caulk. . Applies smoothly and easily. Adheres to wood, plaster, drywall and masonry. Resists cracking and chalking. Interior/exterior use. Paintable. Water clean-up. 25yr Guarantee.



786DC Translucent White 300ml Bath & Kitchen Silicone Dow Corning® Silicone Sealant is designed to seal nonporous surfaces around showers, tubs, sinks and plumbing fixtures where conditions of high humidity and temperature extremes exist Tubes



#### Ready for water in just 3 hrs.

70790 White, 300ml KwikDry technology, dries in three hours. Dap 3.0 contains Microban and is mold and mildew resistant. Permanently flexible. Waterproof seal. Paintable. Kitchen/bath adhesive caulk.





73382 73376 White 83ml (squ. tube) White 300ml **73380** Almond 300ml Dap Titanium Silicone II Kitchen & Bath

Sealant Provide greater strength and flexibility. Up to 50% more flexible than other silicones. Provides excellent adhesion

to difficult substrates like tub surrounds (ABS), Formica,® and painted woods.



71023 White 162ml 71055 Clear 162ml DAP Kwik Seal Tub & Tile Adhesive Caulk Bonds like a glue and seals like a caulk. Provides a durable, watertight seal. Excellent adhesion and flexibility. Tools easily. Cured caulk is mildew resistant. Paintable. Easy water clean-up.



71020 White 300ml DAP Kwik seal bonds like a glue and seals like a caulk. Provides a durable watertight seal. Excellent adhesion and flexibility. Tools easily. Cured caulk is mildew resistant. Paintable. Easy water cleanup.



73461 White 300ml 73497 Brown 300ml 73473 300ml Clear 73485 Aluminium 300ml DAP Multi-Purpose Silicone Sealant Superior quality, Offers long-lasting flexibility and excellent adhesion. Provide a weatherproof, watertight seal. Resists cracking, crumbling and chalking. Interior/exterior use. Great for windows and doors. 50yr Guarantee.



73358 Clear 83ml (squeeze tube) 73352 Clear 300ml 73350 White 300ml

DAP Titanium Silicone II Window and Door Sealant. Up to 50% more flexible than other silicones. Provides excellent adhesion to difficult substrates like painted woods and window PVC. Extreme weather applications (from -37°C to 60°C).







78351

Sealant

White 162ml 74233 74235 74247 White 300ml 300ml Clear Almond 300ml 74245 300ml Brown 74239 300ml Grey DAP® ALEX PLUS® Acrylic Latex Caulk Plus Silicone. Superior quality, multi-purpose. Highly flexible and durable. Excellent adhesion. Mildew resistant. Interior/exterior use.

Paintable. Water clean-up. 35yr.

Clear

Unique weather-strip caulk

removal is desired

**Dap Draft Attack Removable** 

provides a watertight and weather-

proof seal. Seals out drafts and moisture. Peels away easily when





**8160002** White 300ml **8150002** Clear 300ml Gorilla 100% Silicone Sealant. Ready for water exposure in 30 mins. Mold & mildew resistant. Won't yellow, shrink, or crack.





Grey 300ml **DAP Polyurethane Waterproof** Concrete Sealant. Professional-grade sealant specially formulated to fill and seal cracks and gaps in concrete, mortar, masonry, and stone. Textured. Permanently flexible. Paintable.







300ml

# specialty . foams . guns

#### Sealants

73366 Gray 300ml Concrete & Masonary Our best 100% silicone sealant specially formulated to fill and seal cracks and joints in concrete, mortar and masonry. Extremely durable and flexible. Waterproof, water-tight seal. Paintable. Water clean-up. Concrete gray



30901-1 Limestone, 300ml PL Polyurethane Concrete & Masonry. Formulated for all concrete, masonry & brick applications Conforms to CSGB CAU2-19



74810 White 300ml DAP Polyurethane Waterproof Window & Door Adhesive Professional-grade adhesive sealant that provides a permanently flexible, waterproof seal. Provides an extremely strong bond to a variety of surfaces. 50 Year Durability Guarantee.



71064 Gray 300ml Fire DAP Stop Fire-Rated Silicone Sealant Meets ASTM E 814/UL 1479 and UL 2079 specifications. Classified for sealing firerated, non-combustible service penetrations and construction joints in horizontal and vertical fire separations. Elastomeric capable of +-25% dynamic joint movement



KK0205 304ml Imperial Hi-Temperature Silicone Sealant, Red. Flexible waterproof silicone sealant. Use on metal, glass, wood and plastic Resists temperatures up to 316°;C (600°;F)



SC13111 Regular, 7/8" x 11'
SC13121 Wide, 1-1/2" x 11'
Tub n'Wall to seal between bathtub
and wall. Available in 3 widths. 11'
length for easy application on 1
tub. White



SC20011 1-1/2" x 11'
Tub caulk coverup, self adhesive, waterproof, Easy to install: Peel, cut and stick, No more mildew, tested over 3000 shower period and no mildew! Perfect size for 1 tub. White.



**SC13131** 1-1/4" x 5.5' Tub n'Floor To seal between bathtub and floor. Made in one size to perfectly fit standard 5' tubs. White





Stops air infiltration and will not degrade or shrink. Contains a flame retardant and meets Montreal Protocol 1987.



71062 White, 340g Daptex Latex Foam Sealant

Fills, seals, and insulates cracks, gaps, and voids around windows, doors, pipes, vents, outlets, foundations, and crawl spaces. Keeps heat in and drafts, moisture, and pests out. Easy-to-use latex foam won't over-expand and cleans up with water.



Touch 'n Foam

**TNF12** 12 oz **TNF20** 20 oz

Maximum expanding formula, in the familiar green can, is the original Touch 'n Foam sealant formulated to fill gaps and voids all around the home. This super-expanding foam creates an airtight, weather-resistant bond that seals out drafts while blocking insects and other pests.



**TNF-MIN** 12 oz Touch 'n Foam HomeSeal Minimum Expanding Sealant is an all-purpose foam that can be used for both indoor and outdoor applications. This foam will not expand as much as the MaxFill expanding formula, so it's better suited for smaller cracks



Touch n Foam

Fireblock Foam Sealant
Easy-to-use fire block\* foam sealant that's ideal for DIY-ers and
small contractor jobs. Independent
testing confirms that FireBreak
resists flaming twice as long as the
competition and prohibits oxygen
flow into service penetrations where
fire may quickly spread.

TNF-FIREBREAK 16 oz



Caulking Guns



9" Heavy Duty Skeleton Frame Caulking Gun. Stop drip action can be turned on or off instantly. Hexagonal rod. Built-in seal punch and tip cutter.



and voids.

AJ2000CG

9" Caulking Gun. Smooth rod, Sturdy cradle for easy loading, Built-in seal punch and tip cutter.



AJ200126

9" Heavy Duty Caulking Gun. Sturdy cradle for easy loading. Ratcheting rod prevents slippage. Built-in seal punch and tip cutter



AJ200118

9" Professional Grade Skeleton Frame Caulking Gun. Heavy duty frame for extra strength, Easy loading. Built-in seal punch and tip cutter.



# specialty . spackling . grout . tools

Fillers / Spackling



30070 White 5.5kg

For smooth, quality finishing of gypsum panel joints. Easy to use, ready mix formula is easily applied, has minimal shrinkage and sands easily.



Visit us online!

www.amresupply.com



26633-4 900 ml

LePages polyfilla Prep wall paint prep, Fine Surface Filler. Ready-Mix fine surface filler & spackling compound. Smooths surface imperfections and fills shallow cracks and holes.



26638-0 162ml 26643-1 900ml

Poly Instafil Lightweight Spackling Compound. Ready to use - Ideal for filling cracks and small holes. Ultra-smooth, lightweight, ready-to-use spackling compound that smooths surface imperfections. Minimal shrinkage; sandable and paintable. Interior and exterior use



00590-0 162ml Exterior Wood Filler. One fill, no shrinkage, sandable and stainable. Can be sawed, drilled, cut, nailed and screwed. Water and mildew resistant. Dries to

match most light coloured woods.



00493-0 90ml Wood Filler A high quality latex based indoor wood filler for fixing cracks, holes and surface imperfections. Cabinet Maker's Quality. Sandable, paintable. Non-flammable, solvent free; low odour. White Paintable.





71162 Bright Pink, 237ml 71164 Bright Pink, 946ml

DryDex spackling contains a patent-pending Dry Time Indicator causing the product to change color when optimum dry time is achieved. It goes on pink and turns white! Easy to use indoors and outdoors on drywall, plaster, wood, and more.







LE002065 2" x 65"

Tape n'Fixx Drywall joint tape and wall repair. Self-Adhering. Repairs damaged drywall and plaster professionally. Fiberglass mesh won't tear, shrink, stretch or bubble





limited patterns can be achieved with a variety of tools. May be pre-tinted or painted.

26695-2 3L

EPAGE



42020-1 White 900ml

Premixed Tile Grout specially formulated, water and stain repellent, one-part grouting com-pound. For both new tiling and for re-grouting tiles and fixtures. Ready to use. Siliconized for enhanced performance under humid conditions. Fast setting and durable. Dries hard in 24 hours

#### 60584 White 946ml **Dap Stucco Patch**

Ready to use professional quality for repairs in stucco and textured surfaces. Durable and permanent. Easy to tool and paint.



946ml 52086 White A ready mix plaster patching compound for everyday household repairs to surfaces such as plaster and drywall. Dries to a hard finish with minimal shrinkage. For interior use only.

finish to walls &ceilings in one easy step. Un-



dle for better and more comfortable grip, tough, stainless steel blades



#### SC10123

Caulking Tool Kit Comes with finishing tool, flexo tip applicator and scraper. Makes caulking quick, easy & clean. Ergonomic high quality tools.



#### SC10002

Caulking Applicator Reusable high quality tool to assist with the messy job of applying silicones & caulking. Multi-sized 2 sided tips, Rubber grip.



#### SC10003

Caulking Flexo Tip Applicator Works on all standard caulking guns, makes caulking quick, easy & clean.



#### SC10001

Caulking Scraper does not scratch, rubberized handle for better grip, double sided helps the removal of silicones and caulkings



Heavy Duty Caulking scraper, rubberized han-





# Contractor 10/pk





**DP3295195** Brush Nickel 1-1/4" (32mm) Dia Metal knob, 8/32" screws included

1-1/4" (32mm) Dia Metal knob, 8/32" screws



**DP2391132195** Brush Nickel 1-1/4" (32mm) Dia Metal knob, M4 screws included



Check out 100 S of knobs & pulls all styles and designs to fit any decor!

# Contractor 10/pk





**DP3511195** Brush Nickel 3-3/4" (96mm) value 10 pack brush nickel pull handle with 8/32" screws included

DP4443195 Brush Nickel



**DP33203195** Brushed Nickel 3" Metal Pull. 30mm projection, 8/32" screws included.



**DP65076195** Brushed Nickel 3" Metal Pull. 27mm projection, 8/32" screws included



**DP7814195** Brushed Nickel 96mm Metal Pull, 126mm overall length, 8/32" screws included

We carry a wide selection of fasteners!

All types and sizes!

For any job! www.amresupply.com/hardware

# The original, the best, stick to it!

Feltac floor saver felt pads. Premium quality glue injection technology



Part #	Description
23109	3/4" Round self adhesive 24/pk
23125	1" Round self adhesive 16/pk
23169	1-1/2" Round self adhesive 4/pk
23102	1-7/8" Round self adhesive 4/pk
93054	Multi-size self adhesive, round/strips/sheets 33/pk
23100	4.5" x 6" self adhesive pads, can cut to size 2/pk
23190	1-1/2" x 1-1/2" Corner self adhesive 8/pk
23107	1/2" x 60" Roll, cut to size self adhesive 1/pk
23120	3/4" Screw on felt pads 8/pk

# pad locks . brackets . latches . mailboxes

#### Master,



#### Keyed alike

3008D 1-9/16" 4Pk Masterlock 3008D padlock 4 pack keyed alike. Laminated

#### Master,



ML-1DLJ 1-3/4" Wide ML-1TRILJ 3pk Keyed Alike Laminated steel body for superior strength • hardened steel shackle for extra cut resistance • 4-pin cylinder helps prevent picking • dual locking levers provide extra pry resistance

R001520 1/4" x 50' Poly Rope. Diamond braid, reflective, weather resistant, polypropylene, floats, reusable winder

### Master



1-9/16" Wide ML-312D ML-312TRI 3pk Keyed Alike Outdoor protection against dirt, moisture & grime, high-tech thermoplastic shell, laminated steel & hardened steel shackle with moulded cover, matching keyhead

# Master



ML-1500D MasterLock Combination Padlock. Hardened steel shackle. 3 digit dialing. 1-7/8" durable metal body. Worlds best selling



R000904 Ratchet Tie Down. 1" x 15'. 1000lb rated. Vinyl coated hooks.



140D 1-1/2" P002300 P002610 1-1/2" 2/pk Keyed alike Brass Padlock. Solid brass with hardened steel shackle

#### Master,



ML-78DPF 6' (72") MasterLock Looped end cable. 3/8" diameter. Braided steel for superior strength. Protective vinyl coating.





L003162 Ratchet Tie Down. 2" x 20'. 2000lb rated. Vinyl coated hooks

#### Master



ML-7D 1-1/8" Wide ML-1D 1-3/4" Wide ML-5D 2" Wide Laminated steel body for superior for extra cut resistance • 4-pin

strength • hardened steel shackle cylinder helps prevent picking • dual locking levers provide extra pry resistance

#### Master,



ML-3025AT 12pc MasterLock Bungi Cords. Reverse hook, twin wire allow more room to attach. (2) 6", (3) 18", (2) 24", (1) 32", (1) 40", (3) mini



301XV Steel 301FBV Black Latch & Strike kit Gate Latch Kit. Constructed of rough steel. 2" x 1 1/2", Kit or arm only come complete with screws



925CXB 4' 926CXB 6" 927CXB 8" Life-span heavy tee hinge,

exclusive bearing design eliminates metal on metal contact, smooth quiet design, zinc plated

Part# Size 97X10B 1" 97X15B 1-1/2" 97X20B 2" 97X25B 2-1/2" 97X30B 3" 97X40B 4" 97X50B 5" 97X60B



921CXB 4" 922CXB 6" 923CXB 8" 924CXB 10"

Life-span heavy strap hinge, exclusive bearing design eliminates metal on metal contact, smooth quiet design, zinc plated





316XV 4-1/2" plain hasp.



37-3550 3-1/2" Swivel hasp

H004797



Order by

4pm for

24-48hr shipping

to almost anywhere in

Canada!

020075 Black 030098 White Residential grade mailboxes, horizontal





10pc Hook Set

Screw on multi-use hooks. Screws included. 10pc includes



330

L-Brackets

**Hardware** 



# step stools . anti skid tape

STURDY

A428 Series **GRADE 2** 





A428-04 A428-05 5' A428-06 A428-08 A428-10 10' A428-12 12'

A-428 Series - Aluminium step ladder. Medium duty, type 2, 225 lbs rated, solid rivet construction, positive locking pail shelf



A534 Series **GRADE 1A** 



F534-16	16'
F534-20	20'
F534-24	24'

Fiberglass extension ladder, CSA Grade 1, ANSI Type 1A, 300 lb. rated. Non-conductive fibreglass rails. Solid rivet construction. Heavy-duty self-aligning safety feet with slip resistant threads and steel ice pick plate. Heavy-duty aluminium pulley. 1-5/8" aluminium "D" rungs with serrated surface for safety and comfort. Rungs attach directly to rails using protective washers



F-540/486 Series GRADE 1



			1
Grade 1 250 LBS Yellow	Grade 1A 300 LBS Red	Ht.	
-	F486-03	3'	II I
F540-04	F486-04	4'	7
F540-05	F486-05	5'	
F540-06	F486-06	6'	
F540-08	F486-08	8'	
-	F486-10	10'	
-	F486-12	12'	
Fiberglass	sten ladder Industrial, CSA Grade 1	ANSI Tyr	e 1

250/300 lbs. duty rating. Non conductive fibreglass rails. Solid rivet





786 6' step/9' extension **788** 8' step/13' extension

Multi-way Ladder. Exceptional strength, stability and rigidity, Use as a step ladder, trestle, stairway or extension ladder. 225lb rated







130-03

130 Series - Aluminium saw horse

"Mustang", heavy duty aluminium extrusion, double solid rivet construction, non slip feet.



S011840

2 Step steel ladder, sure foot, wide, non slip steps. 150 lbs capacity. Heavy duty strength



S011845 3 Step steel ladder, sure foot, wide, non slip steps. 330 lbs capacity. Heavy duty strength



Barricade tape, 3" x 1000'.

DESCRIPTION PART#

CT3RE8 DANGER Do Not Enter- red, pkg. in dispenser box

CT3RE9 DANGER- red packaged in dispenser box CT3YE1 CAUTION- yellow, bulk packaging

CT3YE2 CAUTION Do Not Enter- yellow, bulk packaging



SDN089 2" x 60' GatorGrip black and yellow safety anti-skid tape. Premium grade. Other sizes and styles available on request



CZ91441 1" x 60ft CZ91442 2" x 60ft CZ91444 4" x 60ft

Anti-skid safety tread tape. Self adhesive. Black

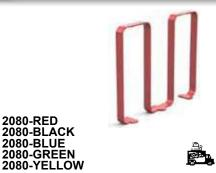


#### **Outdoor Equipment**



2090-RED 2090-BLACK 2090-BLUE 2090-GREEN 2090-YELLOW

Surf Bike Rack. All metal welded construction, super durable polyester powder coating, easy installation, 32"W x 25.75"H x 27.75"D



Linguini Bike Rack. All metal construction, super durable polyester powder coating, easy installation, unique design part of family of integrated products. 45"W x 35.5"H x 3"D



Bike Stop. All metal construction, 2 ring design, square tuber deters use of pipe cutters, surface or embedded concrete mounting. 12"W x 36"H x 4.5"D



4' Long 2040-RED 2040-BLACK 2040-BLUE 2040-GREEN 2040-YELLOW

6'Long 2060-RED 2060-BLACK 2060-BLUE 2060-GREEN 2060-YELLOW



Stream Bench. All metal heavy gauge construction, built-in arm rests, Ergonomic with lumbar support. 2040 is 38"W x 34"H x 25"D, 2060 is 72"W x 34"H x 25"D.



H-1662 8ft. U-Channel Galvanized Post

H-2897 Dispenser H-2898 Sign H-3491 Receptacle

**S-15585** 10 x 200 Pickup Bags **S-20825** 4 x 50pk Trash Liner Bags

Dogipot Pet Waste Station. Economical and practical to motivate pet owners to clean up after their pets. See website for full specs.





# sprinklers . sprayers



#### OS-91143

Oscillating Sprinkler with wide sturdy metal base. 3,600sqft coverage, 21 jet nozzles, 72 position spray control dial



#### OS-91142N

Oscillating Sprinkler with wide poly base. 3,400sqft coverage, 19 jet nozzles, easy click feature



#### OS-91633

Commercial Grade Pulse sprinkler, zinc spike head, covers up to 85' dia., adjust full or part circle, anti-backsplash arm, deflector, can connect in series.



#### OS-56053N

(Orbit)

(Orbit)

Contractor grade spray nozzle. Brass with rubber grip.



#### N000577

7-Way Aqua Gun. Strong ABS body with fiberglass lever handle and comfort grip, lock clip, 7 patterns from jet to mist.



#### OS-91642

Commercial Grade 7-Function Aqua Gun, high impact metal construction, self cleaning turret, insulated soft hand grip, soft dial turret guard, professional design.



### OS-91635

Brass tip pistol nozzle. High impact zinc & brass construction non-corrosive exterior brass adjuster nozzle with tip protector insulated soft hand grip



#### OS-56337N

Commercial Grade Front Trigger with lock on and release, brass nozzle large rubber adjustable knurl



# K

#### N000510

Soft Grip Aqua Gun, 5 1/2", brass stem, adjustable screw, lock clip, pvc soft clad insulated finger grips, threaded front



#### N000603

Economy Nozzle, 4", fully adjustable from mist to jet, solid brass twist nozzle.



www.amresupply.com

wholesale pricing



#### W000080

Watering Can. 3 Litre, all poly, ergo handle for 2 hand placement and balance.



#### N000435

Inline garden hose shut-off. Zinc. Female x male garden hose thread.



N000335 Zinc

202-WV Brass
"Y" Hose Shut Off, 2 shutoffs. Large levers. Turn 1 faucet into 2.
ULN530 No Shutoff



**ULN531RW** Washer, 12/pk **18-066** Screen Washer Hose Washers. Deluxe 100% rubber quality washers to fit all garden & wash machine hoses.



2323-B

3/4" Female Cap & Washer



ULN529D 1/2" Male ULN529E 1/2" Female ULN529B 1/2" Male/Female N000415 5/8" Male

**N000416** 5/8" Female **N000417** 5/8" Male/Female **ULN529C** 3/4" Male/Female

Solid Brass hose repair couplings, grooved tangs, c/w stainless steel clamps. To fit 1/2" or 5/8" ID garden hoses. Cap is standard garden thread c/w vinyl hose washer.



N000425 1/2" - 5/8" N000425L 5/8" - 3/4" Hose Mender



## ULN529A

3/4" Female Hose x 1/2" MIP Solid Brass Adapter







# lawn care . hoses . connectors . hangers . spreaders



N000355 Male N000349 Female Quick connect garden hose adapters. Male or female x quick connect.



**OS-58117N** Brass quick connect set



N000343 Quick Connect Female Adapter.



N000340 Quick Connect Male Adapter.



SM-72053 5/8" x 50' ROK Flexinator Hybrid Hose. Lightweight and Flexible PVC. Stays Flexible in Cold Weather. Kink Resistant and Easy to Coil.





HH58050 5/8" x 50' HH58100 5/8" x 100' Heavy Duty Garden Hose. Crush resistant brass couplings. Weather and abrasion resistant.



HC34050 3/4" x 50' HC34075 3/4" x 75' Commercial Grade, Heavy duty rubber/vinyl reinforced, premium 5-ply, spiral knit dual reinforced for kink resistant



H-CELSGC58050 5/8" X 50' H-CELSGC58100 5/8" X 100 Super G Rubber Hose The latest technology in rubber hose. 30% to 50% lighter. 30% longer life in the sun and drinking water safe



H-ELTECV025 25ft Element Flat Soaker Hose. Vinyl 3 tube. Good for narrow areas. Eco-safe, capped male coupling.



H-ELSP38050 50ft SoakerPro Soaker Hose. Slow soak, 0.5-1gal per hour, great flexibility, 65% recycled material, eco-safe



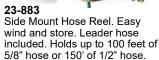


**23-841**Deluxe Poly Hose Hanger, 6" x 13-1/4" x 10-3/4", slotted shelf for hose sprayers, holds 150' 5/8"



**H008690**Steel Hose Hanger. Enamel and ribbed for strength. 10" x 5-1/2" holds up to 200ft of 1/2" hose.









**G-23855NL**NeverLeak Reel Easy Hose Reel
Cart. Folds down for compact storage. Leader hose included. Holds

up to 175' x 5/8" hose.

# FORT



**FORT-TK100** 6 cu.ft. Wheel Barrow, Poly. Deep tray of U.V. stabilized virgin polypropylene. Cap. 100L wet / 6 cu.ft. dry. 1-pc bent frame without welds 1-1/4" dia. tubing.



W000429 6 cu.ft. Steel Tray Wheelbarrow, 6 cubic feet. 14" Flat Free Tire, 60" wood handles



S010590G

334

Hand Spreader. 6lb capacity. 6'-8' spread pattern. 1000 SQ.FT.



#### S010582

All season spreader, 125lb capacity

- Perfect for icemelt, fertilizer, seeds, rock salt and more
- Stainless steel hardware, axle and shaft
- Fingertip flow control
- Heavy duty nylon gear
- Rust resistant hopper
  14" Pneumatic tires





#### S010580

Greenhouse broadcast spreader. 60lb (27.2kg) capacity, HD nylon gear, 10'-12' spread radius, handle flow control, rust resist powdercoat finish







**15-544** 9-5/8" x 11-1/2"

15-540

6-7/8" x 12"

Square Head Garden spade with "D" handle, 29" premium wood handle, Open back tempered steel blade



**15-545**Square head garden spade with 47" premium stained wood handle Tempered steel head 9-5/8" X 11-1/2"



AMES

15-546
Round Mouth Shovel with
"D" handle, 29" premium
wood handle, Open back
tempered steel blade, Poly
power "D" grip, 8.5" x 11.5"



15-543
Round Mouth Shovel
with Long 46" premium
Hardwood Handle, open
back tempered steel blade,
forward turned step,
Blade size is 8 1/4" x 11".



G-TBPG12D Poly Scoop Grain scoop, 30 1/4 in., 14 1/2 in. blade heavy-duty. Lightweight



**18-501**Garden Hoe. 48" hardwood handle. Blade size is 6 1/2" x 4", Welded, Medium duty for all your general purpose needs.



22", 24 Tines
R000226
26", 27 Tines
Extra Wide Poly leaf rake.
48" hardwood handle. Ribbed
construction for extra strength.
Strong flexible poly tines. 5yr
limited warranty.



R000200
22", 22 Tines
Steel spring
brace rake.
48" hardwood
handle. Bolt
through handle
assembly.



**18-816**Bow Rake with 54" Hardwood handle, 14" head, 14 tines, welded head, plastic ferrule



R000180 24" Landscapers Rake. Powder coated aluminum handle, 5"H head with 2-1/4" non-gouging teeth and 1-1/8" striking edge, 66"L handle, heavy duty,



W-9258
10" Sliding Saw. Triple ground teeth cuts on push and pull stroke. Heavy duty and light weight. Built in belt clip.



**W-9041**28" ByPass Loppers 1-3/4" cut capacity, forged steel blade w/steel handles, cushion grip



**W-9112**Bypass Pruner. 5/8" capacity.
Non-stick coated carbon steel blade. Easy thumb lock



W-9286
23" Powergear Hedge Shear. 10"
blades, shock absorbing, 3x more
power on every cut, steel construc-



ARC32 32"
E-Z Reacher for sanitation workers, homeowners, cleanup teams, gardeners, livestock handlers, grounds maintenance crews, and hospital cleaning personnel



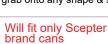
**P005750** 30" Save backache from bending over to pick up garbage etc. The suction cup rubber ends will grab onto any shape & size of object.



**PUW02100** 40" Cleaning public areas and garden, washing urinals and toilets, collecting industrial products and waste. Light compression of handle to give maximum gripping pressure.



SC-AB5 5L (1.25Gal) SC-AB10 10L (2.5Gal) SC-AB20 20L (5.3Gal) Scepter Self Venting Gas Cans. Child resistant closure cap, vented spout design





**SC-JCA4**Scepter gas can replacement spout, gasket, collar and cap.



SC-F174 Scepter Multi-Use Funnel. 6.3"L x 5.3"W x 16.5"H





#### Tip: Properly store ice melt.

Open bags of ice melt should be stored in airtight containers and kept away from moisture, air, and sunlight. Completely seal bags/containers as exposed ice melt will absorb moisture causing the product to degrade, clump, and harden.









- Generates heat as it dissolves ice
- Green marker dye reduces over-application
- Each granule is coated w/Calcium Chloride brine

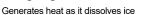
Calcium Chloride - the best Ice Melter ingredient - for speed and duration in ice melting.











- Re-sealable bag
- INDIGO™ marker dye reduces over-application
- Will not harm vegetation, concrete or pets (use as directed.\*)

Calcium Chloride - the best Ice Melter ingredient - for speed and duration in ice melting.



#### S010590G

Hand Spreader. 6lb capacity. 6'-12' spread pattern.





#### S010580

Greenhouse broadcast spreader. 60lb (27.2kg) capacity, HD nylon gear, 10'-12' spread radius, handle flow control, rust resist powdercoat finish



#### S010582

All season spreader, 125lb capacity
- Perfect for icemelt, fertilizer, seeds, rock salt and more

- Stainless steel hardware, axle and shaft
- Fingertip flow control
- Heavy duty nylon gear
- Rust resistant hopper
- 14" Pneumatic tires

#### Prevent slips and falls!



Aggressive spike helps prevent dangerous slips and falls, one size fits most, durable material for long lasting effectiveness.



Salt & Sand Bins 30"L x 24"W x 24"H SOS5.5GY Grey SOS5.5YE Yellow

Grey 1000lb SOS11YE Yellow 1000lb 42"L x 29"W x 30"H

Sand/Salt Bins have a double wall lid and moulded in hasp to keep contents dry & secure. Heavy-duty construction. Water tight

500lb







# shovels



G-NSP24D 24"
Nordic Steel Pusher.
Blade 10" 40-1/4" hardwood
handle with poly 'D' grip for
strength and moisture resistance.



**S005992** Aluminum Scoop. Blade size 13" x 17-3/8" alum blade. 28-1/4" ash hardwood handle



**G-TBPG12D**Poly Scoop
Grain scoop, 30 1/4 in., 14 1/2 in. blade heavyduty. Lightweight





**G-YPP24SAKD** 24" Snow pusher aluminum handle straight lightweight, 24 in. poly blade with extra support ribs for added strength



**G-YPP24EAKD** 24" Yukon Ergonomic Snow Shovel. Ergo non-slip aluminum handle. Extra blade support ribs for strength



**G-YPP36KU** 36" Yukon 36" Extra Wide Snow Pusher. Lightweight strong tubular steel







G-TBPP21KD 21"
G-TBPP26KD 26"
Snow Shovel, yellow poly blade hardwood handle



(w/wear strip) Snow Shovel, 21", yellow poly blade with a galvanized steel wear strip



MY-996-27 27" Snow Brush w/ Scraper



G-YFSW9 9" (Extra Heavy Duty Industrial)
G-LHSW7 7" (Medium duty)
Steel Ice Chipper, 48" varnished hardwood handles for strength and moisture resistance. Industrial has forged and tempered steel blade. Medium Duty is stamped & tempered steel blade. Industrial by Garant.



**Hardware** 





# sprays . touchup . striping machines





10024 369g 10936C 3.78L

Kilz Original
Blocks out most stains, primer, sealer and stainblocker. Sands easily. For use on interior surfaces





10314 369g Kilz Odourless

Fast drying stainblocker primer. Ultra low odour formula, for use on most interior surfaces





**10027S** 284g Kilz UpShot

Unique interior stain sealer that has vertical spray tip for easy ceiling application. Dries fast and is tinted to match most aged acoustical ceilings





**68941C** 3.78L Kilz Ceiling Paint.

Unique combo of stainblocking and a coverage / dry time indicator. Rolls on easy with minimal spattering and subtle pink colour that dries to white.





19941 3.78L

Kilz Premium. Superior quality, fast drying, water based primer, sealer and stainblocker. Excellent adhesion and mildew resistant coating. Idea for moisture prone areas. Interior and Exterior





29941 3.78L Kilz 2 Latex

Fast drying, water based multi-purpose primer, sealer and staoinblocker with a mild odour. Blocks out most stains. Interior exterior use.





59941 3.78L Kilz General Purpose An interior fast drying latex primer and sealer. Ready to spray brush or roll, can be top-coated with latex or oil based paint.

#### Appliance Epoxy



43201

Krylon® Appliance Epoxy is perfect for updating & coordinating household appliances. The stain, scratch, & faderesistant formula protects surfaces for

#### **General Purpose**

Not all sku's stocked at all locations



Glossy Black Semi Flat Black Ultra Flat Black 42108 Banner Red

Krylon® Decorator Paint is a fast-drying lacquer spray that creates a smooth, professional finish on metal or wood objects. Great for use on:

Fences, Furniture, Cabinets, Bicycles and \*Popular choice for

#### Fluorescent Paint

Not all sku's stocked at all locations



43101 Red Orange 43102 Yellow Orange

- Glows under ultraviolet (black) light

- For best results, use over a white basecoat. Great for use on: Sporting equipment / Accenting safety hazards / Displays / Posters / Floral and festive ornaments / Stencils

Other colours available check our website or give us a call!



Colour O.E.M. Match BS-1 Basic White All Mfg. AS-1 American Std. White CA-1 White Crane

Porc-a-Fix® is the only porcelain repair product with specific colour matches to the major manufacturers. Tubs, sinks, toilets, washers, dryers, kitchen appliances and tile. This includes porcelain on steel, cast iron or clay (ceramic). 1/2 oz.

## **Pavement - Striping Machine & Line Striping Paint**



338

Striping Machine Engineered & designed for easy operation & durability. 6-can storage. Stripes widths of 2" to 4".

Great for use on: Parking lots, Warehouses, Plants, Factories, etc. and uneven





Z-606

Striping Wand Use for easy stencilling or line touchups, durable construction

# New!



1101020

Reusable Letter & Number Stencils. 4" tall. Includes 0-9 and A to Z.





20-786 Highway Yellow 20-782 Highway White 20-789 Handicap Blue

/ Dirt / Grass / Concrete

K08304 Coverup Black Line Striping Paint. Durable, Nonclogging, inverted painting ease. 250' per can, 4" wide stripe Great for use on: Paved surfaces

**Hardware** 



# brushes . trays . scrapers



HB250004 38mm (1-1/2") HB250005 50mm (2") HB250007 75mm (3") "Ovation" Flat

Excellent quality sashes. 100% polyester. Blended gold & white. Plastic handle



HB223704 38mm (1-1/2") HB223705 50mm (2") HB223706 64mm (2-1/2")

"Ovation" Angle Excellent quality sashes. 100% polyester. Blended gold & white. Plastic handle



HB181804 38mm (1-1/2") HB181905 50mm (2") HB182006 64mm (2-1/2")

"Dyna-Flo" Angle

Polyester/Nylon blend provides premium performance in both oil-based and latex paints. Stainless ferrule, wood handle, firm head.



HB160003 30mm (1-1/4") HB160005 50mm (2") HB160007 75mm (3")

HB160010 100mm (4")

'Scout" Flat Economically priced flat sash brush, plastic handle, steel ferrule, mixed China bristle, for all oil and alkyd-



HB180004 38mm (1-1/2") HB180005 50mm (2")

HB180007 75mm (3") HB180010 100mm (4")

"Colt" Flat

Great priced popular choice 100% Bristle. Black China bristle naturally tapered & flagged. Plastic handle.



HB285003 HB285005 2" HB285007 3"

HB285010 4" "Foam" High Density

High density with bevelled end. Leaves no brush marks or loose bristles. Wooden handle.



**HB001502** 1/2" "Acid Swab" black bristle brush with tin handle. Use for applying glue, cleaners, industrial products, solder flux and more.



**ULN1127** 1" ABS cement brush



FA004107

5 In 1 Painters Tool High carbon steel full tang blade. Black poly handle. Paint roller cleaner, crack cleaner, paint can opener, scraper & spreader

FA004101 38mm (1-1/2") FA004102 50mm (2") FA004103 75mm (3") FA004104 100mm (4")

FA004105 125mm (5") FA004106 150mm (6")

Flexible Putty Knives Professional quality, plastic black handle, full tang



Wire Brush. 1" Carbon steel wire brush with scraper, 5" shoe handle, 4x16 rows



#### 03255

Wire Brush. 1", easy-grip handle brush 4x18 rows



#### W000776

3 Pce. small plastic handle wire brush set



**HB021847** 3pc Lint Free Kit "Lint Free" Roller Kit. For all latex, acrylic and flat oil paints on smooth and semi-smooth surfaces. c/w 13mm x 240mm lint free roller, 5-wire pro cage frame and 2qt plastic tray.



HB021703 10mm x 240mm 10 Pce. multi kit, roller/cage frame/ plastic tray with legs/tray liner/2" angle sash brush/plastic drop sheet/trim roller/can opener/gloves and utility knife



HM005303 3pc Kit "Mini-Foam" Roller Kit Contains 12" long handle with 100mm (4") foam refill and 100mm (4") solvent resistant plastic tray.



**HZ020101** 2qt Professional Liner, Clear form fitting liners



HZ020440 100mm (4") Tray "Mini" Roller Tray

100mm width for small rollers. Enviro tray made of 100% recycled material. No liner required. Solvent resistant. Economical choice.



HZ020400 2qt Reg. Tray HZ020576

2qt Reg. Liner "Regular" Tray & Liner

Solvent resistant poly tray with brush holder and ladder lock legs. Clear form fitting liners. 240mm (9-1/2") Width, 2Lt



**HB021737** 3pc M.Purp Kit "Multi-Purpose" Roller Kit Economical kit c/w multi-purpose

10mm x 240mm roller, cage frame & 1qt plastic tray.



# rollers . refills . sand blocks . trays



**HB021744** 240mm (9-1/2") "Consumer" Roller Cage 5-wire for better roller refill grip. Light weight and easy to hold for everyday painting.



**HB021740** 240mm (9-1/2") "Bow Frame" Roller Cage Bow constructed 5-wire cage preventing roller slippage. Poly threaded handle with metal ferrule. Excellent value.



HB021746 240mm (9-1/2") "Professional" Roller Cage 5-wire cage with heavy duty wire roller. Poly threaded handle with metal insert. Chrome plated 3/16" shank with 90° bent end.





**AZ480110** 9'x12' **AZ460401** 9' x 400' box
Plastic Drop Cloths. Easy to tape, resist bleed through, light and tough. High density clear plastic.



**B003155**Moving Blanket & Cover. 72" x 80"



**34125** Adjustable Tub Protector. Protect your tub from damage while doing repairs or painting. 14" to 16" depth. 60"





Roller W/Handle

HM005305 2pk Foam Refills

"Mini-Foam" Roller & Handle Use with melamine, semi-gloss, enamel, polyurethanes & varnishes. Great for trim, cupboards, doors & hard to reach areas. 100mm (4") Foam.



**HB021768** 19mm x 240mm "Slit Foam" High density polyurethane for painting uneven surfaces like textured stucco, blocks, bricks, ceiling tiles. Plastic 1-1/2"dia core. For polyurethane, varnish & oil-based paints. 240mm (9-1/2")



HB021762 3mm (2/pk) HB021763 10mm Pro Foam refill urethanes rollers, varnishes and oil paints. Plastic 1-1/2"dia. core. 9-1/2"(240mm)



HB461725 75mm x 5mm HB461793 100mm x 5mm "Lint Free" Trim Refills 2/pk Professional quality lint free trim For all latex, acrylic and flat oil paints. Quality woven fabric. 75mm (3") or 100mm (4")



**HB021767** 5mm x 240mm **HB021769** 10mm x 240mm **HB021774** 30mm x 240mm "Poly-Pro"

Professional quality blended fabric. Excellent in all paints & enamels. Reduces matting, spattering & gives even coverage. Plastic 1-1/2"dia. core. 240mm (9-1/2")



HB021795 5mm x 240mm
HB021794 15mm x 240mm
HB021798 20mm x 240mm
"Infinity" Lint Free. Contractor
quality woven shed resistant fabric.
Plastic 1-1/2" dia. core. For Smooth
and Semi-smooth surfaces. Excellent for all paints and enamels.
240mm (9-1/2")



31315 1-1/2" x 2yds 3103 1-1/2" x 5yds 3102 1-1/2" x 10yds ULN1038 1-1/2" x 25yds Sand Cloth 120 Grit Sandcloth with Aluminium Oxide Abrasive Coating. A good basic Abrasive Product for the preparation of Copper Tubing and Fittings for Solder



**568-001** 1-1/2" x 5yds **3109** 1-1/2" x 10yds Mesh Cloth Open faced 180grit cloth is the professionals choice. Lasts longer than sandcloth, waterproof, cleans fast and leaves less gritty residue.



AG662603 Medium/Fine AG662605 Medium/Coarse Dual Angle Sanding Sponge Great for angled, contoured and flat surfaces on light sanding between coats of clear wood finishes, drywall, mud, & hole repairs. 4 sided



AG562601 Med/Fine
AG582602 Med/Coarse
Sanding Sponge 4 Sided. For light
sanding between coats of clear wood
finishes, drywall, mud, and hole
repairs. 4 sided.



NA121152 Super Fine #0000
NA121154 Very Fine #00
NA121155 Fine #0
NA121156 Medium #1
NA121157 Medium/Coarse #2
NA121158 Coarse #3
Steel Wool, 12/pk

(Final Finish) (Metal Polish) (Scouring) (Household)









K000469 3/pk Shopro Utility Knife Set. Snap-off blades and auto-



T85

18mm Auto-Lock Knife w/10 blades. Positive lock system, 10pk heavy duty double honed blades included, plastic handle and back cap



#### T00703

18mm Ratchet Lock Knife. Ratchet wheel lock, ultra safe, safety rear cap, 2 extra blades store inside body, heavy duty metal carriage



#### Extra Wide Blade

#### T00713

25mm Ratchet Lock Knife. Soft touch coating handle grip with special anti-slip design for additional safety, ratchet wheel lock, heavy duty



#### T00971

18mm Auto-Lock Rubber Grip Knife. Ergo design with soft touch rubber grips, heavy duty metal carriage, auto-lock system





T00705

18mm Auto-Lock Knife. Soft touch coating grip, 2 extra blades store inside body, safety cap prevents blade slide out, auto lock mechanism



9mm Mini Auto-Lock Knife. Heavy duty plastic body, positive lock system.



#### T130B

18mm Auto-Lock Knife. Heavy duty plastic body, positive lock system.



#### **T98**

Trapezoid Blade Knife. Wrap around safety tip ensures blade stays in place when under extreme pressure, metal handle, uses D blades below



#### K000535

2-IN-1 Interlock folding knife with 10 blades. Dual function utility knife and folding knife. Stainless steel construction.



#### K000495

Carpet / Linoleum knife. 8", professional, comfort grip, stainless steel blade



#### S001164

Wallboard Saw. 6", ergo comfort grip, cross ground teeth, tempered steel blade.



#### RS-300 (05692)

Metal Retractable Scraper. Includes 6 razor blades, takes type E replacement blades below.



#### T208B

Poly Retractable Scraper. Usés regular square razor blades, type E as seen



#### S001500

Scraper. Multipurpose with 10 blades. Comfort grip and easy change blades.

TASK Milwanke



#### 37500

4" Wide Scraper 37510

10pk repl. blades Scrapemaster pro scraper, flex steel blades contour to window etc...



#### 48-22-1901F 2/Pack

Milwaukee FastBack Utility Knife. One handed opening, easy blade change, wire stripper, gut hook and easy pocket storage.

Knife Blades

48-22-1109

Part#

T029R

T081R

T082R

T00739



Pkg.

10

10

10

50

Img.


В


Lock Installation Kit Carbon steel lock installation kit de-



signed for wood door sizes 1-3/8" and 1-3/4". Back set sizes 2-3/8" and 2-3/4

#### **BLADES**









Razor/Scrap	er Blad	es
Part#	lmg.	Pkg
T097R	D	5
T00988	D	50
48-22-1900	D	100
T37467	Е	5

#### Width Description 9mm Milwaukee 2X life

Extra sharp double honed 9mm 18mm Extra sharp double honed Extra sharp double honed 18mm 25mm PowerBlack 15% stronger

Trapezoid high quality carbon steel Trapezoid heavy duty high grade steel 0.6mm Milwaukee trapezoid utility .25mm single edge blade

## screwdrivers . sets . bits

## **MEGAPRO** Every bit better.



#### 151 Standard

"15in1" - 7 Double end professional quality bits, this assortment provides the 14 most popular tips for driving screws. The shaft opening serves as a 1/4" hex driver!



#### 151TP Tamperproof

For all commercial/industrial tradesmen. The Tamperproof assortment includes the most popular security bits, including Spanners, Hex Pins and Star Pins. The shaft opening serves as a 1/4" hex driver!



#### 211R2 Ratcheting

Patented "Pull-out" bit cartridge provides time saving and space saving convenience. Contains Bit Load FD4-6, PD0-3, PD1-2, SD1-2, TD10-15 and TD20-25



#### 151SL44 Shaft-Lock

Locking Shaft eliminates the hassle of bits falling out of the shaft. Contains bit load, F4D4-6, P4D0-3, P4D1-2, S4D0-3, S4D1-2, T4D10-15 and T4D20-25.



#### 151HX Hex (Allen)

The Hex (Allen) driver features 8 popular standard hex drive tips and 6 popular metric hex drive tips. For working on technical equipment, bicycles, motorcycles, skis, musical instruments and ready to assemble furniture.



#### 141HVAC HVAC

1/4" socket adapter, this driver is a must for the professional mechanic. The valve stem bit is also a standard bit-type in the HVAC industry. The shaft opening serves as a 1/4" hex driver

# **Stainless Steel Bits**

- High strength & optimum hardness
- Designed for high torque
- Specialty high-quality alloy steel
- High precision and exact fit in screw
- Reduces slip and come-out
- Amre Logo Stamped



#### 48-22-2302

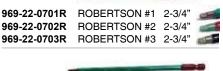
Milwaukee 10-in-1 Ratcheting Screwdriver. Includes 3-1/2" Philips #1 and #2, Slotted 1/4" and 3/16" and square #1, #2 and #3



#### SM-70299

Magnetic Tray, 6". Great for holding screws, bolts and other small parts, while making repairs





969-22-1501R ROBERTSON #1 6" 969-22-1502R ROBERTSON #2 6" 969-22-1503R ROBERTSON #3 6"



967-21-1-06014 Quick Bit Holder. 60mm Long



#### 48-22-2320

Milwaukee 8-in-1 Ratcheting Compact Screwdriver. Includes 1-1/2" Philips #1 and #2, Slotted 1/16" and 3/32" and square #1, #2 and Torx 15



#### S003395

14-Piece Precision Screwdriver Set. Hardened & tempered chrome vanadium blades. Soft grip handles. Comes on a handy rack for storage. Sizes: slotted - 1.5, 2.0, 2.5, 3.0, 3.5; phillips - 2.0, 2.5, 3.0, 4.0; torx - T6, T8, T10, T15, T20

# Shopro Screwdrivers

- Rubber Handle

Magnetic Tip



Slot Head (Flat Head)

S002200 1/8" x 3" S002205 3/16" x 3"

S002210 1/4" x 6"

S002215 5/16" x 6"

S002220 3/8" x 8"

Philips Head

S002230 #1 x 5"

S002235 #2 Stubby

S002240 #2 x 4"

S002245 #3 x 6"

#### Robertson Head (Square Head)

S002260 #S0 x 3"

S002265 #S1 x 5"

S002270 #S2 Stub.

S002275 #S2 x 5"

S002280 #S3 x 6'











P008045



P009657Bent NoseP009672Long NoseP009687LinesmanP009682DiagonalP009677Needle NoseMini Pliers, Drop forged, chrome<br/>vanadium steel. Great for tight spots.

P008040 Diagonal 6-1/2"
P007990 Linesman 6"
P009730 Slip Joint 6"
P009290 Long Nose 6-1/2"
Pliers, Drop forged, solid joint construction,
Comfort grip

P007995 Linesman 8" P009735 Slip Joint 8" P009295 Long Nose 8" Pliers. Drop forged, solid join

Pliers, Drop forged, solid joint construction, Comfort grip

Diagonal 7-1/2"



**P010005C** Snap Ring Pliers. 4 Head sizes included. Comfort grips. 3/8" to 2"



P009603 6" Long Nose
W011150 7" Wrench
W011200 10" Wrench
Locking pliers/wrenches. Quick size
adjustment, 1 hand operation, Vise
clamps. Drop forged jaws.



P008660 12"
Water Pump Pliers. Comfort grip, chrome vanadium steel



D502-6 6" D502-10 10" D502-12 12" D502-16 16" Pump Pliers



W006250 6" W006300 8" W006350 10" W006400 12" Adjustable wrench. Chrome vanadium steel



**W006175**Adjustable wrench Wide mouth 8", jaws open to 1-1/2", comfort grip.





H005340
3pc Hex Key Set. Includes
Metric, Torx and SAE
sizes, annodized aluminum holder with chrome
vanadium steel keys.



B003451 18"
B003501 24"
Bolt Cutters. Heavy Duty.
Rubber comfort grip with
hardened tempered chrome
vanadium steel construction.

#### **CRIMPER . CUTTERS**



T004600 Straight Cut T004612 Left Cut T004620 Right Cut Tin snips. Aviation, vinyl coated handles, carbon steel blades



**T004500** Straight Tin snips. Forged steel honed cutting edge, vinyl looped handles.



1005
Crimping/Cutting Tools
Non-Insulated/Insulated
Terminals• Crimping die
marked for insulated andnon-insulated solderless
terminals and connectors.



**1011K** Multi-Purpose Wire Stripper/Cutter



GS-366 Crimping Tool Cuts Wire Strips Wire - Cuts Bolts Crimps Terminals. Insulated/Non- Insulated, Cushioned Handles

# hammers . tape measures . levels . tool boxes



P007050 10" P007100 14" P007150 18" P007200 24"

Steel Pipe Wrench. Adjustable, drop forged hardened and tempered alloy steel, heat treated.



P007405 18" P007455 24"

Aluminum Pipe Wrench. Light weight, adjustable, drop forged hardened tempered aluminum alloy, heat treated



H001151

Hammer, Stubby. 8oz, comfort grip, drop forged, great for compact spaces.



H001655

Hammer, 16oz, hardwood handle, drop forged tempered steel



H001358

Hammer, 16oz, fiberglass handle, drop forged steel head



M000700

Rubber Mallet. 16oz. Metal handle with comfort rubber grip.



W005460

Flat Bar. Multipurpose, heavy duty, drop forged, 15". pry, pull or scrape.



C003945 4pc

Chisel set, 4pc, 1/4", 1/2", 3/4" and 1". High carbon steel, 7-1/4" length



#### T004906

11-IN-1 Multi-Function Tool. Pliers, hammer, Ig & sm slotted screwdrivers, phillips screwdriver, file, saw, Ig & sm knife, nail puller, bottle opener



48-22-5506

6ft/2m Keychain Tape Measure Nylon blade, 5 point reinforced frame for drop protection



48-22-5525 25'

Milwaukee Tape Measure. 9ft standout, 10x durability, wide base, 1-1/16" wide, optimized hook



T001689AST-DB 1"x16' SAE & Metric T001693AST-DB 1"x25' SAE\*

T001691AST-DB 1"x25' SAE & Metric T001370AST-DB 1"x25' Double Sided SAE & Metric

T001731AST-DB 1-1/4"x25' Extra Wide

Tape Measures. SAE (Standard American Equivalent-Inches) Metric (Centimeters) Easy to read black and red markings, slide down locking bar, Yellow and Black rubberized case. \* models include easy to read fractions



03000015 2" X 12" 03000022 4" X 12"

03000032 6" X 12" 03000042 8" X 12"

**03000052** 12" X 12" Cardboard parts boxes. Per each.





#### T004854

Tactix Organizer.

- Clear top
- Removable tabs
- 22 compartment, 12'





**T004837** 26" Tactix 26" Full Handle Tool Box w/ 2 organizers.

- Auto-lock interactive latch
- Removable organizers and tray 26" x 12" x 11-1/8".





T004834 2-In-1 Rolling Tool Box Set

- Lift-out organizer top with 11 compartments
- Full length telescopic aluminum
- Heavy duty steel latches
- Lift-out carry trays



#### L003305

Torpedo Level. 9" magnetic, aluminum, easy view top. Also includes 2 carpenter pencils and sharpener.



L003310 24" L003322 36" L003334 48"

I Beam Level. 3 vials, aluminum construction with plastic end caps

#### TLMIR3

Telescopic Rectangular Mirror. 2-1/8" x 3-1/2", can extend to 15-1/4"



46-TLMIR1 1-1/4" Diameter 46-TLMIR2 2-1/4" Diameter

Telescoping Inspection Mirror. Stainless steel w/brass backed mirrors.

# brushes . cutters . pullers . wrenches . plungers



4354 1/4"-2-1/2" Zip action tube cutter. Professional duty, 4 roller top support, fast ratchet action



4351 Mini-Tube Cutter



4350 Deluxe Tube Cutter For 1/8" - 1 1/8"

MOEN



48-22-4260 1/2 48-22-4261 3/4" Milwaukee 1/2" Close Quarters Tube Cutter. Milwaukee® Close Quarters Tubing Cutters are optimized for tough cuts in tight spaces



48-22-4263 Milwaukee® Close Quarters Tubing Cutters 1/2", 3/4", and 1" cutters and a storage case.



**ULN1110** Step seat wrench with long shaft for faucets and tub and shower seats



**ULN1124** Seat wrench 4 piece ratchet



104421 Moen cartridge puller



7040 Stem & Cartridge Wrench removes Moen stems & cartridges from faucets and shower valves



BigYank handle puller. Removes small and large handles



4555 Tub Drain and Spud Wrench



4554 Smart Dumbell Tub Drain Wrench, Installs & Removes Tub Drains and closet spuds. Heavy Die Cast Aluminium locknuts



7000L NutCracker. Quickly removes corroded 1/2" zinc locknuts from faucet shanks. Threads on and easily cuts of nut.



**ULN1112** 11" **ULN1112A** 16" Spring loaded basin



9" - 16". Swivel Jaw with spring. Fits up to 2" locknuts, also fits single lever faucet locknuts.



4 Way Sillcock Key



Q1102LF Toilet plunger designed with a funnel nose for low flow toilets. Pressure Relief valve prevents water from overflowing



Q1102LP Toilet Plunger 22.5" / 57 cm, Funneled Nose More Plunge Per Push, Won't Skid, Fit all



Funnelled Nose, Dark Blue,162 Cubic Inch Displacement.



CAK-1 Optional adaptor kit Pressure. Can also be used in toilets, shower stalls, floor drains & garbage. disposals



THE TRUNK is a new solution for plumbers designed by a plumber. When you pull a toilet , water always remains in the trap so now no more wet socks, no more mess, no back strain and no contamination and save time!



Q1100A 4" red rubber force cup with 9" handle, great for sinks Q1100 5" red rubber force cup with handle Q1102A Heavy duty force cup beehive shape black rubber with handle

Q1101 Toilet plunger. 5 1/2 in. x 21 in. Black force cup w/wooden handle. Q1102 Extra large cup for best pressure with positive seal,19" handle

# soldering . saws . torches



48-22-0218 18"

Milwaukee® PVC Saw features a tool free blade change to avoid downtime and increase efficiency in the field. Complete with rubber over mold for comfort



#### 48-22-0012

Milwaukee® Compact Hack Saw. Tool free blade change and comfort handle. Great for tight spaces. Uses regular hack saw blades.

HEAVY METAL



4267 Professional Hacksaw 12" Frame



4254

Adjustable Hacksaw Frame 10-12"



#### 4290

Tiny Tim Hacksaw

#### 4292

Tiny Tim replacement blades, 10/pk



10/pk 48-43-0610 18TPI 48-43-0620 24TPI

**48-43-0630** 32TPI Milwaukee 12" Hack Saw Blades. Super tough Bi-metal last 3X longer than conventional blades.



31315 3103 5yds 3102 10yds **ULN1038** 25yds

Sand Cloth. 120 grit with aluminum oxide abrasive. Popular for plumbing fittings. 1-1/2" wide



**568-001** 1-1/2" X 5 yds. 1-1/2" X 10 yds.

Premium 180 Grit Open Mesh Abrasive Cloth, Recommended for Extra

Tough Jobs.

#### Solid Wire

Part# Size

20019 1lb 50/50, Wire Solder 50192 0.5lb 50/50, Wire Solder

#### Cor Solder

Part# Size

20116 1lb 50/50, Acid Core Solder 50194 0.5lb 60/40, Rosin Core Solder

#### **Lead Free Solder**

Part# Size

Type 23001 Silver Solder 1lb 23000 Silver Solder 0.5lb







5114 1/2" 5116 3/4"

5118

1" Copper fitting brushes



#### 5150

1/2" or 3/4" 4-N-1 Combination Brush, Cleans and Prepares Joints For Soldering. Removes Dirt and Debris. Just 2" or 3" of clearance is

all you need.





SFG-1/2 236ml SOS Paste solder flux, greenless, Lead-Free. Odorless, Self-Cleaning, All-Weather.



48420 1.7 oz. Oatey #5 Flux cleans & fluxes at the same time. Effective on all metals except aluminium, magnesium and stainless steel. 100% lead free



45804 16oz. Spray All purpose leak detector, detects leaks quickly on all types of tubing, valves, cylinders, pressure tanks or other systems under air, gas, or oxygen pressure. Slow evaporation rate



61-71036 6"x9" 61-71038 9"x12" HeatShield. Protection for soldering jobs, can withstand heat up to 2000°F



**MT-2** 14.01 oz Mapp Gas. Ideal for medium to heavy soldering and brazing. Flame temperature in air = 3600F.



**PT-1** 14.01 oz Propane. Ideal for general soldering. Flame temperature in air = 3450F.



0386-0860 TurboTorch TP-10 Swirl Torch Map-Pro/LP gas. 360deg swivel tip, solid brass, includes pressure regulator. Use with standard MAP-pro and propane tanks



## Turbotorch Extreme Torch Swirl, MAP-Pro/LP Gas. Faster brazing times

and less gas consumption. Generates more heat than other hand torches. Convenient self-lighting triggers. Tanks sold separately.



# 



R-15SM 1/4" x 15ft R-25SM 1/4" x 25ft

Spin through hand snake. Hollow cable with regular head. Easy grip handle for easy rota-



**CP-25SM** 25ft x 1/4"

Power

Feed

25 ft X 1/4" Down Head

P-T3-D 100ft x 1/2"

Sewerooter T-3, large

interrupter.

25 ft X 1/4" Down Head & 25ftx3/8"

25 ft X 1/4" Down Head & 35ftx3/8"

50 ft X 1/4" Down Head & 35ftx3/8" Power-Vee Drain Cleaner combines same

**PV-F-WC** 

PV-A-WC

**PV-B-WC** 

**PV-C-WC** 

Power Spin-Thru Snake. Hollow cable with regular head, steel drum, T-grip handle. Includes spindle so it can be attached to an electric drill.



25HE1 1/4" x 25ft 50HE1 1/4" x 50ft Cable with Down Head **25HE1-DH** 1/4" x 25ft 50HE1-DH 1/4" x 50ft

Cable with Male & Female Connectors

25EM2 3/8" x 25ft 50FM2 3/8" x 50ft 75EM2 3/8" x 75ft 25EM3 1/2" x 25ft 50EM3 1/2" x 50ft 75EM3 1/2" x 75ft

General Wire Flexicore Snake Cables. Heavy gauge 49 strand aircraft-type wire has unequaled strength and the right amount of flexibility. Also available in 5/8" and 3/4" as well as 100ft.




Part # Cables Included

SV-F-WC 25ft x 1/4'

**SV-A-WC** 25ft x 1/4" & 25ftx3/8" **SV-B-WC** 25ft x 1/4" & 35ftx3/8" **SV-C-WC** 50ft x 1/4" & 35ftx3/8"

Super-Vee Drain Cleaner. Complete system to clean lines up to 3" in diameter. Super easy to change cables with slide action chuck. Ball bearing double insulated reversible motor with variable speed control. Included carrying case, A, B & C models include HECS cutter set.



capacity, and portability. 10" wheels, 1/3 hp

motor with capacitor, a pneumatic foot pedal

and reverse switch, plus a ground fault circuit



#### 3FL 3ft

Professional Toilet Auger. 3/4"Dia brass steel tube with 1/2" double layer Flexicore cable. Protective vinyl guard. Regular head

#### T6FL 6ft Telescopic

Professional Toilet Auger. 1-1/8"Dia brass steel tube with 1/2" double layer Flexicore cable. Protective vinyl guard. Extends from 3ft to 6ft. Regular head.

#### TU4

Urinal Auger, 1/4" Cable - 4' Long/Reg. Head, Urinal

MRP-B 75ft x 3/8" Mini-Rooter "Pro" Drain Cleaner. A perfect combination of affordable cost, light-weight, durability and versatility. Cleans up to 4" drains. Extra features include Foot

Pedal, built-in dolly with 6" semi-pneumatic wheels and folding handle for easy transport. 1/3HP motor with reverse switch, 10ft power cord, GFCI, Includes leather gloves and MRCS cutter set.

AH Arrow Head Starting Bit\* BG

**DHBG** Down Head Boring Gimlet **FAH** Flexible Arrow Head Cutter 1-1/4SCB 1-1/4" Side Cutter Blade 2pc **HECS** 5pc kit includes all above

**Boring Gimlet\*** 

1-1/2UC 1-1/2" U-Cutter\* 2SCB 2" Side Cutter\*

**MRCS** 4pc kit incl. AH, BG, 1-1/2UC, 2SCB

**1CG** Clog Chopper

General Wire Snake Heads and Cutters. All above models fits 3/8" cables except 2SCB. Models with \* will fit 1/2" cables. See web for more info on other heads.

1-1/4SCB 2SCB MRCS



SOQ 1qt SOG 1gal General Wire Snake Oil

# heated jackets. batteries

# **ATTES** and improved heat distribution













M12 battery and charger included.

Heate	ed Mens Ho	odies - 6HR.	Run Time
SIZE	GRAY	RED	BLACK
SM	301G-21S	301R-21S	301B-21S
MED	301G-21M	301R-21M	301B-21M
L	301G-21L	301R-21L	301B-21L
XL	301G-21XL	301R-21XL	301B-21XL
XXL	301G-212X	301R-212X	301B-212X

Durable cotton blend, waffle-weave thermal liner, washer & dryer safe, back & chest heat zones, 3 heat settings. Integrated battery pocket. Fitted hood for full range of vision & fit under hard hat. Improved fit, less baggy, reinforced pocket edges.

Heated Mens Jackets - 8HR. Run Time **GRAY BLACK** 201G-21S 201B-21S SM **MED** 201G-21M 201B-21M 201G-21L 201B-21L 201B-21XL XL 201G-21XL XXL 201G-212X 201B-212X

One-touch LED controller with (3) heat settings per heat zone. Water and wind resistant, built in USB charger. Washer/dryer safe. Improved fit, adjustable cuffs and waist. Drop tail extended back. longer sleeves. Integrated battery pocket. Freeflex TM mobility.



M12 battery and charger included.



8HR. Run Time









**Womens Heated Jacket** 

SIZE	BLACK
SM	231B-21S
MED	231B-21M
L	231B-21L
XL	231B-21XL

One-touch LED controller with (3) heat settings per heat zone. Water and wind resistant, built in USB charger. Washer/ dryer safe. Back, collar and front pocket heat zones. Improved fit, tapered cut and thumb hole cuffs.

**6HR. Run Time** 

Heat	ed Vests
SIZE	BLACK
L	271B-21L
XL	271B-21XL

3 Heat Settings, durable Ripstop shell and thermal fleece liner. Insulated, wind and water resistant, washer and dryer safe. Redeveloped materials. Quieter, softer, improved mobility. Rugged, reinforced utility pockets

Toques **GRAY** 502G

Milwaukee fleece lined knit hat. One Size fits most. Thick knit beanie style hat fits best under a hard hat, for snug warmth on the iob.



49-24-2301 Milwaukee 12V DC adapter for M12 heated jackets. Allows for unlimited run time.



48-11-2430 Milwaukee M12 Redlithium 3.0 battery pack



49-24-2310 Milwaukee M12 power source



48-59-1810 Milwaukee M18 / M12 vehicle charger





48-59-1201 M12™ Compact Charger and Power Source

48-59-1202 3ft Micro USB Cable and Wall Charger.

# outdoor power equipment

# Outdoor Power Equipment Milwaukee



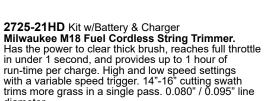




0884-20 Bare Tool Only Milwaukee Cordless Compact Blower

Offers a best in class power to size ratio. Power control that includes a 3-speed electronic switch, lock-on and a variable speed trigger which allows for versatile clearing power. Moves air at 160 MPH and 100 CFM. Shock-absorbing polymer body and crush resistant nozzle.





Includes (1) High Demand 9.0 Battery, Rapid Charger




49-16-2712 .80" x 150" 49-16-2713 .95" x 250' Milwaukee Trimmer Line

Utilizing high grade polymers and a full mass, twisted design, provides longer life, greater cutting power, and longer run-time.



Milwaukee High Demand 9.0 Battery Pack

5X more run-time 35% more power 60% cooler than standard 18V batteries!





2726-20 Bare Tool Only

2726-21HD\* Kit w/Battery & Charger

Milwaukee M18 Fuel Cordless Hedge Trimmer.

Has the power to cut 3/4" branches, cuts up to 30% faster, and provides up to 2 hours of run-time per charge. Slide-crank mechanism and all-metal gear case providing unmatched durability and longer life. 24" blade trims more material in a single pass.

\*Includes (1) High Demand 9.0 Battery, Rapid Charger





Bare Tool Only 2728-20 Kit w/Battery & Charger 2728-21HD\* Milwaukee M18 Fuel Cordless Blower.

Has the power to clear from 15 ft, generates up to 30% less noise than gas, and provides the longest, max CFM run-time. Variable speed trigger for increased control. Moves air at 160 MPH & 100 CFM.

\*Includes (1) High Demand 9.0 Battery, Rapid Charger

# Ask us about the Milwaukee "ONE KEY" Tools!











# Milwaukee



# power tools - 12V cordless



#### 2503-22 M12 FUEL 1/2" Drill/Driver

- Brushless motor 350lb torque
- More Power 0-1700 RPM
- Longer lasting battery

Includes (2) batteries 1 compact and 1 long life, charger, belt hook & case



#### 2404-22 M12 FUEL 1/2" Hammer Drill/Driver

- Brushless motor 350lb torque
- More Power 0-1700 RPM Longer lasting battery

Includes (2) batteries 1 compact and 1 long life, charger, belt hook & case



#### 2453-22 M12 FUEL 1/4" **Hex Impact Driver**

- Brushless motor 1200lb torque
- 2 mode drive control precise/performance
- More Power 0-2650 RPM
- Longer lasting battery

Includes (1) battery, charger, belt hook & case



## 2401-22

- Quick bit loading 1/4 Hex chuck

Battery fuel gauge

Includes (1) battery, charger



M12™ Hammer Drill/ **Driver & Hex Impact Driver Kit** 

2497-22

- Battery fuel gauge, built-in LED light

- Metal ratcheting chuck, ergo handles

**Includes** 2408-20 3/8" Hammer drill/driver. 2462-20 1/4" impact driver, (2) M12 batteries, charger and contractor bag.



#### **0850-20** Bare Tool M12 Compact Vacuum

- Unmatched performance 33 CFM
- Up to 29min of run time
- c/w extension wand, crevice tool, utility nozzle
- 1-1/4" common size
- Battery and charger sold separate



2420-20 Bare Tool

2420-21 w/ 1 Battery & Charger

2420-22\* w/2 Batteries & Charger

#### HACKZALL™ M12™ Cordless LITHIUM-ION

Recip Saw - Keyless QUIK-LOK™, accepts both HACKZALL™ and SAWZALL® style blades, built-In LED Light, \*Includes Battery, 30-Minute Charger, Carrying



**2471-20** Bare Tools

2471-21\* w/1 Battery & Charger

#### M12™ Cordless LITHIUM-ION Copper **Tubing Cutter**

- Rotating cutting head for confined spaces - Automatic adjustment from 3/8" - 1" tubing
- Water resistant, Built-in LED light
- \* Inc. (1) Battery, 30-Min. Charger, Carrying Case



#### 2415-21 M12™ Cordless Red LITHIUM-ION 3/8" **Right Angle Drill Driver Kit**

- 3/8" Ratcheting Chuck
- Built In LED's

Includes (1) Battery, 30-Minute Charger.



**2470-20** Bare Tool

2470-21\* w/1 Battery & Charger

#### M12™ Cordless LITHIUM-ION PVC Shear Kit

- Cuts up to 2" schedule 80 PVC in 3 seconds
- Ultra Sharp Blade with Pierce Point
- Stainless Steel Blade and Aluminium Jaw - Variable Speed Trigger
- \*Incl. (1) Battery, 30-Minute Charger, Carrying Case



Milwaukee M12 Drain Snake. Only 10 lbs, 0-500RPM variable speed, drum shield, flat base for hands-free operation, LED light for dark area like underneath sinks. Other cables sizes available, sold separate.

Includes 5/16" x 25' Bulbhead Cable, 20L Bucket, (1) Battery, Charger



2576-20 Bare Tool Only

2576-21 w/1 Battery & Charger

#### Milwaukee M12 6' Trapsnake Toilet Auger.

Professional Grade. Rubber boot to protect porcelain, fast work to clear clogged toilets, replaceable cables, 2" to 4" drains.

Milwaukee M12 battery and charger sold separately on bare tool model.



48-59-2401



48-11-2401 1.5A/Hr Compact

48-11-2420 2.0A/Hr Compact

48-11-2402 3.0A/Hr XC

48-11-2430 3.0A/Hr Compact

48-11-2440 4.0A/Hr XC

48-59-2401 AC M12 Wall Charger Only 48-59-2420 M12 Charger w/2.0A Battery

-59-1810 car charger also available

Milwaukee 30 Min. charger, charges all M12 batteries. Batteries include fuel gauge, XC battery is long life, sturdy base & high discharge



Compact



# 2750-22CT M18™ 1/4" Hex **Brushless Impact Driver Kit** - 1,500lbs of torque and 0-2.800 RPM - Compact design

- 50% longer run time and 2x life

Includes (2)M18™REDLITHIUM™ 2.0 Compact Batteries, M18™ & M12™ Multi-Voltage Charger & Carrying Case



#### 2701-22CT M18™ 1/2" Compact Brushless Drill/Driver Kit.

- 500lb torque
- All metal gear case, compact design
- 50% longer run time and 2x life

Includes (2) M18™REDLITHIUM™ 2.0 Compact Batteries, M18™ & M12™ Multi-Voltage Charger & Carrying Case



## 2702-22CT M18™ 1/2" Compact **Brushless Hammer** Drill/Driver Kit.

- 500lbs of torque and 0-450/0-1,800 RPM
- All metal gear case, compact design - 50% longer run time and 2x life

Includes (2)M18™REDLITHIUM™ 2.0 Compact Batteries, M18™ & M12™ Multi-Voltage Charger & Carrying Case



#### 2691-22 M18™ Cordless LITHIUM-ION 2-Tool Combo Kit

- M18 1/2" chuck Compact Drill Driver and M18 1/4" Hex Impact Driver
- Drill 1800RPM & 500lb torque Impact 2750RPM & 1500lb torque
- LED Light

2697-22

Includes (2)M18™REDLITHIUM™ 2.0 Compact Batteries, M18™ & M12™ Multi-Voltage Charger & Carrying Case



2680-20

Bare Tool (No Battery) 2680-22

c/w 2 Batteries

#### M18™ Cordless Lithium-Ion Grinder

- 4-pole motor delivers maximum power when cutting
- Paddle switch for comfort and ease-of use

Includes (2) XC Extended Capacity Batteries, 1 hour charger, cut off wheel, Side Handle and contractor bag.



2-Tool Combo Kit 2602-20 - 1/2" Hammer Drill Driver 2650-20 - 1/4" Hex Compact Impact Driver

Includes (2) XC Extended Capacity Batteries, 1-Hour Charger, Belt Hook, Contractor Bag



2645-20 Bare Tool (No Battery)

2645-22 c/w 2 Batteries

#### M18™ Cordless LITHIUM-ION Jig Saw Kit

- QUIK-LOK™ Blade Clamp - Tool Free Shoe Bevel
- 5-position orbital cutting

Includes (2) XC Extended Cap. Batteries, 1-Hr Charger, Jig Saw Blade, Non-Marring Shoe, Carrying Case



2621-22 c/w 2 Batteries

#### M18 Sawzall Cordless LITHIUM-ION **Reciprocating Saw**

- Quik-lok blade clamp
- Gear protecting clutch, 30% faster w/less vibration
- Variable speed trigger

Includes (2) XC Extended Capacity Batteries, Multi-Volt M12/M18 Charger, Blade, Carrying



2630-20 Bare Tool (No Battery) 2630-22 c/w 2 Batteries

#### M18™ Cordless LITHIUM-ION 6 1/2" **Circular Saw**

- Ergonomic, compact and lightweight
- Electronic brake stops

Includes (2) XC Extended Capacity Batteries, 1-Hour Charger, Circular Saw Blade, Contractor Bag




2772A-20 Bare Tool Only

2772A-21 Kit w/1 Battery, charger & storage bucket

#### Milwaukee M18 Drain Snake

Variable speed cable spin 0-550RPM, variable speed feed 0-8"/sec, maintains speed during feed/retract, brushless technology, 2X more powerful than corded, c/w 5/16"x35' bulb head cable w/rust guard.



#### 2735-20 M18 LED Worklight

- 135° rotating head
- Sealed aluminum for impact and weather durability
- Integrated hook for easy use





#### Choose higher amp/hr for longer run time!

Delivers 2X more run time and 20% more power than standard lithium ion batteries. On board





48-11-1815 / 20





**0886-20** Bare Tool M18™ Jobsite Fan



- Upto 17hrs run time with XC5.0 battery
- 120deg adj, 3speed, 4 hangers, 9 stop positions
- Battery and charger sold separate



fuel gauge, REDLINK overload protection, all weather performance.

Milwaukee M18 Lithium-Ion Batteries

48-59-1812 Standard Charge 48-59-1808 Rapid Charger\*

#### M18 & M12 Multi-Voltage Charger

- Charges both M12 and M18 batteries
- Sequential charging, Redlink intelligent charging
- \*Rapid charger charges batteries up to 40% faster



# M18 and M12 Vehicle Charger

- Charges both M12 and M18 batteries
- 12V or 24V DC outlet
- Auto shut-down to prevent overcharging



- Bluetooth over 100ft away
- USB power port, FM/AM, Aux
- 40watt Premium speakers
- Quickly charges M18 batteries

Includes (2) AAA batteries, 16" Aux Cord



#### 2361-20 M18™ LED Flood Light

- Up to 30% brighter than corded 250w halogen
- EMT Hanger, Key Hole Hanger, Cross Bar Hanger, Handle Hanger
- 1,300 lumens
- Works on M18 batteries sold separate



## 0880-20 M18 ™ Cordless LITHIUM-ION Wet/Dry

- Works on all Milwaukee 18V slide-on batteries,
- Powerful motor
- Tool box style
- Reusable wet/dry filter

Includes Filter Assembly, Crevice Tool, Wide Utility Nozzle, Hose

Batteries and Charger Sold Separately



#### 2890-20 M18™ Jobsite Radio

High Performance Audio System with deep bass Durable, portable, metal grills, digital AM/FM tuner, 2.1A USB Charger, Aux In cable included, Powered by all M18™ Batteries or A/C outlet (battery not included) Up to 12hrs run time with M18™ 5.0Ah





### 8975-6

#### **Dual Temperature Heat Gun**

- Dual temperature 570 and 1000° F, 11.6 amp motor
- Unique impact resistant heating element
- Off, high and low



6509-31 3/4" Stroke Length (w/case)

#### Sawzall® Recip Saw Kit - Powerful12 Amp Motor

- Gear Protecting Clutch
- Counter Weighted Mechanism
- QUIK-LOK™ Blade Clamp

Includes Sawzall® Recip Saw



www.amresupply.com/tools



#### 6130-33

352

#### 4-1/2" Angle Grinder

- 7.0 amp, 750MWO motor delivers power
- 12,000RPM for quick material removal
- Slim ergonomic design w/lock button

- Airflow overdrive w/improved cooling



- Main handle adjusts
- 7-1/4 inch saw
- 15 amp, 3.25 peak horsepower motor
- Wide, clear sight line

Includes Circular Saw Blade, Hex Blade Wrench





# testers . meters . inspection

#### Rotating Head & Larger Screen

2313-21 3ft cable

2314-21 9ft cable w/plumbing ball attach.

#### M-SPECTOR 360™ Inspection Camera Kit

- Rotating larger 2.7" High-Res Color Screen

- Enhanced cable & aluminum head

Includes 1 M12 battery, charger, hook, magnet, mirror, and carrying case



#### 2309-20 9V Milwaukee M-Spector Inspection Scope.

2.7" LCD display, 9mm digital inspection scope, 4 surround LED lights, includes pipe guide attachment, 9V battery and



#### 2206-20 **HVAC Fork Meter**

Five tools in one providing current measurement, temperature measurement, voltage measurement, voltage detection and task lighting. 200amp current range. Voltage range 1000V AC/DC, temp range -40°F to 752°F, fork opening 0.63". Incl. (2) AA batteries, test lead set, dial banana thermocouple,



#### 2235-20 **400 Amp Clamp Meter**

- Measures up to 400 amps AC, Large 1.0" jaw opening
- Wide Voltage range 600 AC/DC volts
- Built-In LED Work Light

Incl: One (1) electrical test, lead set, red and black, Two (2) AAA batteries,



- Wide Voltage range 600 AC /DC volts Resistance range from 600 ohm to 40
- Mohm, Auto Range to mV
- Frequency measurements from 10Hz to 50kHz
- Current Measurement to 10A AC/DC. Capacitance to 1000 uF

Incl: (1) electrical test lead set, (2) AA batteries, Manual



Before you can You'll need to Powerful Thermal Imaging Camera



LW-EAA 1000 ft

LT-BAA 1800 ft



UW-BAA 1000 ft

UT-BAA 1800 ft

#### **Adapters**

LW-AD1 Dock extender, Iphone, Otterbox

UW-AD1 Micro USB, Female, Male, Android, Otterbox

**UW-AD2** USB 2.0, 5 pin male, 5pin female, Nexus 5.

#### 2267-20

#### 10:1 Infrared Temp-Gun™

- Measures surface temps -22F to 752F - 10:1 distance ratio, premium LCD display
- Multi-modes, easy setup
- 9V battery and manual included



#### 2281-20 **Laser Distance Meter**

- Measures up to 200' within 1/16"
- Easy read display w/backlight
- 5 different measurement functions including area & volume
- Memory storage of last 10 readings Includes (2) AAA batteries, case and



#### 2210-20

#### **Fluorescent Lighting Tester**

Test lamps, ballast and pins. Complete 3in1 solution 2.5' fully retractable antenna. Visual and audible tool feedback. built in LED flashlight. Compatible lamps T5, T8 and T12. Carry Case, manual and 4AA Batteries incl.



Tests ground fault receptacles by overloading circuit and tripping GFCI. Easy to use. Simply plug tester into any circuit protected by a ground fault receptacle (110 - 125 V AC) and press black button to overload circuit



## **GRT-3500**

Receptacle Tester. Makes quick work out of any electrical project. Compact ergonomic design. Neon lamps indicate 6 common wiring conditions. 3-prong outlets



#### 2291-20

#### **Sub-Scanner M12 Stud Finder**

Detect rebar up to 6" deep in concrete, as well as the location of wood and metal studs beneath drywall. Requires M12 battery. Battery sold separate



#### M002005

DC& AC Voltage, DC Amperage, voltage drop. Diode, transistor hFE, temperature and room temperature measurements



# **Voltage Detector with LED**

- Extra bright LED
- CAT IV 1000V safety rating
- Power On indicator light
- Pocket clip
- Visual & Audible Indication

Includes (2) AAA Batteries, Instructions



#### GVD-3504

Indicates the presence of AC Voltage from 50 - 600 V. Visual (flashing) and audible (beeping) indicators signal presence of voltage. Built-in "safe test" feature assures batteries are operating properly.



## kits . bits . accessories

#### **48-32-1500** 38pc

#### **QUIK-LOK Drill And Drive Set**

- \* Universal QUIK-LOK™
- \* Premium Grade S2 Tool Steel Screwdriver Bits
- durable composition for longer bit life \* Titanium Hex Shank Drill Bits - long life and superior
- performance \* Magnetic Nut Drivers - ideal for fast, easy driving of nuts, bolts and hex head screws





#### 48-32-4006 40pc

#### SHOCKWAVE™ Drilling & Driving Bit Set

Great assortment of Milwaukee drill bits, drive bits and screwdriver bits. See website for full details.



#### Thunderbolt® Black Oxide Jobber length drill bits

- (1) 3/16" (1) 1/16" \* (1) 5/64" \* (1) 13/64" \* (1) 7/32" \* (1) 3/32" \* (1) 7/64" \* (1) 1/4"
- \* (1) 9/32" \* (1) 1/8" \* (1) 9/64" \* (1) 5/16'
- \* (1) 5/32" \* (1) 11/64"
- \* (1) 3/8"



#### 48-89-2802 29pc

#### Thunderbolt® Black Oxide Drill Bit Set

1/16" through 1/2" by 64ths

- \*Parabolic Flute, Clears Chips Faster
- \*135° degree Split Point, Precision Start No Walking
- \*3-Flat Secure Grip Shank, Reduces Bit Slipping in Chuck





#### 48-89-0011 14pc

#### Milwaukee Thunderbolt Titanium Coated **Drill Bit Set**

- Reduced heat for up to 3X longer life
- 1/16", 5/64", 3/32", 7/64", (2) 1/8", 9/64", 5/32", 3/16", 7/32", 1/4", 5/16", 3/8" and 1/2".



#### 49-22-0175 8pc

## Universal QUIK-LOK™ Flat Boring Set

- \* Flat Boring Set provides quick and easy accessory changes
- \* Double Wing Spurs
- \* Patented Cutting Edge, easy wood boring
- \* 1/4 in. Quick-Change Hex Shank for use in all Universal QUIK-LOK™ Extensions



### 48-20-8851 5pc

#### Milwaukee Hammer-Drill Bit Set

- 3-Flat secure-grip shank
- Faster drilling, longer life carbide tips
- (1) 1/4" x 6" \* (1) 3/16" x 6" (1) 3/8" x 6"

- \* (1) 5/32" x 6"
- \* (1) 5/16" x 6"





48-89-2710

48-89-2714

48-89-2715

48-89-2718

48-89-2720

48-89-2721

48-89-2722

48-89-2711 5/64"

48-89-2712 3/32"

48-89-2713 7/64"

**48-89-2716** 5/32"

**48-89-2717** 11/64"

1/8"

9/64'

3/16"

7/32"

15/64

Speed Feed™ Self-Feeding Wood Bits are made for drilling fast holes in clean wood up to 10 times faster. Includes 1/2", 5/8", 3/4" and 1"

#### CIRCULAR SAW BLADES

48-40-41086-1/2 in. diameter

- 48-40-41207-1/4 in. diameter 24 carbide teeth
  - \* 5/8 in. arbor

  - \* Thin kerf for faster cutting
  - \* Framing and ripping blade



48-43-0610 18TPI 48-43-0620 24TPI

48-43-0630 32TPI

Milwaukee 12" Hack Saw Blades. Super tough Bi-metal last 3X longer than conventional blades. 10/pk



49-22-1178 5pc

#### Bi-Metal Jig Saw blades

- 9/32 in. Width, T-Shank
- \* Metal Cutting Blades: 48-42-5121, 48-
- 42-5161, 48-42-5190 \* General Purpose Blades: 48-42-5300,
- 48-42-5310

**49-22-1131** 14pc Ice Hardened™ **Metal Cutting** 

## Sawzall® Blade Set

48-89-2723 17/64"

19/64"

5/16"

11/32"

3/8"

7/16"

15/32'

Oxide jobber length drill bits are de-

signed for extreme durability and long

life. Corrosion resistant, use on metal,

48-89-2725

48-89-2726

48-89-2728

48-89-2730

48-89-2734

48-89-2736

wood, and plastic.

**48-89-2738** 1/2" Milwaukee® Thunderbolt® Black

- Four (4) 6" 14 TPI blades
  - \* Four (4), 6" 18 TPI blades
  - \* Two (2) 9" 10 TPI The Torch® blades

HEAVY METAL

- \* Two (2) 9" 14 TPI The Torch® blades
- \* Two (2) 9" 18 TPI The Torch® blades

49-00-5455

\* One (1) Storage Pouch 49-00-5450

Scraping has never been so easy!

49-00-5463 1-1/2"

49-00-5456 3" 49-00-5455 5"

**49-00-5450** Grout removal tool

49-22-5403 3pc set 1-1/2", 3" and grout

#### Milwaukee Scraper Blades

Designed for effortless and efficient surface prep and material removal applications with all Hackzall™ and Sawzall® Recip Saws










## bits . blades . hole saws

## **SAWZALLS**

JAIIZALLJ		
<u>DIAMOND</u>		
	Blade	Qty.
48-00-1440	6"	1
	9"	1
TUNGSTEN CA	<u>rbide</u>	
48-00-1420	6"	3
48-00-1430	9"	3
<u>SUPER</u>		
48-00-5015	6" - 6 TPI	5
48-00-5016	9" - 6 TPI	5
48-00-5035	6" - 5 TPI, 5/8T	5
48-00-5036	9" - 5 TPI, 5/8T	5
48-00-5037	12" - 5 TPI, 5/8T	5
48-00-5091	6" - 8/12 TPI	5
48-00-5093	8" - 8/12 TPI	5
48-00-5094	12" - 8/12 TPI	5
48-00-5182	6" - 14 TPI	5
48-00-5184	6" - 18 TPI	5
48-00-5186	6" - 24 TPI	5
48-00-5187	9" - 14 TPI	5
48-00-5188	9" - 18 TPI	5
48-00-5189	12" - 18 TPI	5
THE WRECKER		
48-00-5701	6" - 7/11 TPI	5
THE AX		
48-00-5021	6" - 5 TPI, 5/8T	5
48-00-5026	9" - 5 TPI, 5/8T	5



#### 49-22-0220 10pc M12 HACKZALL™ Reciprocating Saw blades

- \* Includes: 2 wood blades
- \* 3 EMT blades
- \* 2 duct blades
- \* 3 PVC blades \* Storage pouch





## 49-22-1129 12pc

- Sawzall® Blade Set \* (4) 6" 18 TPI The Torch® blades
- \* (2), 6" 8 TPI The Wrecker™ blades
- \* (2) 6" 5/8 TPI The Ax™ blades
- \* (2) 9" 5/8 TPI The Ax™ blades
- \* (2) 9" 14 TPI The Torch® blades
- \* (1) Storage Container

#### **Hole Dozer Hole Saws**

48-00-5027

- \* Rip Guard the strongest tooth form in the industry, backed by Limited Lifetime Tooth Break Warranty.
- \* Bi-metal construction with 8% cobalt for increased wear resistance

12" - 5 TPI, 5/8T

\* Plug Jack an all access slot design that allows for full access during plug removal

Size	Metric	Part
3/4"	19 mm	49-56-0023
7/8"	22 mm	49-56-0032
1"	25 mm	49-56-0043
1-1/8"	29 mm	49-56-0052
1-1/4"	32 mm	49-56-0062
1-3/8"	35 mm	49-56-0072
1-1/2"	38 mm	49-56-0082
1-3/4"	44 mm	49-56-0102
2"	51 mm	49-56-0117
2-1/8"	54 mm	49-56-0127
2-1/4"	57 mm	49-56-0132
2-1/2"	64 mm	49-56-0147
2-5/8"	67 mm	49-56-0158
3"	76 mm	49-56-0173
3-1/2"	89 mm	49-56-0193
3-5/8"	92 mm	49-56-0197
4"	102 mm	49-56-0213
4-1/8"	105 mm	49-56-0217
4-1/2"	114 mm	49-56-0233





#### 49-22-4175 15pc **GENERAL PURPOSE**

## **Hole Dozer Hole Saw Kit**

\* (11) Hole Saws: 3/4", 7/8", 1", 1-1/8", 1-3/8", 1-1/2", 1-3/4", 2", 2-1/8", 2-1/4", 2-1/2"


- \* (2) Arbors with Pilot Bits: 49-56-7010, 49-56-9100
- \* (2) Additional Pilot Bits: 49-56-8010
- \* (1) Adapter: 49-56-6560
- \* (1) Spacer: 49-67-0120



#### 49-56-9075 7pc

#### **BIG HAWG Hole Cutter Set**

- \* (3) hole cutters: 2-1/8", 2-9/16", 3-5/8"
- \* (1) arbor with pilot bit
- \* (2) pilot bits
- \* (1) diamond file
- \* (1) hex wrench and impact resistant case









#### 48-09-5055 Sharpening Diamond File

#### **BIG HAWG Hole Cutter**

- \* Aggressive tooth geometry for up to 10X faster cutting than hole saws.
- \* Deep gullets for easy plug removal.
- \* 3 hardened steel teeth provide max durability against unintended nail impacts.
- \* Cuts up to 600 holes in wood without needing to be re-sharpened.







48-32-4503

Shockwave magnetic 3" bit holder



#### **Shockwave magnetic nutdrivers**

**49-66-4502** 1/4" x 1-7/8" 1/pkg **49-66-4522** 1/4" x 1-7/8" 3/pkg 49-66-4503 5/16" x 1-7/8" 1/pkg 49-66-4523 5/16" x 1-7/8" 3/pkg **49-66-4505** 3/8" x 1-7/8" 1/pkg **49-66-4525** 3/8" x 1-7/8" 3/pkg 49-66-4506 7/16" x 1-7/8" 1/pkg **49-66-4526** 7/16" x 1-7/8" 3/pkg **49-66-4532** 1/4" x 2-9/16" 1/pkg **49-66-4533** 5/16" x 2-9/16" 1/pkg **49-66-4535** 3/8" x 2-9/16" 1/pkg **49-66-4536** 7/16" x 2-9/16" 1/pkg



#### 49-66-4561 3pc

#### Shockwave magnetic nutdriver set

Diameter: 1/4 in, 5/16 in, 3/8 in Length: 1-7/8 in



49-66-4562 4pc

#### Shockwave magnetic nutdriver set

Diameter: 1/4 in, 5/16 in, 3/8 in, 7/16 in Length: 1-7/8 in



#### Hex Adapter - Square 1/4"

48-03-4405 3/8" 48-03-4410 1/2"



48-32-4411 #1 2/pkg

48-32-4412 #2 2/pkg

48-32-4601 #2 5/pkg 48-32-4413 #3 2/pkg





#### Shockwave Phillips bits 1/4"

48-32-4444 #2 1" 2/pkg 48-32-4462 #2 2" 1/pkg 48-32-4602 #2 2" 5/pkg 48-32-4463 #3 2" 1/pkg 48-32-4562 #2 3.5" 1/pkg



#### Square Recess bits 1/4" x 1"

48-32-4421 #1 2/pkg 48-32-4422 #2 2/pkg 48-32-4605 #2 5/pkg 48-32-4423 #3 2/pkg



#### Square Recess Power bits 1/4"

48-32-4471 #1 2" 1/pkg 48-32-4472 #2 2" 1/pkg 48-32-4606 #2 2" 5/pkg **48-32-4473** #3 48-32-4572 #2 3.5" 1/pkg



#### Torx 2" Power bits 1/4" x 2"

48-32-4483 T15 1/pkg 48-32-4484 T20 1/pkg 48-32-4485 T25 1/pkg 48-32-4487 T30 1/pkg



#### Deep Well Socket 3/8" Impact Duty (1/pkg)

49-66-4422 5/16" 49-66-4424 3/8" 49-66-4425 7/16"



#### Deep Well Socket 3/8" (1/pkg)

49-66-4426 49-66-4427 49-66-4428 5/8" 49-66-4429 11/16' 49-66-4430 3/4" 49-66-4431 13/16" 49-66-4432 7/8"



#### Hex Shank Socket Adapter 1/4" (1/pkg)

48-32-5030 1/4" 48-32-5031 3/8" 48-32-5032 1/2"



#### 49-66-4419 8pc

#### Deep Well Socket Set

\* (1) 5/16", 3/8", 7/16", 1/2", 9/16", 5/8", 11/16", 3/4" \* Socket rail, 3/8" socket



#### 48-32-4004 32pc

Shockwave™ Driver Bit Set (1) SHOCKWAVE™ Magnetic Bit Holder

- (1) 5/16", (1) 1/4" Magnetic Nut Driver
- (1) Phillips Bit 1" P1, (4) P2, (1) PR2 & (1) P3, (2) 2" P2
- (1) Square Bit 1" SQ1, (3) SQ2, (1) SQ3, (1) 2" SQ2
- (1) TORX® Bit 1" T15, (2) T20, (2) T25, (1) T30
- (1) TORX® Bit 2" T20, (1) T25
- (1) Slotted 1" #8, (10) #10, (1) 2" #10







## bits . arbors . hand tools

# Milwaukee

48-13-0048 6" X1/2"

48-13-0058 6" X 5/8"

48-13-0068 6" X 3/4"

48-13-0078 6" X 7/8"

48-13-0088 6" X 1"

48-13-0108 6" X 1-1/4"

#### **Speedfeed Wood Bit**

- Up to 10 Times Faster Drilling vs. Flat Boring Bits
- \* Coated Flutes for Fast Chip Removal
- \* Double Wing Spurs for Clean Hole Cutting
- \* 1/4" Power Groove Shank Fits All 1/4" Extensions





## **48-13-0400** 4pc **SPEEDFEED Wood**

- \* Made for drilling fast holes in clean boow
- \* 6" long, 1/4" hex.
- \* Includes 1/2", 5/8", 3/4", and 1"



#### 49-56-9105 **BIG HAWG Hole** Cutter Arbor 7/16"

\* Includes flat boring pilot bit

- \* 7/16" quick change shank
- \* Standard 5/8"-18 thread fits all hole saws or hole cutters 1-1/4" through 6-1/4"



#### 49-56-7010 Hole Saw Arbor 3/8"

- \* Durable hardened steel construction
- \* Fits all hole saws up to 1-3/16 in.
- \* Fits all drill chucks 3/8 in. and larger



#### 49-56-8010 **Arbor Pilot Bit**

- Thunderbolt® tapered web for added durability
- \* 135° split point provides accurate hole placement
- \* 3-flat shank won't slip in arbor or chuck
- \* Parabolic flute clears chips faster



- all brands of hole saws
- \* No adapters required
- \* Durable hardened steel construction \* Fits all hole saws 1-1/4 in. and larger
- \* Fits all drill chucks 3/8 in. and larger



**48-25-5140** 2-1/8"

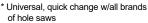
48-25-5150 2-9/16"

48-25-5240 2-1/8" Repl. Blades(3) 48-25-5250 2-9/16" Repl. Blades (3)

**Switchblade Selfeed Bit** 

(2) Replacement blades, (2) Feed Screws, (2) Set Screws and (1) Hex Wrench





- No adapters required
- \* Fits all hole saws up to 1-3/16 in. & fits all drill chucks 3/8 in, and larger



#### **Bucket-Less Tool Organizer**

50 total pockets of assorted shapes and sizes, heavyduty water resistant polyester and padded handles

# 48-55-3510 **Contractor Bag**

Soft Side Contractor Bag, water resistant, shoulder strap. Durable zipper closure. 18"L x 11"W x 10"H



#### 48-22-1010 Staple/nail Gun

Up to 75% More Driving Power

Hi/Low power switch for driving control

Tilt & Fire Mechanism-Fully drive staples at an angle Integrated Stapler Puller & All Metal Jam Free Magazine Stapler Flush Drive Surface & Belt Clip

Compatible with Arrow t50® staples sizes - 9/16", 1/2", 3/8", 5/16", 1/4". Compatible with 5/8" & 1/2" 18ga brad nails





#### 48-22-5525 1-1/16" x 25'

#### Milwaukee Tape Measure

- Nylon blade protection 10x more resistant
- \* 9ft Standout and wide sturdy base
- \* Optimized hook and wire form belt clip



#### 48-22-5506

#### 6ft/2m Keychain Tape Measure

- \* Nylon blade
- \* 5 point reinforced frame for drop protection





#### Open Reel Long Tape

300ft long. Won't kink or tear. 3/8" nylon bond steel blade. Metal reinforced handle



#### 48-22-2302

Milwaukee 10-in-1 Ratcheting Screwdriver. Includes 3-1/2" Philips #1 and #2, Slotted 1/4" and 3/16" and square #1, #2 and #3



#### 48-22-2320

Milwaukee 8-in-1 Ratcheting Compact Screwdriver. Includes 1-1/2" Philips #1 and #2, Slotted 1/16" and 3/32" and square #1, #2 and Torx 15









3M Pads	. 57
ABS Cement	320
ABS Cement	168
ABS PipeAccess DoorsAccordian Doors	168
Access Doors	175
Accordian Doors	287
Acrylic Handle 192,	202
Actuator 254, 256,	257
Adapter Valve	
Adhesive	200
Adjustable Closet Rods	301
Adjustable Closet Rous	246
Adjustable Shower RodsAdjustable Wrench	310
Adjustable wrench	343
Aerator	205
	235
Air Conditioning	
Leak Sealant	276
Motor	245
Refrigerant	276
Units	275
Air Freshener 5	0-52
AirKing	
Fan Part 242,	244
Air Mover	80
Air Purifier	. 68
Air Separator	250
Air Suitah	250
Air Switch	200
Air Vent	258
Air Vents	259
Air Vents & Scoops	258
Alarm Pump (Water)	221
Alarm Smoke	144
American Sensor Smoke Alarm	143
American Std. Faucet 177-179.	189
American Std. Faucet	209
American Std. Flushometer Part	200
American Std Sink 158	150
American Std. Sink	100
	1/19
American Std. Toilet Dart 151 152 154	148
American Std. Toilet Part 151, 152, 154	, 156
American Std. Toilet Part 151, 152, 154 American Std. Urinal	, 156 147
American Std. Toilet Part 151, 152, 154 American Std. Urinal Amperage Meter	, 150 147 353
American Std. Toilet Part 151, 152, 154 American Std. Urinal Amperage Meter Anti Fatigue Mat	, 156 147 353 . 79
American Std. Toilet Part 151, 152, 154 American Std. Urinal Amperage Meter	, 156 147 353 . 79 331
American Std. Toilet Part 151, 152, 154 American Std. Urinal Amperage Meter Anti Fatigue Mat Anti Fatigue Mat Anti Powder / Spray	, 156 147 353 . 79 331 285
American Std. Toilet Part 151, 152, 154 American Std. Urinal Amperage Meter Anti Fatigue Mat	, 150 147 353 . 79 331 285
American Std. Toilet Part 151, 152, 154 American Std. Urinal Amperage Meter Anti Fatigue Mat	, 150 147 353 . 79 331 285
American Std. Toilet Part 151, 152, 154 American Std. Urinal Amperage Meter Anti Fatigue Mat	, 150 147 353 . 79 331 285
American Std. Toilet Part 151, 152, 154 American Std. Urinal	, 156 147 353 . 79 331 285 -227 -227 235
American Std. Toilet Part 151, 152, 154 American Std. Urinal	, 156 147 353 . 79 331 285 -227 -227 235
American Std. Toilet Part 151, 152, 154 American Std. Urinal	, 156 147 353 . 79 331 285 -227 -227 235
American Std. Toilet Part 151, 152, 154 American Std. Urinal	, 156 147 353 . 79 331 285 -227 224 224
American Std. Toilet Part 151, 152, 154 American Std. Urinal	, 156 147 353 . 79 331 285 -227 -227 . 235
American Std. Toilet Part 151, 152, 154 American Std. Urinal	, 156 , 147 , 353 , 79 , 331 , 285 , 227 , 235 , 235 , 224 , 235 , 224
American Std. Toilet Part 151, 152, 154 American Std. Urinal	, 150 147 353 . 79 331 285 -227 235 224 235 224 25 224
American Std. Toilet Part 151, 152, 154 American Std. Urinal	, 150 147 353 . 79 331 285 -227 -227 235 224 235 224 235 224
American Std. Toilet Part 151, 152, 154 American Std. Urinal	, 150, 147, 353, 79, 331, 285, -227, 235, 224, 235, 224, 235, 233, 233, 233, 233, 233, 233, 233
American Std. Toilet Part 151, 152, 154 American Std. Urinal	, 150, 147, 353, 79, 331, 285, -227, 235, 224, 235, 233, 235, 233, 235, 233, 235, 235
American Std. Toilet Part 151, 152, 154 American Std. Urinal	, 150, 147, 353, 79, 331, 285, -227, 235, 224, 235, 233, 233, 233, 233, 233, 234, 180, 180, 180, 180, 180, 180, 180, 180
American Std. Toilet Part 151, 152, 154 American Std. Urinal	, 150, 147, 353, 79, 331, 285, -227, 235, 224, 235, 233, 231, 233, 231, 231, 231, 231, 231
American Std. Toilet Part 151, 152, 154 American Std. Urinal	, 150, 147, 353, 79, 331, 285, -227, 235, 224, 235, 233, 2516, 189, 264, 264
American Std. Toilet Part 151, 152, 154 American Std. Urinal	, 150, 147, 353, 79, 331, 285, -227, 235, 224, 235, 233, 2516, 189, 264, 264
American Std. Toilet Part 151, 152, 154 American Std. Urinal	, 150 147 353 . 79 331 285 -227 -227 -224 235 224 235 230 35ite -180 189 264 310 261
American Std. Toilet Part 151, 152, 154 American Std. Urinal	, 156, 147, 353, 79, 331, 285, -227, 235, 224, 235, 236, 189, 264, 310, 261, 13
American Std. Toilet Part 151, 152, 154 American Std. Urinal	, 156, 147, 353, 79, 331, 285, -227, 235, 224, 235, 236, -180, 261, 132, 83
American Std. Toilet Part 151, 152, 154 American Std. Urinal	, 156, 147, 353, 79, 331, 285, -227, 235, 224, 235, 264, 310, 261, 132, 83, 258
American Std. Toilet Part 151, 152, 154 American Std. Urinal	, 156, 147, 353, 79, 331, 285, -227, 235, 224, 235, 264, 310, 261, 132, 83, 258
American Std. Toilet Part 151, 152, 154 American Std. Urinal	, 156, 147, 353, 79, 331, 285, -227, 235, 224, 235, 256, 261, 132, 83, 258, 309, 309, 309, 309, 309, 309, 309, 309
American Std. Toilet Part 151, 152, 154 American Std. Urinal	, 150 147 353 . 79 331 285 -227 -227 235 224 235 256 189 261 . 13 27 28 30 30 30 31 31 31 31 31 31 31 31 31 31 31 31 31
American Std. Toilet Part 151, 152, 154 American Std. Urinal	, 150 147 353 . 79 331 285 -227 224 235 224 235 230 516 -180 261 . 13 2, 83 30 30 516 . 25 30 30 516 . 26 30 30 516 . 30 30 316 . 30 30 30 30 30 30 30 30 30 30 30 30 30 3
American Std. Toilet Part 151, 152, 154 American Std. Urinal	, 156, 147, 353, 79, 331, 285, -227, 235, 224, 235, 264, 310, 261, 132, 83, 258, 309, 301, 67, 67, 67, 67, 67, 67, 67, 67, 67, 67
American Std. Toilet Part 151, 152, 154 American Std. Urinal	, 156, 147, 353, 79, 331, 285, -227, 235, 224, 235, 264, 310, 261, 132, 83, 258, 309, 309, 316, 67, 295, 295, 295, 295, 295, 295, 295, 295
American Std. Toilet Part 151, 152, 154 American Std. Urinal	, 156, 147, 353, 79, 331, 285, -227, 235, 224, 235, 236, 189, 264, 316, 218, 316, 218, 316, 218, 316, 218, 316, 218, 316, 218, 316, 218, 316, 316, 316, 316, 316, 316, 316, 316
American Std. Toilet Part 151, 152, 154 American Std. Urinal	, 150, 147, 353, 79, 331, 285, -227, 235, 224, 235, 236, 180, 261, 310, 261, 67, 295, 263, 766, 766, 766, 766, 766, 766, 766, 7
American Std. Toilet Part 151, 152, 154 American Std. Urinal	, 156, 147, 353, 79, 331, 285, -227, 235, 224, 235, 256, 180, 261, 310, 261, 310, 261, 310, 261, 310, 310, 310, 310, 310, 310, 310, 31

Dallast	
Ballast	
Electronic	-117
Fluorescent 114, 116	
HID	
Magnetic 113	117
3igi1 174	-176
Bar Faucet	178
Baseboard Heater	245
Baseboard Heater Cover	272
Baseboard Register	270
Baseboard Thermostat 245	266
Basin Wrench	345
Bathroom Accessories 315	247
Accessories 315 Blower Wheel	-31/ 2//
Cabinet	314
Cleaning 25, 37, 4	5-48
Exhaust Fan 241	
Exhaust Motor 241	
Fan Blade	
Fan Grill	244
Fan Motor 241	-243
Faucet 179	
Grab Bar	37/ 247
Mirror	
Partition Hardware 318,	319
Sink	159
Sink Drain 160	
Sink Repair 160	-162
Bath Tub	
Bath Tub Door	
Bathtub Surround	163
Batteries 142, 209, 350,	352
Battery Charger	352
Bearings 249, 200, Bedbug Monitor	285
Bedbug Powder	285
Bed Bug Spray 284,	285
BedBug Trap	285
Belanger Faucet 177.	180
Belanger Repair Part Belimo Actuator	190
Relimo Actuator	
D. 7 1/1	256
Belimo Zone Valves	256
Belimo Zone ValvesBell & Gossett Air Vent	256 258
Belimo Zone ValvesBell & Gossett Air VentBell & Gossett Circulator Pump	256 258 260
Belimo Zone ValvesBell & Gossett Air VentBell & Gossett Circulator PumpBell & Gossett Expansion Tank	256 258 260 259
Belimo Zone Valves	256 258 260 259 260
Belimo Zone Valves	256 258 260 259 260 146 267
Belimo Zone Valves	256 258 260 259 260 146 267 325
Belimo Zone Valves	256 258 260 259 260 146 267 325 332
Belimo Zone Valves	256 258 260 259 260 146 267 325 332 287
Belimo Zone Valves	256 258 260 259 260 146 267 325 332 287 303
Belimo Zone Valves	256 258 260 259 260 146 267 325 332 287 303 332
Belimo Zone Valves	256 258 260 259 260 146 267 325 332 287 303 332 332
Belimo Zone Valves	256 258 260 259 260 146 267 325 332 287 303 332 332 osite
Belimo Zone Valves	256 258 260 259 260 146 267 325 332 287 303 332 332 332 332 332 20site cosite 244
Belimo Zone Valves	256 258 260 259 260 146 267 325 332 287 303 332 332 20site 244 346
Belimo Zone Valves	256 258 260 259 260 146 267 325 332 287 303 332 332 0site 244 346 341
Belimo Zone Valves	256 258 260 259 260 146 267 325 332 287 303 332 281 293 294 346 341 355
Belimo Zone Valves	256 258 260 259 260 146 267 325 332 287 303 332 20site 244 346 341 355 355
Belimo Zone Valves	256 258 260 259 260 146 267 325 332 287 303 332 332 332 244 346 341 355 355 246
Belimo Zone Valves Bell & Gossett Air Vent Bell & Gossett Circulator Pump Bell & Gossett Expansion Tank Bell & Gossett Expansion Tank Bell & Gossett Pump Parts Bell & Gossett Pump Parts Belt Belt Dressing Belt Bet Dressing Bench Bi-Fold Door Bi-Fold Door Bi-Fold Door Hardware Bi-Fold Door Hardware Bi-Fold Door Bi-Fold Door Hardware Bi-Fold Door Hardware Bi-Fold Door Bi-Fold Door Hardware Bi-Fold Door Hardware Bi-Fold Door Bi-Fold Door Hardware Bi-Fold Door	256 258 260 259 260 146 267 332 287 332 287 332 288 332 299 346 341 355 355 246 249
Belimo Zone Valves Bell & Gossett Air Vent Bell & Gossett Circulator Pump Bell & Gossett Expansion Tank Bell & Gossett Pump Parts Bell & Gossett Pump Parts Bell & Gossett Pump Parts Belt Door Belt Dessing Bench Bilf Door Hardware Bi-Fold Door Bi-Fold Door Bi-Fold Door Bi-Fold Door Hardware Bise Stand Bird Reflector Bird Spikes Wel Blade, Fan Blades, Knife Blades, Knife Blades, Reciprocating Blades, Saw Blades, Saw Blades, Saw Blades, Saw Blades, Saw Blades, Saw Blower, Assembly Blower, Bearing Blower, Motor 241	256 258 260 259 260 146 267 332 287 332 287 332 295ite 244 346 341 355 355 246 249 -246
Belimo Zone Valves           Bell & Gossett Air Vent           Bell & Gossett Circulator Pump           Bell & Gossett Expansion Tank           Bell & Gossett Expansion Tank           Bell & Gossett Pump Parts           Bell & Gossett Pump Parts           Belt Dessing         267,           Bench         302,           Bi-Fold Door         302,           Bi-Fold Door Hardware         302,           Bike Rack         Wel           Bird Reflector         Wel           Bird Spikes         Wel           Birde, Fan         Blades, Hack Saw           Blades, Knife         Blades, Knife           Blades, Reciprocating         354,           Blower Assembly         245,           Blower, Bearing         241,           Blower, Shafts         241	256 258 260 259 260 146 267 325 332 287 303 332 288 332 298 te site 244 346 341 355 246 249 244 249
Belimo Zone Valves Bell & Gossett Air Vent Bell & Gossett Circulator Pump Bell & Gossett Expansion Tank Bell & Gossett Pump Parts Bell & Gossett Pump Parts Bell & Gossett Pump Parts Belt Door Belt Dessing Bench Bilf Door Hardware Bi-Fold Door Bi-Fold Door Bi-Fold Door Bi-Fold Door Hardware Bise Stand Bird Reflector Bird Spikes Wel Blade, Fan Blades, Knife Blades, Knife Blades, Reciprocating Blades, Saw Blades, Saw Blades, Saw Blades, Saw Blades, Saw Blades, Saw Blower, Assembly Blower, Bearing Blower, Motor 241	256 258 260 259 260 146 267 325 332 287 303 332 288 332 299 244 346 341 355 246 249 249 249 281
Belimo Zone Valves Bell & Gossett Air Vent Bell & Gossett Circulator Pump Bell & Gossett Expansion Tank Bell & Gossett Expansion Tank Bell & Gossett Pump Parts Bell & Gossett Pump Parts Bell & Gossett Pump Parts Belt Door Belt Belt Dressing Bench Bi-Fold Door Bi-Fold Door Bi-Fold Door Hardware Bi-Fold Door Hardware Bi-Fold Door Bi-Fold Door Hardware Bi-Fold Door Hardware Bi-Fold Door Hardware Bi-Fold Door Hardware Bi-Fold Door Bi-Fold Door Hardware Bi-Fold Door Bi-Fold	256 258 260 259 260 146 267 332 332 332 287 333 332 295ite 244 346 341 355 246 249 249 229 263 263 263
Belimo Zone Valves Bell & Gossett Air Vent Bell & Gossett Circulator Pump Bell & Gossett Expansion Tank Bell & Gossett Expansion Tank Bell & Gossett Pump Parts Bell Door Belt Dressing Bench Bi-Fold Door Bi-Fold Do	256 258 260 259 260 146 267 332 332 332 287 333 332 295ite 244 346 341 355 246 249 249 229 263 263 263 263
Belimo Zone Valves Bell & Gossett Air Vent Bell & Gossett Circulator Pump Bell & Gossett Expansion Tank Bell & Gossett Pump Parts Belt Dessing Belt Dessing Belt Dessing Bert Dessing Bert Dessing Bert Dessing Bert Dessing Bert Dessing Bi-Fold Door Bi-Fold Door Bi-Fold Door Hardware Bi-Fold Door H	256 258 260 259 260 267 332 287 333 332 287 333 332 295 ite 244 346 341 355 355 246 249 224 249 226 236 249 249 257 267 267 267 267 267 267 267 267 267 26
Belimo Zone Valves Bell & Gossett Air Vent Bell & Gossett Circulator Pump Bell & Gossett Expansion Tank Bell & Gossett Expansion Tank Bell & Gossett Pump Parts Bell & Gossett Pump Parts Bells, Door Belt Belt Dressing Belt Dessing Bir Open Dessing Bir De	256 258 260 259 260 267 332 287 303 332 287 303 332 298 244 346 341 355 355 246 249 224 249 223 263 263 263 263 263 263 263 264 267 267 267 267 267 267 267 267 267 267
Belimo Zone Valves Bell & Gossett Air Vent Bell & Gossett Circulator Pump Bell & Gossett Expansion Tank Bell & Gossett Expansion Tank Bell & Gossett Pump Parts Bell Dressing Bench Bir Fold Door Bi-Fold Door Bi-Fol	256 258 260 259 260 146 267 325 332 287 303 332 332 332 332 355 346 341 355 355 246 249 -246 249 -246 249 281 263 263 263 263 263 263 263 263 263 263
Belimo Zone Valves Bell & Gossett Air Vent Bell & Gossett Circulator Pump Bell & Gossett Expansion Tank Bell & Gossett Expansion Tank Bell & Gossett Pump Parts Belt Dessing Belt Dessing Berch Biffold Door Biffold Door Biffold Door Hardware Biffold Spirites Biffold Spirites Biffold Door Hardware Biffold Door Hardwar	256 258 260 259 260 146 267 325 332 287 303 332 332 332 332 355 346 341 355 355 246 249 -246 249 -246 249 281 263 263 263 263 263 263 263 263 263 263
Belimo Zone Valves Bell & Gossett Air Vent Bell & Gossett Circulator Pump Bell & Gossett Expansion Tank Bell & Gossett Pump Parts Bell Dressing Bench Bi-Fold Door Bi-Fold Door Bi-Fold Door Hardware Bi-Fold Bi	256 258 260 259 260 146 267 332 287 303 332 287 303 332 298 244 346 249 249 249 249 228 263 263 263 207 208
Belimo Zone Valves Bell & Gossett Air Vent Bell & Gossett Circulator Pump Bell & Gossett Expansion Tank Bell & Gossett Expansion Tank Bell & Gossett Pump Parts Belt Dessing Belt Dessing Berch Biffold Door Biffold Door Biffold Door Hardware Biffold Spirites Biffold Spirites Biffold Door Hardware Biffold Door Hardwar	256 258 260 259 260 146 267 332 287 303 332 287 303 332 298 244 346 249 249 246 249 249 228 263 263 263 263 263 263 263 263 264 269 269 269 269 269 269 269 269 269 269
Belimo Zone Valves Bell & Gossett Air Vent Bell & Gossett Circulator Pump Bell & Gossett Expansion Tank Bell & Gossett Pump Parts Belt Dressing Belt Dressing Berch Berch Bi-Fold Door Bi-Fold Door Hardware	256 258 260 146 267 325 332 287 303 332 287 303 332 244 346 341 355 324 249 249 224 249 228 263 263 263 343 263 263 263 263 263 263 263 263 263 26
Belimo Zone Valves Bell & Gossett Air Vent Bell & Gossett Circulator Pump Bell & Gossett Expansion Tank Bell & Gossett Expansion Tank Bell & Gossett Pump Parts Bench Bir-Fold Door Bir-Fold Doo	256 258 260 146 267 325 332 332 332 332 332 332 332 287 303 332 346 341 355 3246 249 -246 249 -246 249 263 263 263 343 228 343 244 344 344 344 344
Belimo Zone Valves Bell & Gossett Air Vent Bell & Gossett Circulator Pump Bell & Gossett Expansion Tank Bell & Gossett Pump Parts Belt Dressing Belt Dressing Berch Berch Bi-Fold Door Bi-Fold Door Hardware	256 258 260 146 267 325 332 332 332 287 303 332 244 346 341 355 324 249 224 249 2263 263 263 263 263 263 273 208 208 208 208 208 208 208 208 208 208

Handrail	240
Handrail	. 310
I - Beam	. 311
L	330
I-Beam	240
Paluu01	010
Screen 306	, 307
Shower Rod	. 316
Towel Bar	315
10Wei Dai	
Shower Rod	. 301
Bradlev Repair Part	. 190
Brass Fitting 170, 171	472
DIASS FIMING 170, 171	, 1/3
Brasso	35
Brillo Pad	57
DDI/ Create Alarma 143	44
BRK Smoke Alarm 143 Broan Fan	, 144
Broan Fan 233, 240	), 241
Broan Fan Part 233, 241, 242	244
Dream Dense Head	222
Broan Range Hood	. 233
Broom	
Angle	50
C	EC
COIII	၁
CornPush	59
Broom Handle	61
Brush	•
Drusii	
Counter	56
DeckScrubToilet	56
Somb	E/
JUIUD	20
10ilet	56
Bubbler	207
Bubbler Parts	200
DUDUCI FOI W	
Bucket	აპ-66
Bucket	66
Bulb	
Duily	
CFL	3-115
Chandelier 107-111, 124	l. 125
Exit	107
EXIL	. 107
Flood 112, 12	)-126
Fluorescent 118	3-122
Fluorescent	2.129
naiogen 103, 110, 113-113, 12	)- IZC
HID129	), 130
Incandescent	7-112
LED 107-115, 118, 120-128	420
LED 107-113, 110, 120-120	, 130
Miniature 107	′ 108
Bulh Changer	111
Bulb Changer	111
Bulb ChangerBungee Cord	111
Bulb Changer Bungee Cord	330
Bulb Changer Bungee Cord	330
Bulb Changer  Bungee Cord  Cabinet  Drawer Hardware	. 111 . 330 3.329
Bulb Changer  Bungee Cord  Cabinet  Drawer Hardware	. 111 . 330 3.329
Bulb Changer	. 111 . 330 . 329 . 277 3, 329
Bulb Changer	330 330 3,329 277 3,329
Bulb Changer Bungee Cord Cabinet Drawer Hardware	3, 329 3, 329 3, 329 3, 329 314 139
Bulb Changer Bungee Cord Cabinet Drawer Hardware	330 3, 329 3, 329 3, 329 314 139 347
Bulb Changer	330 3, 329 3, 329 3, 329 314 139 133
Bulb Changer Bungee Cord Cabinet Drawer Hardware	. 111 . 330 . 277 . 277 . 314 . 139 . 347 . 133 . 133 . 14, 75
Bulb Changer Bungee Cord Cabinet Drawer Hardware	. 111 . 330 . 277 . 277 . 314 . 139 . 347 . 133 . 133 . 14, 75
Bulb Changer Bungee Cord Cabinet Drawer Hardware	. 111 . 330 . 277 3, 329 . 290 . 314 . 139 . 132 . 133 . 144 . 75 . 247
Bulb Changer Bungee Cord Cabinet	. 111 . 330 . 377 . 277 . 329 . 314 . 132 . 133 . 133 . 247 . 247
Bulb Changer Bungee Cord Cabinet Drawer Hardware 313 Fire Extinguisher 313 Key 313 Key 21 Vanity Cable Jacks & Accessories 21 Cables, Snake 22 Cable Ties 22 Cable Wire 23 Capacitors, Motor - Run 23 Carpet 24 Carpet 25 Carpet 26 Carpet 26 Carpet 27 Capacitors Glue 27 Carpet 27 Carpet 27 Capacitors Glue 27 Carpet 27 Capacitors Glue 27 Carpet 27 Carpet 27 Capacitors Glue 27 Capacit	. 111 . 330 . 277 . 277 . 329 . 314 . 132 . 133 . 14, 75 . 247 . 247
Bulb Changer Bungee Cord Cabinet Drawer Hardware 313 Fire Extinguisher 313 Key 313 Key 21 Vanity Cable Jacks & Accessories 21 Cables, Snake 22 Cable Ties 22 Cable Wire 23 Capacitors, Motor - Run 23 Carpet 24 Carpet 25 Carpet 26 Carpet 26 Carpet 27 Capacitors Glue 27 Carpet 27 Carpet 27 Capacitors Glue 27 Carpet 27 Capacitors Glue 27 Carpet 27 Carpet 27 Capacitors Glue 27 Capacit	. 111 . 330 . 277 . 277 . 329 . 314 . 132 . 133 . 14, 75 . 247 . 247
Bulb Changer         Bungee Cord         Cabinet       313         Fire Extinguisher       313         Hardware       313         Key       Vanity         Cable Jacks & Accessories       Cables, Snake         Cable Ties       Cable Wire         Canister Vacuum       7         Capacitors, Motor - Run       Carpenters Glue         Carpet       Carpet Cleaner         Carpet Cleaner       22,2	. 111 . 330 . 277 . 277 . 329 . 290 . 314 . 133 . 133 . 133 . 133 . 79
Bulb Changer Bungee Cord Cabinet Drawer Hardware	. 111 . 330 ., 329 ., 277 ., 329 ., 329 . 314 . 132 . 133 . 133 . 132 79 247 247 
Bulb Changer Bungee Cord Cabinet Drawer Hardware	. 111 . 330 . 277 . 277 . 329 . 290 . 314 . 133 . 133 . 133 . 133 . 247 . 247 
Bulb Changer Bungee Cord Cabinet Drawer Hardware	. 111 . 330 . 277 . 277 . 329 . 290 . 314 . 133 . 133 . 133 . 133 . 247 . 247 
Bulb Changer Bungee Cord. Cabinet Drawer Hardware	. 111 . 330 3, 329 3, 329 3, 329 132 133 14, 75 13, 25 13, 25 14, 25 15 15 15 15 15 15 15 15 15 15 15 15 15
Bulb Changer Bungee Cord. Cabinet Drawer Hardware	. 111 . 330 . 330 . 277 . 329 . 290 . 132 . 133 . 136 . 136
Bulb Changer Bungee Cord. Cabinet Drawer Hardware	. 111 . 330 . 329 . 277 . 329 . 314 . 139 . 132 . 133 . 132 321 321 321 321 321 321 
Bulb Changer Bungee Cord. Cabinet Drawer Hardware	. 111 . 330 . 329 . 277 . 329 . 314 . 133 . 133 . 133 . 133 . 79 !3, 25 
Bulb Changer Bungee Cord. Cabinet Drawer Hardware	. 111 . 330 . 329 . 277 . 329 . 314 . 133 . 133 . 133 . 133 . 79 !3, 25 
Bulb Changer Bungee Cord Cabinet Drawer Hardware	. 111 . 330 . 277 . 277 . 329 . 290 . 314 . 132 . 133 . 4, 75 . 247 321 
Bulb Changer Bungee Cord Cabinet Drawer Hardware	. 111 . 330 . 277 . 277 . 329 . 290 . 314 . 132 . 133 . 4, 75 . 247 321 
Bulb Changer Bungee Cord. Cabinet Drawer Hardware	. 111 . 330 . 277 . 277 . 329 . 290 . 314 . 133 . 133 . 133 . 133 . 247 . 247 . 247 . 321 . 321 . 311 . 311
Bulb Changer Bungee Cord. Cabinet Drawer Hardware	. 111 . 330 . 277 . 277 . 329 . 290 . 314 . 133 . 133 . 133 . 133 . 247 . 247 . 247 . 321 . 321 . 311 . 311
Bulb Changer Bungee Cord. Cabinet Drawer Hardware	. 111 . 330 . 277 . 277 . 329 . 314 . 139 . 132 . 133 . 133 . 133 . 14, 75 . 247 . 247 . 321 . 321 . 321 . 331 . 331 . 347 . 321 . 321 . 321 . 331 . 3
Bulb Changer Bungee Cord. Cabinet Drawer Hardware	111 330 3, 329 3, 329 314 132 14, 75 132 14, 75 132 14, 75 13, 25 13, 25 14, 17 14, 17 16, 17 16, 18 17 18 18 18 18 18 18 18 18 18 18
Bulb Changer Bungee Cord. Cabinet Drawer Hardware	111 330 3, 329 3, 329 314 132 14, 75 132 14, 75 132 14, 75 13, 25 13, 25 14, 17 15 16 16 17 17 18 18 18 18 18 18 18 18 18 18
Bulb Changer Bungee Cord. Cabinet Drawer Hardware	111 330 3, 329 3, 329 314 132 14, 75 132 14, 75 132 14, 75 132 133 14, 75 133 14, 75 15 16 17 18 18 18 18 18 18 18 18 18 18
Bulb Changer Bungee Cord. Cabinet Drawer Hardware	111 330 330 314 132 347 132 347 132 132 144 175 137 144 175 137 137 137 137 137 137 137 137
Bulb Changer           Bungee Cord           Cabinet         313           Fire Extinguisher         313           Fire Extinguisher         313           Key         313           Vanity         313           Cable Jacks & Accessories         20           Cable Jacks & Accessories         20           Cable Ties         20           Cable Ties         7           Caple Ties         7           Capacitors, Motor - Run         20           Carpet Cleaner         22, 2           Carpet Cleaner         22, 2           Carpet Extractor         2           Carpet Bypot Remover         2           Carpet Sweeper         2           Cartinge         189-191, 193-197, 200-206           Carts, Housekeeping         2           Carts, Janitor         6           Caulking         2           Caulking Gun         327           Caulting Tool         327           Caution Sign         66	111 330 330 314 132 347 132 347 132 144 15 16 17 18 18 18 18 18 18 18 18 18 18
Bulb Changer Bungee Cord. Cabinet Drawer Hardware	111 330 330 314 132 347 132 347 132 144 15 16 17 18 18 18 18 18 18 18 18 18 18
Bulb Changer           Bungee Cord           Cabinet           Drawer Hardware         313           Fire Extinguisher         313           Hardware         313           Key         Vanity           Cable Jacks & Accessories         Cable Jacks & Accessories           Cable Ties         Cable Ties           Cable Vire         7           Canister Vacuum         7           Capacitors, Motor - Run         Carpenters Glue           Carpet Cleaner         22, 2           Carpet Extractor         Carpet Mask           Carpet Spot Remover         Carpet Sweeper           Carpet Trims         Cart           Cart, Housekeeping         2           Carts, Janitor         6           Caulking         Caulking           Caulking Tool         327           Caution Tape         66	111 330 330 314 132 347 132 347 132 144 15 16 17 18 18 18 18 18 18 18 18 18 18
Bulb Changer           Bungee Cord           Cabinet           Drawer Hardware         313           Fire Extinguisher         313           Hardware         313           Key         Vanity           Cable Jacks & Accessories         Cable Ties           Cable Ties         Cable Wire           Canister Vacuum         7           Capacitors, Motor - Run         Carpenters Glue           Carpet         22,2           Carpet Cleaner         22,2           Carpet Spot Remover         Carpet Mask           Carpet Sweeper         Carpet Trims           Cart         Carts, Housekeping           Carts, Janitor         Casement Hardware           Caulking         Caulking Gun           Caulking Tool         327           Caution Tape         Ceiling	111 330 331 331 331 331 331 331 331 331
Bullb Changer Burgee Cord. Cabinet Drawer Hardware	111 113 113 113 113 113 113 113
Bullb Changer Bungee Cord. Cabinet Drawer Hardware	111 330 331 347 347 347 347 347 347 347 347
Bullb Changer Bungee Cord. Cabinet Drawer Hardware	111 330 331 347 347 347 347 347 347 347 347
Bulb Changer Bungee Cord. Cabinet Drawer Hardware	111 330 331 331 331 331 331 331 331 331
Bulb Changer Bungee Cord. Cabinet Drawer Hardware	111 330 331 331 332 333 333 333 333 333 333 333
Bulb Changer Bungee Cord. Cabinet Drawer Hardware	111 330 330 347 329 314 321 321 321 321 321 321 321 321
Bulb Changer Bungee Cord. Cabinet Drawer Hardware	111 330 330 347 329 314 321 321 321 321 321 321 321 321
Bulb Changer Burgee Cord. Cabinet Drawer Hardware	111 330 111 33
Bulb Changer Bungee Cord. Cabinet Drawer Hardware	111 330 327 329 347 347 347 347 347 347 347 347

CFL	.Bulb 109 .Lamp Holder	), 113-	115
Cha Cha	. Lamp Holder Indelier	·········· `	120 92
Che	ck Valve	172.3	262
^ь-	unical Management		EA
Chic	rnical wanagementago Repair Partne Kita Sinkselne Copper Pipe Repair	······································	189
Chi	ne Kit	········· '	146
Chi	<b>1a Sink</b>		158
Chis	Sel		344 460
Clar	nps, Copper Pipe Repair nps, Hose	168	160 160
	nps, nose	100,	103
	Appliance	32	2-35
(	Carpet	22	, 23
- 1	Jenreaser .	20	L31
[	Dishwasher 33	3, 34,	235
ļ	Disinfectant	28, 46	,4/
	Disinfectant	41,40 22,26	- 49 : 27
Ċ	General	22, 20 25	, <i>21</i> L31
ò	Glass	20	37
ŀ	Glass Hand Care	39, 40	)-44
L	aundry		35
ı	Multi-Purpose	24-27	, 29
(	Odour	49	-52
ì	Specialty	3b	, 38 I 20
ì	Surface Nashroom	24 15	-25 -10
ì	Vindow	40	740 37
Clea	aning	8	3-84
Clos	sers, Door		300
Clos	sers, Doorset Boltsset Doorset	········ '	150
Clos	set Door	2	287
Clos	set Hardware	301-	303
Clos	set Rod		301
	set Shelving Hardware		307 204
CIO	hing Protection Detector		20 I 1 <i>44</i>
Coil	Detector		276
Coil	Units	Web:	site
Coi	n Chute		224
Con	net Cleaner	24	, 26
Con	nfort-Aire Air Conditioners	24	, 26
Con	nfort-Aire Air Conditioners nmercial	24 Web:	, 26 site
Con Con	nfort-Aire Air Conditioners nmercial Door Hardware	24 .Web:	, 26 site 299
Con Con I F	nfort-Aire Air Conditioners nmercial Door Hardware -an	24 Web: 296-	, 26 site 299 274
Con Con I I	nfort-Aire Air Conditioners nmercial Door Hardware	24 .Web . 296-	, 26 site 299 274 54 188
Con Con F F F F	nfort-Aire Air Conditioners nmercial Door Hardware	24 	, 26 site 299 274 54 188 187
Con Con I I I I I	nfort-Aire Air Conditioners nmercial Door Hardware	24 296-1 182-1 80	, 26 site 299 274 54 188 187 )-83
Con Con F F F F	nfort-Aire Air Conditioners nmercial Door Hardware	24 296- 182- 80 80	, 26 site 299 274 54 188 187 )-83 210
Con Con F F F F	nfort-Aire Air Conditioners nnercial Ocor HardwareastDrawaucet	24 296- 182- 80 80 80	, 26 site 299 274 54 188 187 0-83 210
Con Con F F F F	nfort-Aire Air Conditioners nnercial Ocor HardwareastDrawaucet	24 296- 182- 80 80 80	, 26 site 299 274 54 188 187 0-83 210
Con Con I I I I I Con	nfort-Aire Air Conditioners nmercial Door Hardware	24 Web 296- 182- 80 80 147, 113-	, 26 site 299 274 54 187 1-83 210 148 147
Con Con I I I I I Con Con	nfort-Aire Air Conditioners nnercial Door Hardware	24 296- 182- , 186, 80 209, 147, 113- , 173,	, 26 site 299 274 54 187 183 210 148 147 115
Con Con I I I I Con Con Con	nfort-Aire Air Conditioners nmercial Door Hardware	24 Web 296- 182- , 186, 80 80 147, 113- , 173, Web	, 26 site 299 274 54 188 187 210 148 147 115 site
Con Con I I I I Con Con Con Con	nfort-Aire Air Conditioners nnercial Door Hardware astDraw aucet Part	296- 296- 182- 186, 80 209, 147, 113- 173, Web	, 26 site 299 274 54 188 187 183 210 148 147 115 site 221
Con Con I I I I Con Con Con Con Con	nfort-Aire Air Conditioners nnercial Door Hardware astDraw aucet	24 	, 26 site 299 274 54 188 187 210 148 147 115 site site 221 245
Con Con I I I I Con Con Con Con Con Con Con	nfort-Aire Air Conditioners nnercial Door Hardware		, 26 site 299 274 54 188 187 210 148 147 115 175 site 245 245 245
Con Con I I I I Con Con Con Con Cor Cor Cor Cor Cor Cor	nfort-Aire Air Conditioners nrnercial Door Hardware		, 26 site 299 274 54 187 187 115 175 site 221 245 site
Con Con I I I I Con Con Con Con Cor Cor Cor Cor Cor Cor Cor	nfort-Aire Air Conditioners nrnercial Door Hardware FastDraw FastDraw Faucet Part		, 26 site 299 274 54 187 187 115 175 site 221 245 site 334
Con Con I I I I Con Con Con Con Cor Cor Cor Cor Cor Cor Cor	nfort-Aire Air Conditioners nrnercial Door Hardware FastDraw FastDraw Faucet Part		, 26 site 299 274 54 187 187 115 175 site 221 245 site 334
Con Con I I I I I Con Con Con Cor Cor Cor Cor Cor Cor Cor Cor Cor Cor	nfort-Aire Air Conditioners nrnercial Door Hardware	296- 182- 186, 80 209, 147, 113- 1173, Web	, 26 site 299 274 54 187 187 148 147 115 175 site 221 245 245 334 132 322
Con Con I I I I I Con Con Con Cor Cor Cor Cor Cor Cor Cor Cor Cor Cor	nfort-Aire Air Conditioners nrnercial Door Hardware		, 26 site 299 274 54 188 187 148 147 115 175 site 221 245 245 334 132 322 247
Con Con I I I I I Con Con Con Cor Cor Cor Cor Cor Cor Cor Cor Cor Cor	nfort-Aire Air Conditioners nrnercial Door Hardware		, 26 site 299 274 188 187 210 148 147 115 245 site 245 334 132 247 266
Con Con If If If If Con Con Con Con Cor Cor Cor Cor Cor Cor Cor Cor Cor Cor	nfort-Aire Air Conditioners nrnercial Door Hardware	296- 182- 186, 80 209, 147, 113- 173, Web	, 26 site 299 274 54 188 187 210 148 147 115 site 221 245 245 332 247 266 253 86
Con Con If If If If Con Con Con Con Cor Cor Cor Cor Cor Cor Cor Cor Cor Cor	nfort-Aire Air Conditioners	296- 296- 182- 186, 80 209, 147, 173, Web	, 26 site 299 274 54 188 187 115 115 115 115 245 245 245 334 132 247 266 253 86 170
Con Con If If If Con Con Con Con Con Con Con Con Con Con	nfort-Aire Air Conditioners	296- 296- 182- 186, 80 209, 147, 173, Web	, 26 site 299 274 54 188 187 148 147 115 175 site 221 245 322 247 266 253 86 170
Con Con I I I I I Con Con Con Cor Cor Cor Cor Cor Cor Cor Cor Cor Cor	nfort-Aire Air Conditioners nrnercial Door Hardware		, 26 site 299 274 54 188 187 132 210 148 147 115 245 245 245 322 247 266 253 86 170 172
Confidence	nfort-Aire Air Conditioners nrnercial Door Hardware		, 26 site 299 274 54 187 188 147 115 175 site 221 245 245 322 247 266 170 172 172 site
Con Con I I I I I Con Con Cor Cor Cor Cor Cor Cor Cor Cor Cor Cor	nfort-Aire Air Conditioners	24. Web: 296- 182- 186, 80 209, 147, 113- 1173, Web: Web:	, 26 site 299 274 54 188 117 115 175 site 221 245 245 334 132 247 266 170 172 172 site
Con Con I I I Con Con Con Cor Cor Cor Cor Cor Cor Cor Cor Cor Cor	nfort-Aire Air Conditioners		, 26 site 299 274 188 187 147 115 1175 site 221 245 245 334 132 227 266 253 86 170 172 172 172 172 172
Confidence	nfort-Aire Air Conditioners		, 266 site 299 274 188 187 210 148 147 115 115 115 115 115 115 115 115 115 11
Confidence	nfort-Aire Air Conditioners nrnercial Door Hardware	24. Web: 296- 182- 186, 80 209, 147, 113- 1173, Web: Web: Web: 264- 170, 170, Web: 64	, 269 site 299 274 54 188 187 -83 210 148 147 115 site 221 245 245 334 132 247 266 253 86 170 172 172 140 352 140 352 140 169
Confidence	nfort-Aire Air Conditioners	24. Web: 296- 182- 186, 80 209, 147, 113- 1173, Web: Web: Web: 350 64	, 262, 253, 264, 265, 265, 265, 265, 265, 265, 265, 265
Confidence	nfort-Aire Air Conditioners	296- 182- 186, 296- 187, 188, 209, 147, 113, 173, 173, Web	, 262 , 253 , 254 , 255
Confidence	nfort-Aire Air Conditioners		, 262 245 245 245 245 245 245 245 245 245 24

Covers, Thermostats	267
Crane	
Bathroom SinksWel	osite
Faucet Part	201
Flush Valve Part	212
Toilet Parts 150	-156
ToiletsWe	
UrinalsWel	osite
Crane Repair Parts 200	201
Cream. Skin	. 38
Crescent Wrench	343
Crimping	
Crimping Tool	171
Crisper	228
Croc Bloc	
Curtain Hardware	311
Cuthbert Repair Part	190
Cutoffs, Low Water	
Cylinders (Mortise)	
Damper	256
Damper 238 Danfoss Radiator Valve	258
Dap Silicone	327
Deadbolt	298
Deadlatch	
Debonaire Hand Soap	
Deck Repair Plates	
Degreasers3	
Dehumidifiers	275
Delany Flushmeter	212
Delany Repair Part	
Delta	
Faucet 178, 180	-183
Flushmeter 210	.211
Flushmeter Repair Part 210	211
Renair Parts 191 192	210
Detectors, Smoke, CO 143	144
Detergent, Laundry	234
Diaper Disposal	, 204
Baby	67
Incontinence	67
Diaper Station	67
Digital Tester	. 01
	353
Digital Thermostat 265	353 266
Digital Thermostat 265	266
Digital Thermostat	, 266 , 137
Digital Thermostat	, 266 , 137 223
Digital Thermostat	, 266 , 137 , 223 , 246
Digital Thermostat	, 266 , 137 , 223 , 246
Digital Thermostat	, 266 , 137 , 223 , 246 , 235 , 227
Digital Thermostat	, 266 , 137 , 223 , 246 , 235 , 237 3, 34
Digital Thermostat	, 266 , 137 , 223 , 246 , 235 , 227 3, 34 , 235
Digital Thermostat	, 266 , 137 , 223 , 246 , 235 , 227 3, 34 , 235 , 235
Digital Thermostat	, 266 , 137 , 223 , 246 , 235 , 227 3, 34 , 235 , 235 , 235 , 235
Digital Thermostat	, 266 , 137 , 223 , 246 , 235 , 235 , 235 , 235 , 173 , 236
Digital Thermostat	, 266 , 137 , 223 , 246 , 235 , 235 , 235 , 235 , 173 , 236 8, 47
Digital Thermostat	, 266 , 137 , 223 , 246 , 235 , 235 , 235 , 235 , 173 , 236 8, 47
Digital Thermostat         265           Dimmer         136           Dip Tube, Hot Water Tank         245           Direct Drive Motor         245           Dish Rinse Aid         33, 34           Dishwasher         3           Detergent         3           Drain Hose         4           Hook Up Kit         4           Install Kit         235           Disinfectant         25-2	, 266 , 137 , 223 , 246 , 235 , 235 , 235 , 235 , 235 , 236 , 236 , 8, 47
Digital Thermostat	, 266 , 137 , 223 , 246 , 235 , 235 , 235 , 235 , 236 , 236 , 236 , 236 , 236 , 236 , 236
Digital Thermostat         265           Dimmer         136           Dip Tube, Hot Water Tank         245           Dish Rinse Aid         33, 34           Dish Rinse Aid         33, 34           Dishwasher         3           Detergent         3           Drain Hose         Hook Up Kit           Install Kit         Parts           Parts         235           Disinfectant         25-2           Dispenser         Diaper Disposal           Hand Cleaner         4           Paper         6	, 266 , 137 , 223 , 246 , 235 , 235 , 235 , 235 , 236 , 236 , 236 , 236 , 270 , 270
Digital Thermostat	, 266 , 137 , 223 , 246 , 235 , 235 , 235 , 236 , 236
Digital Thermostat         265           Dimmer         136           Dip Tube, Hot Water Tank         245           Direct Drive Motor         245           Dish Rinse Aid         33, 34           Dishwasher         3           Detergent         3           Drain Hose         4           Hook Up Kit         1           Install Kit         235           Disinfectant         25-2           Dispenser         Diaper Disposal           Hand Cleaner         4           Paper         6           Sanitary Napkin Disposal         1           Tampon Disposal         1	, 266 , 137 , 223 , 246 , 235 , 235 , 235 , 235 , 235 , 236 , 8, 47 , 0-44 , 9, 70 , 67 , 67
Digital Thermostat         265           Dimmer         136           Dip Tube, Hot Water Tank         245           Dish Rinse Aid         33, 34           Dish Rinse Aid         33, 34           Dishwasher         3           Detergent         3           Drain Hose         Hook Up Kit           Install Kit         235           Disprescant         25-2           Dispenser         25-2           Diaper Disposal         4           Hand Cleaner         4           Paper         6           Sanitary Napkin Disposal         1           Tampon Disposal         1           Dispensers, Hand Soap         4           Disposable Glove         4	, 266 , 137 , 223 , 246 , 235 , 235 , 235 , 235 , 173 , 236 , 236 , 267 , 267 , 270 , 270
Digital Thermostat         265           Dimmer         136           Dip Tube, Hot Water Tank         245           Dish Rinse Aid         33, 34           Dish Rinse Aid         33, 34           Dishwasher         3           Detergent         3           Drain Hose         Hook Up Kit           Install Kit         235           Disprescant         25-2           Dispenser         25-2           Diaper Disposal         4           Hand Cleaner         4           Paper         6           Sanitary Napkin Disposal         1           Tampon Disposal         1           Dispensers, Hand Soap         4           Disposable Glove         4	, 266 , 137 , 223 , 246 , 235 , 235 , 235 , 235 , 173 , 236 , 236 , 267 , 267 , 270 , 270
Digital Thermostat         265           Dimmer         136           Dip Tube, Hot Water Tank         245           Dish Rinse Aid         33, 34           Dish Rinse Aid         33, 34           Dishwasher         3           Detergent         3           Drain Hose         4           Hook Up Kit         1           Install Kit         25-2           Dispenser         25-2           Dispenser         4           Paper         6           Sanitary Napkin Disposal         4           Tampon Disposal         4           Dispensers, Hand Soap         4           Disposal         5	, 266 , 137 , 223 , 246 , 235 , 235 , 235 , 235 , 235 , 173 , 236 , 244 , 267 , 270 , 270
Digital Thermostat         265           Dimmer         136           Dip Tube, Hot Water Tank         245           Dish Rinse Aid         33, 34           Dish Rinse Aid         33, 34           Dishwasher         3           Detergent         3           Drain Hose         4           Hook Up Kit         4           Install Kit         25-2           Dispenser         25-2           Dispenser         4           Diaper Disposal         4           Hand Cleaner         4           Paper         6           Sanitary Napkin Disposal         1           Tampon Disposal         0           Disposable Glove         0           Disposal         191-197, 202, 203	, 266 , 137 , 223 , 246 , 235 , 235 , 235 , 235 , 236 8, 47 0-44 9, 70 . 67 0-43 55 , 224 , 206
Digital Thermostat         265           Dimmer         136           Dip Tube, Hot Water Tank         245           Direct Drive Motor         245           Dish Rinse Aid         33, 34           Dishwasher         3           Detergent         3           Drain Hose         4           Hook Up Kit         4           Install Kit         25-2           Disperser         25-2           Dispenser         25-2           Dispenser         4           Paper         6           Sanitary Napkin Disposal         4           Tampon Disposal         2           Dispensers, Hand Soap         4           Disposal         5           Diverter         191-197, 202, 203           Doggie Station         3	, 266 , 137 , 223 , 246 , 235 , 235 , 235 , 235 , 236 , 235 , 236 , 236 , 235 , 236 , 235 , 236 , 235 , 235
Digital Thermostat	, 266 , 137 , 223 , 246 , 235 , 235 , 235 , 235 , 236 , 236 , 236 , 267 , 267 , 278 , 278
Digital Thermostat	, 266 , 137 , 223 , 246 , 235 , 235 , 235 , 235 , 236 , 236 , 236 , 267 , 267 , 267 , 278 , 278
Digital Thermostat         265           Dimmer         136           Dip Tube, Hot Water Tank         245           Dish Rinse Aid         33, 34           Dish Rinse Aid         33, 34           Dishwasher         3           Detergent         3           Drain Hose         4           Hook Up Kit         1           Install Kit         25-2           Dispenser         25-2           Dispenser         4           Diaper Disposal         4           Hand Cleaner         4           Paper         6           Sanitary Napkin Disposal         1           Tampon Disposal         1           Dispensers, Hand Soap         4           Disposale Glove         1           Diverter         191-197, 202, 203           Doggie Station         1           Dog Waste Station         284	, 266 , 137 , 223 , 246 , 235 , 227 3, 34 , 235 235 173 , 236 8, 47 67 , 0-44 9, 70 0-43 55 , 224 , 206 332 332 332 , 285
Digital Thermostat	, 266 , 137 , 223 , 246 , 235 , 235 , 235 , 235 , 236 8, 47 . 67 , 0-43 , . 55 , 224 , 206 , 332 , 332 , 285 , 16
Digital Thermostat         265           Dimmer         136           Dip Tube, Hot Water Tank         245           Dish Rinse Aid         33, 34           Dish Rinse Aid         33, 34           Dish Rinse Aid         33, 34           Dishwasher         3           Detergent         3           Drain Hose         Hook Up Kit           Install Kit         235           Disinfectant         25-2           Dispenser         25-2           Diaper Disposal         4           Hand Cleaner         4           Paper         6           Sanitary Napkin Disposal         5           Tampon Disposal         5           Dispensers, Hand Soap         4           Disposal         5           Diverter         191-197, 202, 203           Doggie Station         5           Dog Waste Station         5           Dod Waste Station         284           Dolly         284	, 266 , 137 , 223 , 246 , 235 , 235 , 235 , 235 , 235 , 236 , 236
Digital Thermostat         265           Dimmer         136           Dip Tube, Hot Water Tank         245           Direct Drive Motor         245           Dish Rinse Aid         33, 34           Dishwasher         3           Detergent         3           Drain Hose         4           Hook Up Kit         1           Install Kit         25-2           Disperser         25-2           Dispenser         25-2           Dispenser         4           Paper         6           Sanitary Napkin Disposal         4           Dispensers, Hand Soap         4           Disposale Glove         5           Diverter         191-197, 202, 203           Doggie Station         5           Dog Waste Station         5           Doly         284           Doly         5           Blocker         6	, 266 , 137 , 223 , 246 , 235 , 235 , 235 , 235 , 236 , 236
Digital Thermostat         265           Dimmer         136           Dip Tube, Hot Water Tank         245           Direct Drive Motor         245           Dish Rinse Aid         33, 34           Dishwasher         3           Detergent         3           Drain Hose         4           Hook Up Kit         1           Install Kit         25-2           Dispenser         25-2           Diaper Disposal         4           Hand Cleaner         4           Paper         6           Sanitary Napkin Disposal         1           Disposable Glove         1           Disposal         1           Diverter         191-197, 202, 203           Doggie Station         2           Dog Waste Station         2           Doktor Doom         284           Dolor         Blocker           Chain         1	, 266 , 137 , 223 , 246 , 235 , 235 , 235 , 236 , 236 , 235 , 236 , 236
Digital Thermostat         265           Dimmer         136           Dip Tube, Hot Water Tank         245           Direct Drive Motor         245           Dish Rinse Aid         33, 34           Dish Rinse Aid         33, 34           Dishwasher         3           Detergent         3           Drain Hose         4           Hook Up Kit         4           Install Kit         25-2           Disperser         25-2           Dispenser         4           Paper         6           Sanitary Napkin Disposal         4           Disposaley         4           Disposaley         5           Disposal         5           Diverter         191-197, 202, 203           Doggie Station         5           Doggie Station         5           Doglot         5           Doktor Doom         284           Doly         6           Blocker         6           Chime Kit         6           Coser         6	, 266 , 137 , 223 , 246 , 235 , 235 , 235 , 235 , 236 , 8, 47 , 67 , 0-43 ,
Digital Thermostat         265           Dimmer         136           Dip Tube, Hot Water Tank         245           Direct Drive Motor         245           Dish Rinse Aid         33, 34           Dish Rinse Aid         33, 34           Dishwasher         3           Detergent         3           Drain Hose         4           Hook Up Kit         4           Install Kit         25-2           Disperser         25-2           Dispenser         4           Paper         6           Sanitary Napkin Disposal         4           Disposaley         4           Disposaley         5           Disposal         5           Diverter         191-197, 202, 203           Doggie Station         5           Doggie Station         5           Doglot         5           Doktor Doom         284           Doly         6           Blocker         6           Chime Kit         6           Coser         6	, 266 , 137 , 223 , 246 , 235 , 235 , 235 , 235 , 236 , 8, 47 , 67 , 0-43 ,
Digital Thermostat         265           Dimmer         136           Dip Tube, Hot Water Tank         245           Dish Rinse Aid         33, 34           Dish Rinse Aid         33, 34           Dish Rinse Aid         33, 34           Dishwasher         3           Detergent         3           Drain Hose         4           Hook Up Kit         4           Install Kit         25-2           Disperser         25-2           Dispenser         25-2           Dispenser         4           Paper         6           Sanitary Napkin Disposal         1           Disposal         1           Disposal         1           Disposal         1           Diverter         191-197, 202, 203           Doggie Station         1           Dog Waste Station         284           Doly         1           Door         284           Blocker         Chain           Closet Hardware         301	, 266 , 137 , 223 , 246 , 235 , 235 , 235 , 235 , 236 , 8, 47 . 67 , 0-44 , 9, 70 . 67 , 0-43 , 332 , 285 , 216 , 206 , 332 , 285 , 217 , 206 , 207 , 206 , 207 , 207 , 208 ,
Digital Thermostat         265           Dimmer         136           Dip Tube, Hot Water Tank         245           Direct Drive Motor         245           Dish Rinse Aid         33, 34           Dishwasher         3           Detergent         3           Drain Hose         4           Hook Up Kit         4           Install Kit         25-2           Disperser         25-2           Dispenser         6           Sanitary Napkin Disposal         4           Tampon Disposal         1           Disposale Glove         10           Disposal         1           Diverter         191-197, 202, 203           Doggie Station         284           Doly         284           Doly         284           Doly         284           Doly         284           Closer         Closer Hardware         301           Deadbolt         288, 296	, 266 , 137 , 223 , 246 , 235 , 235 , 235 , 235 , 235 , 236 , 236
Digital Thermostat         265           Dimmer         136           Dip Tube, Hot Water Tank         245           Direct Drive Motor         245           Dish Rinse Aid         33, 34           Dishwasher         3           Detergent         3           Drain Hose         4           Hook Up Kit         4           Install Kit         25-2           Disperser         20           Diaper Disposal         4           Hand Cleaner         4           Paper         6           Sanitary Napkin Disposal         2           Disposalle Glove         2           Disposal         2           Diverter         191-197, 202, 203           Doggie Station         2           Dog Waste Station         2           Dody         2           Dotor         2           Blocker         Chain           Chime Kit         Closet Hardware         301           Deadbolt         288, 296           Guard         288, 296	, 266 , 137 , 223 , 246 , 235 , 235 , 235 , 235 , 236 , 236 , 236 , 236 , 236 , 236 , 246 , 206 , 332 , 285 , 267 , 206 , 332 , 285 , 285
Digital Thermostat         265           Dimmer         136           Dip Tube, Hot Water Tank         245           Dish Rinse Aid         33, 34           Dish Rinse Aid         33, 34           Dish Rinse Aid         33, 34           Dishwasher         3           Detergent         3           Drain Hose         4           Hook Up Kit         1           Install Kit         25-2           Dispenser         25-2           Dispenser         4           Paper         6           Sanitary Napkin Disposal         4           Tampon Disposal         5           Dispensers, Hand Soap         4           Disposal         4           Disposal         5           Disposal         5           Disposal         5           Dog Waste Station         5           Dog Waste Station         5           Down         284           Dolly         5           Door         6           Chain         6           Chain         6           Chain         6           Chain         6	, 266 , 137 , 223 , 246 , 235 , 235 , 235 , 236 , 8, 47 , 0-44 , 9, 70 , 67 , 0-43 , 206 , 332 , 285 , 216 , 206 , 332 , 236 , 206 , 332 , 332 , 206 , 332 , 332 , 206 , 332 ,
Digital Thermostat         265           Dimmer         136           Dip Tube, Hot Water Tank         245           Dish Rinse Aid         33, 34           Dish Rinse Aid         33, 34           Dish Rinse Aid         33, 34           Dishwasher         3           Detergent         3           Drain Hose         4           Hook Up Kit         1           Install Kit         25-2           Dispenser         25-2           Dispenser         4           Paper         6           Sanitary Napkin Disposal         1           Tampon Disposal         1           Dispensers, Hand Soap         4           Disposal         1           Diverter         191-197, 202, 203           Doggie Station         1           Dog Waste Station         1           Dod Waste Station         284           Dolly         1           Door         284           Dolly         1           Door         284           Closer         Chain           Chime Kit         1           Closet Hardware         301           Deadbolt	, 266 , 137 , 223 , 246 , 235 , 235 , 235 , 235 , 235 , 235 , 236 , 235 , 235 , 236 , 24 , 206 , 332 , 285 , 267 , 206 , 332 , 287 , 293 , 287 , 293 ,
Digital Thermostat         265           Dimmer         136           Dip Tube, Hot Water Tank         245           Direct Drive Motor         245           Dish Rinse Aid         33, 34           Dish Rinse Aid         33, 34           Dishwasher         3           Detergent         3           Drain Hose         4           Hook Up Kit         4           Install Kit         25-2           Disperser         25-2           Dispenser         6           Daiper Disposal         4           Hand Cleaner         4           Paper         6           Sanitary Napkin Disposal         1           Disposable Glove         1           Disposal         1           Diverter         191-197, 202, 203           Doggie Station         1           Dogipot         1           Dod Waste Station         284           Dolly         1           Door         284           Blocker         2           Chain         2           Chime Kit         1           Closet Hardware         301           Deadbolt	, 266 , 137 , 223 , 246 , 235 , 235 , 235 , 235 , 236 , 236
Digital Thermostat         265           Dimmer         136           Dip Tube, Hot Water Tank         245           Dish Rinse Aid         33, 34           Dish Rinse Aid         33, 34           Dish Rinse Aid         33, 34           Dishwasher         3           Detergent         3           Drain Hose         4           Hook Up Kit         1           Install Kit         25-2           Dispenser         25-2           Dispenser         4           Paper         6           Sanitary Napkin Disposal         1           Tampon Disposal         1           Dispensers, Hand Soap         4           Disposal         1           Diverter         191-197, 202, 203           Doggie Station         1           Dog Waste Station         1           Dod Waste Station         284           Dolly         1           Door         284           Dolly         1           Door         284           Closer         Chain           Chime Kit         1           Closet Hardware         301           Deadbolt	, 266 , 137 , 223 , 246 , 235 , 235 , 235 , 236 , 236

Lever 288, 296	297
Lock 288, 296	
LOCK	230
Lock Defender	293
Lockset 288, 296	297
Numbers	301
0 '4	201
Security 291,	293
Sets, Taymor 288	296
Sliding Glass Parts	301
Siluliy Glass Falls	304
Sliding Screen Parts 305	-307
Spring 291,	308
Ston 201	200
Stop 291,	290
Strike 289, 298	308
Sweep	294
Thursday and the state of the s	204
Threshold	
Viewer	291
Weatherstripping	205
vveau iersu ippir ig	233
Wrap Arounds	293
Door Commercial Hardware 296-	300
Deadbolt	200
Deaubul	200
Doorbell	146
Drain Cleaners/Opener	48
Dunin Oleania a Conductor and 247 250	254
Drain Cleaning Equipment 347, 350,	, 337
Drawer Glide	313
Drawer Knob	330
DIGHTGI INION	JZJ
Drawer Pull	329
Drill	351
Dell Di	257
ערווו שונ	-33/
Drill Bit	-356
Dryer	
DI YEI	
Dyson	. 68
Floor	80
Hand	
Venting 237,	238
Dryer Duct Supplies 237,	238
Dryers, Clothes	221
Duct Tape	323
Dustbane Cleaning Product 18-29, 3:43, 45-5	200
Dustbane Cleaning Product 16-29, 3.	2-39,
43, 45-5	1, 53
Dustbane Vacuum 75	5 76
Duster	
Dust Mask	280
Duet Mon 60 6	
Dust Mop 60, 6	2, 63
Dust Pan	2, 63 . 60
Dust Pan	2, 63 . 60
Dust Pan	2, 63 . 60 . 68
Dust Pan	2,63 .60 .68
	2,63 .60 .68
Dust Pan	2,63 . 60 . 68 . 68 280
Dust Pan  Dyson Air Purifier  Dyson Hand Dryer  Ear Muffs  Ear Plugs	2, 63 . 60 . 68 . 68 . 280 . 280
Dust Pan  Dyson Air Purifier  Dyson Hand Dryer  Ear Muffs  Ear Plugs  Easy Link Couplers	2, 63 . 60 . 68 . 68 . 280 . 280 . 260
Dust Pan  Dyson Air Purifier  Dyson Hand Dryer  Ear Muffs  Ear Plugs  Easy Link Couplers	2, 63 . 60 . 68 . 68 . 280 . 280 . 260
Dust Pan	2, 63 . 60 . 68 . 68 . 280 . 280 . 260
Dust Pan	2, 63 . 60 . 68 . 68 . 280 . 280 . 32
Dust Pan	2, 63 . 60 . 68 . 68 . 280 . 280 . 32
Dust Pan	2, 63 . 60 . 68 . 68 . 280 . 280 . 32
Dust Pan	2, 63 . 60 . 68 . 68 . 280 . 280 . 32
Dust Pan	2, 63 . 60 . 68 . 68 . 280 . 260 . 32 . 134 . 132 . 139
Dust Pan	2, 63 . 60 . 68 . 68 . 280 . 260 . 32 . 134 . 132 . 139
Dust Pan  Dyson Air Purifier  Dyson Hand Dryer  Ear Muffs  Ear Plugs  Easy Link Couplers  Easy Off Oven Cleaner  Electrical  Box  Connector  Cover  133, 134, 138, Tape	2, 63 . 60 . 68 . 68 . 280 . 280 . 32 . 134 . 132 . 139 . 323
Dust Pan	2,63 . 60 . 68 . 68 . 280 . 280 . 260 . 32 . 134 . 132 . 139 . 323 . 133
Dust Pan	2, 63 . 60 . 68 . 68 . 280 . 280 . 260 . 32 . 134 . 132 . 133 . 245
Dust Pan	2,63 . 60 . 68 . 68 . 280 . 280 . 32 . 134 . 132 . 139 . 323 . 133 . 245 . 298
Dust Pan	2,63 . 60 . 68 . 68 . 280 . 280 . 32 . 134 . 132 . 139 . 323 . 133 . 245 . 298
Dust Pan  Dyson Air Purifier  Dyson Hand Dryer  Ear Muffs  Ear Plugs  Easy Link Couplers  Easy Off Oven Cleaner  Electrical  Box  Connector  Cover  133, 134, 138,  Tape  Tools  Electric Heater  Electric Strike  Electronic Faucet  182-185	2, 63 . 60 . 68 . 68 . 280 . 280 . 260 . 32 . 134 . 132 . 139 . 323 . 245 . 298 . 187
Dust Pan  Dyson Air Purifier  Dyson Hand Dryer  Ear Muffs  Ear Plugs  Easy Link Couplers  Easy Off Oven Cleaner  Electrical  Box  Connector  Cover  133, 134, 138,  Tape  Tools  Electric Heater  Electric Strike  Electronic Faucet  182,-185,  Electronic Flushmeter  209,	2, 63 . 60 . 68 . 68 . 280 . 280 . 260 . 32 . 134 . 139 . 323 . 133 . 245 . 298 . 187 . 210
Dust Pan  Dyson Air Purifier  Dyson Hand Dryer  Ear Muffs  Ear Plugs  Easy Link Couplers  Easy Off Oven Cleaner  Electrical  Box  Connector  Cover  133, 134, 138,  Tape  Tools  Electric Heater  Electric Strike  Electronic Faucet  Electronic Flushmeter  209  Elements, Hot Water Tank	2, 63 . 60 . 68 . 68 . 280 . 280 . 280 . 32 . 134 . 132 . 139 . 323 . 133 . 245 . 298 . 187 . 210 . 223
Dust Pan  Dyson Air Purifier  Dyson Hand Dryer  Ear Muffs  Ear Plugs  Easy Link Couplers  Easy Off Oven Cleaner  Electrical  Box  Connector  Cover  133, 134, 138,  Tape  Tools  Electric Heater  Electric Strike  Electronic Faucet  Electronic Flushmeter  209  Elements, Hot Water Tank	2, 63 . 60 . 68 . 68 . 280 . 280 . 280 . 32 . 134 . 132 . 139 . 323 . 133 . 245 . 298 . 187 . 210 . 223
Dust Pan	2, 63 . 60 . 68 . 68 . 280 . 280 . 260 . 32 . 134 . 132 . 139 . 225 . 298 . 187 . 210 . 223 . 232
Dust Pan  Dyson Air Purifier  Dyson Hand Dryer  Ear Muffs  Ear Plugs  Easy Link Couplers  Easy Off Oven Cleaner  Electrical  Box  Connector  Cover  133, 134, 138, Tape  Tools  Electric Heater  Electric Strike  Electronic Faucet  Elements, Hot Water Tank  Elements, Range  229, 231, Emco Faucet	2, 63 . 60 . 68 . 68 . 280 . 280 . 260 . 32 . 134 . 132 . 139 . 323 . 133 . 245 . 298 . 187 . 210 . 223 . 232 . 180
Dust Pan  Dyson Air Purifier  Dyson Hand Dryer  Ear Muffs  Ear Plugs  Easy Link Couplers  Easy Off Oven Cleaner  Electrical  Box  Connector  Cover  133, 134, 138, Tape  Tools  Electric Heater  Electric Strike  Electronic Faucet  Elements, Hot Water Tank  Elements, Range  229, 231, Emco Faucet	2, 63 . 60 . 68 . 68 . 280 . 280 . 260 . 32 . 134 . 132 . 139 . 323 . 133 . 245 . 298 . 187 . 210 . 223 . 232 . 180
Dust Pan  Dyson Air Purifier  Dyson Hand Dryer  Ear Muffs  Ear Plugs  Easy Link Couplers  Easy Off Oven Cleaner  Electrical  Box  Connector  Cover  133, 134, 138, Tape  Tools  Electric Heater  Electric Strike  Electronic Faucet  Electronic Flushmeter  Elements, Hot Water Tank  Elements, Range  229, 231, Emco Faucet  Emco Repair Part	2, 63 . 60 . 68 . 68 . 280 . 280 . 260 . 32 . 134 . 132 . 139 . 323 . 133 . 245 . 298 . 187 . 210 . 223 . 232 . 180
Dust Pan  Dyson Air Purifier  Dyson Air Purifier  Dyson Hand Dryer  Ear Muffs  Ear Plugs  Easy Link Couplers  Easy Off Oven Cleaner  Electrical  Box  Connector  Cover  133, 134, 138,  Tape  Tools  Electric Heater  Electric Strike  Electronic Faucet  Electronic Flushmeter  209, Elements, Hot Water Tank  Elements, Range  229, 231, Emco Faucet  Emco Repair Part  Emco Repair Part  Emergency	2, 63 . 60 . 68 . 68 . 280 . 280 . 32 . 134 . 132 . 139 . 323 . 133 . 245 . 298 . 187 . 210 . 223 . 180 . 194
Dust Pan  Dyson Air Purifier  Dyson Hand Dryer  Ear Muffs  Ear Plugs  Easy Link Couplers  Easy Off Oven Cleaner  Electrical  Box  Connector  Cover  133, 134, 138, Tape  Tools  Electric Heater  Electric Strike  Electronic Faucet  Electronic Flushmeter  Elements, Hot Water Tank  Elements, Range  229, 231, Emco Faucet  Emco Repair Part	2, 63 . 60 . 68 . 68 . 280 . 280 . 32 . 134 . 132 . 139 . 323 . 133 . 245 . 298 . 187 . 210 . 223 . 180 . 194
Dust Pan  Dyson Air Purifier  Dyson Hand Dryer  Ear Muffs  Ear Hugs  Easy Link Couplers  Easy Off Oven Cleaner  Electrical  Box  Connector  Cover  133, 134, 138,  Tape  Tools  Electric Heater  Electric Strike  Electronic Faucet  Electronic Flushmeter  209, Elements, Hot Water Tank  Elements, Range  229, 231,  Emco Faucet  Emco Repair Part  Emergency  Lamps	2, 63 . 60 . 68 . 68 . 280 . 220 . 32 . 134 . 139 . 323 . 133 . 245 . 298 . 187 . 210 . 223 . 232 . 180 . 194
Dust Pan  Dyson Air Purifier  Dyson Hand Dryer  Ear Muffs  Ear Plugs  Easy Link Couplers  Easy Off Oven Cleaner  Electrical  Box  Connector  Cover  133, 134, 138,  Tape  Tools  Electric Heater  Electric Strike  Electronic Faucet  Electronic Flushmeter  209  Elements, Hot Water Tank  Elements, Range  Emco Repair Part  Emco Repair Part  Emergency  Lamps  Lighting	2, 63 . 60 . 68 . 68 . 280 . 280 . 32 . 134 . 132 . 133 . 245 . 298 . 187 . 210 . 223 . 232 . 180 . 194 . 107 . 106
Dust Pan  Dyson Air Purifier  Dyson Hand Dryer  Ear Muffs  Ear Plugs  Easy Link Couplers  Easy Off Oven Cleaner  Electrical  Box  Connector  Cover  133, 134, 138, Tape  Tools  Electric Heater  Electric Strike  Electronic Faucet  Electronic Flushmeter  Elements, Hot Water Tank  Elements, Range  Elemon Repair Part  Emergency  Lighting  Lighting  Lighting  Lighting  Lighting  Ear Muffer  Lighting	2, 63 . 60 . 68 . 68 . 280 . 280 . 32 . 134 . 132 . 139 . 323 . 245 . 298 . 187 . 213 . 223 . 232 . 180 . 194 . 107 . 106 . 142
Dust Pan  Dyson Air Purifier  Dyson Air Purifier  Dyson Hand Dryer  Ear Muffs  Ear Plugs  Easy Link Couplers  Easy Off Oven Cleaner  Electrical  Box  Connector  Cover  133, 134, 138,  Tape  Tools  Electric Heater  Electric Strike  Electronic Faucet  Electronic Flushmeter  209, Elements, Hot Water Tank  Elements, Range  Elements, Range  Elements Range  Elements Part  Emco Faucet  Emco Faucet  Emco Repair Part  Emergency  Lamps  Lighting  Lighting  Lighting  Lighting Batteries  Remote Head	2, 63 . 60 . 68 . 68 280 280 260 . 32 134 132 133 245 298 187 210 223 232 180 194 106
Dust Pan  Dyson Air Purifier  Dyson Air Purifier  Dyson Hand Dryer  Ear Muffs  Ear Plugs  Easy Link Couplers  Easy Off Oven Cleaner  Electrical  Box  Connector  Cover  133, 134, 138,  Tape  Tools  Electric Heater  Electric Strike  Electronic Faucet  Electronic Flushmeter  209, Elements, Hot Water Tank  Elements, Range  Elements, Range  Elements Range  Elements Part  Emco Faucet  Emco Faucet  Emco Repair Part  Emergency  Lamps  Lighting  Lighting  Lighting  Lighting Batteries  Remote Head	2, 63 . 60 . 68 . 68 280 280 260 . 32 134 132 133 245 298 187 210 223 232 180 194 106
Dust Pan  Dyson Air Purifier  Dyson Air Purifier  Dyson Hand Dryer  Ear Muffs  Ear Plugs  Easy Link Couplers  Easy Off Oven Cleaner  Electrical  Box 133,  Connector  Cover 133, 134, 138,  Tape  Tools  Electric Heater  Electric Heater  Electronic Faucet 182, 185,  Electronic Flushmeter 209,  Elements, Hot Water Tank  Elements, Range 229, 231,  Emco Faucet  Emco Repair Part  Emergency  Lamps  Lighting  Lighting  Lighting  Lighting  Remote Head  Safety 277	2, 63 . 60 . 68 . 68 . 280 280 260 . 32 . 134 . 139 . 323 . 133 . 245 . 298 . 187 . 210 . 223 . 232 . 180 . 194 . 106 281
Dust Pan  Dyson Air Purifier  Dyson Air Purifier  Dyson Hand Dryer  Ear Muffs  Ear Plugs  Easy Link Couplers  Easy Off Oven Cleaner  Electrical  Box  Connector  Cover  133, 134, 138,  Tape  Tools  Electric Heater  Electric Strike  Electronic Faucet  Electronic Flushmeter  209, Elements, Hot Water Tank  Elements, Range  Elements, Range  Elements Range  Elements Part  Emco Faucet  Emco Faucet  Emco Repair Part  Emergency  Lamps  Lighting  Lighting  Lighting  Lighting Batteries  Remote Head	2, 63 . 60 . 68 . 68 . 280 280 260 . 32 . 134 . 139 . 323 . 133 . 245 . 298 . 187 . 210 . 223 . 232 . 180 . 194 . 106 281
Dust Pan  Dyson Air Purifier  Dyson Air Purifier  Dyson Hand Dryer  Ear Muffs  Ear Plugs  Easy Link Couplers  Easy Off Oven Cleaner  Electrical  Box  Connector  Cover  133, 134, 138,  Tape  Tools  Electric Heater  Electric Heater  Electronic Faucet  Electronic Flushmeter  209,  Elements, Hot Water Tank  Elements, Range  229, 231,  Emco Faucet  Emco Repair Part  Emergency  Lighting  Lighting  Lighting  Lighting  Lighting  Remote Head  Safety  277  Sign	2, 63 . 60 . 68 . 68 . 280 . 280 . 32 . 134 . 132 . 133 . 245 . 298 . 187 . 210 . 223 . 232 . 180 . 194 . 106 281 . 106
Dust Pan  Dyson Air Purifier  Dyson Hand Dryer  Ear Muffs  Ear Plugs  Easy Link Couplers  Easy Off Oven Cleaner  Electrical  Box  Connector  Cover  133, 134, 138,  Tape  Tools  Electric Heater  Electric Faucet  Electronic Flushmeter  Electronic Flushmeter  Elements, Range  Elements, Range  Elements, Range  Elements  Elements	2, 63 . 60 . 68 . 68 . 280 . 280 . 32 . 134 . 132 . 139 . 323 . 133 . 245 . 298 . 210 . 223 . 232 . 180 . 194 . 106 . 281 . 281 . 298 . 29
Dust Pan  Dyson Air Purifier  Dyson Hand Dryer  Ear Muffs  Ear Plugs  Easy Link Couplers  Easy Off Oven Cleaner  Electrical  Box  Connector  Cover  133, 134, 138,  Tape  Tools  Electric Heater  Electric Strike  Electronic Faucet  Electronic Flushmeter  209,  Elements, Hot Water Tank  Elements, Range  Emco Repair Part  Emergency  Lamps  Lighting	2, 63 . 60 . 68 . 68 . 280 . 280 . 32 . 134 . 132 . 139 . 323 . 133 . 245 . 298 . 187 . 210 . 21
Dust Pan  Dyson Air Purifier  Dyson Air Purifier  Dyson Hand Dryer  Ear Muffs  Ear Plugs  Easy Link Couplers  Easy Off Oven Cleaner  Electrical  Box	2, 63 . 60 . 68 . 68 . 280 . 280 . 32 . 134 . 132 . 139 . 323 . 133 . 245 . 245 . 245 . 245 . 210 . 223 . 232 . 180 . 194 . 106 281 . 106 281 . 106 281 . 106 281 . 106 281 . 106 281 . 106 281 . 106 281 . 106 281 . 106 281
Dust Pan  Dyson Air Purifier  Dyson Air Purifier  Dyson Hand Dryer  Ear Muffs  Ear Plugs  Easy Link Couplers  Easy Off Oven Cleaner  Electrical  Box	2, 63 . 60 . 68 . 68 . 280 . 280 . 32 . 134 . 132 . 139 . 323 . 133 . 245 . 245 . 245 . 245 . 210 . 223 . 232 . 180 . 194 . 106 281 . 106 281 . 106 281 . 106 281 . 106 281 . 106 281 . 106 281 . 106 281 . 106 281 . 106 281
Dust Pan  Dyson Air Purifier  Dyson Air Purifier  Dyson Hand Dryer  Ear Muffs  Ear Plugs  Easy Link Couplers  Easy Off Oven Cleaner  Electrical  Box  Connector  Cover  133, 134, 138,  Tape  Tools  Electric Heater  Electric Strike  Electronic Faucet  Electronic Flushmeter  209, Elements, Hot Water Tank  Elements, Range  229, 231,  Emco Faucet  Emco Repair Part  Emergency  Lamps  Lighting  Lighting  Lighting Batteries  Remote Head  Safety  277  Sign  Signs  End Cap, Fridge  Energizer Product  141,  Energy Efficient Lighting Fixture  87	2, 63 . 60 . 68 . 68 . 280 . 280 . 32 . 134 . 132 . 139 . 323 . 133 . 245 . 245 . 245 . 245 . 210 . 223 . 232 . 180 . 194 . 106 281 . 106 281 . 106 . 281 . 106 . 281 . 106 . 281 . 106 . 281 . 106 . 281 . 281
Dust Pan  Dyson Air Purifier  Dyson Hand Dryer  Ear Muffs  Ear Hugs  Easy Link Couplers  Easy Off Oven Cleaner  Electrical  Box  Connector  Cover  133, 134, 138,  Tape  Tools  Electric Heater  Electric Faucet  Electronic Flushmeter  Electronic Flushmeter  Elements, Range  Elements, Range  Elements, Range  Lighting  Lighting  Lighting  Lighting  Lighting  Lighting  Lighting  Sign  Sign  Sign  Sign  Sign  Energizer Product  Energy Efficient Lighting Fixture  87  Fintry Mat  Fintry Mat  Ear Purifier  Bar Wiffer  133, 134, 138, 133, 134, 138, 138, 139, 139, 139, 139, 139, 139, 139, 139	2, 63 . 60 . 68 . 68 . 280 280 280 260 . 32 133 133 245 298 187 210 223 232 2180 194 106 278 228 1194 106 278 228 1194 1194 1194 1194 1194 1194 1194 119
Dust Pan  Dyson Air Purifier  Dyson Hand Dryer  Ear Muffs  Ear Hugs  Easy Link Couplers  Easy Off Oven Cleaner  Electrical  Box  Connector  Cover  133, 134, 138,  Tape  Tools  Electric Heater  Electric Faucet  Electronic Flushmeter  Electronic Flushmeter  Elements, Range  Elements, Range  Elements, Range  Lighting  Lighting  Lighting  Lighting  Lighting  Lighting  Lighting  Sign  Sign  Sign  Sign  Sign  Energizer Product  Energy Efficient Lighting Fixture  87  Fintry Mat  Fintry Mat  Ear Purifier  Bar Wiffer  133, 134, 138, 133, 134, 138, 138, 139, 139, 139, 139, 139, 139, 139, 139	2, 63 . 60 . 68 . 68 . 280 280 280 260 . 32 133 133 245 298 187 210 223 232 2180 194 106 278 228 1194 106 278 228 1194 1194 1194 1194 1194 1194 1194 119
Dust Pan  Dyson Air Purifier  Dyson Air Purifier  Dyson Hand Dryer  Ear Muffs  Ear Muffs  Ear Hugs  Easy Link Couplers  Easy Link Couplers  Easy Off Oven Cleaner  Electrical  Box  Connector  Cover  133, 134, 138,  Tape  Tools  Electric Heater  Electric Strike  Electronic Flushmeter  209  Elements, Hot Water Tank  Elements, Range  229, 231,  Emco Repair Part  Emco Repair Part  Emco Repair Part  Emcore Head  Safety  Sign  Sign  Sign  Sign  End Cap, Fridge  Energizer Product  Energy Efficient Lighting Fixture  87  Entry Mat  Enviro. Friendly Chemical 18-33, 37, 3  Fintry Mat  Enviro. Friendly Chemical 18-33, 37, 3	2, 63 . 60 . 68 . 68 . 280 280 260 . 32 . 134 . 132 . 139 . 133 . 245 . 298 . 187 . 210 . 223 . 232 . 180 . 194 . 106 . 278 . 218 . 218
Dust Pan  Dyson Air Purifier  Dyson Hand Dryer  Ear Muffs  Ear Plugs  Easy Link Couplers  Easy Off Oven Cleaner  Electrical  Box  Connector  Cover  133, 134, 138,  Tape  Tools  Electric Heater  Electric Flucet  Electronic Faucet  Electronic Faucet  Electronic Flushmeter  Delements, Hot Water Tank  Elements, Range  Elements, Range  Lighting  Lig	2, 63 . 60 . 68 . 68 . 280 280 280 280 280 280 280 280 280 280
Dust Pan  Dyson Air Purifier  Dyson Hand Dryer  Ear Muffs  Ear Plugs  Easy Link Couplers  Easy Off Oven Cleaner  Electrical  Box  Connector  Cover  133, 134, 138,  Tape  Tools  Electric Heater  Electric Heater  Electric Strike  Electronic Faucet  Electronic Flushmeter  Delements, Hot Water Tank  Elements, Range  Elements, Range  Lighting  Light	2, 63 . 60 . 68 . 68 . 68 . 280 280 280 220 232 133 323 133 323 133 245 245 245 245 245 245 245 245 245 245
Dust Pan  Dyson Air Purifier  Dyson Hand Dryer  Ear Muffs  Ear Plugs  Easy Link Couplers  Easy Off Oven Cleaner  Electrical  Box  Connector  Cover  133, 134, 138,  Tape  Tools  Electric Heater  Electric Heater  Electric Strike  Electronic Faucet  Electronic Flushmeter  Delements, Hot Water Tank  Elements, Range  Elements, Range  Lighting  Light	2, 63 . 60 . 68 . 68 . 68 . 280 280 280 220 232 133 323 133 323 133 245 245 245 245 245 245 245 245 245 245
Dust Pan  Dyson Air Purifier  Dyson Hand Dryer  Ear Muffs  Ear Plugs  Easy Link Couplers  Easy Off Oven Cleaner  Electrical  Box  Connector  Cover  133, 134, 138,  Tape  Tools  Electric Heater  Electric Strike  Electronic Faucet  Electronic Flushmeter  Electronic Flushmeter  Elements, Hot Water Tank  Elements, Range  Elements, Range  Lighting  Lighting  Lighting  Lighting  Lighting  Lighting  Lighting  Lighting  Lighting  Energizer Product  Energy Efficient Lighting Fixture  87  Entry Mat  Enviro. Friendly Chemical  18-33, 37, 3  Epoxy  Erie Zone Valve  Exhaust Fan  239-241	2, 63 . 60 . 68 . 68 . 68 . 280 . 280 . 280 . 32 . 134 . 132 . 139 . 323 . 133 . 245 . 245 . 245 . 245 . 245 . 245 . 210 . 223 . 232 . 210 . 210 . 223 . 210 . 210
Dust Pan  Dyson Air Purifier  Dyson Hand Dryer  Ear Muffs  Ear Plugs  Easy Link Couplers  Easy Off Oven Cleaner  Electrical  Box  Connector  Cover  133, 134, 138,  Tape  Tools  Electric Heater  Electric Heater  Electric Strike  Electronic Faucet  Electronic Flushmeter  Delements, Hot Water Tank  Elements, Range  Elements, Range  Lighting  Light	2, 63 . 60 . 68 . 68 . 280 280 280 220 230 323 133 245 298 132 233 245 298 107 106 142 278 228 180 194 107 106 142 106 278 228 228 228 228 239 249 259 259 259 259 259 259 259 259 259 25

Expansion Tank	259
Extension Cord	140
Extension Pole 56	. 11
Extinguisher	27
Extractor	8
Tools	. QI
Eye Protection	270
Eye Wash	270
Cian	275
Sign	210
EZ Reacher	33
Facial TissueFan and Limit Controller	. 73
Fan and Limit Controller	249
Fan Coil/Blower Motor	24
Fan Control	249
Fans	
Bathroom 239	
Ceiling	. 86
Commercial	274
Floor	274
In Line	23
Oscillating	27/
Pedestal	27
Fantactik Classer	21.
Fantastik CleanerFASTDRAW	. <i>L</i>
Factoria:	. 0
Fastener	32
raucet 177-180, 182	-18
Bathroom 1/9	-18
Electronic 182	-187
Kitchen 177,178,188	,184
Faucet Install Kit	173
Faucet Install Kit 184, 186	-206
Faucet Parts. Uberhaus	200
Faucet Repair Part 189	-206
Faucet Tub/Shower	18
Febreze	5
Felt Pad	. J
Felt Slide	320
Comining Ungions	22.
Feminine HygieneFemox Boiler Treatment	. U
Fartilinar Connector	20.
Fertilizer SpreaderFiat Faucet Repair Part	331
riat raucet Repair Part	133
	~~
Filler	328
Filter	328
Filter Air268	328 269,
Filter Air268 Air Conditioner268	,269 ,269
Filter Air268 Air Conditioner268 Air Merv 8	,269 ,269 ,269
Filter Air	,269 ,269 ,269 ,269
Filter Air	,269 ,269 ,269 ,269 ,269
Filter  Air	,269 ,269 ,269 ,269 ,269 ,269
Filter  Air	326 ,269 ,269 ,269 ,269 ,269 ,269
Filter  Air	328 ,269 ,269 ,269 ,269 ,269 ,269
Filter  Air	326 ,269 269 269 269 269 269 269 269
Filter Air	326 ,269 ,269 ,269 ,269 ,269 ,269 ,269
Filter  Air	326 ,269 ,269 ,269 ,269 ,269 ,269 ,269 ,2
Filter  Air	326 ,269 ,269 ,269 ,269 ,269 ,269 ,269 ,2
Filter  Air	326 ,269 ,269 ,269 ,269 ,269 ,269 ,269 ,2
Filter  Air	326 ,266 ,266 ,266 ,266 ,266 ,266 ,266 ,
Filter  Air	326 ,266 ,266 ,266 ,266 ,266 ,266 ,266 ,
Filter  Air	326 ,265 ,265 ,265 ,265 ,265 ,265 ,265 ,2
Filter  Air	326 ,265 ,265 ,265 ,265 ,265 ,265 ,265 ,2
Filter  Air	326 ,269 ,269 ,269 ,269 ,269 ,269 ,269 ,2
Filter  Air	326 ,265 ,265 ,265 ,265 ,265 ,265 ,265 ,2
Filter  Air	326 ,269 ,269 ,269 ,269 ,269 ,269 ,269 ,2
Filter Air	326 ,266 266 266 266 266 266 266 266 266
Filter Air	326 ,269 ,269 ,269 ,269 ,269 ,269 ,269 ,2
Filter Air	326 ,269 ,269 ,269 ,269 ,269 ,269 ,269 ,2
Filter  Air	326 ,266 ,266 ,266 ,266 ,266 ,266 ,266 ,
Filter  Air	328 ,269 269 269 269 269 269 269 269
Filter Air	328 ,269 269 269 269 269 269 269 269
Filter         Air         268           Air Conditioner         268           Air Merv 8         268           Air Merv 10         32           Air Merv 11         32           Air Merv 13         32           Boiler         52           Fiberglass         52           Fridge         Wet           Furnace         268           Hammock         32           Humidifier         32           Poly Media         32           Throw-Away         32           Vacuum         32           Water         208           Water         208 <t< td=""><td>326 ,266 ,266 ,266 ,266 ,266 ,266 ,266 ,</td></t<>	326 ,266 ,266 ,266 ,266 ,266 ,266 ,266 ,
Filter Air	326 ,266 ,266 ,266 ,266 ,266 ,266 ,266 ,
Filter         Air         268           Air Conditioner         268           Air Merv 8         328           Air Merv 10         328           Air Merv 11         338           Air Merv 13         348           Boiler         548           Fiberglass         548           Fridge         648           Humidifier         648           Poly Media         648           Throw-Away         648           Vacuum         648           Water         648           Water         648           Water Cooler         648           Fire Alarm         143           Fire Alarm         143           Fire Extinguisher         648           Fire Safety Plan Box         648           Fires Aid Kit         648           Fitter, Light         649           Fittings         649	326 ,269 ,269 ,269 ,269 ,269 ,269 ,269 ,2
Filter         Air         268           Air Conditioner         268           Air Merv 8         328           Air Merv 10         33           Air Merv 13         34           Boiler         54           Fiberglass         54           Fridge         45           Furnace         268           Hammock         45           Humidifier         54           Poly Media         55           Throw-Away         55           Vacuum         56           Water         208           Water Cooler         57           Fire Falarm         143           Fire Alarm         143           Fire Alarm         143           Fire Safety Plan Box         57           Fire Safety Sign         57           First Aid Kit         57           Fittings         ABS           ABS         167	326 ,269 ,269 ,269 ,269 ,269 ,269 ,269 ,269 ,269 ,269 ,270 ,
Filter Air	326 ,266 ,266 ,266 ,266 ,266 ,266 ,266 ,
Filter         Air         268           Air Conditioner         268           Air Merv 8         268           Air Merv 10         32           Air Merv 11         33           Boiler         43           Fiberglass         44           Fridge         Wet           Furnace         268           Hammock         44           Humidifier         44           Poly Media         44           Throw-Away         44           Vacuum         44           Water Cooler         54           Fire Alarm         143, 144           Fire Alarm         143, 144           Fire Jace Cleaner         45           Fire Safety Plan Box         57           Fire Safety Sign         57           First Aid Kit         57           Fittings         48           ABS         167           Brass         170           Compression         172	326 ,266 ,266 ,266 ,266 ,266 ,266 ,266 ,
Filter         Air         268           Air Conditioner         268           Air Merv 8         268           Air Merv 10         32           Air Merv 11         33           Boiler         43           Fiberglass         44           Fridge         Wet           Furnace         268           Hammock         44           Humidifier         44           Poly Media         44           Throw-Away         44           Vacuum         44           Water Cooler         54           Fire Alarm         143, 144           Fire Alarm         143, 144           Fire Jace Cleaner         45           Fire Safety Plan Box         57           Fire Safety Sign         57           First Aid Kit         57           Fittings         48           ABS         167           Brass         170           Compression         172	326 ,266 ,266 ,266 ,266 ,266 ,266 ,266 ,
Filter         Air         268           Air Conditioner         268           Air Merv 8         268           Air Merv 10         328           Air Merv 11         328           Boiler         438           Fiberglass         438           Fridge         448           Furnace         268           Hammock         448           Humidifier         448           Poly Media         448           Throw-Away         448           Vacuum         448           Water Cooler         443           Fire Falarm         143           Fire Alarm         143           Fire Extinguisher         443           Fire Safety Plan Box         444           Fire Safety Plan Box         444           Fire Safety Plan Box         444           Fire Safety Sign         444           First Aid Kit         444           Fitter, Light         444           Fittings         448           ABS         167           Brass         170           Compression         172           Copper         172           Copper <td>326 ,266 ,266 ,266 ,266 ,266 ,266 ,266 ,</td>	326 ,266 ,266 ,266 ,266 ,266 ,266 ,266 ,
Filter         Air         268           Air Conditioner         268           Air Merv 8         268           Air Merv 10         3           Air Merv 13         3           Boiler         6           Fiberglass         7           Fridge         Wet           Furnace         268           Hammock         4           Humidifier         90 Media           Throw-Away         7           Vacuum         7           Water         208           Water Cooler         8           Fire Falarm         143, 144           Fire Alarm Pull Station         9           Fire Extinguisher         9           Fire Safety Plan Box         9           Fire Safety Plan Box         9           Fires Aid Kit         9           First Aid Kit         9           Fittings         167           Brass         170           Compression         172           Copper         172           Copper         174           Plumbing         167	326 ,266 ,266 ,266 ,266 ,266 ,266 ,266 ,
Filter Air	326 ,266 ,266 ,266 ,266 ,266 ,266 ,266 ,266 ,266 ,276 ,266 ,277 ,276 ,
Filter Air	326 ,266 ,266 ,266 ,266 ,266 ,266 ,266 ,
Filter Air	32(26),26(26),26(26),26(26),26(26),26(26),26(26),26(26),26(26),26(26),26(26),26(26),26(26),26(26),26(26),26(26),26(26),27(26),26(26),27(26),27(26),27(26),27(27),27
Filter Air	32(26),26(26),26(26),26(26),26(26),26(26),26(26),26(26),26(26),26(26),26(26),26(26),26(26),26(26),26(26),26(26),26(26),27(26),26(26),27(26),27(26),27(26),27(27),27

Flange Washer Flashlight	161
Flashlight Flexible Coupling	141, 351
Flexible Supply Line	173
Float, Pump 102, 103, 1	221
Floodlight 102, 103, 1	112, 126-128
Floor Absorbent	24
Care Cleaners	
Detergent	
Equipment 59, 60, 62-64, 7	6, 81, 83, 84
Fan	274
Finish	19, 20
Maintainer Mats	21 70
Мор	62-65
Pad	62-64, 81
Polishing Machines	
Polishing Pads	81
Register	270 61
ScraperSealer	19
Signs	66
Squeegee	61
Stripper	18
Floor Machine Flow Switch	80, 82-85 250
Fluorescent	ZJS
Compact	113-115
Lamp Holders	119
Lamps 1	118, 119, 121
Lamps, CFL 1	113, 114, 115
Lamps, Circline	119
Lamps, Linear	117,118 142 44 <i>4</i> 445
Lamps, T51	118 119
Lamps, T8	119, 121
Lamps. T9	119
Lamps, T12	121, 122
Lamps, U Shaped	121,122
Light Fixture	94 97 98
Light Fixture Light Fixtures Strips	94 97, 98 94. 97. 98
Strips Flushmeter	94, 97, 98 209-220
Strips Flushmeter Flushmeter Part	94, 97, 98 209-220 209-220
Strips Flushmeter Flushmeter Part Flush Valve, Toilet 154, 209-2	94, 97, 98 209-220 209-220 13, 216, 217
Strips Flushmeter Flushmeter Part Flush Valve, Toilet 154, 209-2	94, 97, 98 209-220 209-220 13, 216, 217 219, 220
Strips	94, 97, 98 209-220 209-220 13, 216, 217 219, 220 286
Strips	94, 97, 98 209-220 13, 216, 217 219, 220 286 327
Strips	94, 97, 98 209-220 13, 216, 217 219, 220 286 327
Strips	94, 97, 98 209-220 13, 216, 217 219, 220 286 327 295 188 38
Strips Flushmeter Flushmeter Part Flush Valve, Toilet 154, 209-2 Fly Trap Foam Sealant Foam Tape Food Service Faucet Foot Cream Foot Valves	94, 97, 98 209-220 13, 216, 217 219, 220 286 327 295 188 Website
Strips Flushmeter Flushmeter Part Flush Valve, Toilet 154, 209-2 Fly Trap Foam Sealant Foam Tape Food Service Faucet Foot Cream Foot Valves Fountain	94, 97, 98 209-220 209-220 13, 216, 217 219, 220 286 327 295 188 38 Website
Strips Flushmeter Flushmeter Part Flush Valve, Toilet 154, 209-2 Fly Trap Foam Sealant Foam Tape Food Service Faucet Foot Cream Foot Valves	94, 97, 98 209-220 209-220 13, 216, 217 219, 220 327 295 188 Website 207 208
Strips	94, 97, 98
Strips Flushmeter Flushmeter Part Flush Valve, Toilet 154, 209-2 Fly Trap Foam Sealant Foam Sealant Food Service Faucet Foot Cream Foot Valves Fountain Fountain Repair Fridge Fridge Parts	94, 97, 98 209-220 209-220 209-220 13, 216, 217 219, 220 286 327 295 388 Website 207 208 225 228
Strips Flushmeter Flushmeter Part	94, 97, 98 209-220 209-220 209-220 13, 216, 217 219, 220 327 295 38 Website 207 208 225 228
Strips Flushmeter Flushmeter Part	94, 97, 98 209-220 209-220 209-220 13, 216, 217 219, 220 286 327 295 286 387 Website 207 208 225 228 228
Strips Flushmeter Flushmeter Part Flush Valve, Toilet 154, 209-2 Fly Trap Foam Sealant Foam Sealant Food Service Faucet Foot Cream Foot Valves Fountain Fountain Repair Fridge Fridge Parts Furnace Belt Control Fan Motors	94, 97, 98 209-220 209-220 13, 216, 217 218, 229 286 327 295 188 Website 207 208 225 228 228 228 228 249 249
Strips Flushmeter Flushmeter Part	94, 97, 98 209-220 209-220 13, 216, 217 218, 2295 295 188 Website 207 208 208 208 208 208 208 208 208 225 228 249 249 248 248 248 248
Strips Flushmeter Flushmeter Part	94, 97, 98 209-220 209-220 13, 216, 217 219, 220 286 327 295 205 207 208 388 388 Website 207 208 225 228 249 246 268, 268 248 248, 249 246, 248 248, 249 246, 248 248, 249 246, 248 248, 249 248, 249
Strips Flushmeter Flushmeter Part Flush Valve, Toilet 154, 209-2 Fly Trap Foam Sealant Foam Sealant Food Service Faucet Foot Cream Foot Valves Fountain Fountain Repair Fridge Fridge Parts Fridge Parts Fridge Flushce Belt Control Fan Motors Fan Motors Fitters Ignitors Ignitors Parts 246, 2 Thermostats	94, 97, 98 209-220 209-220 209-220 13, 216, 217 219, 220 286 327 295 286 383 Website 207 208 225 228 249 244 246, 269 248, 269 248, 269 248, 269 248, 269 248, 269 248, 269 248, 269 248, 269 248, 269 248, 269 248, 269 248, 269 248, 265, 266
Strips Flushmeter Flushmeter Part Flush Valve, Toilet 154, 209-2 Fly Trap Foam Sealant Foam Sealant Foot Cream Foot Valves Fourtain Fountain Repair Fridge Fridge Parts Furnace Belt Control Fan Motors Fitters Ignitors Parts	94, 97, 98 209-220 209-220 209-220 13, 216, 217 219, 220 286 387 295 207 208 207 208 207 208 207 208 225 249 246 268, 269 248 2447, 248, 249 245, 249 338
Strips Flushmeter Flushmeter Part Flush Valve, Toilet 154, 209-2 Fly Trap Foam Sealant Foam Sealant Foot Cream Foot Cream Foot Valves Fourtain Fountain Repair Fridge Fridge Parts Furnace Belt Control Fan Motors Filters Ignitors Parts	94, 97, 98 209-220 209-220 209-220 13, 216, 217 219, 220 286 38 Website 207 208 208 208 208 208 208 208 249 249 249 249 249 248, 269 248, 269 248, 269 248, 269 268, 269 268, 269 268, 269 268, 269 268, 269 268, 269 268, 269 268, 269 268, 269 268, 269 268, 269 268, 269 268, 269 268, 269 268, 269 268, 269 268, 269 268, 269
Strips Flushmeter Flushmeter Part Flushvalve, Toilet 154, 209-2 Fly Trap Foam Sealant Food Service Faucet Foot Cream Foot Valves Fountain Repair Fridge Parts Fridge Parts Furnace Belt Control Fan Motors Filters Ignitors Parts 246, 2 Thermostats Furnace Furniture Polish Fruse Garbage Bags Garbage Bags Garbage Bag Stand	
Strips Flushmeter Flushmeter Part Flush Valve, Toilet 154, 209-2 Fly Trap Foam Sealant Foam Sealant Food Service Faucet Foot Cream Foot Valves Fountain Foruntain Repair Fridge Parts Fridge Parts Fridge Parts Fliters Ignitors Ignitors Parts 246, 2 Thermostats Furnace Furniture Polish Fuse Garbage Bags Stand Garbage Can	
Strips Flushmeter Flushmeter Part Flush Valve, Toilet 154, 209-2 Fly Trap Foam Sealant Foam Sealant Food Service Faucet Foot Cream Foot Valves Fountain Fountain Repair Fridge Fridge Parts Fridge Parts Fridge Far Motors Fan Motors Fan Motors Fan Motors Fan Motors Fiters Ignitors Ignitors Parts 246, 2 Thermostats Furnace Furniture Polish Fuse Garbage Bags Garbage Bags Garbage Bag Stand Garbage Can Galvanized	
Strips Flushmeter Flushmeter Part Flush Valve, Toilet 154, 209-2 Fly Trap Foam Sealant Foam Sealant Food Service Faucet Foot Cream Foot Valves Fountain Fountain Repair Fridge Fridge Parts Fridge Belt Control Fan Motors Fan Motors Fitters Ignitors Ignitors Parts 246, 2 Thermostats Furnace Fumiture Polish Fuse Garbage Bags Garbage Bag Stand Garbage Bag Stand Garbage Can Galvanized Lids	94, 97, 98 209-220 209-220 209-220 13, 216, 217 219, 220 286 327 295 286 38 Website 207 208 249 248, 269 248,
Strips Flushmeter Flushmeter Part Flush Valve, Toilet 154, 209-2 Fly Trap Foam Sealant Food Service Faucet Foot Cream Foot Valves Fountain Fountain Repair Fridge Pridge Parts Fridge Parts Fritters Ignitors Parts 246, 2 Thermostats Furnace Furniture Polish Fuse Garbage Bags Garbage Bag Stand Garbage Can Galvanized Lids Recycle	
Strips Flushmeter Flushmeter Part Flushvalve, Toilet 154, 209-2 Fly Trap Foam Sealant Food Service Faucet Foot Cream Foot Valves Fountain Fountain Repair Fridge Parts Fridge Parts Furnace Belt Control Fan Motors Filters Ignitors Parts 246, 2 Thermostats Furnace Furniture Polish Fruse Garbage Bags Garbage Bags Garbage Bag Stand Galvanized Lids Recycle Recycle Rubbermaid	
Strips Flushmeter Flushmeter Part Flush Valve, Toilet 154, 209-2 Fly Trap Foam Sealant Foam Sealant Food Service Faucet Foot Cream Foot Valves Fountain Fountain Repair Fridge Fridge Parts Fridge Parts Lontrol Fan Motors Fitters Ignitors Ignitors Parts 1246, 2 Thermostats Furnace Fumiture Polish Fuse Garbage Bags Garbage Bags Garbage Bag Stand Garbage Can Galvanized Lids Recycle Rubbermaid Garbage Can Caddy Bag Garbage Can Dolly	
Strips Flushmeter Flushmeter Part Flush Valve, Toilet 154, 209-2 Fly Trap Foam Sealant Foam Sealant Food Service Faucet Foot Cream Foot Valves Fountain Fountain Repair Fridge Parts Fridge Parts Frumace Belt Control Fan Motors Fitters Ignitors Parts	
Strips Flushmeter Flushmeter Part. Flush Valve, Toilet 154, 209-2 Fly Trap Foam Sealant Food Service Faucet Foot Valves Foot Valves Fountain Fountain Repair Fridge Fridge Parts Frumace Belt Control Fan Motors Fitters Ignitors Parts 246, 2 Thermostats Frumace Furniture Polish Fuse Garbage Bags Stand Garbage Bag Stand Garbage Can Galvanized Lids Recycle Rubbermaid Garbage Can Caddy Bag Garbage Can Caddy Bag Garbage Can Dolly Garbage Can Caddy Bag Garbage Can Dolly Garbare Care Product	
Strips Flushmeter Flushmeter Part. Flushwater Part. Flush Valve, Toilet 154, 209-2 Fly Trap Foam Sealant. Food Service Faucet Foot Cream. Foot Valves Fountain Fountain Repair Fridge Parts Fridge Parts Fridge Parts Fridge Parts Furnace Belt Control Fan Motors Filters Ignitors Parts 246, 2 Themostats Furnace Fumiture Polish Fruse Garbage Bags Garbage Bags Garbage Bags Garbage Can Galvanized Lids Recycle Rubbermaid Garburator Garburator Garburator Garbage Can Caddy Bag Garbage Can Dolly Garburator Garden Care Product	
Strips Flushmeter Flushmeter Part. Flush Valve, Toilet 154, 209-2 Fly Trap Foam Sealant Food Service Faucet Foot Valves Foot Valves Fountain Fountain Repair Fridge Fridge Parts Frumace Belt Control Fan Motors Fitters Ignitors Parts 246, 2 Thermostats Frumace Furniture Polish Fuse Garbage Bags Stand Garbage Bag Stand Garbage Can Galvanized Lids Recycle Rubbermaid Garbage Can Caddy Bag Garbage Can Caddy Bag Garbage Can Dolly Garbage Can Caddy Bag Garbage Can Dolly Garbare Care Product	

Gas Valve
Gate Hardware 330
Gauge, Pressure
Gauge, Temperature
General Purpose Cleaner 24-31
General Wire Snake 347
Germicidal 26
GFCI (GFI) 135
Glass Cleaner 37
Glasses, Safety
Glass, Fixture
Glass Sliding Door Hardware
Globe, Outdoor Fixture
Globe, Poly 104
Gloves
Disposable 55
Latex 55
Rubber 55
Winter 283
Work 282
Glue
Glue Remover
Glycol
GNN Fan
Goof Off
Goo Gone
Gorilla
Adhesive322
Glue 321
Silicone326
Tape
Graffiti Remover
Graphite
Grease, Faucet 324
Grease Monkey Glove 55
Grease TrapsWebsite
Greenwald Coin Chute
Grout
Grout Brush 56
O+ Ol 4C 47
Grout Cleaner 46, 47
Grout Tool
Grout Tool.     354       Gum Remover     36       Hacksaw     346, 350       Halogen     128       Lamps     123       Lamps, Mini     123       Lamps, MR16     124, 125       Lamps, Par     128
Grout Tool.     354       Gum Remover     36       36 Hacksaw     346, 350       Halogen     128       Lamps, Mini     123       Lamps, MR16     124, 125       Lamps, Par     128       Hammer     344
Grout Tool.     354       Gum Remover     36       Hacksaw     346, 350       Halogen     128       Lamps     123       Lamps, Mini     123       Lamps, MR16     124, 125       Lamps, Par     128       Hammer     344       Hand     344
Grout Tool.     354       Gum Remover     36       Hacksaw     346, 350       Halogen     128       Lamps     123       Lamps, Mini     123       Lamps, MR16     124, 125       Lamps, Par     128       Hammer     344       Hand     Carts     14-17
Grout Tool.     354       Gum Remover     36       Hacksaw     346, 350       Halogen     128       Lamps     128       Lamps, Mini     123       Lamps, MR16     124, 125       Lamps, Par     128       Hammer     344       Hand     344
Grout Tool.     354       Gum Remover     36       Hacksaw     346, 350       Halogen     128       Lamps     123       Lamps, Mini     123       Lamps, Par     124, 125       Lamps, Par     128       Hammer     344       Hand     344       Catas     14-17       Cleaner     39-44       Cloths     58, 72, 73       Dryers     68
Grout Tool.     354       Gum Remover     36       Hacksaw     346, 350       Halogen     128       Lamps.     123       Lamps, Mini.     123       Lamps, Par     124, 125       Lamps, Par     128       Hammer     344       Hand     Carts     14-17       Cleaner     39-44       Cloths     58, 72, 73       Dryers     68       Sanitizers     27, 28, 44
Grout Tool.     354       Gum Remover     36       Hacksaw     346, 350       Halogen     128       Lamps     123       Lamps, Mini     123       Lamps, Par     128       Hammer     344       Hand     344       Carts     14-17       Cleaner     39-44       Cloths     58, 72, 73       Dryers     68       Sanitizers     27, 28, 44       Shower     165, 166
Grout Tool.     354       Gum Remover.     36       Hacksaw.     346, 350       Halogen     128       Lamps.     123       Lamps, Mini.     123       Lamps, Par.     128       Hammer.     344       Hand     Carts.     14-17       Cleaner.     39-44       Cloths.     58, 72, 73       Dryers.     68       Sanitizers.     27, 28, 44       Shower.     165, 166       Soap.     39-43
Grout Tool.         354           Gum Remover         36           Hacksaw         346, 350           Halogen         128           Lamps         123           Lamps, MR16         124, 125           Lamps, Par         128           Hammer         344           Hand         2           Carts         14-17           Cleaner         39-44           Cloths         58, 72, 73           Dryers         68           Sanitizers         27, 28, 44           Shower         165, 166           Soap         39-43           Soap Dispensers         40, 43
Grout Tool.         354           Gum Remover.         36           Hacksaw         346, 350           Halogen         128           Lamps.         123           Lamps, MR16         124, 125           Lamps, Par         128           Hammer         344           Hand         Carts         14-17           Cleaner         39-44           Cloths         58, 72, 73           Dryers         68           Sanitizers         27, 28, 44           Shower         165, 166           Soap         39-43           Soap Dispensers         40, 43           Soap Refills         41, 42
Grout Tool.         354           Gum Remover         36           Hacksaw         346, 350           Halogen         128           Lamps         123           Lamps, Mini         123           Lamps, Par         128           Hammer         344           Hammer         344           Carts         14-17           Cleaner         39-44           Cloths         58, 72, 73           Dryers         68           Sanitizers         27, 28, 44           Shower         165, 166           Soap         39-43           Soap Dispensers         40, 43           Soap Refills         41, 42           Towel Dispensers         69           Towels         72, 73
Grout Tool.         354           Gum Remover.         36           Hacksaw.         346, 350           Halogen         128           Lamps.         123           Lamps, MR16.         124, 125           Lamps, Par.         128           Hammer.         344           Hand         Carts.         14-17           Cleaner.         39-44           Cloths.         58, 72, 73           Dryers.         68           Sanitizers.         27, 28, 44           Shower.         165, 166           Soap.         39-43           Soap Dispensers.         40, 43           Soap Refills.         41, 42           Towel Dispensers.         69           Towels.         72, 73           Wipe.         27, 28, 38
Grout Tool.         354           Gum Remover.         36           36, 350           Halogen         128           Lamps.         123           Lamps, MR16.         124, 125           Lamps, Par         128           Hammer         344           Hand         2           Carts         14-17           Cleaner         39-44           Cloths         58, 72, 73           Dryers         68           Sanitizers         27, 28, 44           Shower         165, 166           Soap         39-43           Soap Dispensers         40, 43           Soap Refills         41, 42           Towel Dispensers         69           Towels         72, 73           Wipe         27, 28, 38           Handle Acrylic         192, 198
Grout Tool.         354           Gum Remover         36           Hacksaw         346, 350           Halogen         128           Lamps         123           Lamps, Mini.         123           Lamps, MR16.         124, 125           Lamps, Par         128           Hammer         344           Hand         Carts           Carts         14-17           Cleaner         39-44           Cloths         58, 72, 73           Dryers         68           Sanitizers         27, 28, 44           Shower         165, 166           Soap         39-43           Soap Dispensers         40, 43           Soap Refills         41, 42           Towel Dispensers         69           Towels         72, 73           Wipe         27, 28, 38           Handle Acrylic         192, 194, 195, 198           Handle Faucet         192, 194, 195, 198
Grout Tool.         354           Gum Remover.         36           Hacksaw         346, 350           Halogen         128           Lamps.         123           Lamps, MR16         124, 125           Lamps, Par         128           Hammer         344           Hand         14-17           Cleaner         39-44           Cloths         58, 72, 73           Dryers         68           Sanitizers         27, 28, 44           Shower         165, 166           Soap         39-43           Soap Dispensers         40, 43           Soap Refills         41, 42           Towel Dispensers         69           Towels         72, 73           Wipe         27, 28, 38           Handle Acrylic         192, 194, 195, 198           Handle Faucet         192, 194, 195, 198           Handle Lever         198, 200
Grout Tool.         354           Gum Remover.         36           36, 350           Halogen         128           Lamps.         123           Lamps, Mini.         123           Lamps, MR16.         124, 125           Lamps, Par.         128           Hammer.         344           Hand         Carts.           Carts.         14-17           Cleaner.         39-44           Cloths.         58, 72, 73           Dryers.         68           Sanitizers.         27, 28, 44           Shower.         165, 166           Soap.         39-43           Soap Dispensers.         40, 43           Soap Refills.         41, 42           Towel Dispensers.         69           Towels.         72, 73           Wipe.         27, 28, 38           Handle Acrylic.         192, 194, 195, 198           Handle Puller.         198, 200           Handle S         194, 195, 198           Handle S         194, 195, 198
Grout Tool.         354           Gum Remover.         36           36 Hacksaw         346, 350           Halogen         128           Lamps         123           Lamps, Mini.         123           Lamps, MR16.         124, 125           Lamps, Par         128           Hammer         344           Hand         Carts           Carts         14-17           Cleaner         39-44           Cloths         58, 72, 73           Dryers         68           Sanitizers         27, 28, 44           Shower         165, 166           Soap         39-43           Soap Dispensers         40, 43           Soap Refills         41, 42           Towel Dispensers         69           Towels         72, 73           Wipe         27, 28, 38           Handle Acrylic         192, 194, 195, 198           Handle Faucet         192, 194, 195, 198           Handle Puller         198, 200           Handles         Broom         61
Grout Tool.         354           Gum Remover.         36           Hacksaw         346, 350           Halogen         128           Lamps.         123           Lamps, Mini.         123           Lamps, MR16.         124, 125           Lamps, Par         128           Hammer         344           Hand         Carts           Carts         14-17           Cleaner         39-44           Cloths         58, 72, 73           Dryers         68           Sanitizers         27, 28, 44           Shower         165, 166           Soap         39-43           Soap Dispensers         40, 43           Soap Refills         41, 42           Towel Dispensers         69           Towels         72, 73           Wipe         27, 28, 38           Handle Acrylic         192, 194, 195, 198           Handle Puller         198, 200           Handle Puller         345           Handles         Broom         61           Commercial Door         297
Grout Tool.         354           Gum Remover.         36           Hacksaw         346, 350           Halogen         128           Lamps.         123           Lamps, MR16         124, 125           Lamps, Par         128           Hammer         344           Hand         2carts           Carts         14-17           Cleaner         39-44           Cloths         58, 72, 73           Dryers         68           Sanitizers         27, 28, 44           Shower         165, 166           Soap         39-43           Soap Dispensers         40, 43           Soap Dispensers         40, 43           Soap Refills         41, 42           Towel Dispensers         69           Towels         72, 73           Wipe         27, 28, 38           Handle Acrylic         192, 194, 195, 198           Handle Faucet         192, 194, 195, 198           Handle Puller         345           Handles         Broom         61           Commercial Door         297           Cupboard         329
Grout Tool.         354           Gum Remover         36           Hacksaw         346, 350           Halogen         128           Lamps         123           Lamps, Mini         123           Lamps, MR16         124, 125           Lamps, Par         128           Hammer         344           Hand         Carts         14-17           Cleaner         39-44           Cloths         58, 72, 73           Dryers         68           Sanitizers         27, 28, 44           Shower         165, 166           Soap         39-43           Soap Dispensers         40, 43           Soap Refills         41, 42           Towel Dispensers         69           Towel Dispensers         69           Towel Dispensers         69           Towel Dispensers         192, 193           Handle Acrylic         192, 194           Handle Faucet         192, 194           Handle Lever         198, 200           Handle Puller         345           Handles         Broom         61           Commercial Door         297           Cupboard
Grout Tool.         354           Gum Remover         36           36         346, 350           Halogen         128           Lamps         123           Lamps, Mini         123           Lamps, MR16         124, 125           Lamps, Par         128           Hammer         344           Hand         Carts           Carts         14-17           Cleaner         39-44           Cloths         58, 72, 73           Dryers         68           Sanitizers         27, 28, 44           Shower         165, 166           Soap         39-43           Soap Dispensers         40, 43           Soap Refills         41, 42           Towel Dispensers         69           Towels         72, 73           Wipe         27, 28, 38           Handle Acrylic         192, 194, 195, 198           Handle Faucet         192, 194, 195, 198           Handle Puller         345           Handles         Broom         61           Commercial Door         297           Cupboard         329           Drawer         329
Grout Tool
Grout Tool.         354           Gum Remover         36           36         346, 350           Halogen         128           Lamps         123           Lamps, MR16         124, 125           Lamps, Par         128           Hammer         344           Hand         2carts           Carts         14-17           Cleaner         39-44           Cloths         58, 72, 73           Dryers         68           Sanitizers         27, 28, 44           Shower         165, 166           Soap         39-43           Soap Dispensers         40, 43           Soap Dispensers         40, 43           Soap Refills         41, 42           Towel Dispensers         69           Towels         72, 73           Wipe         27, 28, 38           Handle Acrylic         192, 194, 195, 198           Handle Faucet         192, 194, 195, 198           Handle Puller         345           Handles         Broom         61           Commercial Door         297           Cupboard         329           Drawer         329
Grout Tool.         354           Gum Remover         36           Hacksaw         346, 350           Halogen         128           Lamps         123           Lamps, MR16         124, 125           Lamps, Par         128           Hammer         344           Hand         20           Carts         14-17           Cleaner         39-44           Cloths         58, 72, 73           Dryers         68           Sanittzers         27, 28, 44           Shower         165, 166           Soap         39-43           Soap Dispensers         40, 43           Soap Refills         41, 42           Towel Dispensers         69           Towels         72, 73           Wipe         27, 28, 38           Handle Acrylic         192, 194, 195, 198           Handle Faucet         192, 194, 195, 198           Handle Puller         345           Handles         Broom         61           Commercial Door         297           Cupboard         329           Drawer         329           Faucet         181, 190-198, 201-204
Grout Tool.         354           Gum Remover.         36           Hacksaw.         346, 350           Halogen         128           Lamps.         123           Lamps, Mini.         123           Lamps, MR16.         124, 125           Lamps, Par.         128           Hammer.         344           Hand         Carts.         14-17           Cleaner.         39-44           Cloths.         58, 72, 73           Dryers.         68           Sanitizers.         27, 28, 44           Shower.         165, 166           Soap.         39-43           Soap Dispensers.         40, 43           Soap Refills.         41, 42           Towel Dispensers.         69           Towel Dispensers.         69           Towel Dispensers.         72, 73           Wipe.         27, 28, 38           Handle Acrylic.         192, 194, 195, 198           Handle Faucet.         192, 194, 195, 198           Handle Puller.         345           Handles.         Broom.         61           Commercial Door.         297           Cupboard.         329
Grout Tool.         354           Gum Remover         36           Hacksaw         346, 350           Halogen         128           Lamps         123           Lamps, MR16         124, 125           Lamps, Par         128           Hammer         344           Hand         20           Carts         14-17           Cleaner         39-44           Cloths         58, 72, 73           Dryers         68           Sanittzers         27, 28, 44           Shower         165, 166           Soap         39-43           Soap Dispensers         40, 43           Soap Refills         41, 42           Towel Dispensers         69           Towels         72, 73           Wipe         27, 28, 38           Handle Acrylic         192, 194, 195, 198           Handle Faucet         192, 194, 195, 198           Handle Puller         345           Handles         Broom         61           Commercial Door         297           Cupboard         329           Drawer         329           Faucet         181, 190-198, 201-204

Handle Tub/Shower 198	203
Handrail Bracket	310
Hard Hat	280
Hasp	
Headlight	
Hearing Protection Heated Jacket	280
Heater 245	340 372
Heat Gun245	
Heating & Air Conditioning 230-243	272
Heating Controls	266
Hedge Trimmers 335	349
H.I.D	
	117
Fixture 102	
Lamp 129	, 130
High Pressure Sodium Fixture 102	, 103
High Pressure Sodium Lamp 129, Hinge Door 292, 299, 318	130
Hole Saw 292, 299, 310	355
Honeywell	
Air Vents	258
Filters 269	271
Furnace Parts 248	-250
Humidifiers	271
Pneumatic	253
Thermostats 253, 265	266
Zone Valves, Electric	
Hoodies	
Hose Bibb 168	
Hose Clamps	169
Hose, Dishwasher	235
Hose Dryer	
Hose, Flex 172, 173, 234	235
Hose Kit, Pump	221
Hose Reels	
Hose Repair	333
Hoses, Garden	
Hose, Shower 165	, 166
Hose, Washer	234
Hospeco Odor Control Product	234 . 51
Hospeco Odor Control Product Hot Water Tank	234 . 51 223
Hospeco Odor Control ProductHot Water TankHot Water Tank Element	234 . 51 223 223
Hospeco Odor Control Product	234 . 51 223 223 223
Hospeco Odor Control Product	234 . 51 223 223 223 223
Hospeco Odor Control Product	234 . 51 223 223 223 223 4-17 301
Hospeco Odor Control Product	234 . 51 223 223 223 223 4-17 301 271
Hospeco Odor Control Product	234 . 51 223 223 223 223 4-17 301 271 . 276
Hospeco Odor Control Product	234 . 51 223 223 223 223 4-17 301 271 276 -266
Hospeco Odor Control Product	234 . 51 223 223 223 223 4-17 301 276 -266 255
Hospeco Odor Control Product	234 . 51 223 223 223 223 4-17 301 271 276 -266 255 311
Hospeco Odor Control Product	234 . 51 . 223 . 223 . 223 . 223 . 4-17 . 301 . 276 266 . 255 . 311 . 337
Hospeco Odor Control Product	234 . 51 . 223 . 223 . 223 . 223 . 4-17 . 301 . 276 . 266 . 255 . 311 . 337 . 336
Hospeco Odor Control Product	234 - 51 223 223 223 4-17 301 276 -266 255 311 337 , 336 336
Hospeco Odor Control Product	234 51 223 223 223 4-17 301 276 -266 255 311 337 336 249
Hospeco Odor Control Product	234 . 51 223 223 223 223 4-17 301 271 -276 -266 255 311 337 336 249 248 . 67
Hospeco Odor Control Product	234 . 51 223 223 223 223 4-17 301 271 -276 -266 255 311 337 336 249 248 . 67
Hospeco Odor Control Product	234 . 51 223 223 223 223 4-17 301 271 -266 255 311 337 336 249 248 . 67 353 238
Hospeco Odor Control Product	234 . 51 223 223 223 4-17 301 271 . 276 -266 255 311 337 , 336 249 248 . 67 353 238 , 285
Hospeco Odor Control Product	234 . 51 223 223 223 223 4-17 301 271 , 276 255 311 337 , 336 249 248 . 67 353 238 , 285 353
Hospeco Odor Control Product	234 . 51 223 223 223 4-17 301 276 -266 255 311 337 336 249 248 . 67 353 238 ,285 353 344
Hospeco Odor Control Product	234 . 51 223 223 223 223 4-17 301 271 -266 255 311 337 ,336 249 248 . 67 353 238 ,285 353 344 173
Hospeco Odor Control Product	234 . 51 223 223 223 223 4-17 301 276 -266 255 311 337 ,336 248 248 248 ,67 353 285 353 344 173 146
Hospeco Odor Control Product	234 . 51 223 223 223 223 4-17 301 276 -266 255 311 337 ,336 248 248 248 ,67 353 285 353 344 173 146 287
Hospeco Odor Control Product	234 . 51 223 223 223 223 4-17 301 . 276 -266 255 311 337 , 336 249 248 . 67 353 238 , 285 353 344 146 287 348
Hospeco Odor Control Product	234 . 51 223 223 223 223 4-17 301 , 276 -266 -265 311 337 , 336 249 248 , 67 353 238 , 285 353 344 1146 287 348 195
Hospeco Odor Control Product	234 . 51 223 223 223 223 2417 301 276 -266 255 311 337 336 249 248 353 238 353 344 173 146 255 353 344 173 146 353 364 373 374 375 375 375 375 375 375 375 375 375 375
Hospeco Odor Control Product	234 . 51 223 223 223 2417 276 266 255 311 336 249 248 . 67 353 238 285 334 173 146 287 348 195 58 1169
Hospeco Odor Control Product	234 . 51 223 223 223 2417 276 266 255 311 336 249 248 . 67 353 238 285 334 173 146 287 348 195 58 4-17 169 287
Hospeco Odor Control Product	234 . 51 223 223 223 223 223 4-17 301 276 -266 -266 249 248 . 353 238 249 248 . 353 344 173 248 195 . 58 4-17 348 195 351 287 351
Hospeco Odor Control Product	234 . 51 223 223 223 4-17 301 271 276 266 255 311 337 336 249 248 . 67 353 238 285 353 344 173 146 287 369 287 369 287 369 379 389 389 389 389 389 389 389 389 389 38
Hospeco Odor Control Product	234 . 51 223 223 223 4-17 301 271 276 266 255 311 337 336 249 248 . 67 353 238 285 353 344 173 146 287 368 4-17 169 287 351 351 351 351 351 351 351 351 351 351
Hospeco Odor Control Product	234 - 51 223 223 223 2417 301 -266 255 311 337 336 249 248 - 67 353 344 173 348 195 - 58 - 58 195 - 58 195 - 58 - 78 - 78
Hospeco Odor Control Product	234 - 51 223 223 223 223 4-17 301 -266 255 311 337 336 249 248 - 67 353 344 173 354 195 - 58 4-17 351 354 352 353 354 354 358 358 359 351 351 351 351 351 351 351 351 351 351
Hospeco Odor Control Product	234 - 51 223 223 223 223 2417 301 -266 255 311 337 336 249 248 - 67 353 344 173 146 257 353 344 173 146 158 169 178 178 188 188 188 188 188 188
Hospeco Odor Control Product	234 . 51 223 223 223 4-17 301 271 -266 255 311 337 336 249 248 . 67 353 344 173 146 287 354 195 354 195 354 354 287 354 354 287 354 354 354 354 354 354 354 354 354 354

Keying	
Pin	289
Tool Kit	
Tool	289
Key Keeper	290
Kickplate	293
Kilz 143	144 338
Kimberly Clark Wiper	. 58
Kindred Kitchen Sink	159
Kitchen	
Sink Drain 160 Sink Faucets 177, 178	-162 400
Sink Repair 160	, 100 -162
Sinks	159
Sink Stoppers	162
KleenexSee Facial Tis	SSUE
KMC Volume Controller /Parts Knife Blades	254
Knives	341
Knob, Door 288	296
Knobs, Cabinet	329
Knobs, Diverter	193
Knobsets	, 290 101
Krylon	338
Kohler Repair Part 151-153 KrylonLadder	331
Lamp Shades	. 89
Lamp Socket	105
Lanyard	20 I
Latex GloveLaundry Detergent	. 35
Laundry Sink	159
Lavatory Faucet 179	-187
Lawn and Gardening	335
Lawn Care	346
L.E.D. Emergency Lamp	. 107
L.E.D. Fixture 87-99, 101-103	. 106
L.E.D. Grid Troffer L.E.D. Lamps (bulbs) 107-109, 114, 120	. 99
L.E.D. Lamps (bulbs) 107-109, 114, 120	104
L.E.D. Lamps (bulbs) 107-109, 114, 120 Lense	), 13 , 105 , 328
Lepage	, 105 , 328 , 344
Lense	, 105 , 328 , 344 , 297
Lense     104       Lepage     320-322, 327       Level     288, 296       Lever Handle     288, 296	, 105 , 328 , 344 , 297 , 192
Lense 104 Lepage 320-322, 327 Level 288, 296 Lever Handle Lid. Garbage	, 105 , 328 , 344 , 297 , 192 8. 9
Lense       104         Lepage       320-322, 327         Level       288, 296         Lever Handle       Lid, Garbage         Light Bulbs       See B         Light Fixture       87-90, 92-104	, 105 , 328 , 344 , 297 , 192 8, 9 ulbs
Lense       104         Lepage       320-322, 327         Level       288, 296         Lever Handle       Lid, Garbage         Light Bulbs       See B         Light Fixture       87-90, 92-104	, 105 , 328 , 344 , 297 , 192 8, 9 ulbs
Lense         104           Lepage         320-322, 327           Level         288, 296           Lever Handle         Lid, Garbage           Light Bulbs         See B           Light Fixture         87-90, 92-104           Light Switch         135, 136           Lime Remover         34, 45-47	, 105 , 328 , 344 , 297 , 192 , 106 , 138 , 263
Lense         104           Lepage         320-322, 327           Level         288, 296           Lever Handle         Lid, Garbage           Light Bulbs         See B           Light Fixture         87-90, 92-104           Light Switch         135, 136           Lime Remover         34, 45-47           Line Stripping Paint         34-47	, 105 , 328 , 344 , 297 , 192 , 106 , 138 , 263
Lense 104 Lepage 320-322, 327 Level 288, 296 Lever Handle Lid, Garbage Light Bulbs See B Light Fixture 87-90, 92-104 Light Switch 135, 136 Lime Remover 34, 45-47 Lip Balm	, 105 , 328 , 344 , 297 , 192 8, 9 ulbs , 106 , 138 , 263 , 338
Lense         104           Lepage         320-322, 327           Level         288, 296           Lever Handle         Lid, Garbage           Light Bulbs         See B           Light Fixture         87-90, 92-104           Light Switch         135, 136           Lime Remover         34, 45-47           Line Stripping Paint         Lip Balm           Litter Picker         60           Litter Scoop         60	, 105 , 328 , 344 , 297 , 192 , 8, 9 , 138 , 138 , 335 , 335 , 335
Lense         104           Lepage         320-322, 327           Level         288, 296           Lever Handle         Lid, Garbage           Light Bulbs         See B           Light Fixture         87-90, 92-104           Light Switch         135, 136           Lime Remover         34, 45-47           Line Stripping Paint         Lip Balm           Litter Picker         60           Litter Scoop         Little Giant Pump           Little Giant Pump         221	, 105 , 328 , 344 , 297 , 192 , 8, 9 , 106 , 138 , 335 , 335 , 335 , 335
Lense         104           Lepage         320-322, 327           Level         288, 296           Lever Handle         Lid, Garbage           Light Bulbs         See B           Light Fixture         87-90, 92-104           Light Switch         135, 136           Lime Remover         34, 45-47           Line Stripping Paint         Lip Balm           Litter Picker         60           Litter Scoop         Little Giant Pump         221           Lock, Mailbox         221	, 105, 328, 344, 297, 192, 193, 193, 193, 193, 193, 193, 193, 193
Lense         104           Lepage         320-322, 327           Level         288, 296           Lever Handle         Lid, Garbage           Light Bulbs         See B           Light Fixture         87-90, 92-104           Light Switch         135, 136           Lime Remover         34, 45-47           Line Stripping Paint         Lip Balm           Litter Picker         60           Litter Giant Pump         221           Lock, Mailbox         288, 296           Lock Window         308	, 105, 328, 344, 297, 192, 192, 192, 192, 193, 193, 193, 193, 193, 193, 193, 193
Lense         104           Lepage         320-322, 327           Level         288, 296           Lever Handle         Lid, Garbage           Light Bulbs         See B           Light Fixture         87-90, 92-104           Light Switch         135, 136           Lime Remover         34, 45-47           Line Stripping Paint         Lip Balm           Litter Picker         60           Litter Giant Pump         221           Lock, Mailbox         288, 296           Lock Window         308	, 105, 328, 344, 297, 192, 192, 192, 192, 193, 193, 193, 193, 193, 193, 193, 193
Lense         104           Lepage         320-322, 327           Level         Lever           Lever Handle         Lid, Garbage           Light Bulbs         See B           Light Fixture         87-90, 92-104           Light Switch         135, 136           Lime Remover         34, 45-47           Line Stripping Paint         Lip Balm           Litter Picker         60           Litter Scoop         Little Giant Pump         221           Lock, Mailbox         Lock, Mailbox           Lock, Window         308           Lock, Window         308           Loctite         Lopper	, 105, 328, 344, 297, 192, 8, 9, 106, 138, 106, 138, 138, 138, 138, 138, 138, 138, 138
Lense         104           Lepage         320-322, 327           Level         288, 296           Lever Handle         Lid, Garbage           Light Bulbs         See B           Light Fixture         87-90, 92-104           Light Switch         135, 136           Lime Remover         34, 45-47           Line Stripping Paint         Lip Balm           Litter Picker         60           Litter Scoop         Little Giant Pump         221           Lock, Mailbox         288, 296           Lock, Window         308           Loctite         Loopper           Lubricant         324	, 105, 328, 344, 297, 192, 8, 9, 106, 106, 138, 263, 386, 222, 312, 297, 309, 321, 335, 325, 325, 325, 325, 325, 325, 325
Lense         104           Lepage         320-322, 327           Level         288, 296           Lever Handle         Lid, Garbage           Light Bulbs         See B           Light Fixture         87-90, 92-104           Light Switch         135, 136           Lime Remover         34, 45-47           Line Stripping Paint         Lip Balm           Litter Picker         60           Litter Scoop         Little Giant Pump         221           Lock, Mailbox         Lock, Mindow         308           Lockite         Lopper         Lopper           Lubricant         324	, 105, 328, 324, 297, 192, 106, 138, 263, 335, 335, 327, 309, 325, 259, 259
Lense         104           Lepage         320-322, 327           Level         288, 296           Lever Handle         Lid, Garbage           Light Bulbs         See B           Light Fixture         87-90, 92-104           Light Switch         135, 136           Lime Remover         34, 45-47           Line Stripping Paint         Lip Balm           Litter Picker         60           Litter Scoop         Litte Giant Pump         221           Lock, Mailbox         288, 296           Lock, Window         308           Loctite         308           Loctite         20per           Lubricant         324           LW.C.O. Switch         24, 2           Lysol Toilet Bowl Cleaner         24, 2	, 105, 324, 327, 192, 193, 193, 193, 193, 193, 193, 193, 193
Lense         104           Lepage         320-322, 327           Level         288, 296           Lever Handle         Lid, Garbage           Light Bulbs         See B           Light Fixture         87-90, 92-104           Light Switch         135, 136           Lime Remover         34, 45-47           Line Stripping Paint         Lip Balm           Litter Picker         60           Litter Scoop         Litter Giant Pump         221           Lock, Mailbox         20           Lock, Window         308           Lockite         308           Loctite         20per           Lubricant         324           LWC.O. Switch         24, 2           Lysol Cleaner         24, 2           Lysol Wipe         290	, 105, 328, 329, 192, 193, 193, 193, 193, 193, 193, 193, 193
Lense         104           Lepage         320-322, 327           Level         288, 296           Lever Handle         288, 296           Light Bulbs         See B           Light Fixture         87-90, 92-104           Light Switch         135, 136           Lime Remover         34, 45-47           Line Stripping Paint         Lip Balm           Litter Picker         60           Litter Scoop         Little Giant Pump           Lock, Mailbox         20           Lock, Mindlow         308           Loctite         Lopper           Lubricant         324           LW.C.O. Switch         Lysol Cleaner           Lysol Toilet Bowl Cleaner         24, 2           Lysol Wipe         Machine Pads	, 105, 328, 329, 329, 100, 100, 100, 100, 100, 100, 100, 10
Lense         104           Lepage         320-322, 327           Level         288, 296           Lever Handle         288, 296           Light Bulbs         See B           Light Fixture         87-90, 92-104           Light Switch         135, 136           Lime Remover         34, 45-47           Line Stripping Paint         Lip Balm           Litter Picker         60           Litter Scoop         Little Giant Pump           Lock, Mailbox         221           Lock, Mailbox         308           Lockiets         288, 296           Lock, Window         308           Loctite         100           Lopper         100           Lubricant         324           LW.C.O. Switch         124, 2           Lysol Toilet Bowl Cleaner         24, 2           Lysol Wipe         Machine Pads           Magnetic Tray         100	, 105, 328, 344, 297, 192, 193, 193, 194, 195, 196, 196, 196, 196, 196, 196, 196, 196
Lense 104 Lepage 320-322, 327 Level 288, 296 Lever Handle 216, Garbage 216, See B Light Fixture 87-90, 92-104 Light Switch 135, 136 Lime Remover 34, 45-47 Line Stripping Paint 216 Litter Picker 60 Litter Scoop 217 Litter Giant Pump 221 Lock, Mailbox 288, 296 Lock, Window 308 Loctite 290, Window 308 Loctite 290, See B Light Fixture 87-90, 92-104 Light Switch 135, 136 Lime Remover 34, 45-47 Line Stripping Paint 221 Lip Balm 221 Lock, Mailbox 241 Lock, Mailbox 248, 296 Lock, Window 308 Loctite 24, 2 Lysol Cleaner 24, 2 Lysol Toilet Bowl Cleaner 24, 2 Lysol Toilet Bowl Cleaner 24, 2 Lysol Vipe Machine Pads 324 Magnetic Tray Maid O Mist Mailbox 327 Mailbox 320 Magnetic Tray Mailbox 320 Mailbox 320 Magnetic Tray Mailbox 320 Mailbox 320 Magnetic Tray Mailbox 320 Magnet	, 105, 328, 329, 105, 105, 328, 329, 106, 106, 106, 106, 106, 106, 106, 106
Lense 104 Lepage 320-322, 327 Level 288, 296 Lever 288, 296 Lever Handle 216, Garbage 216, Garba	, 105, 328, 328, 329, 100, 100, 100, 100, 100, 100, 100, 10
Lense 104 Lepage 320-322, 327 Level 288, 296 Lever Handle 216, Garbage 216, See B Light Bulbs See B Light Fixture 87-90, 92-104 Light Switch 135, 136 Lime Remover 34, 45-47 Line Stripping Paint 216 Light Scoop 217 Litter Picker 60 Litter Scoop 221 Lock, Mailbox 221 Lock, Mailbox 308 Locksets 288, 296 Lock, Window 308 Loctite 26, Window 308 Loctite 26, Lopper 224 LW.C.O. Switch 25, Switch 25, Switch 26, Switch 26, Switch 26, Switch 26, Switch 27, Switch 27, Switch 27, Switch 27, Switch 28, S	, 105, 328, 328, 329, 100, 328, 328, 328, 338, 329, 329, 329, 329, 329, 329, 329, 329
Lense 104 Lepage 320-322, 327 Level 288, 296 Lever Handle 216, Garbage 216, See B Light Bulbs See B Light Fixture 87-90, 92-104 Light Switch 135, 136 Lime Remover 34, 45-47 Line Stripping Paint 216 Liter Picker 60 Litter Picker 60 Litter Picker 30 Litter Picker 30 Lock, Mailbox 308 Locksets 288, 296 Lock, Window 308 Loctite 308 Loctite 328, 296 Lock, Window 308 Loctite 228, 296 Lock Window 308 Loctite 24, 2 Lysol Toilet Bowl Cleaner 24, 2 Lysol Toilet Bowl Cleaner 24, 2 Lysol Vipe Machine Pads 328 Magnetic Tray 329 Mailbox Mailbox 100 Mailb	, 105, 328, 324, 297, 192, 193, 193, 193, 193, 193, 193, 193, 193
Lense 104 Lepage 320-322, 327 Level 288, 296 Lever Handle 216, Garbage 216, Mailbox Door Locks Mailbox Residential Mailbox Residential Mailbox Residential Mailbox Residential Mailbox Coornmercial Mailbox Residential Mailbox Residential 243, 221 Lense Stripping Paint 221 Line Stripping Paint 221 Line Stripping Paint 221 Lock, Mailbox 221 Lock, Mailbox 221 Lock, Mindow 308 Loctite 288, 296 Lock, Window 308 Loctite 24, 2 Lysol Toilet Bowl Cleaner 24, 2 Lysol Wipe Machine Pads Magnetic Tray Maid O Mist Mailbox Commercial Mailbox Commercial Mailbox Residential Make Up Fan Coil Motor 245 Male Up Fan Coil Motor 245 Make Up Fan Coil Motor 245 Make Up Fan Coil Motor 245	, 105, 328, 324, 297, 192, 193, 193, 193, 193, 193, 193, 193, 193
Lense	, 105, 328, 324, 297, 108, 328, 328, 325, 325, 331, 331, 331, 342, 346, 346, 346, 346, 346, 346, 346, 346
Lense	, 105, 328, 344, 297, 192, 193, 193, 193, 193, 193, 193, 193, 193
Lense	, 105, 328, 324, 297, 192, 108, 328, 328, 328, 328, 328, 328, 328, 32
Lense	, 105, 328, 324, 297, 192, 108, 328, 328, 328, 328, 328, 328, 328, 32
Lense	, 105, 326, 326, 327, 192, 105, 326, 326, 326, 336, 336, 336, 336, 336

Metal Cleaner Metal Halide Fixture 102,	. 3
Wetal Halide Fixture	10.
Weter Δmnerage	35
Metal Halide Lamp Meter, Amperage Meter, Voltage	35
Microtiber Bucket	. 6.
Microfiber Cloth3	4, 58
Microfiber Mitt	. 5
Microfiber Mop 6	2-6
Microwave	221 -251
Milwaukee Tools 348 350	-35
Mircom Intercom Station	140
Mircom Smoke DetectorsWeb	osite
Mirror Mirror Clip	314
Mirror ClipWeb Mirrored DoorsWeb	314
WillTored Doorsver Miyet Pensir Part	)SIU 104
Mixet Repair Part 172, 182-184, 186,	187
Module. Furnace	249
Module, Furnace177-181,	184
Moen Flushvalve Moen Repair Part 155, 181, 184, 197-	216
Moen Repair Part 155, 181, 184, 197-	199
Moen Toilet Part	.21(
	15
Mop Bucket 63, 64, 63	5. 64
Floor 62, 63, 64, 63	5, 66
Frame	. 60
Handles 61, 62, 63	3, 64
Head 61, 62, 65	3, 6
Kits (Vileda)6	3, 64
Microfiber 62	2, 6
MotoSink	. Öl
Sink Faucets 182-184,	189
Sponge	. 64
Wall	. 5
Yacht	. 64
Motion Sensor 102,	138
Motor	00
Boiler 260, Condenser	26
Direct Drive	24
Fan Coil	240
Furnace	240
Pump 260,	26
Range Hood	233
Unit Heaters	240
Zone Valve	
Motor Belt Motorola Radio	14
Motor Pulley	249
Motors	
Bathroom Fan 239	
Condenser	24
FireplaceWeb	osite
Mouse Trap	
	201 1 2
Mr. Clean Cleaner2  Mr. Clean Fraser	1, 27
wr. Clean Cleaner2 Mr. Clean Eraser Naokin	1, 27
Mr. Clean Eraser Napkin Napkin Dispenser	1, 27 . 57 . 73 . 69
Mr. Clean Eraser Napkin Napkin Dispenser Napkin Disposal	1, 27 . 57 . 73 . 69
Mr. Clean Eraser Napkin Napkin Dispenser Napkin Disposal Niagara Toilet Part	1, 27 . 57 . 73 . 69 . 65
Mr. Clean Eraser Napkin	1, 27 . 57 . 69 . 65 . 150 osite
Mr. Clean Eraser Napkin Dispenser Napkin Dispenser Napkin Disposal	1, 27 . 57 . 69 . 69 . 150 osite
Mr. Clean Eraser	1, 27 . 5; . 6; . 15; . 5; . 5;
Mr. Clean Eraser	1, 27 . 5; . 6; . 15; . 5; . 5;
Mr. Clean Eraser	1, 27 . 7; . 6; . 6; . 15; . 5; . 35; . 17; . 5;
Mr. Clean Eraser	1, 27 . 57 . 69 . 69 . 150 . 50 . 323 . 323 . 323 . 323 . 323 . 323
Mr. Clean Eraser	1, 27 . 57 . 67 . 69 . 150 . 55 . 350 . 350 . 350 . 350 . 350
Mr. Clean Eraser	1, 27 . 57 . 69 . 69 . 150 . 55 . 35 . 35 . 30 . 35 . 30 . 35 . 30 . 35
Mr. Clean Eraser	1, 27 . 5 . 7 . 6 . 6 . 15 . 5 . 35 . 35
Mr. Clean Eraser	1, 27 . 57 . 73 . 69 . 69 . 150 . 53 . 170 . 53 . 35 . 3
Mr. Clean Eraser	1, 27 . 57 . 69 . 69 . 150 . 50 . 350 . 350
Mr. Clean Eraser	1, 27 . 57 . 69 . 150 . 53 . 35 . 170 . 35 . 35 . 37 . 38 . 210 . 34 . 34 . 38
Mr. Clean Eraser	1, 27 . 55 . 75 . 65 . 156 . 55 . 325 . 37 . 38 . 38 . 216 . 34 . 34
Mr. Clean Eraser	1, 27 . 55 . 75 . 65 . 156 . 55 . 325 . 37 . 38 . 38 . 216 . 34 . 34
Mr. Clean Eraser	1, 27 . 5 . 7 . 6 . 6 . 15 . 5 . 35 . 17 . 35 . 13 . 35 . 21 . 21 . 34 . 33 . 33 . 33

Power Equipment 349
Wall Fixtures 101-103
Window Cleaners 37
Oven 226
Oven Cleaner 32
Pad Lock 330
Pads, Floor 81
Paint 338
Brush 339
Remover 325
Roller 339, 340
Tray 339
Painters Tape 323
Panasonic Fan 239
Panels 99
Paper 71-73
Paper Dispenser 69, 70
Paper, Toilet
Paper Towel 58, 72, 73
Paper Towel Dispensers 69
Parking Lot Stripping Paint
Part Box 344
Partition Hardware 318, 319
Pedestal Fans 274
Peerless Faucet 177-180
Pest Control 284-286
Pet Station
Pex Fittings 171, 172
Phone 146
Phone Jack 139
Photocell 101-103, 145
Photoelectric Smoke Alarm 143, 144
Pine Cleaner 27, 29
Pine Sol 27
Pins (Lock) 289
Pipe Cutter 345, 350
Pipe Joint Compound 320
Pipe Wrench 344
Pivot 299
PL Adhesive 322
Pleated Air Filter 269
Pledge 38
Plier 343
Pliers 343, 344
Plug-lns
Plug Plate 134, 135, 138, 139
Plumbers Putty 320
Plumbing Parts
American Standard 147, 151, 152, 154
Aquadis 189
Aqua Dynamic (B&K) 189
Belanger (Cuthbert) 190
Bradley 190
Chicago Faucets 189
Crane 152, 200, 201, 212
Cuthbert 190
Delany
Delta 163, 165, 181, 191, 192, 210, 211
Emco
Encore 194, 195
Fiat
Galtmaster 195, 196
Jameco
Kohler 151, 152, 156, 195
Mixet
Moen
Mueller 196
Mueller
Mueller
Mueller
Mueller.     196       Powers     200, 201, 212       PowersCrane     200, 201       Price Pfister     202       Sloan     147, 204, 213-215
Mueller.     196       Powers.     200, 201, 212       PowersCrane.     200, 201       Price Pfister.     202       Sloan.     147, 204, 213-215       Sterling.     203
Mueller.     196       Powers     200, 201, 212       PowersCrane     200, 201       Price Pfister     202       Sloan.     147, 204, 213-215       Sterling.     203       Symmons     203
Mueller
Mueller
Mueller
Mueller.     196       Powers.     200, 201, 212       PowersCrane.     200, 201       Price Pfister     202       Sloan.     147, 204, 213-215       Sterling.     203       Symmons     203       Tempress     206       Toto     153, 154, 157, 186, 205       T&S Brass.     188, 204       Uberhaus     206
Mueller.     196       Powers.     200, 201, 212       PowersCrane.     200, 201       Price Pfister     202       Sloan.     147, 204, 213-215       Sterling.     203       Symmons     203       Tempress     206       Toto.     153, 154, 157, 186, 205       T&S Brass.     188, 204       Uberhaus     206       Valley.     206
Mueller.     196       Powers     200, 201, 212       Powers Crane     200, 201       Price Pfister     202       Sloan.     147, 204, 213-215       Sterling.     203       Symmons     203       Toto     153, 154, 157, 186, 205       T&S Brass     188, 204       Uberhaus     206       Valley     206       Wallaceburg     206
Mueller.     196       Powers.     200, 201, 212       PowersCrane.     200, 201       Price Pfister     202       Sloan.     147, 204, 213-215       Sterling.     203       Symmons     203       Tempress     206       Toto.     153, 154, 157, 186, 205       T&S Brass.     188, 204       Uberhaus     206       Valley.     206

Plumbing Tools 345-347, 350
Plunger 48, 345
Pneumatic Parts 250-254
Pneumatic Thermostat 250-253
Pneumatic Valve
Pneumatic Valves 252
Pop Up 160, 162, 164
Portable Air Conditioners
Pot Light
Powder Ant & Insect 285
Powers/Crane Repair Parts 152, 212
Powers/Crane Repair Parts
Powers Repair Parts 200, 201, 212
Pre Rinse Spray 188
Pressure Gauge 264
Pressure Plumber 48, 345
Pressure Regulator 262, 263
Pressure/Relief Valve 262, 263
Pressure Switch 250
Price Pfister Repair Part 202
Propane
Proportioning System 53
ProTeam 75
Proximity Faucet 182-185, 187
Pruning Tool
Pry Bar 344
P Trap 161. 169
Pulleys, Motor 249
Pulls, Cabinet 329
Pulls, Handle 329
Pull Station
Pump
Armstrong 261
Bell & Gossett 260
Boiler 260, 261
Circulating 260, 261
Little Giant 221, 222
Portable 221, 222
Sump
TacoWebsite
Vacuum
Pump Accessories
Pullib Accessories ZZ 1. ZZZ
Pump Float 221
Pump Float
Pump Float       221         Pump Part       260, 261         Purell Hand Sanitizer       28, 44         Purifier       68
Pump Float       221         Pump Part       260, 261         Purell Hand Sanitizer       28, 44         Purifier       68
Pump Float       221         Pump Part       260, 261         Purell Hand Sanitizer       28, 44         Purifier       68         Push Fit Fittings       172
Pump Float       221         Pump Part       260, 261         Purell Hand Sanitizer       28, 44         Purifier       68         Push Fit Fittings       172         Putty Knife       339
Pump Float       221         Pump Part       260, 261         Purell Hand Sanitizer       28, 44         Purifier       68         Push Fit Fittings       172         Putty Knife       339         PVC Cement       320
Pump Float       221         Pump Part       260, 261         Purell Hand Sanitizer       28, 44         Purifier       68         Push Fit Fittings       172         Putty Knife       339         PVC Cement       320         R414B       276
Pump Float       221         Pump Part       260, 261         Purell Hand Sanitizer       28, 44         Purifier       68         Push Fit Fittings       172         Putty Knife       339         PVC Cement       320
Pump Float       221         Pump Part       260, 261         Purell Hand Sanitizer       28, 44         Purifier       68         Push Fit Fittings       172         Putty Knife       339         PVC Cement       320         R414B       276         R422C       276
Pump Float     221       Pump Part     260, 261       Purell Hand Sanitizer     28, 44       Purifier     68       Push Fit Fittings     172       Putty Knife     339       PVC Cement     320       R414B     276       R42CC     276       Rack, Bike     332       Radiator Valve     258       Radio     146
Pump Float     221       Pump Part     260, 261       Purell Hand Sanitizer     28, 44       Purifier     68       Push Fit Fittings     172       Putty Knife     339       PVC Cement     320       R414B     276       R42CC     276       Rack, Bike     332       Radiator Valve     258       Radio     146
Pump Float     221       Pump Part     260, 261       Purell Hand Sanitizer     28, 44       Purifier     68       Push Fit Fittings     172       Putty Knife     339       PVC Cement     320       R414B     276       R422C     276       Rack, Bike     332       Radiator Valve     258
Pump Float     221       Pump Part     260, 261       Purell Hand Sanitizer     28, 44       Purifier     68       Push Fit Fittings     172       Putty Knife     339       PVC Cement     320       R414B     276       R422C     276       Rack, Bike     332       Radiator Valve     258       Radioo     146       Radios, Two Way     146
Pump Float
Pump Float
Pump Float         221           Pump Part         260, 261           Purell Hand Sanitizer         28, 44           Purifier         68           Push Fit Fittings         172           Putty Knife         339           PVC Cement         320           R414B         276           R422C         276           Rack, Bike         332           Radiator Valve         258           Radios, Two Way         146           Radios, Two Way         146           Rag         34,58           Rake         335
Pump Float.         221           Pump Part         260, 261           Purell Hand Sanitizer         28, 44           Purifier         68           Push Fit Fittings         172           Putty Knife         339           PVC Cement         320           R414B         276           R422C         276           Rack, Bike         332           Radiator Valve         258           Radio         146           Radios, Two Way         146           Rag         34,58           Rake         335           Range         226           Bowls & Rings         230
Pump Float         221           Pump Part         260, 261           Purell Hand Sanitizer         28, 44           Purifier         68           Push Fit Fittings         172           Putty Knife         339           PVC Cement         320           R414B         276           R422C         276           Rack, Bike         332           Radiator Valve         258           Radios, Two Way         146           Rag         34, 58           Rake         335           Range         226           Bowls & Rings         230           Hood, Motor         233           Hoods, Broan         233           Hoods, Filters         233
Pump Float.         221           Pump Part         260, 261           Purell Hand Sanitizer         28, 44           Purifier         68           Push Fit Fittings         172           Putty Knife         339           PVC Cement         320           R414B         276           R422C         276           Rack, Bike         332           Radiator Valve         258           Radio         146           Rag         34, 58           Rake         335           Range         226           Bowls & Rings         230           Hood, Motor         233           Hoods, Broan         23           Hoods, Filters         233           Parts         292,323
Pump Float.         221           Pump Part         260, 261           Purell Hand Sanitizer         28, 44           Purifier         68           Push Fit Fittings         172           Putty Knife         339           PVC Cement         320           R414B         276           R422C         276           Rack, Bike         332           Radiator Valve         258           Radio         146           Rag         34, 58           Rake         335           Range         226           Bowls & Rings         230           Hood, Motor         233           Hoods, Broan         23           Hoods, Filters         233           Parts         292,323
Pump Float.         221           Pump Part         260, 261           Purell Hand Sanitizer         28, 44           Purifier         68           Push Fit Fittings         172           Putty Knife         339           PVC Cement         320           R414B         276           R422C         276           Rack, Bike         332           Radiator Valve         258           Radio         146           Radios, Two Way         146           Rag         34, 58           Rake         335           Range         226           Bowls & Rings         230           Hood, Motor         233           Hoods, Broan         233           Hoods, Filters         233           Parts         229-232           Surface Element         229
Pump Float         221           Pump Part         260, 261           Purell Hand Sanitizer         28, 44           Purifier         68           Push Fit Fittings         172           Putty Knife         339           PVC Cement         320           R414B         276           Rack, Bike         332           Rack, Bike         332           Radior Valve         258           Radio         146           Radios, Two Way         146           Rag         34, 58           Range         26           Bowls & Rings         230           Hood, Motor         233           Hoods, Broan         233           Hoods, Broan         233           Parts         229-232           Surface Element         229           Ratchet Wrench         345           Reacher         335
Pump Float         221           Pump Part         260, 261           Purell Hand Sanitizer         28, 44           Purifier         68           Push Fit Fittings         172           Putty Knife         339           PVC Cement         320           R414B         276           Rack, Bike         332           Rack, Bike         332           Radior Valve         258           Radio         146           Radios, Two Way         146           Rag         34, 58           Range         26           Bowls & Rings         230           Hood, Motor         233           Hoods, Broan         233           Hoods, Broan         233           Parts         229-232           Surface Element         229           Ratchet Wrench         345           Reacher         335
Pump Float         221           Pump Part         260, 261           Purell Hand Sanitizer         28, 44           Purifier         68           Push Fit Fittings         172           Putty Knife         339           PVC Cement         320           R414B         276           R422C         276           Rack, Bike         332           Radior Valve         258           Radios, Two Way         146           Rag         34, 58           Rake         335           Range         26           Bowls & Rings         230           Hood, Motor         233           Hoods, Broan         233           Hoods, Broan         233           Parts         229-232           Surface Element         229           Ratchet Wrench         345           Receptacle         134, 135, 137, 230, 232
Pump Float         221           Pump Part         260, 261           Purell Hand Sanitizer         28, 44           Purifier         68           Push Fit Fittings         172           Putty Knife         339           PVC Cement         320           R414B         276           R42CC         276           Rack, Bike         325           Radiator Valve         258           Radio         146           Rag         34, 58           Rake         335           Range         26           Bowls & Rings         230           Hoods, Motor         233           Hoods, Broan         233           Hoods, Filters         233           Parts         229-232           Surface Element         229           Ratchet Wrench         345           Receptacle         134, 135, 137, 230, 232           Receptacle Plate, Wall         134, 135, 138, 139
Pump Float.         221           Pump Part         260, 261           Purell Hand Sanitizer         28, 44           Purifier         68           Push Fit Fittings         172           Putty Knife         339           PVC Cernent         320           R414B         276           R422C         276           Rack, Bike         332           Radiator Valve         258           Radio         146           Radios, Two Way         146           Rag         34, 58           Rake         335           Range         226           Bowls & Rings         230           Hood, Motor         233           Hoods, Broan         23           Hoods, Filters         233           Parts         229-232           Surface Element         229           Receptacle         134, 135, 137, 230, 232           Receptacle Plate, Wall         134, 135, 138, 138           Reciprocating Blade         355
Pump Float.         221           Pump Part         260, 261           Purell Hand Sanitizer         28, 44           Puriffer         68           Push Fit Fittings         172           Putty Knife         339           PVC Cement         320           R414B         276           R422C         276           Rack, Bike         332           Radior Valve         258           Radio         146           Radios, Two Way         146           Rag         34, 58           Rale         335           Range         220           Bowls & Rings         230           Hood, Motor         233           Hoods, Broan         233           Hoods, Broan         233           Hoods, Filters         232           Parts         229-232           Surface Element         229           Reacher         335           Receptacle         134, 135, 137, 230, 232           Receptacle Plate, Wall         134, 135, 138, 139           Reciprocating Bade         355           Recycle, Bads         12
Pump Float.         221           Pump Part         260, 261           Purell Hand Sanitizer         28, 44           Puriffer         68           Push Fit Fittings         172           Putty Knife         339           PVC Cement         320           R414B         276           R422C         276           Rack, Bike         332           Radior Valve         258           Radio         146           Radios, Two Way         146           Rag         34, 58           Rale         335           Range         220           Bowls & Rings         230           Hood, Motor         233           Hoods, Broan         233           Hoods, Broan         233           Hoods, Filters         232           Parts         229-232           Surface Element         229           Reacher         335           Receptacle         134, 135, 137, 230, 232           Receptacle Plate, Wall         134, 135, 138, 139           Reciprocating Bade         355           Recycle, Bads         12
Pump Float.         221           Pump Part         260, 261           Purell Hand Sanitizer         28, 44           Puriffer         68           Push Fit Fittings         172           Putty Knife         339           PVC Cernent         320           R414B         276           R422C         276           Rack, Bike         332           Radior Valve         258           Radio         146           Radios, Two Way         146           Rag         34, 58           Rake         335           Range         226           Bowls & Rings         230           Hood, Motor         233           Hoods, Broan         233           Hoods, Filters         233           Parts         229-232           Surface Element         229           Ratchet Wrench         345           Receptacle         134, 135, 137, 230, 232           Receptacle Plate, Wall         134, 135, 138, 139           Reciprocating Blade         355           Recycle, Bags         31           Recycle Container         9
Pump Float.         221           Pump Part         260, 261           Purell Hand Sanitizer         28, 44           Purifier         68           Push Fit Fittings         172           Putty Knife         339           PVC Cement         320           R414B         276           Rack, Bike         332           Rack, Bike         332           Radior Valve         258           Radio         146           Radios, Two Way         146           Rag         34, 58           Range         26           Bowls & Rings         230           Hood, Motor         233           Hoods, Broan         23           Hoods, Broan         23           Hoods, Broan         23           Parts         229-232           Surface Element         229           Reacher         335           Receptacle         134, 135, 137, 230, 232           Receptacle Plate, Wall         134, 135, 138, 139           Reciprocating Blade         355           Reciprocating Saw         351, 352           Recycle, Bags         12           Refrigerant         2
Pump Float.         221           Pump Part         260, 261           Purell Hand Sanitizer         28, 44           Purifier         68           Push Fit Fittings         172           Putty Knife         339           PVC Cement         320           R414B         276           R422C         276           Rack, Bike         332           Radiator Valve         258           Radio         146           Rag         34, 58           Rake         335           Range         26           Bowls & Rings         230           Hood, Motor         233           Hood, Filters         233           Hoods, Filters         233           Parts         229-232           Surface Element         229           Receptacle         134, 135, 137, 230, 232           Receptacle Plate, Wall         134, 135, 138, 139           Reciprocating Blade         355           Reciprocating Saw         351, 352           Recycle, Bags         12           Refrigerant         276           Refrigerator         225
Pump Float.         221           Pump Part         260, 261           Purell Hand Sanitizer         28, 44           Purifier         68           Push Fit Fittings         172           Putty Knife         339           PVC Cement         320           R414B         276           R422C         276           Rack, Bike         332           Radiotor Valve         258           Radio         146           Radios, Two Way         146           Rag         34, 58           Rake         335           Range         226           Bowls & Rings         230           Hood, Motor         233           Hoods, Broan         233           Hoods, Filters         233           Parts         229-232           Surface Element         229           Receptacle         134, 135, 137, 230, 232           Receptacle Plate, Wall         134, 135, 138, 139           Reciprocating Blade         355           Reciprocating Blade         355           Reciprocating Saw         351, 352           Recycle, Bags         12           Recycle Container
Pump Float.         221           Pump Part         260, 261           Purell Hand Sanitizer         28, 44           Purifier         68           Push Fit Fittings         172           Putty Knife         339           PVC Cernent         320           R414B         276           R422C         276           Rack, Bike         332           Radioor Valve         258           Radio         146           Radios, Two Way         146           Rag         34, 58           Rake         335           Range         226           Bowls & Rings         230           Hood, Motor         233           Hoods, Filters         233           Hoods, Filters         233           Parts         229-232           Surface Element         229           Receptacle Plate, Wall         134, 135, 137, 230, 232           Receptacle Plate, Wall         134, 135, 137, 230, 232           Receptacle Plate, Wall         134, 135, 133, 139           Reciprocating Blade         355           Reciprocating Saw         351, 352           Recycle, Bags         12 <tr< td=""></tr<>
Pump Float.         221           Pump Part         260, 261           Purell Hand Sanitizer         28, 44           Puriffer         68           Push Fit Fittings         172           Putty Knife         339           PVC Cernent         320           R414B         276           R422C         276           Rack, Bike         332           Radioor Valve         258           Radio         146           Radios, Two Way         146           Rag         34, 58           Rake         335           Range         226           Bowls & Rings         230           Hood, Motor         233           Hoods, Filters         233           Hoods, Filters         233           Parts         229-232           Surface Element         229           Receptacle Wrench         345           Receptacle Plate, Wall         134, 135, 137, 230, 232           Receptacle Plate, Wall         134, 135, 137, 230, 232           Reciprocating Blade         355           Reciprocating Saw         351, 352           Recycle, Bags         12           Recycl
Pump Float.         221           Pump Part         260, 261           Purell Hand Sanitizer         28, 44           Puriffer         68           Push Fit Fittings         172           Putty Knife         339           PVC Cement         320           R414B         276           R42CC         276           Rack, Bike         332           Radior Valve         258           Radio         146           Radios, Two Way         146           Rag         34, 58           Rale         335           Range         220           Bowls & Rings         230           Hood, Motor         233           Hoods, Broan         233           Hoods, Filters         233           Parts         229-232           Surface Element         229           Receptacle         134, 135, 137, 230, 232           Receptacle Plate, Wall         134, 135, 138, 139           Reciprocating Blade         355           Reciprocating Saw         351, 352           Recycle, Bags         12           Recycle Container         9           Refrigerant
Pump Float.         221           Pump Part         260, 261           Purell Hand Sanitizer         28, 44           Purifier         68           Push Fit Fittings         172           Putty Knife         339           PVC Cement         320           R414B         276           R422C         276           Rack, Bike         332           Radiotor Valve         258           Radio         146           Rag         34, 58           Rake         335           Range         26           Bowls & Rings         230           Hood, Motor         233           Hood, Filters         233           Hoods, Filters         229           Surface Element         229           Receptacle         134, 135, 137, 230, 232           Receptacle Plate, Wall         134, 135, 138, 139           Reciprocating Blade         355           Reciprocating Saw         351, 352           Recycle, Bags         12           Recycle Container         99           Refrigerator         225           Register, Floor         270           Rekeying         <
Pump Float.         221           Pump Part         260, 261           Purell Hand Sanitizer         28, 44           Puriffer         68           Push Fit Fittings         172           Putty Knife         339           PVC Cement         320           R414B         276           R42CC         276           Rack, Bike         332           Radior Valve         258           Radio         146           Radios, Two Way         146           Rag         34, 58           Rale         335           Range         220           Bowls & Rings         230           Hood, Motor         233           Hoods, Broan         233           Hoods, Filters         233           Parts         229-232           Surface Element         229           Receptacle         134, 135, 137, 230, 232           Receptacle Plate, Wall         134, 135, 138, 139           Reciprocating Blade         355           Reciprocating Saw         351, 352           Recycle, Bags         12           Recycle Container         9           Refrigerant

Respirator Mask	280
Return Air Grill	270
neumai om	210
Reversomatic Bath Fan	240
Reversomatic Fan Part 243	, 244
Rinse Aid 3	3.34
Doho Hook	215
Robe Hook	040
R00 301, 303	, 310
Rope Grab	281
Rope LightsWel	hsite
Rubber Gloves	EE
Rubber Gloves	. 33
Rubbermaid Cart 1	4-17
Rubbermaid Custom Refuse	9
Rubbermaid Garbage Can	Q_11
Dulata - Mallat	244
Rubber Mallet	344
Run Capacitor	247
Rust Remover 24.4	5-48
Safety	
Jaiety	004
Back	281
Body Harness	281
Clothing	281
01	201
Glasses	2/9
Head Protection	280
Hearing Protection	280
Knee	281
Pagnizator ·	201
Respiratory	280
Safety Cone	, 280
Safety Relief Valves	262
Salt	336
Canal Danasa	000
Sand Paper 340	, 346
Sand & Salt Bin	336
Sanitaire	
Bags/Parts 7	7,78
Extractor	85
ExtractorFloor Machines	. 76
Vacuum 7	5 76
Vacuum 7	J, 10
Saw	-352
Saw, Circular	, 352
Saw Horse	331
Coursell 254	252
3awzaii 331	, ააz
Sawzall Blade 354	, 355
Scouring pad	. 57
Scrapers	220
Caulking	328
Caulking Floor	. 61
Caulking Floor	. 61
Caulking Floor Grout	. 61 354
Caulking	. 61 354 337
Caulking	61 354 337 339 307 -307
Caulking	354 337 339 307 307 307
Caulking	354 337 339 307 307 307 307
Caulking	354 337 339 307 307 307 307
Caulking	61 354 337 339 307 -307 307 -307
Caulking	61 354 337 339 307 307 307 307 342
Caulking	61 354 337 339 307 -307 307 342 bsite
Caulking	61 354 337 339 307 307 307 342 bsite 57
Caulking           Floor           Grout           Ice           Putty           Screen Cleaning Tool           Screen Door Hardware           305           Screen Edging           Screen Sliding Door Hardware           305           Screw Driver           Screw Driver           Screw Drad           Sealant         326	61 354 337 339 307 307 307 342 531 551 57
Caulking           Floor           Grout           Ice           Putty           Screen Cleaning Tool           Screen Door Hardware           305           Screen Edging           Screen Sliding Door Hardware           305           Screw Driver           Screw Driver           Screw Drad           Sealant         326	61 354 337 339 307 307 307 342 531 551 57
Caulking	61 354 337 339 307 307 307 307 342 bsite 57 , 327
Caulking	61 354 337 339 307 307 307 342 bsite 57 142 9, 20
Caulking           Floor           Grout           Ice           Putty           Screen Cleaning Tool           Screen Edging           Screen Biding Door Hardware           305           Screen Sliding Door Hardware           Screw Driver           Screws         Wel           Scrub Pad         Sealant           Sealed Lead Batteries         Sealer           Sealer         1           Seasonal         333, 334	61 354 337 339 307 307 307 307 342 bsite 57 142 9, 20 , 336
Caulking           Floor           Grout           Ice           Putty           Screen Cleaning Tool           Screen Edging           Screen Sliding Door Hardware         305           Screen Sliding Door Hardware         305           Screw Driver         Screw Driver           Screw Drad         Sealant         326           Sealed Lead Batteries         Sealer         1           Seasonal         333, 334           Seat         195	61 354 337 339 307 307 307 307 342 bsite 57 142 9, 20
Caulking           Floor           Grout           Ice           Putty           Screen Cleaning Tool           Screen Edging           Screen Sliding Door Hardware         305           Screen Sliding Door Hardware         305           Screw Driver         Screw Driver           Screw Drad         Sealant         326           Sealed Lead Batteries         Sealer         1           Seasonal         333, 334           Seat         195	61 354 337 339 307 307 307 307 342 bsite 57 142 9, 20
Caulking           Floor           Grout           Ice           Putty           Screen Cleaning Tool           Screen Edging           Screen Fliding Door Hardware           Screen Sliding Door Hardware           Screw Driver           Screw Driver           Screw Balant           Sealed Lead Batteries           Sealer         1           Seasonal         333, 334           Seat         195           Seat         Faucet           189-191, 193-196	61 354 337 339 307 307 307 342 55ite 57 142 9, 20 9, 20 201,
Caulking           Floor           Grout           Ice           Putty           Screen Cleaning Tool           Screen Door Hardware           Screen Edging           Screen Sliding Door Hardware           Screw Driver           Screw Driver           Screw Baled           Sealant         326           Sealed Lead Batteries           Sealer         1           Seasonal         333, 334           Seat         195           Seat, Faucet         189-191, 193-196,           203         203	61 354 337 339 307 307 307 342 55 57 , 327 , 327 9, 20 9, 20 1201,
Caulking           Floor           Grout           Ice           Putty           Screen Cleaning Tool           Screen Door Hardware           Screen Edging           Screen Sliding Door Hardware           Screw Driver           Screw Driver           Screw Baled           Sealant         326           Sealed Lead Batteries           Sealer         1           Seasonal         333, 334           Seat         195           Seat, Faucet         189-191, 193-196,           203         203	61 354 337 339 307 307 307 342 55 57 , 327 , 327 9, 20 9, 20 1201,
Caulking           Floor           Grout           Ice           Putty           Screen Cleaning Tool           Screen Edging           Screen Boor Hardware           Screen Silding Door Hardware           Screw Driver           Screws           Wel           Scrub Pad           Sealed Lead Batteries           Sealed Lead Batteries           Sealer         1           Seasonal         333, 334           Seat         195           Seat, Faucet         189-191, 193-196,           203           Seat, Toilet         Seat Wrench	61 354 337 339 307 307 307 342 bsite 57 , 327 142 9, 20 1, 336 149 201,
Caulking           Floor           Grout           Ice           Putty           Screen Cleaning Tool           Screen Edging           Screen Boor Hardware           Screen Silding Door Hardware           Screw Driver           Screws           Wel           Scrub Pad           Sealed Lead Batteries           Sealed Lead Batteries           Sealer         1           Seasonal         333, 334           Seat         195           Seat, Faucet         189-191, 193-196,           203           Seat, Toilet         Seat Wrench	61 354 337 339 307 307 307 342 bsite 57 , 327 142 9, 20 1, 336 149 201,
Caulking           Floor           Grout           Ice           Putty           Screen Cleaning Tool           Screen Door Hardware           Screen Edging           Screen Sliding Door Hardware           Screw Driver           Screw Driver           Screw Drad           Sealant         326           Sealed Lead Batteries           Sealer         1           Seasonal         333, 334           Seat         195           Seat, Faucet         189-191, 193-196,           203         Seat, Toilet           Seat Wrench         SEEK	61 354 337 339 307 307 307 307 342 bsite 57 , 327 , 327 142 9, 201 , 336 149 345 353
Caulking           Floor           Grout           Ice           Putty           Screen Cleaning Tool           Screen Door Hardware           Screen Edging           Screen Sliding Door Hardware           305           Screw Driver           Screw Driver           Scrub Pad           Sealed Lead Batteries           Sealer         1           Seasonal         333, 334           Seat         195           Seat, Faucet         189-191, 193-196,           203         Seat, Toilet           Seat Wrench         SEEK           Sensi Thermostat         Sensi Thermostat	61 354 337 337 307 307 307 307 342 bsite 57 142 9, 201 149 345 353 266
Caulking           Floor           Grout           Ice           Putty           Screen Cleaning Tool           Screen Door Hardware           Screen Edging           Screen Sliding Door Hardware           Screw Driver           Screw Driver           Screws         Wel           Scrub Pad           Sealant         326           Sealer         1           Seasonal         333, 334           Seat         195           Seat, Faucet         189-191, 193-196,           Seat, Toilet         Seat Wrench           SEEK         Sensi Thermostat           Sensor, Electric Light         102	61 354 337 337 307 307 307 307 307 342 bsite 57 142 9, 201 149 345 353 266 , 138
Caulking           Floor           Grout           Ice           Putty           Screen Cleaning Tool           Screen Door Hardware           Screen Edging           Screen Sliding Door Hardware           Screw Driver           Screw Driver           Screws         Wel           Scrub Pad           Sealed Lead Batteries           Sealer         1           Seasonal         333, 334           Seat         195           Seat, Faucet         189-191, 193-196,           Seat Wrench         203           Seat, Toilet         Seat Wrench           SEEK         Sensi Thermostat           Sensor, Electric Light         102           Sensor Faucet         182-185	61 354 337 337 307 307 307 307 342 bsite 57 142 9, 201 , 336 149 345 353 266 , 138
Caulking           Floor           Grout           Ice           Putty           Screen Cleaning Tool           Screen Door Hardware           Screen Edging           Screen Sliding Door Hardware           Screw Driver           Screw Driver           Screws         Wel           Scrub Pad           Sealed Lead Batteries           Sealer         1           Seasonal         333, 334           Seat         195           Seat, Faucet         189-191, 193-196,           Seat Wrench         203           Seat, Toilet         Seat Wrench           SEEK         Sensi Thermostat           Sensor, Electric Light         102           Sensor Faucet         182-185	61 354 337 337 307 307 307 307 342 bsite 57 142 9, 201 , 336 149 345 353 266 , 138
Caulking           Floor           Grout           Ice           Putty           Screen Cleaning Tool           Screen Door Hardware           Screen Edging           Screen Sliding Door Hardware           Screw Driver           Screws           Wel           Scrub Pad           Sealed Lead Batteries           Sealed Lead Batteries           Sealer         19           Seat, Faucet         189-191, 193-196,           Seat, Toilet         Seat Wrench           SEEK         Sensi Thermostat           Sensor, Electric Light         102           Sensor Faucet         182-185           Sensor Flushmeter         203	61 354 337 337 307 307 307 342 55ite 57 142 9, 201 , 336 , 201 149 345 353 266 , 138
Caulking           Floor           Grout           Ice           Putty           Screen Cleaning Tool           Screen Door Hardware           Screen Edging           Screen Sliding Door Hardware           Screw Driver           Screw Driver           Screw Driver           Scrab Pad           Sealant         326           Sealed Lead Batteries           Sealer         1           Seasonal         333, 334           Seat         195           Seat, Faucet         189-191, 193-196,           203         203           Seat, Toilet         Seat Wrench           SEEK         Sensi Thermostat           Sensor, Electric Light         102           Sensor Faucet         182-185           Sensor Flushmeter         203           Sequencers         203	61 354 337 339 307 307 307 307 307 342 bsite 57 142 9, 201 , 336 , 201 201 , 149 345 353 266 , 138 , 187 -220 250
Caulking         Floor           Grout         Ice           Le         Putty           Screen Cleaning Tool         305           Screen Edging         Screen Edging           Screen Sliding Door Hardware         305           Screw Driver         Screw Driver           Screw Driver         Scalad           Sealad Lead Batteries         Sealer           Sealer         1           Seasonal         333, 334           Seat         195           Seat, Faucet         189-191, 193-196,           203         203           Seat, Toilet         Seat Wrench           SEEK         Sensi Thermostat           Sensor, Electric Light         102           Sensor Faucet         182-185           Sensor Flushmeter         209           Sequencers         Service Sink Faucet         182, 184	61 354 337 339 307 307 307 307 342 bsite 57 142 9, 201 , 201 , +206 149 345 266 , 138 , 187 -220 , 188
Caulking           Floor           Grout           Ice           Putty           Screen Cleaning Tool           Screen Door Hardware           305           Screen Edging           Screen Sliding Door Hardware           305           Screw Driver           Screw Driver           Screw Driver           Scrub Pad           Sealant         326           Sealer         1           Seasonal         333, 334           Seat         195           Seat, Faucet         189-191, 193-196,           203         203           Seat, Toilet         Seat Wrench           SEEK         Sensi Thermostat           Sensor, Electric Light         102           Sensor Faucet         182-185           Sensor Flushmeter         209           Sequencers         Service Sink Faucet         182, 184           Shades         182, 184	61 354 337 339 307 307 307 307 342 bsite 57 142 9, 201 201, +206 149 345 353 353 45 46 47 48 48 48 48 48 48 48 48 48 48 48
Caulking           Floor           Grout           Ice           Putty           Screen Cleaning Tool           Screen Door Hardware           305           Screen Edging           Screen Sliding Door Hardware           305           Screw Driver           Screw Driver           Screw Driver           Scrub Pad           Sealant         326           Sealer         1           Seasonal         333, 334           Seat         195           Seat, Faucet         189-191, 193-196,           203         203           Seat, Toilet         Seat Wrench           SEEK         Sensi Thermostat           Sensor, Electric Light         102           Sensor Faucet         182-185           Sensor Flushmeter         209           Sequencers         Service Sink Faucet         182, 184           Shades         182, 184	61 354 337 339 307 307 307 307 342 bsite 57 142 9, 201 201, +206 149 345 353 353 45 46 47 48 48 48 48 48 48 48 48 48 48 48
Caulking           Floor           Grout           Ice           Putty           Screen Cleaning Tool           Screen Door Hardware           Screen Edging           Screen Sliding Door Hardware           Screw Driver           Screw Driver           Screws           Wel           Scrub Pad           Sealent           Sealed Lead Batteries           Sealer           Sealer           15           Seat, Faucet           189-191, 193-196,           Seat, Toilet           Seat Wrench           SEEK           Sensor, Electric Light         102           Sensor, Flushmeter         203           Sequencers         182-185           Service Sink Faucet         182, 184           Shades         Shaft, Blower	61 354 337 339 307 307 307 307 307 342 bsite 57 142 9, 201 201, +206 149 345 353 353 45 -1220 250 188 89 249
Caulking           Floor           Grout           Ice           Putty           Screen Cleaning Tool           Screen Door Hardware           Screen Edging           Screen Sliding Door Hardware           Screw Driver           Screw Driver           Screws           Wel           Scrub Pad           Sealent           Sealed Lead Batteries           Sealer           Sealer           15           Seat, Faucet           189-191, 193-196,           Seat, Toilet           Seat Wrench           SEEK           Sensor, Electric Light         102           Sensor, Flushmeter         203           Sequencers         182-185           Service Sink Faucet         182, 184           Shades         Shaft, Blower	61 354 337 339 307 307 307 307 307 342 bsite 57 142 9, 201 201, +206 149 345 353 353 45 -1220 250 188 89 249
Caulking           Floor           Grout           Ice           Putty           Screen Cleaning Tool           Screen Edging           Screen Edging           Screen Sliding Door Hardware           305           Screw Driver           Screws           Wel           Scrub Pad           Sealed Lead Batteries           Sealed Lead Batteries           Sealer         1           Seasonal         333, 334           Seat         195           Seat, Faucet         189-191, 193-196,           203         203           Seat, Toilet         Seat Wrench           SEEK         Sensi Thermostat           Sensor, Electric Light         102           Sensor Flushmeter         209           Sequencers         Service Sink Faucet         182, 184           Shates         Shaft, Blower         Sharkbite Fittings           Shears         Shears         Shears	61 354 337 339 307 307 307 342 bsite 527 9, 201 142 201, -206 149 345 353 266 , 138 , 187 -220 172 335
Caulking           Floor           Grout           Ice           Putty           Screen Cleaning Tool           Screen Edging           Screen Edging           Screen Sliding Door Hardware           305           Screw Driver           Screws           Wel           Scrub Pad           Sealed Lead Batteries           Sealed Lead Batteries           Sealer         1           Seasonal         333, 334           Seat         195           Seat, Faucet         189-191, 193-196,           203         203           Seat, Toilet         Seat Wrench           SEEK         Sensi Thermostat           Sensor, Electric Light         102           Sensor Flushmeter         209           Sequencers         Service Sink Faucet         182, 184           Shates         Shaft, Blower         Sharkbite Fittings           Shears         Shears         Shears	61 354 337 339 307 307 307 342 bsite 527 9, 201 142 201, -206 149 345 353 266 , 138 , 187 -220 172 335
Caulking           Floor           Grout           Ice           Putty           Screen Cleaning Tool           Screen Door Hardware           Screen Edging           Screen Sliding Door Hardware           Screw Driver           Screw Driver           Screw Driver           Scrab Pad           Sealant         326           Sealed Lead Batteries           Sealer         1           Seasonal         333, 334           Seat         195           Seat, Faucet         189-191, 193-196,           203         203           Seat, Toilet         Seat Wrench           SEEK         Sensi Thermostat           Sensor, Electric Light         102           Sensor Faucet         182-185           Sensor Flushmeter         203           Sequencers         Service Sink Faucet         182, 184           Shades         Shaft, Blower           Sheave         Sheave	61 354 337 339 307 307 307 307 307 307 307 307 307 307
Caulking           Floor           Grout           Ice           Putty           Screen Cleaning Tool           Screen Door Hardware           305           Screen Edging           Screen Sliding Door Hardware           305           Screw Driver           Screw Driver           Screw Driver           Scaled           Sealed Lead Batteries           Sealer         1           Seasonal         333, 334           Seat         195           Seat, Faucet         189-191, 193-196,           203         203           Seat, Toilet         Seat Wrench           SEEK         Sensor Fluctic Light         102           Sensor Faucet         182-185           Sensor Flushmeter         209           Sequencers         Service Sink Faucet         182, 184           Shades         Shaft, Blower           Shears         Shears           Sheef Bracket         Sheff Bracket	61 354 337 339 307 307 307 307 307 307 307 307 307 307
Caulking           Floor           Grout           Ice           Putty           Screen Cleaning Tool           Screen Door Hardware           Screen Edging           Screen Sliding Door Hardware           Screw Driver           Screw Driver           Screw Driver           Screw Driver           Screw Driver           Scaled           Sealant         326           Sealer         1           Seasonal         333, 334           Seat         195           Seat, Faucet         189-191, 193-196,           203         Seat, Toilet           Seat Wrench         SEEK           Sensi Thermostat         Sensor Faucet         182-185           Sensor Faucet         182-185           Sensor Flushmeter         209           Sequencers         Service Sink Faucet         182, 184           Shades         Shaft, Blower           Sharkbite Fittings         Shears           Sheaf Support         Shef Support	61 354 337 339 307 307 307 307 307 307 342 bsite 57 142 9, 201 149 345 353 266 149 345 353 266 1, 188 89 249 172 2335 301 301
Caulking           Floor           Grout           Ice           Putty           Screen Cleaning Tool           Screen Door Hardware           Screen Edging           Screen Siding Door Hardware           Screen Siding Door Hardware           Screw Driver           Screws           Wel           Scrub Pad           Sealed Lead Batteries           Sealed Lead Batteries           Sealer         195           Seat, Faucet         189-191, 193-196,           203           Seat, Faucet         189-191, 193-196,           Seat Wrench         SEEK           Sens Thumostat         Sensor, Electric Light         102           Sensor, Electric Light         102           Sensor Flushmeter         203           Sequencers         Service Sink Faucet         182, 184           Shades         Shaft, Blower           Sharkbite Fittings         Shears           Sheaf Support         Shelf Support           She Covers         She Covers	61 354 337 339 307 307 307 307 307 307 307 307 307 307
Caulking           Floor           Grout           Ice           Putty           Screen Cleaning Tool           Screen Door Hardware           Screen Edging           Screen Siding Door Hardware           Screen Siding Door Hardware           Screw Driver           Screws           Wel           Scrub Pad           Sealed Lead Batteries           Sealed Lead Batteries           Sealer         195           Seat, Faucet         189-191, 193-196,           203           Seat, Faucet         189-191, 193-196,           Seat Wrench         SEEK           Sens Thumostat         Sensor, Electric Light         102           Sensor, Electric Light         102           Sensor Flushmeter         203           Sequencers         Service Sink Faucet         182, 184           Shades         Shaft, Blower           Sharkbite Fittings         Shears           Sheaf Support         Shelf Support           She Covers         She Covers	61 354 337 339 307 307 307 307 307 307 307 307 307 307
Caulking           Floor           Grout           Ice           Putty           Screen Cleaning Tool           Screen Door Hardware           Screen Edging           Screen Sliding Door Hardware           Screw Driver           Screw Driver           Screw Driver           Screw Driver           Screw Driver           Scaled           Sealant         326           Sealer         1           Seasonal         333, 334           Seat         195           Seat, Faucet         189-191, 193-196,           203         Seat, Toilet           Seat Wrench         SEEK           Sensi Thermostat         Sensor Faucet         182-185           Sensor Faucet         182-185           Sensor Flushmeter         209           Sequencers         Service Sink Faucet         182, 184           Shades         Shaft, Blower           Sharkbite Fittings         Shears           Sheaf Support         Shef Support	61 354 337 339 337 337 337 307 307 307 342 bsite 57 , 142 9, 201 , 201 , 201 , 420 , 336 , 138 , 187 , 187 , 188 89 249 37 301 301 301 301 301 301 301 301

Shovels
Summer 335
Winter
Shower
Curtain 316
Curtain Rod
Faucets
Showerhead 165, 166
Shower Rod 316
Siemens Thermostat 252
Siemens Valve 252
Sign 66, 106, 278
Silicone
Lubricant 324
Remove 325
Sink
American Standard 158, 159
Kindred 159
Kitchen 159
Laundry 159
Mop 159
Vanity (Bathroom) 158, 159
Wall Hung 159
Sink Legs 159
Sink Repair 160-162
Sink Tailpiece 160
Skin Care 39
Slide Dimmer 136
Sliders, Felt 329
Sliding Glass Door Hardware
Sliding Screen Door Hardware 305-307
Slip Joint Nut 161
Slip Joint Washer
Sloan Faucet 185
Sloan Flushmeter
Sloan Flushmeter Repair Part 213-215
Sloan Waterless Urinal Filter 147
Smartkey Lockset
Smoke Alarm 143, 144
Smoke Alarm Tester 143, 144
Smoke Detector 143, 144
Snake
Snake Cable 347
Snips
Snow Shovel 337
Snow Shovel
Snow Shovel
Snow Shove!       337         Snuggle       Website         Soaker Hose       334         Soap Holder       40, 43, 316
Snow Shovel       337         Snuggle       Website         Soaker Hose       334         Soap Holder       40, 43, 316         Socket, Light       104, 105
Snow Shovel       337         Snuggle       Website         Soaker Hose       334         Soap Holder       40, 43, 316         Socket, Light       104, 105         Socket, Tool       356
Snow Shovel       337         Snuggle       Website         Soaker Hose       334         Soap Holder       40, 43, 316         Socket, Light       104, 105         Socket, Tool       356         Solder       346
Snow Shovel       337         Snuggle       Website         Soaker Hose       334         Soap Holder       40, 43, 316         Socket, Light       104, 105         Socket, Tool       356         Solder       346         Soldering Flux       346
Snow Shovel       337         Snuggle       Website         Soaker Hose       334         Soap Holder       40, 43, 316         Socket, Light       104, 105         Socket, Tool       356         Solder       346         Soldering Flux       346         Solder Paste       346
Snow Shovel       337         Snuggle       Website         Soaker Hose       334         Soap Holder       40, 43, 316         Socket, Light       104, 105         Socket, Tool       356         Solder       346         Soldering Flux       346         Solder Paste       346         SOS Pad       57
Snow Shovel       337         Snuggle       Website         Soaker Hose       334         Soap Holder       40, 43, 316         Socket, Light       104, 105         Socket, Tool       356         Solder       346         Soldering Flux       346         Solder Paste       346
Snow Shovel         337           Snuggle         Website           Soaker Hose         334           Soap Holder         40, 43, 316           Socket, Light         104, 105           Socket, Tool         356           Solder         346           Soldering Flux         346           Solder Paste         346           SOS Pad         57           Space Heater         273           Spackling         328
Snow Shovel       337         Snuggle       Website         Soaker Hose       334         Soap Holder       40, 43, 316         Socket, Light       104, 105         Socket, Tool       356         Solder       346         Soldering Flux       346         Solder Paste       346         SOS Pad       57         Space Heater       273         Spackling       328         Spic & Span Cleaner       21
Snow Shovel         337           Snuggle         Website           Soaker Hose         334           Soap Holder         40, 43, 316           Socket, Light         104, 105           Socket, Tool         356           Solder         346           Soldering Flux         346           Solder Paste         346           SOS Pad         57           Space Heater         273           Spackling         328           Spic & Span Cleaner         21           Spiral Lamp         109
Snow Shovel       337         Snuggle       Website         Soaker Hose       334         Soap Holder       40, 43, 316         Socket, Light       104, 105         Socket, Tool       356         Solder       346         Soldering Flux       346         Solder Paste       346         SOS Pad       57         Space Heater       273         Spackling       328         Spic & Span Cleaner       21
Snow Shovel         337           Snuggle         Website           Soaker Hose         334           Soap Holder         40, 43, 316           Socket, Light         104, 105           Socket, Tool         356           Solder         346           Soldering Flux         346           Solder Paste         346           SOS Pad         57           Space Heater         273           Spackling         328           Spic & Span Cleaner         21           Spiral Lamp         109           Spirotherm         259           Sponge         57
Snow Shovel         337           Snuggle         Website           Soaker Hose         334           Soap Holder         40, 43, 316           Socket, Light         104, 105           Socket, Tool         356           Solder         346           Solder Paste         346           SOS Pad         57           Space Heater         273           Spic & Span Cleaner         21           Spiral Lamp         109           Spirotherm         259           Sponge         57           Sponge Mop         64
Snow Shovel         337           Snuggle         Website           Soaker Hose         334           Soap Holder         40, 43, 316           Socket, Light         104, 105           Socket, Tool         356           Solder         346           Solder Paste         346           SOS Pad         57           Space Heater         273           Spackling         328           Spic & Span Cleaner         21           Spiral Lamp         109           Spirotherm         259           Sponge         57           Sponge Mop         64           Spot Cleaners         80
Snow Shovel         337           Snuggle         Website           Soaker Hose         334           Soap Holder         40, 43, 316           Socket, Light         104, 105           Socket, Tool         356           Solder         346           Solder Paste         346           SOS Pad         57           Space Heater         273           Spic & Span Cleaner         21           Spiral Lamp         109           Spirotherm         259           Sponge         57           Sponge Mop         64
Snow Shovel         337           Snuggle         Website           Soaker Hose         334           Soap Holder         40, 43, 316           Socket, Light         104, 105           Socket, Tool         356           Solder         346           Solder Paste         346           SOS Pad         57           Space Heater         273           Spackling         328           Spic & Span Cleaner         21           Spiral Lamp         109           Spirotherm         259           Sponge         57           Sponge Mop         64           Spot Cleaners         80
Snow Shovel         337           Snuggle         Website           Soaker Hose         334           Soap Holder         40, 43, 316           Socket, Light         104, 105           Socket, Tool         356           Solder         346           Solder Paste         346           SOS Pad         57           Space Heater         273           Spackling         328           Spic & Span Cleaner         21           Spiral Lamp         109           Spiral Lamp         57           Sponge         57           Sponge         57           Sponge Mop         64           Spot Cleaners         80           Spot Clean Extractor         80           Spot Remover         23, 36           Spout         58
Snow Shovel         337           Snuggle         Website           Soaker Hose         334           Soap Holder         40, 43, 316           Socket, Light         104, 105           Socket, Tool         356           Solder         346           Solder Paste         346           SOS Pad         57           Space Heater         273           Spackling         328           Spic & Span Cleaner         21           Spiral Lamp         109           Spiral Lamp         57           Sponge         57           Sponge         57           Sponge Mop         64           Spot Cleaners         80           Spot Clean Extractor         80           Spot Remover         23, 36           Spout         58
Snow Shovel         337           Snuggle         Website           Soaker Hose         334           Soap Holder         40, 43, 316           Socket, Light         104, 105           Socket, Tool         356           Solder         346           Soldering Flux         346           Solder Paste         346           SOS Pad         57           Space Heater         273           Spackling         328           Spic & Span Cleaner         21           Spiral Lamp         109           Spirotherm         259           Sponge         57           Sponge Mop         64           Spot Cleaners         80           Spot Clean Extractor         80           Spot Remover         23, 36
Snow Shovel         337           Snuggle         Website           Soaker Hose         334           Soap Holder         40, 43, 316           Socket, Light         104, 105           Socket, Tool         356           Solder         346           Soldering Flux         346           Solder Paste         346           Soler Paste         346           SOS Pad         57           Space Heater         273           Spackling         328           Spic & Span Cleaner         21           Spiral Lamp         109           Sporteherm         259           Sponge         57           Sponge Mop         64           Spot Cleaners         80           Spot Clean Extractor         80           Spot Remover         23, 36           Spout         Kitchen         188, 193, 194, 199           Tub         163           Sorav
Snow Shovel         337           Snuggle         Website           Soaker Hose         334           Soap Holder         40, 43, 316           Socket, Light         104, 105           Socket, Tool         356           Solder         346           Solder Paste         346           SOS Pad         57           Space Heater         273           Spackling         328           Spic & Span Cleaner         21           Spiral Lamp         109           Spionge         57           Sponge         57           Sponge         57           Spot Cleaners         80           Spot Clean Extractor         80           Spot Clean Extractor         80           Spot Remover         23, 36           Spout         Kitchen         188, 193, 194, 199           Tub         163
Snow Shovel         337           Snuggle         Website           Soaker Hose         334           Soap Holder         40, 43, 316           Socket, Light         104, 105           Socket, Tool         356           Solder         346           Soldering Flux         346           Solder Paste         346           Soler Paste         346           SOS Pad         57           Space Heater         273           Spackling         328           Spic & Span Cleaner         21           Spiral Lamp         109           Sporteherm         259           Sponge         57           Sponge Mop         64           Spot Cleaners         80           Spot Clean Extractor         80           Spot Remover         23, 36           Spout         Kitchen         188, 193, 194, 199           Tub         163           Sorav
Snow Shovel         337           Snuggle         Website           Soaker Hose         334           Soap Holder         40, 43, 316           Socket, Light         104, 105           Socket, Tool         356           Solder         346           Soldering Flux         346           Solder Paste         346           SOS Pad         57           Space Heater         273           Spackling         328           Spic & Span Cleaner         21           Spiral Lamp         109           Spirotherm         259           Sponge         57           Sponge Mop         64           Spot Cleaners         80           Spot Clean Extractor         80           Spot Clean Extractor         80           Spot Kernover         23, 36           Spout         Kitchen         188, 193, 194, 199           Tub         163           Spray         Adhesive         321
Snow Shovel         337           Snuggle         Website           Soaker Hose         334           Soap Holder         40, 43, 316           Socket, Light         104, 105           Socket, Tool         356           Soldern         346           Soldering Flux         346           Solder Paste         346           SOS Pad         57           Space Heater         273           Spackling         328           Spic & Span Cleaner         21           Spiral Lamp         109           Spirotherm         259           Sponge         57           Sponge Mop         64           Spot Cleaners         80           Spot Clean Extractor         80           Spot Remover         23, 36           Spout         188, 193, 194, 199           Tub         163           Spray         Adhesive         321           Bottle         53
Snow Shovel         337           Snuggle         Website           Soaker Hose         334           Soap Holder         40, 43, 316           Socket, Light         104, 105           Socket, Tool         356           Solder         346           Soldering Flux         346           Solder Paste         346           SOS Pad         57           Space Heater         273           Spackling         328           Spic & Span Cleaner         21           Spiral Lamp         109           Spirotherm         259           Sponge         57           Sponge         57           Sponge Mop         64           Spot Cleaners         80           Spot Clean Extractor         80           Spot Remover         23,36           Spout         Kitchen         188, 193, 194, 199           Tub         163           Spray         Adhesive         321           Bottle         53         50           Bottle Trigger         53, 54
Snow Shovel         337           Snuggle         Website           Soaker Hose         334           Soap Holder         40, 43, 316           Socket, Light         104, 105           Socket, Tool         356           Solder         346           Soldering Flux         346           Solder Paste         346           SOS Pad         57           Space Heater         273           Spackling         328           Spic & Span Cleaner         21           Spiral Lamp         109           Sporoge         57           Sponge         57           Sponge Mop         64           Spot Clean Extractor         80           Spot Clean Extractor         80           Spot Remover         23, 36           Spott         Kitchen         188, 193, 194, 199           Tub         163           Spray         Adhesive         321           Bottle Trigger         53, 54           Foam, Expanding         327           Guns         Website
Snow Shovel         337           Snuggle         Website           Soaker Hose         334           Soap Holder         40, 43, 316           Socket, Light         104, 105           Socket, Tool         356           Solder         346           Soldering Flux         346           Solder Paste         346           SOS Pad         57           Space Heater         273           Spackling         328           Spic & Span Cleaner         21           Spiral Lamp         109           Spiral Lamp         109           Sportherm         259           Sponge         57           Sponge Mop         64           Spot Cleaners         80           Spot Clean Extractor         80           Spot Clean Extractor         80           Spot Clean Extractor         80           Spot Clean Extractor         30           Spout         Kitchen         188, 193, 194, 199           Tub         163           Spray         Adhesive         321           Bottle         53           Bottle Trigger         53, 54           Foam,
Snow Shovel         337           Snuggle         Website           Soaker Hose         334           Soap Holder         40, 43, 316           Socket, Light         104, 105           Socket, Tool         356           Solder         346           Soldering Flux         346           Solder Paste         346           SOS Pad         57           Space Heater         273           Spackling         328           Spic & Span Cleaner         21           Spiral Lamp         109           Spirotherm         259           Sponge         57           Sponge Mop         64           Spot Cleaners         80           Spot Clean Extractor         80           Spot Remover         23, 36           Spout         Kitchen         188, 193, 194, 199           Tub         163           Spray         Adhesive         321           Bottle Trigger         53, 54           Foam, Expanding         327           Guns         Website           Trigger         53           Sprayers, Hose         333
Snow Shovel         337           Snuggle         Website           Soaker Hose         334           Soap Holder         40, 43, 316           Socket, Light         104, 105           Socket, Tool         356           Solder         346           Soldering Flux         346           Solder Paste         346           SOS Pad         57           Space Heater         273           Spackling         328           Spic & Span Cleaner         21           Spiral Lamp         109           Spiral Lamp         109           Spirotherm         259           Sponge         57           Sponge Mop         64           Spot Cleaners         80           Spot Clean Extractor         80           Spot Remover         23, 36           Spout         Kitchen         188, 193, 194, 199           Tub         163           Spray         Adhesive         321           Bottle Trigger         53           Bottle Trigger         53           Sprayers, Hose         333           Sprayers, Pumps         53, 54
Snow Shovel         337           Snuggle         Website           Soaker Hose         334           Soap Holder         40, 43, 316           Socket, Light         104, 105           Socket, Tool         356           Solder         346           Soldering Flux         346           Solder Paste         346           SOS Pad         57           Space Heater         273           Spackling         328           Spic & Span Cleaner         21           Spiral Lamp         109           Spirotherm         259           Sponge         57           Sponge         57           Sponge Mop         64           Spot Cleaners         80           Spot Clean Extractor         80           Spot Clean Extractor         80           Spot Remover         23,36           Spory         Adhesive         321           Bottle         53           Bottle Trigger         53           Foam, Expanding         327           Guns         Website           Trigger         53           Sprayers, Hose         333 <tr< td=""></tr<>
Snow Shovel         337           Snuggle         Website           Soaker Hose         334           Soap Holder         40, 43, 316           Socket, Light         104, 105           Socket, Tool         356           Solder         346           Solder Paste         346           Solder Paste         346           SOS Pad         57           Space Heater         273           Spackling         328           Spic & Span Cleaner         21           Spiral Lamp         109           Spiral Lamp         109           Sponge         57           Sponge         57           Sponge         57           Sponge         57           Sponge Mop         64           Spot Clean Extractor         80           Spot Clean Extractor         80           Spot Remover         23,36           Spout         Kitchen         183,193,194,199           Tub         163           Spray         Adhesive         321           Bottle Trigger         53           Spottle Trigger         53,54           Foam, Expanding
Snow Shovel         337           Snuggle         Website           Soaker Hose         334           Soap Holder         40, 43, 316           Socket, Light         104, 105           Socket, Tool         356           Solder         346           Solder Paste         346           SOS Pad         57           Space Heater         273           Spackling         328           Spic & Span Cleaner         21           Spiral Lamp         109           Sponge         57           Sponge         57           Sponge         57           Sponge Mop         64           Spot Clean Extractor         80           Spot Clean Extractor         80           Spot Clean Extractor         80           Spot Clean Extractor         30           Spot Benover         23, 36           Spot Benover         32           Spot Benover         32           Spot Benover         32           Spot Benover         32           Sporay         34           Sporayer         35           Sporayers         35           Sporay
Snow Shovel         337           Snuggle         Website           Soaker Hose         334           Soap Holder         40, 43, 316           Socket, Light         104, 105           Socket, Tool         356           Solder         346           Soldering Flux         346           Solder Paste         346           SOS Pad         57           Space Heater         273           Spackling         328           Spic & Span Cleaner         21           Spiral Lamp         109           Spirotherm         259           Sponge         57           Sponge Mop         64           Spot Cleaners         80           Spot Clean Extractor         80           Spot Remover         23, 36           Spout         Kitchen         188, 193, 194, 199           Tub         163           Spray         Adhesive         321           Bottle Trigger         53           Bottle Trigger         53           Sprayers, Hose         33           Sprayers, Hose         333           Sprayers, Pumps         53, 54           Spray Nin
Snow Shovel         337           Snuggle         Website           Soaker Hose         334           Soap Holder         40, 43, 316           Socket, Light         104, 105           Socket, Tool         356           Solder         346           Solder Paste         346           SOS Pad         57           Space Heater         273           Spackling         328           Spic & Span Cleaner         21           Spiral Lamp         109           Sponge         57           Sponge         57           Sponge         57           Sponge Mop         64           Spot Clean Extractor         80           Spot Clean Extractor         80           Spot Clean Extractor         80           Spot Clean Extractor         30           Spot Benover         23, 36           Spot Benover         32           Spot Benover         32           Spot Benover         32           Spot Benover         32           Sporay         34           Sporayer         35           Sporayers         35           Sporay

Door Closer 300,	
Hinge	292
Sprinklers	333
Spud Wrench	345
Squeegees Floor	61
Window	56
Stainless Steel Cleaner	35
Start Capacitor	247
Starter, Fluorescent Lamp 116,	117
Steel Wool	57
Stem 191, 193-196, 201-	203
Step Ladder	331
Step Stool	331
Stoppers, Bathroom Sink	
Stoppers, Kitchen Drain	
Stoppers, Tub Drain	164
Storm Door Hardware	308
Stove	
Strip Light 94	1-98 220
Stucco	
Sump PumpSunlight Detergent	222
Sunscreen	วถว
Supply Lines	203
Dishwasher 173,	235
Faucet	173
Toilet	173
Surface Care	
Surge Protector	140
Sweeper, Carpet	60
Sweeping Compound	
Swiffer 58	3, 63
Switch 135-	138
Switch Plate, Wall 136-	138
Symmons Repair Parts	203
T5 Lamp	119
T8 Lamp 119, 120,	121
T9 Lamp 121,	119
Tampon Disposal	67
Tank, Expansion	~~
Tank Toilet	259 148
Tank, Toilet	259 148
Tank, Toilet	148
Tank, Toİlet	148 323 331
Tank, Toilet	148 323 331 331
Tank, Toilet	323 331 331 323
Tank, Toilet Tape 2 Sided Anti Skid Caution Duct	323 331 331 323 323
Tank, Toilet	323 331 331 323 323 323
Tank, Toilet	323 331 331 323 323 323 295
Tank, Toilet	323 331 331 323 323 323 295 323
Tank, Toİlet	323 331 331 323 323 323 295 323 344
Tank, Toilet	148 323 331 323 323 323 323 324 323
Tank, Toilet	148 323 331 323 323 323 323 344 323 323
Tank, Toilet	148 323 331 323 323 323 295 323 344 323 323 323
Tank, Toilet	323 331 331 323 323 323 323 344 323 323 323 site
Tank, Toilet	148 323 331 323 323 323 323 323 323 323 site 300 288
Tank, Toilet	323 331 323 323 323 323 323 323 323 323
Tank, Toilet	323 331 323 323 323 323 323 323 323 323
Tank, Toilet	323 331 323 323 323 323 323 323 323 323
Tank, Toilet	148 323 331 323 323 323 323 323 323 323 323
Tank, Toilet	148 323 331 323 323 323 325 323 323 323 323 323 321 40 211 324 323
Tank, Toilet	148 323 331 323 323 323 323 323 323 323 323
Tank, Toİlet	148 323 331 323 323 323 323 323 323 323 323
Tank, Toilet	323 331 323 323 323 323 323 323 323 323
Tank, Toilet	323 331 323 323 323 323 323 323 323 323
Tank, Toİlet	148 323 331 323 323 323 295 323 344 323 323 site 300 211 324 323 264 254 353 262 206
Tank, Toilet	323 331 323 323 323 323 323 323 323 323
Tank, Toilet	323 331 323 323 323 323 323 323 323 323
Tank, Toilet	148 323 331 323 323 323 323 323 323 323 323
Tank, Toilet	323 331 323 323 323 323 323 323 323 323
Tank, Toİlet	323 331 323 323 323 323 323 323 323 323
Tank, Toİlet	323 331 323 323 323 323 323 323 323 323
Tank, Toİlet	323 331 323 323 323 323 323 323 323 323
Tank, Toilet	148 323 331 323 323 323 323 323 323 323 323
Tank, Toilet	148 323 331 323 323 323 323 323 323 323 323
Tank, Toİlet	148 323 331 323 323 323 323 323 323 323 323
Tank, Toilet	148 323 331 323 323 323 323 323 323 323 323

Thomas atatic Value 400 404
Thermostatic Valve 182-184
Tie Down 330
Tiger Oven Cleaner
Tiles, Ceiling 310
Tilex 47
Timer 145
Tin snips
Tin Snips
Tissue Paper
Toilet
Ballcocks 155, 156
Bowl Brush 56
Bowl Cleaner
Flappers 152, 153
Floor Flanges 150 Flushvalves 154, 212, 216, 217
Flushvalves 154, 212, 216, 217
Install Kit 150
Paper 71
Paper Holder 70, 315, 316
Plunger 345
Repairs 149-157
Seat Cover 67
Seats149
Snake
Tank Gasket 151, 152
Tank Lever
Toilets, American Standard 147, 148
Tool
Bag357
Bits 354-357
Blades 354
Box 344
Brushes 339
Cartridge 345
Caulking Gun
Cordless
Digital Testers
EZ Reach
FastenersWebsite
Grout
Hex Sets 343
Hole Saw Bits 355
Hoses 334
Lawn Care
Lawn Care 333-335 Knives 341
Lawn Care

Tub	
Adhesives	2
Door 10 Drain Stoppers 10	0 8
Overflow Kits 1	6
Showerheads 10	6
Spouts 10	6
Surrounds 10	6
Tub & Shower Faucet 18 Tub & Shower Repair 163-10	8
Tub & Tile Cleaner	
Tub Waste & Overflow 19	6
Tub Waste & Overflow	2
Two Way Radios 14 Uberhaus Faucet Parts 2	4
Uberhaus Faucet Parts	0
Under Cabinet LightingWebsi	Ι <b>τ</b>
Urinal 14	4
Cleaner 45-	4
Flushmeter 209-2	2
Gasket 14	4
Puck	4
Snake 3	4
Spud	4
USB Charger 15	3
USB Recentacle 1:	3
Utility Faucet	8
Utility Knives 3	4
Vacuum	7
Accessories 74, 75, 77, Bags	7
Breaker 174, 210-220, 2	, ƙ
Breaker, Hydrant 174, 1	7
Kev 1	7
Parts 74-	7
Valley Repair Part 2	0
Valve	6
Boiler 262, 20 Check 172, 1	7
Check	, 6
Gas 2	5
Gauges 2	6
Key 3	4
Mini Ball 172, 174, 1	7
Partition Stop 1 Pneumatic 252, 253, 25	5
Pressure	6
Regulator 262, 20	6
Relief 2	6
Safety 2	6
Sediment Faucet 1	7
Tempering 20 Thermostatic 182, 184, 186, 20	0
Zone 2	5
Vandalism Cleaner	3
Vanity	
Faucets 179, 180, 182-186, 1	8
Light 94, 95, 9	
Sinks 1	
V Belts	6
Venting, Dryer 237, 23	3
Vents, Air & Scoop 2	5
Vileda Mop Kits	6
Vim Toilet Bowl Cleaner	4
Voltage Meter 3	5 5
Wall	
Fans2	7
Heaters 24	4
Hung Sink 19	5
Plates 13	3
Receptacle	
Registers	
	0
memosiais	
Thermostats 265, 20 Timers 1	6 4
Timers 14 Wallaceburg Repair Part 2	6 4 0
Timers 14	6 4 0 8

Wash Bucket	65, 66
Washer, Appliance Washer, Faucet	227 201
wasner, raucet Washer Hose	
Washing Machine Hose	
Washing Machine PartsW	ebsite
WashroomSee Bath	room
Wastebaskets	
Waste Cans 8- Waste & Overflow	11, 14
Waste Stations, Pet	
Water	
Alam	221
Cooler Bubblers	207
Filter 20	
Fountains Heaters & Parts	201
Matrix Part 151, 15	223 3 154
Pumps 221, 222, 26	0. 261
Watts	
Backflow Preventer	
Mixing Valves	
PRVRegulator Valves	262
SRV	
Tempering Valves	262
Wax Seal 14	7. 150
WaxSee Floor I	
WD40	
Weatherstripping29 Weed WhipperTrimmer	4, 295
Weiser Door Set	349 288
Wet Mop 62.	63.65
Wheel Barrows	334
Wi-Fi Switches	137
Wifi Thermostat 24	5, 266
Windex Window	37
Air Conditioners	275
Awning Hardware	309
Casement Hardware	. 309
Frame	307
Glide	
ScreenSlides	307
Squeegee	
Washing Bucket	66
Winter	
Gloves	
Icemelt	336
ShovelsWear	33/
Wiper	340 34 58
Wireless Thermostat	
Wire Nuts	132
Wire Stripper 13	3, 343
Wiring	133
Wood Cleaner	38
Glues	
Handle, Tapered	
Handle, Threaded	61
Polish	38
Wraparound, Door	
Wrench 34	3-345
Wrench, Faucet Seat Yacht Mop	. 545 
тасти wop Zip Ties	132
Zone Valve	
Zone Valve Motor	255
Zum Faucet	187
Zum Flushmeter Zum Flushmeter Repair Part	219
Zum riusiimetei kepair Part	220

# **Terms and Conditions**



#### **Enterprise Accounts**

You are invited to open an Enterprise account. You can apply on-line or have an application faxed to you. Please allow sufficient time to process your application. To place orders during this time, AMRE Supply accepts all major credit cards and can ship to most points in Canada.

# **Express Accounts**



If your requirements do not average \$300.00 or more

monthly, we encourage you to open an Express account. This account entitles your firm to all the same discounts and services. Payment is required at time of purchase.

#### **Enterprise Account Payment**

Local branches are able to accept payments, but please be aware that late payment fees will not be removed from any overdue account if payment is delayed getting to appropriate location listed below. Customer Service is our highest priority.

Please forward all Account payments to: AMRE Supply Co Ltd. 201-1259 91st SW Edmonton, AB T6X 1E9

#### We accept:



Please note: ALL returned cheques are subject to a \$25.00 processing fee.

## **Credit Terms & Policy**

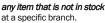
Credit terms are net 29# days from date of purchase. Late payments fees will be charged at the rate of 2% per month (26.82% per annum) on all overdue accounts, without exception.

Overdue accounts may be placed on C.O.D., shipments withheld, or credit facilities suspended temporarily without notice until payment is received on the overdue amount.

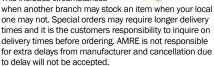
Late payment fees will appear on statements only. Payments on account will apply firstly to late payment fees and secondly to the outstanding balance.

#### **Special Orders**

A special order item is considered to be



This includes circumstances



Special orders are non-returnable. If circumstances are substantial and a return is approved restocking fees and freight charges will apply. Special order items transferred from another branch being returned will be subject to a restocking fee and freight charges. AMRE reserves the right to not accept returns on any non-stock items as they are considered special order. Non Enterprise Accounts: Items specially ordered are subject to a 100% deposit.

#### Returns

All returns require and RGA (Return Goods Authorization). Please visit website or contact customer care to request an RGA number.



## **Handling and Freight Policies**

Amre Supply uses our own delivery vehicles in certain markets and contracts with established courier's or freight forwarders for markets or areas we do not service with our own fleet. Amre Supply reserves the right to review and revise our handling fees based on market conditions.

Amre Supply reserves the right to select the carrier of our choice if none has been selected. Amre Supply reserves the right to select a carrier of our choice for the transportation of fragile or oversized packages or products.

All handling fees will be invoiced to client at time of shipment. If you have questions or would like to know the costs involved in having your products delivered to your business, any of our sales staff will be happy to quote you on the fees that will be applied.

- \* All chemicals & dangerous goods are subject to additional environmental handling charge regardless of order value. These handling fees are based on courier fee schedules. Consult with your AMRE Supply representative for applicable charges.
- \* We are not responsible for damaged products in transit. We recommend insurance be purchased for any fragile items. Some carriers do not offer insurance on glass or light bulbs so please inquire before requesting insurance.
- \* Any "CUBE" products may be subject to additional handling fees. Watch for these symbols in our catalogue!







# Invoices & Packing slips

You will receive both your invoice and packing slip at time of purchase/delivery/ receipt of goods. We ask that every effort is made to forward invoice to proper paying authority.

We do not forward any additional copies at end of month. A service charge may be applied if additional copies are requested.

You may request invoices to be emailed or faxed to your office at the end of each business day.

#### Out Of Stock Merchandise

AMRE Supply makes every effort to inventory the items you need when you need them. Unfortunately, shortages do occur. If we are temporarily out of stock, WE WILL BACKORDER ON YOUR REQUEST. Please inform the customer service representative at time of ordering.



#### Logo's

Brand logo's used in this publication in no way imply that the goods are OEM (Original equipment manufacturer). Most are indeed OEM products but in some cases logo's are only used to signify the brand that the replacement part or product is used on. Please contact an Amre sales representative to verify any OEM manufacturers of parts if needed.



#### Damage & Short Claims

Claims for shipment shortage or damage must be made within 24 hours of delivery. Obvious shortage/damage should be noted next to your signature on delivery receipt. Please open and inspect your order upon receipt. To process any shortages you will require your delivery tag/waybill number, packing slip number & account number.

#### PLEASE NOTE:

AMRE SUPPLY IS NOT RESPONSIBLE FOR DAMAGE BY CARRIER. IF DAMAGE IS NOTED, PLEASE RETAIN ORIGINAL CARTON FOR POSSIBLE CARRIER INSPECTION AND CONTACT CARRIER.

It is highly advised that insurance should be purchased on any fragile merchandise. Please note that most carriers do not insure glass or light bulbs so please inquire before requesting insurance.

All fragile items must be opened and inspected upon receipt. Failure to inspect any fragile items may result in claim denial. We understand sometimes damage can be concealed but all fragile items must be opened and inspected.

#### **Pricing**

AMRE Supply, in an effort to reduce our carbon footprint, has opted to change our annual catalogue to an unpriced reference guide. We encourage all customers to login to your free online AMRE account to see your current wholesale account pricing. Prices, without logging in, reflect AMRE Supply's retail prices and are not reflective of account pricing.

We are not liable for any additional costs incurred with shipping or otherwise in the means of transporting these goods to or from the destination points. For more information, please contact our Customer Care Centre at 1-800-661-9891 or customercare@amresupply.com



#### WARRANTY

Our warranty with respect to any item sold is limited solely to the warranty of the products manufacturer. Amre makes no other warranty of any kind, expressed or implied. We are not responsible for labor charges or consequential damages of any nature whatsoever. We will not assume any responsibility for improper diagnosis or installation. All warranties are limited to the proper use, application, and installation by a trained individual in the industry, and in all events Amre Supply's liability is limited to the purchase price.

#### REPLACEMENT WARRANTY

Most manufacturer warranties are Replacement or Repair Part Provided Policies and are not subject to a refund so please inquire regarding the policy of your particular item before taking any steps.

#### MORE WARRANTY INFORMATION

Please visit the warranty section of our website for complete information including In-Home Warranty, Date coded items, Warranty Claim Parts etc...



everything you need..

# **Across Canada** . western . central . east







www.amresupply.com

1.800.661.9891

**Edmonton S 5020 - 75 St.** (780) 461-2929

Fax: 780-465-4271

Saskatoon 411A - 50th St. E. (306) 955-2673 Fax: 306-955-3992

London **1761 Oxford St. East** (519) 451-2300 Fax: 519-451-3361 EDMONTON D/T MegaCenter 11413-120 St

(780) 426-2673 Fax: 780-784-1222

Surrey #**101, 5433 - 152 Street** (604) 575-9727 Fax: 604-575-5077

20KOUHH MegaCenter 2161 Midland Ave

(416) 412-7278 Fax: 416-412-7890

**CHARM** MegaCenter

#101, 5760 - 9th Street SE (403) 243-6662 Fax: 403-243-9368

> Winnipeg **1370 Sargent Ave.** (204) 775-8409 Fax: 204-786-5718

Windsor Unit 1, 5900 Rhodes Dr. (519) 250-0000 Fax: 519-250-8621

RICHMOND MegaCenter

**7671 Alderbridge Way** (604) 273-7377 Fax: 604-279-2310

Hamilton **16 Brockley Drive** (905) 560-2673 Fax: 905-560-2405

MBSBS!UA! MegaCenter Unit 5-4800 Eastgate Parkw (905) 625-1267

Appliances . Appliance Parts . Communication . Door & Window Hardware Electrical . Hardware . HVAC . Janitorial . Lighting . Material Handling . Motors . Paint & Sundries . Plumbing . Safety & Signage . Seasonal . Tools



#### **Supporting our Industry Associations**



Prices Subject to change without notice. Prices are intended for Amre Supply Account Contractors Only. Amre Supply reserves the right to withhold these prices to non contractor or non account holders. We also reserve the right to change prices or substitute products if product illustrated becomes no longer available.

Housing Association

Print Date June 1, 2018 Full Year Edition

