



THANKSGIVING WORKBOOK

TABLE OF CONTENTS

- 3 MENU PLANNING WORKSHEET
- 4 SHOPPING LIST
- 5 KITCHEN EQUIPMENT CHECKLIST
- 6 THANKSGIVING DAY SCHEDULE
- 7 HOW TO SET THE TABLE
- R LET'S TALK TURKEY!
- 9 HOW MUCH TO MAKE PER PERSON
- 10 THE PERFECT PIE
- 11 PLACE CARD PRINTABLES
- 14 PRINTABLE ACTIVITY SHEETS



MENU PLANNING WORKSHEET

DRINKS	SIDE DISHES
DRINKS	SIDE DISHES
	_
	_
APPETIZERS	
	BREADS
MAIN COURSE	
	_
	DESSERTS
	DE22EK12
SALADS	
	_

SHOPPING LIST

This year, be sure to shop early to avoid last-minute crowds at the grocery store. Or, even better, order groceries online well in advance and have them delivered to your door a few days before Thanksgiving.



	PRODUCE		MEAT & SEAFOOD		DRINKS
		- 🗆 _		_ 🗆	
		- 🗆 _		_ 🗆	
		- 🗆 _			
		- 🗆 _			
		-	PANTRY STAPLES		
				_	FROZEN FOODS
		_			
	EGGS & DAIRY				
		-			OTHER
П		-	BAKED GOODS		
		-		_	
		-			
				П	

KITCHEN EQUIPMENT CHECKLIST



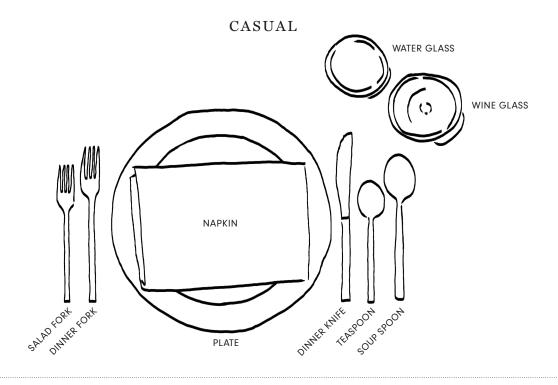
TURKEY & GRAVY	SIDES & DESSERTS		OTHER
ROASTING PAN	9-BY-13-INCH BAKING DISH(ES)		
ROASTING RACK	INSTANT POT®		
KITCHEN TWINE	VEGETABLE PEELER		
BRINING BAGS	COLANDER		
TURKEY LIFTERS	POTATO RICER OR		
FLAVOR INJECTOR	MASHER		
BULB BASTER	SALAD SPINNER		
BASTING BRUSH	MANDOLINE		
INSTANT-READ THERMOMETER	BLENDER		
THERMOMETER	FOOD PROCESSOR		
CARVING BOARD	ROLLING PIN		
CARVING KNIFE SET	PIE DISH		
FLAT WHISK	PIE WEIGHTS	П	
FAT SEPARATOR	DECORATIVE PIECRUST		
SKIMMING LADLE	CUTTERS		
FINE-MESH SIEVE	PASTRY BRUSH		
GRAVY BOAT	PIE SERVER		
	WIRE RACKS		

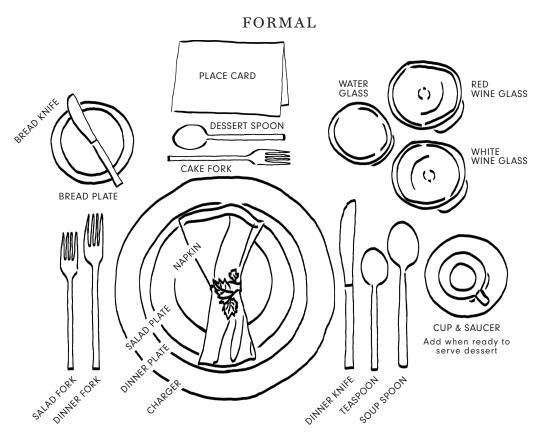
Create your Thanksgiving Day game plan based on your unique menu and dinner time. You've got this!

9:00AM	
7.00AIII	
10.00 8 84	
10:00AM	
11:00AM	
	O
	O
12:00PM	O
	O
	O
1:00PM	o
	o
2:00PM	o
3:00PM	
4:00PM	
5:00PM	
3.001 W	П
	П
6:00PM	
O:UUPM	

HOW TO SET THE TABLE

Even if you're celebrating with only a few family members, dressing up the table will make your Thanksgiving meal feel extra-special.





LET'S TALK TURKEY!



DEFROST THE BIRD

SIZE	IN THE FRIDGE	IN COLD WATER
8 to 12 lb.	2 to 3 days	4 to 6 hours
12 to 16 lb.	3 to 4 days	6 to 8 hours
16 to 20 lb.	4 to 5 days	8 to 10 hours
20 to 24 lb.	5 to 6 days	10 to 12 hours

CHOOSE THE RIGHT ROASTER

10 to 12 lb.	14" x 10" x 2³/₄" high (small)
12 to 16 lb.	15³/₄" x 12" x 3" high (medium)
16 to 20 lb.	16" x 13" x 3" high (large)
20+ lb.	18" x 13" x 3" high (extra-large)

ROAST IT RIGHT

Roast the bird breast side down for the first 45 minutes at 400°F, then flip it breast side up and reduce the oven temperature to 325°F to finish cooking. Tent the breast with foil if it's browning too quickly.



10 TO 12 LB. $2\frac{1}{2}$ to 3 hrs



12 TO 14 LB. $2^{3/4}$ to $3^{1/2}$ hrs $3^{3/4}$ hrs





14 TO 16 LB.



16 TO 18 LB.



20+ LB.

 $3\frac{1}{2}$ to $4\frac{1}{2}$ hrs $3\frac{3}{4}$ to $4\frac{1}{2}$ hrs

TEST FOR DONENESS

Insert an instant-read thermometer into the breast and the thigh. Begin testing for doneness about 30 minutes before the total roasting time is reached.

BREAST	THIGH	STUFFING
165°F	175°F	165°F

GIVE IT A REST!

Don't forget to let the bird rest for 20 to 30 minutes before carving and serving!


HOW MUCH TO MAKE PER PERSON



4 to 6 bites



gravy
1/2 cup



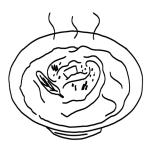
1 to 2



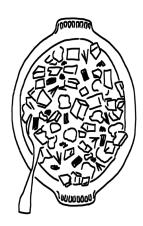
 $\begin{array}{c} \text{salad} \\ 1 /\!\!/_2 \ cups \end{array}$



 $1\frac{1}{2}$ lb. bone-in turkey



mashed potatoes 1/2 lb. potatoes



stuffing $^{3}/_{4}$ cup



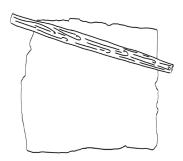


2 small pieces of pie or cake

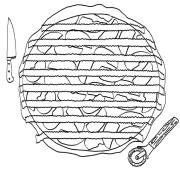


THE PERFECT PIE

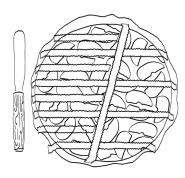
LATTICE PIECRUST



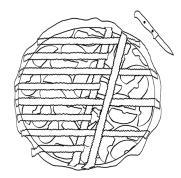
1. Roll out a round of pie dough into a square about 12 inches in length.



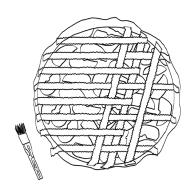
2. Using a pastry wheel or a knife, cut the square into 16 strips, each about ³/₄ inch wide. Lay 8 of the strips horizontally across the pie. Think of the top strip as number 1 and the bottom strip as number 8.




3. Fold strips 2, 4, 6 and 8 back onto themselves to your left. Lay a vertical strip down the center at a slight angle. Unfold the strips.



4. Fold strips 1, 3, 5 and 7 back onto themselves to your left. Lay a vertical strip to the right of the center strip. Unfold the strips.




5. Fold strips 1, 3, 5 and 7 back onto themselves to your right. Lay a vertical strip to the left of the center strip. Unfold the strips. Continue until your lattice is finished.




For a **pumpkin pie**, use decorative piecrust cutters to create cutouts. After baking them on a baking sheet until golden, use them to decorate your finished pie.

PLACE CARD PRINTABLES

Print out the following pages on card stock and cut each page into quarters along the dotted lines.



Give each guest a card and ask them to share what they're thankful for. You can also punch holes in the cards and tie them to your guests' napkins with ribbon or twine.



Fold the cards in half and use them as decorative place cards.





1	
	_

1. _____

3. _____

3. _____



	IAM	
	_1	
Ina		full
FOR		U


1.

2. _____

2

3. _____


3. _____

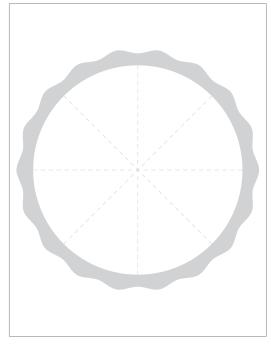



PRINTABLE ACTIVITY SHEETS

Print out the following pages for some family-friendly activities for Thanksgiving fun. Give everyone at the table a different BINGO CARD and a marker so they can cross off squares during or after dinner. The first person to mark five in a row gets out of dish-washing duty! The WORD SEARCH PUZZLE and PUMPKIN PIE MAZE will keep the kids entertained as you put the finishing touches on dinner. Let out your inner artist by passing around the PIE CHART, encouraging everyone to draw a picture of themselves or something that represents Thanksgiving. When everyone is done, see how all the wedges come together to create a whole pie. Finally, pass out crayons to the little ones so they can color in the final page while the grown-ups linger over dessert.

	WILL	IAMS SO	NOMA	
THA	NKSG	IVIN	G BII	NGO
Spilled something (oops!)	Took a photo of the meal	Shared something you're thankful for	Brought a side dish	Sat down to dinner before 6pm
Didn't prepare any food	Youngest person at the table	More than 3 side dishes on your plate	Prefers canned cranberry sauce	Oh no, the gravy boat is empty
Served someone a glass of wine	Told a joke	FREE SPACE	Prefers dark meat	Made a toast
Traveled over 50 miles to get here	Prefers white meat	Carved the turkey	Oldest person at the table	Made the green bear casserole
Sat at the kids' table	Wore stretchy pants	Made a dessert	Helped set the table	Took a nap before dinner







WILLIAMS SONOMA

THANKSGIVING BINGO

Spilled something (oops!)	Took a photo of the meal	Shared something you're thankful for	Brought a side dish	Sat down to dinner before 6pm
Didn't prepare any food	Youngest person at the table	More than 3 side dishes on your plate	Prefers canned cranberry sauce	Oh no, the gravy boat is empty
Served someone a glass of wine	Told a joke	FREE SPACE	Prefers dark meat	Made a toast
Traveled over 50 miles to get here	Prefers white meat	Carved the turkey	Oldest person at the table	Made the green bean casserole
Sat at the kids' table	Wore stretchy pants	Made a dessert	Helped set the table	Took a nap before dinner

WILLIAMS SONOMA

THANKSGIVING BINGO

Made the green bean casserole	More than 3 side dishes on your plate	Sat at the kids' table	Wore stretchy pants	Prefers white meat
Prefers dark meat	Oldest person at the table	Took a photo of the meal	Traveled over 50 miles to get here	Brought a side dish
Made a toast	Prefers canned cranberry sauce	FREE SPACE	Shared something you're thankful for	
Helped set the table	Didn't prepare any food	Sat down to dinner before 6pm	Carved the turkey	Told a joke
Took a nap before dinner	Oh no, the gravy boat is empty	Served someone a glass of wine	Made a dessert	Youngest person at the table

WILLIAMS SONOMA

THANKSGIVING BINGO

Oh no, the gravy boat is empty	Brought a side dish	Prefers dark meat	Shared something you're thankful for	Didn't prepare any food		
Took a photo of the meal	Sat down to dinner before 6pm	to dinner curkey person at		to dinner Carved the person at		Served someone a glass of wine
Youngest person at the table	Helped set the table	FREE SPACE	Traveled over 50 miles to get here	Made a toast		
Spilled something (oops!)	Prefers canned cranberry sauce	Wore stretchy pants	Sat at the kids' table	Made a dessert		
Told a joke	Prefers white meat	Took a nap before dinner	More than 3 side dishes on your plate			

WILLIAMS SONOMA

THANKSGIVING BINGO

Helped set the table	Carved the turkey	Brought a side dish	Took a nap before dinner	Shared something you're thankful for		
Sat down to dinner before 6pm	More than 3 side dishes on your plate	Wore stretchy pants	Prefers dark meat	Oldest person at the table		
Prefers white meat	Made a dessert	FREE SPACE	Sat at the kids' table	Made the green bean casserole		
Youngest person at the table	Served someone a glass of wine	Told a joke	Made a toast	Oh no, the gravy boat is empty		
Took a photo of the meal	Didn't prepare any food	Prefers canned cranberry sauce	Spilled something (oops!)	Traveled over 50 miles to get here		

WILLIAMS SONOMA

THANKSGIVING BINGO

Prefers dark meat	Traveled over 50 miles to get here	Sat down to dinner before 6pm	Didn't prepare any food	Served someone a glass of wine
Helped set the table	Took a photo of the meal	Carved the turkey	Youngest person at the table	Shared something you're thankful for
More than 3 side dishes on your plate	Made a toast	FREE SPACE	Wore stretchy pants	Oldest person at the table
Took a nap before dinner	Prefers white meat	Made the green bean casserole	Prefers canned cranberry sauce	Spilled something (oops!)
Made a dessert	Brought a side dish	Told a joke	Sat at the kids' table	Oh no, the gravy boat is empty

WILLIAMS SONOMA

THANKSGIVING BINGO

Made a dessert	Shared something you're thankful for	Took a photo of the meal	Prefers canned cranberry sauce	Spilled something (oops!)
Traveled over 50 miles to get here	Prefers white meat	Oldest person at the table	Took a nap before dinner	Brought a side dish
Helped set the table	Made the green bean casserole	FREE SPACE	Carved the turkey	Served someone a glass of wine
Oh no, the gravy boat is empty	Wore stretchy pants	Sat down to dinner before 6pm	Told a joke	Prefers dark meat
Youngest person at the table	More than 3 side dishes on your plate	Sat at the kids' table	Didn't prepare any food	Made a toast

WILLIAMS SONOMA

THANKSGIVING BINGO

Carved the turkey	Helped set the table	Spilled something (oops!)	Brought a side dish	Made the green bean casserole
Served someone a glass of wine	Sat down to dinner before 6pm	Made a toast	Told a joke	Sat at the kids' table
Made a dessert	Youngest person at the table	FREE SPACE	Prefers white meat	Didn't prepare any food
Wore stretchy pants	Prefers dark meat	More than 3 side dishes on your plate	Shared something you're thankful for	Took a photo of the meal
Prefers canned cranberry sauce	Took a nap before dinner	Oh no, the gravy boat is empty	Traveled over 50 miles to get here	Oldest person at the table

WILLIAMS SONOMA

THANKSGIVING BINGO

Sat at the kids' table	Helped set the table	Served someone a glass of wine	Wore stretchy pants	Youngest person at the table
Didn't prepare any food	Prefers dark meat	Prefers canned cranberry sauce	More than 3 side dishes on your plate	Made a dessert
Spilled something (oops!)	Made the green bean casserole	FREE SPACE	Carved the turkey	Traveled over 50 miles to get here
Took a photo of the meal	Made a toast	Oldest person at the table	Brought a side dish	Sat down to dinner before 6pm
Told a joke	Shared something you're thankful for	Prefers white meat	Oh no, the gravy boat is empty	Took a nap before dinner

THANKSGIVING WORD SEARCH


Find the words below hidden vertically, horizontally and diagonally.



BRU	SSEL	.s sı	PRO	UTS	FALL					LEAVES					CRANBERRIES				
	PU	МРК	١N			FR	IENI	D S		APPLE						D	INN	E R	
	FA	MIL	Υ			ΤU	JRKE	Υ		T	THANKSGIVING BU					BUTTER			
	POI	ГАТО	ES			,	YAM GRAVY PIE												
W	W	Н	С	0	В	Α	0	S	Р	S	Е	K	J	Υ	W	Т	D	Т	В
Z	С	В	R	Р	S	В	М	Υ	J	U	Q	W	U	F	Α	М	1	L	Υ
1	W	Z	Α	Т	Р	Χ	Т	K	Р	٧	М	Υ	Α	М	0	٧	Q	Χ	R
Q	J	Z	N	D	Q	T	Н	٧	0	Α	L	Р	٧	W	٧	С	F	U	D
С	٧	Е	В	W	D	Α	Α	Ν	Т	Р	٧	Е	K	Е	F	Ν	S	В	Χ
Α	Т	F	Ε	Z	G	Р	N	U	Α	Р	F	С	Α	I	R	Z	W	R	L
Υ	Υ	N	R	W	F	0	K	Α	T	L	R	N	J	٧	N	Ε	Α	U	G
Р	Ν	R	R	F	U	Н	S	Н	0	Ε	Ν	Q	М	Υ	Е	Н	D	S	٧
1	0	Т	I	Α	U	Р	G	0	Е	Н	T	L	J	В	D	S	I	S	Ε
Ε	Р	U	Е	W	Р	Υ	I	Q	S	F	T	G	Е	٧	J	Н	Ν	Ε	0
F	F	R	S	R	В	٧	٧	L	K	Υ	Α	Т	L	W	S	I	Ν	L	Н
R	Υ	K	K	J	U	W	I	U	Р	Z	Q	L	L	М	Н	Ν	Е	S	Α
R	0	Е	G	U	Т	Ν	N	F	Р	U	Υ	J	L	J	U	N	R	S	D
В	K	Υ	С	L	Т	٧	G	G	Е	I	J	Р	Ν	W	G	G	Υ	Р	Р
F	J	Q	Τ	R	Е	F	Р	С	N	С	٧	Z	F	W	K	J	L	R	Α
F	М	Н	Q	Α	R	Ν	R	Q	G	F	Υ	Ν	Z	F	Н	G	Р	0	K
С	J	Q	С	Ν	T	С	В	Χ	R	Χ	F	R	I	Е	Ν	D	S	U	K
W	U	N	F	T	М	Υ	L	S	Α	Q	Q	U	Α	W	L	Α	Ε	T	Υ
R	R	٧	Z	T	Р	0	Н	D	٧	Р	Р	R	0	U	0	Z	R	S	N
0	1	G	Р	G	R	F	J	D	Υ	J	Ν	1	1	G	Т	S	G	J	W

PUMPKIN PIE MAZE

Help make the pumpkin into a pie!



THE PIE CHART

Everyone draw a slice that represents yourself and see how we all come together to create a whole pie.

